LSU 2010-11 BASKETBALL

NATIONAL TITLES
1935

SEC CHAMPIONS
1935 • 1953 • 1954 • 1979 • 1981
1985 • 1991 • 2000 • 2006 • 2009

NCAA FINAL FOUR
1953 • 1981 • 1986 • 2006

25 University of Arkansas

February 12, 2011 * 12:47 p.m. CST * SEC Network
Fayetteville, Ark. * Bud Walton Arena

LSU (10-14, 2-7)

November

Fri. 12	NORTHWESTERN STATE	**W, 87-78**
Tues. 16	NICHOLLS STATE	L, 53-62
Thurs. 18	TENN-MARTIN (CST)	**W, 79-56**
Sun. 21	Memphis (at Tupelo, Miss.)(CBSCS)	L, 60-71
Wed. 24	CENTENARY	**W, 78-36**
Sun. 28	at South Alabama (CSS)	**W, 80-65**
Tues. 30	HOUSTON	**W, 73-57**

December

Sat. 11	CENTRAL MICHIGAN (CST)	**W, 59-55**
Mon. 13	COASTAL CAROLINA	L, 69-78 (ot)
Thurs. 16	MCNEESE (CST)	**W,78-66 (ot)**
Sat. 18	WICHITA STATE (at Bossier City)(CST)	L, 69-70
Wed. 22	NORTH TEXAS (CST)	L, 55-75
Mon. 27	SOUTHERN (CST)	**W, 62-41**.
Wed. 29	at Rice (CBSCS)	L, 68-74

January

Sun 2	at Virginia (FSN)	L, 50-64
Sat. 8	*at Auburn (FSN)	**W, 62-55**
Wed. 12	*ARKANSAS (SEC Network)	**W, 56-53**
Sat. 15	*at Kentucky (SEC Network)	L, 44-82
Sat. 22	*OLE MISS (SEC Network)	L, 51-78
Wed. 26	*at Tennessee (SEC Network)	L, 53-75
Sat. 29	*at Alabama (FSN)	L, 46-70

February

Wed. 2	*SOUTH CAROLINA (SEC Network)	L, 56-64
Sat. 5	*MISSISSIPPI STATE (SEC Network)	L, 57-58
Wed. 9	*at Ole Miss (CSS/CST)	L, 60-66
Sat. 12	*at Arkansas (SEC Network)	12:47 p.m..
Thurs. 17	*ALABAMA (ESPN/ESPN2)	8 p.m.
Sun. 20	*FLORIDA (ESPN/ESPN2)	Noon
Wed. 23	*at Mississippi State (CSS/CST)	8 p.m.
Sat. 26	*VANDERBILT (SEC Network)	12:47 p.m.

March

Wed. 2	*at Georgia (SEC Network)	7 p.m.
Sat. 5	*AUBURN (FSN)	6 p.m.
March 10-13	SEC Tournament (Atlanta, Ga.)	

On the Air

Radio • LSU Sports Radio Network
Jim Hawthorne, play-by-play
Kevin Ford, host/analyst

Television • SEC Network
Carter Blackburn, play-by-play
Mark Gottfried, analyst

LSUsports.net
LSUsports.net/connect

PROJECTED LSU LINEUP (BASED ON LAST GAME)

G 10 Andre Stringer (5-9, Fr., Jackson, Miss.) 12.5 ppg, 2.5 rpg, 2.9 apg (10.2 ppg, 2.7 rpg, 3.2 apg in SEC)
Had 21 points on two occasions and after slow league start, three straight games of 13 (at Ala), 19 (SC) and 15 (MSU) in league play before scoring just two at Ole Miss (2/9) ... Leads team in scoring average overall and in SEC games ... Hit four treys five times ... Started at point since third game ... 48 treys for season.

G 21 Matt Derenbecker (6-7, Fr., Metairie, La.) 6.7 ppg, 2.1 rpg, 1.2 apg (10.0 ppg, 3.3 rpg in SEC)
Back in starting lineup after not playing much against MSU (2/5) with sprained ankle ... Responded with best scoring game of his career -- 19 points -- hitting 6-of-10 field goals including equaling the team season high for treys with 5 (5-of-7) ... Second in SEC scoring at 10 ppg, hitting 15-of-47 treys ... Averaging 30 minutes a game in SEC play.

G 22 Ralston Turner (6-6, Fr., Muscle Shoals, Ala) 12.3 ppg, 2.8 rpg, 1.4 apg (7.3 ppg, 1.5 rpg in SEC)
Ole MIss game Wednesday was his best night since returning to play on Jan. 29 after stress reaction in right foot ... Scored 16 points on 6-of-10 shooting with three treys and three assists, playing 37 minutes ... Second on the team in overall scoring ... Made 38 treys.

F 24 Storm Warren (6-7, Jr., Monroe, La.) 6.2 ppg, 5.7 rpg, 1.3 bpg (3.7 ppg, 3.4 rpg in SEC)
Also had his best night since being limited by the tendonitis in right Achilles prior to Jan. 2 UVA game ... Scored 10 points in 20 minutes vs. Ole Miss (2/9), hitting 5-of-10 field goals ... Five blocks in last two games ... First start since Dec. 27.

F 5 Malcolm White (6-9, Jr., Baton Rouge, La.) 8.2 ppg, 5.7 rpg, 1.4 bpg (7.2 ppg, 5.9 rpg in SEC)
Ole MIss transfer has two double doubles this season ... Started 23-of-24 games ... 14-of-27 from field last four games (30 points) ... 10 games in double figures ... Fourth double figure rebound game at Ole Miss (2/9) with 11.

STORYLINES

• Tigers spending time together as winter weather has forced team to make the Oxford-Fayetteville swing in one trip, departing Oxford mid-Thursday morning to bus to Memphis to meet up with its charter that took them to Fayetteville early Thursday afternoon.

• Tigers have had a chance to win the last three SEC games losing by eight to South Carolina, one to Mississippi State and six at Ole Miss. The Tigers had the lead in the final minutes in the latter two games but was unable to make the needed plays at the end to end the losing streak that has now stretched to seven games.

• The Tigers were as close to completely healthy as they have been since before the Jan. 2 UVA game ... Ralston Turner and Storm Warren both started against Ole Miss ... Matt Derenebecker hit five treys and had a career high 19 points after playing just eigh minutes against Mississippi State (2/5) because of a sprained ankle ... The only player out of the game is reserve Jalen Courtney who is battling knee problems .

• In LSU's last three wins (Southern, Auburn, Arkansas), the Tigers held the teams to just 35 points combined and 11-of-77 from the field (14.3 percent) ... LSU was up 28-12 at the half against Southern (12/27), 32-6 at Auburn (1/8) and 31-17 versus Arkansas (1/12).

• For the first time since the conference opener, LSU cracked 40 percent from the field, shooting 45.1 percent (23-51) against the Rebels ... It marks just the second time in the last 14 games LSU has shot better than 40 percent ... The Auburn game (1/8) was the only game since Dec. 16 in which LSU had shot 40 percent or better from the field.

• Arkansas leads the series, 29-22, with LSU's 56-53 win in Baton Rouge on Jan. 12 ... LSU has won 14-of-the-last-20 meetings ... Arkansas leads, 14-5 in Fayetteville ... Malcolm White led LSU in the first game with 13 points and Garrett Green led LSU with 10 rebounds.

BREAKDOWN

LSU

Record	10-14, 2-7
Ranking	N/A
Last Game	February 9 in Oxford lost to Ole Miss, 66-60
Head Coach	Trent Johnson
Career Record	207-163/12th season
LSU Record	48-42/3rd season
vs. Arkansas:	4-1

Arkansas

Record	14-9, 4-6
Ranking	N/A
Last Game	February 9 at Starkville lost to Mississippi State, 67-56
Head Coach	John Pelphrey
Career Record	145-122/9th season
UA Record	65-55/4th season
vs. LSU	3-5

Upcoming LSU Basketball Media Calendar

14
MONDAY
Trent Johnson Radio Show at T J Ribs (7 p.m., LSU Sports Radio Network)

SEC Teleconference, Coach Johnson at 10:28 a.m. Contact SEC Office for number and passcodes

15
TUESDAY
MEDIA SESSION -- 2 p.m. Practice Facility

16
WEDNESDAY

17
THURSDAY
Game No. 26
Alabama at LSU, 8 p.m. CST (Maravich Center) TV: ESPN/2, ESPN3 ... Radio: LSU Sports Radio Network (100.7 FM in Baton Rouge).

11
FRIDAY
Depart for Fayetteville.

12
SATURDAY
Game No. 25
LSU at Arkansas, 12:30 p.m. CST (Bud Walton Arena) TV: SEC Network, ESPN3 ... Radio: LSU Sports Radio Network (100.7 FM in Baton Rouge).

13
SUNDAY
Inside LSU Basketball presented by Academy Sports and Outdoors, LSU Sports Television Network, 10:35 p.m. WBRZ-TV in Baton Rouge

LSU Media Services

Media Availability

Coach Trent Johnson is available in his office for early morning appointments and phone interviews. Please contact Basketball SID Kent Lowe (225-578-1864, clowe@lsu.edu) at least 24 hours in advance.

SEC Teleconference

The 12 SEC coaches are featured on a teleconference each Monday through the conference season. The conference starts at 10 a.m. (CST). Coach Johnson is on at 10:28 a.m. CST. To access the media only number contact Kent Lowe or the SEC Media Relations Office (205-458-3010).

Media Sessions

Coach Johnson meets with during SEC season on Mondays and Thursdays prior to games, before practice at a time to be announced, in the practice facility meeting room. Some travel and scheduling issues may change the time and day so media should contact the Sports Information Office to confirm start time.

The Trent Johnson Show

Presented by Capital One Bank

The weekly call-in show takes place Mondays at 7 p.m. from T.J. Ribs on Acadian Thruway ... The show airs in Baton Rouge on local flagship New Country 100.7 FM The Tiger, on the Internet at www.LSUsports.net and on many LSU Sports Radio Network affiliates.

Inside LSU Basketball

Coach Johnson's weekly TV show is on a statewide network ... WBRZ-TV, Channel 2, airs the show at 10:35 p.m. Sundays Television affiliates for the show are listed online at LSUsports.net/tvaffiliates

Player Media Sessions

The players will be available at the media sessions that are normally conducted on Mondays and Thursdays during the SEC season. Please let Kent Lowe (225-578-1864, clowe@lsu.edu) know which players you would like to have at the media session at least 24 hours in advance.

Post Game

Coach Johnson will be in the media room of the practice facility after the game and the NCAA cooling off period ... Requested players will be brought to the practice facility media room as well. ... THE LSU DRESSING ROOM IS CLOSED ... To reach the media room, take the Northwest Corridor portal (where the LSU team enters the floor) ... When reaching the multi-purpose room and the glass doors, turn right ... Before reaching the steps, turn left and then take a right down the first hallway to the double wood doors and enter the media room. LSU marshalls will help direct you to the area ... The visiting coach has an interview area (where the pre-game meal is served) that he can use for his post-game media obligations if he wishes.

WHO TO CONTACT

Sports Information Office
(225) 578-8226
Michael Bonnette - mbonnet@lsu.edu
Assoc. AD/Sports Information Director
C. Kent Lowe - clowe@lsu.edu
Sr. Assoc. Sports Information Director (Basketball Contact)
Jake Terry - jterry9@lsu.edu
Associate Sports Information Director (Social Media)

LSU Television
Kevin Wagner - jwagne2@lsu.edu

LSU Radio
Jim Hawthorne - lsuradio@lsu.edu

LSU Sports Information Mailing Address
P.O. Box 25095, Baton Rouge, LA 70894

ON THE INTERNET

www.LSUsports.net/media
The Official Website of LSU Athletics is home to all the basketball information you need. Schedules, results, rosters, bios, statistics and game notes can be found and are always up to date.

http://media.lsusports.net
Media can access images for all LSU athletic teams, including action shots, heads shots, logos, etc. To gain access to the high-resolution pictures, email Michael Bonnette. You will be assigned a login and password that will enable you to retrieve pictures. This service is for the media use only.

LSUsports.net/media
Request credentials online, go to the men's basketball link.

LSU Basketball on Twitter & Facebook

facebook.com/lsubasketball
twitter.com/lsubasketball
twitter.com/lsucoachJohnson
twitter.com/lsumediaalerts
LSUsports.net/connect

Trent Johnson

Head Coach • 3rd year at LSU (12th year as head coach)

Trent Johnson believes the LSU basketball program is moving forward.

With an outstanding recruiting class of student-athletes that fit the LSU program, Johnson is anxious to see this group "be a team" in 2010-11.

As Johnson, the 20th head men's basketball coach at LSU enteres his third season, he seeks to build on more than a decade of excelelnce at LSU, Stanford and Nevada. Having earned Conference Coach of the Year in all three leagues (WAC, Pac-10 and SEC), Johnson and his staff continue toward maintaining LSU basketball as one of the premier programs in the country.

In his first season at LSU, Johnson led the Tigers to 27 wins, tied for the third most wins in a season in LSU hsitory, and won the SEC regular season championships with a record of 13-3. LSU returned to the NCAA Tournament for the first time since 2006, advancing to the second round before falling, 84-70, to North Carolina. In the opening round, LSU defeated nationally-ranked Butler.

Coach Johnson, who eats, sleeps and drinks college basketball year round, believes in both development on the court and also personal, social and academic development. As players grasp his vision for success, they have the opportunity to embrace playing in a fast-paced system, executing in the half court and defending and rebounding at a high level.

Johnson has a record of success that continues here at LSU. His team will have to blend together and learn from a coach that is a fierce competitor who exudes and demands toughness.

His devotion to the team, his protective beliefs toward his players and his loyalty to his former players is evidenced by the fact that three of his former players are now members of the LSU basketball staff. Johnson is a program builder and he has re-established the base of the LSU program by visiting with former players and coaches to bring together the past, present and the future of the program.

Johnson also is charged with the development of athletes both on and off the court. Off the court, he is working hard to make sure student-athletes understand the "student" part of their days at LSU. At all three spots in his head coaching career, he has developed not just successful athletes and winning basketball teams, but young men who are haveing success in life.

In his head coaching career, he has taken teams in seven of the last eight seasons to post-season play, including five NCAA appearances. In addition, Johnson has seen six of his former assistant coaches become head coaches at successful programs.

Johnson has been rewarded as the consensus SEC Coach of the Year and was a finalist for four national coach of the year honors as he became the first LSU men's basketball coach to win the league title and take the team to post-season play in his first year at the school.

Under Johnson's watch, he has already coached an SEC POY in Marcus Thornton who now plays for the NO Hornets, and Tasmin Mitchell, who finished his career as the third all-time leading scorer and sixth all-time rebounder in school history. Mitchell, Garrett Temple (who has logged NBA time) and Chris Johnson are all playing in the NBA D-League.

Those four players represent Johnson's ability to teach and mold a well-rounded basketball player into having both a good offensive and defensive presence that can benefit the team and provide a chance to play at the next level.

Johnson has always been a big believer in special causes and joined former LSU basketball coach Dale Brown and star center Shaquille O'Neal in cutting a series of commecials that aired nationally for the "Be A Match" organization in support of bone marrow donors.

This past June, Johnson was part of a 10-day trip to Africa as part of the TRIAD Trust program that was established to stop the transmission of HIV through culturally relevant, locally sustainable health and life skills education-based programs in communities affected by HIV/AIDS.

He also is a member of the Board of Directors of the National Association of Basketball Coaches and has served on the NABC Special Committee on Recruiting and Access.

Johnson, who was born in Berkeley, Calif., and calls Seattle, Wash., his home, is married to Jackie and they have two children: a daughter, Tinishia, 27, and a son, Terry, 24.

The Trent Johnson Record

		/----OVERALL---/		/---CONF.---/		
YEAR	**SCHOOL**	**W-L**	**PCT.**	**W-L**	**PCT.**	**FINISH**
1999-00	Nevada	9-20	.310	6-10	.375	3rd-Big West
2000-01	Nevada	10-18	.357	3-13	.187	9th-WAC
2001-02	Nevada	17-13	.567	9-9	.500	5th-WAC
2002-03	Nevada	18-14	.562	11-7	.611	4th-WAC NIT First Round
2003-04	Nevada	25-9	.735	13-5	.722	1st WAC/Tourney Champ; NCAA Sweet 16
2004-05	Stanford	18-13	.581	11-7	.611	4th-Pac 10/NCAA First Round
2005-06	Stanford	16-14	.533	11-7	.611	5th-Pac 10/NIT Second Round
2006-07	Stanford	18-13	.581	10-8	.555	6th-Pac 10/NCAA First Round
2007-08	Stanford	28-7	.800	13-5	.722	2nd-Pac10/NCAA Sweet 16
2008-09	**LSU**	**27-8**	**.771**	**13-3**	**.812**	**1st-West, SEC Champs, NCAA 2nd rd.**
2009-10	**LSU**	**11-20**	**.354**	**2-14**	**.125**	6th-West
2010-11	**LSU**	**10-14**	**.435**	**2-7**	**.222**	
Totals	**12 Years**	**207-163**	**.561**	**104-95**	**.525**	**7 tournaments, 2 NCAA Sweet 16**
Nevada	**5 Years**	**79-74**	**.516**	**42-44**	**.488**	**1 WAC title, 1 NCAA Sweet 16**
Stanford	**4 Years**	**80-47**	**.630**	**45-27**	**.625**	**4 tournaments, 1 NCAA Sweet 16**
LSU	**3 Years**	**48-42**	**.539**	**17-23**	**.436**	**1 SEC Title, 1 NCAA 2nd Rd.**

The Johnson File

NAME: Trent Johnson
BIRTH DATE: September 12, 1956
AGE: 54
BIRTHPLACE: Berkeley, Calif.
HOMETOWN: Seattle, Wash.
WIFE: Jackie
CHILDREN: Tinishia (27), Terry (24)
COLLEGE: BS, Boise State University, 1986

PLAYING EXPERIENCE

Boise State University (Boise, Idaho)
Finished in the top 10 in career scoring and rebounding at the school ... In 1976, team advanced to NCAA Tournament after winning the Big Sky Tournament ... In his junior year, named the Most Improved Player and in his final season was named All-Big Sky.

COACHING EXPERIENCE

1986-89 - Assistant Coach, Utah
1989-92 - Assistant Coach, University of Washington
1992-96 - Assistant Coach, Rice.
1996-99 - Assistant Coach, Stanford
1999-04 - Head Coach, University of Nevada ... Compiled a 79-74 overall record ... 2003 team went to NIT, 2004 team won WAC Tourney and advanced to the NCAA Sweet 16.
2004-08 - Head Coach, Stanford ... Four year record of 80-47 ... Team advanced to post-season play each of his four years, 2008 team won 28 games and advanced to the NCAA Sweet 16.
April 10, 2008 -- Named the 20th Head Basketball Coach at LSU.
2008-09 -LSU wins the SEC title with 13-3 record, finishes 27-8 and advances to the second round of NCAA Tournament to push mark to seven straight years of coaching teams to post-season play.
Nov. 24, 2010 -- Won his 200th game as a collegiate head coach (78-36, vs. Centenary).

LEAGUE COACH OF THE YEAR HONORS

2003 -- Western Athletic Conference
2008 -- Pac-10
2009 -- Southeastern Conference

CAREER SPECIALTY NUMBERS

CAREER DOUBLE-FIGURE GAMES
Storm Warren 26
Andre Stringer 16
Ralston Turner 12
Malcolm White 10
Aaron Dotson 9
Matt Derenbecker 8
Garrett Green 7
Eddie Ludwig 1

CAREER DOUBLE-FIGURE REBOUNDS
Storm Warren 12
Malcolm White 4
Garrett Green 2

CAREER DOUBLE-DOUBLES
Storm Warren 11
Malcolm White 2
Garrett Green 2

CAREER THREE-POINTERS
Andre Stringer 48
Ralston Turner 38
Matt Derenbecker 27
Aaron Dotson 22
Chris Bass 11
Garrett Green 8
Daron Populist 7
Jalen Courtney 2
Eddie Ludwig 2

CAREER ASSISTS
Chris Bass 198
Aaron Dotson 71
Andre Stringer 70
Eddie Ludwig 38
Matt Derenbecker 28
Ralston Turner 27
Storm Warren 27
Garrett Green 20
Daron Populist 15
Malcolm White 6

CAREER BLOCKS
Storm Warren 86
Malcolm White 33
Garrett Green 27
Aaron Dotson 19
Chris Bass 7
Andre Stinger 4
Eddie Ludwig 4
Ralston Turner 4
Matt Derenbecker 1
Jalen Courtney 1

CAREER STEALS
Storm Warren 70
Chris Bass 43
Garrett Green 29
Eddie Ludwig 29
Andre Stringer 27
Aaron Dotson 24
Matt Derenbecker 17
Ralston Turner 11
Malcolm White 6
Daron Populist 1

2010-11 LSU Men's Basketball Roster

NO.	NAME	CL.	POS.	HT.	WT.	EXP.	HOMETOWN/LAST SCHOOL
3	Garrett Green	Jr.	F	6-11	230	2VL	Woodland Hills, Calif/Taft HS
4	Chris Bass	Jr.	G	6-1	185	2VL	Baton Rouge, La./Lee Academy (Ma.)
5	Malcolm White	Jr.	F	6-9	225	RS	Baton Rouge, La./Ole Miss
10	Andre Stringer	Fr.	G	5-9	170	HS	Jackson, Miss./Forest Hill HS
13	Eddie Ludwig	So.	F	6-9	215	1L	Metairie, La./Metairie Park Country Day
14	Jalen Courtney	Fr.	F	6-8	210	HS	Jackson, Miss./Provine HS
21	Matt Derenbecker	Fr.	G	6-7	185	HS	Metairie, La./Metairie Park Country Day
22	Ralston Turner	Fr.	G	6-6	193	HS	Muscle Shoals, Ala./Muscle Shoals HS
24	Storm Warren	Jr.	F	6-7	230	2L	Monroe, La./Richwood HS
25	Daron Populist	So.	G	5-10	170	1L	Slidell, La./Salmen HS
41**	Justin Hamilton	Jr.	C	6-11	260	TR	Alpine, Utah/Iowa State
45	Aaron Dotson	So.	G	6-4	205	1L	Seattle, Wash./Rainier Beach HS
55**	Andrew Del Piero	So.	C	7-2	286	RS	Austin, Texas/Westlake HS

**redshirt in 2010-11 after transferring from Iowa State; **redshirt in 2010-11

Head Coach: Trent Johnson (Boise State, '86), 3rd year at LSU
Assistant Coach: Donny Guerinoni (Nevada, '01), 3rd year at LSU
Assistant Coach: Lynn Nance (Washington, '65), 1st year at LSU
Assistant Coach: Brent Scott (Rice, '03), 3rd year at LSU)
Director of Basketball Operations: Nick Robinson (Stanford, '05), 2nd year at LSU
Executive Asst. to Head Coach: Brittany Carvalhido (Oklahoma State, '05),1st year LSU men, 3rd year at LSU

A High School Correction

We must make note that there is a mistake in the written media guide publications on the high school of LSU's Andre Stringer ... He is actually from **Forest HILL** High School in Jackson, Miss., not Forest Park as appears in the guide ... He is one of two players from Jackson as Jalen Courtney came to LSU from Provine High.

Transactions

Center Andrew Del Piero was redshirted prior to the beginning of the season ... Dennis Harris sprained his left ankle the week of the season opener ... Missed the first seven games, but returned against Central Michigan (12/11) ... Eddie Ludwig saw limited time in mid-December due to a cut on his head ... Dennis Harris was dismissed from the team on Jan. 7 because of violation of team rules ... Ralston Turner suffered a stress reaction in his right foot late in the Virginia game (1/2) and missed the first five league games ... Returned to play at Alabama (1/29) ... Storm Warren did not play vs. Virginia (1/2) with tendonitis in his right Achilles ... Played limited minutes in first four SEC games ... Held out of UT (1/26) and Alabama games (1/29) ... Matt Derenbecker suffered a first degree left ankle sprain late in first half, returned to play in second half vs. SC (2/2) ... Limited to just eight minutes against Miss. State (2/5) ... Started and scored 19 vs. Ole Miss (2/9) ... Jalen Courtney, right knee problem ... Out for Arkansas game.

The Numbers Game

Here are some of the important numbers with the LSU basketball program:

103 – This is the 103rd season of basketball at LSU.

33-4 – LSU record in Trent Johnson era when scoring at least 70 points.

6 -- Fewest points in a half LSU has allowed (1/8 first half at Auburn) ... Previous mark 9 vs. N. Carolina (12/4/82)

4-26 -- Arkansas win (1/12) marked the fourth time in the Trent Johnson era and the second time this season (Central Michigan the other - 12/11) that LSU has won when scoring less than 60 points.

7-1, 21-4 -- First loss Saturday against Miss. State ... Record this season and Coach Johnson's tenure when LSU allows less than 60 points.

2-2 -- LSU record in overtime in Trent Johnson era (1-1 this year, C. Carolina, 12/13, McNeese 12/16)

5 -- Wins in the Trent Johnson era when LSU trailed both at 10 and 5 minute marks (last Central Michigan, 12/11)

1 -- First loss (at Ole Miss, 2/9) in 10 games this season when leading at the 10 and 5 minute marks.

1 -- One loss in Trent Johnson era when LSU scores at least 80 points (Aub, 1/20/10)

11 -- Number of career double doubles by Storm Warren (two this season)

2 -- Number of career double doubles this season and career for Malcolm White and Garrett Green.

10-0 -- Record when LSU shoots 50 percent or better in the Trent Johnson era (3-0 this year)

7 -- Number of times LSU has won when outrebounded in Trent Johnson era (7-28 record)

38-12 -- Record when LSU out rebounds opponent, but three losses this year (Nicholls, Memphis, Miss. State).

44-6 -- Record when LSU out shoot opponents (10-2 this season).

8 -- Number of games starters Ralston Turner (5) and Storm Warren (3) missed with injuries.

1407 -- Number of LSU wins in program history (1,400 came 11/24 vs. Centenary)

6 -- Number of SEC titles LSU has won since 1980 (second most in SEC)

3 – Number of SEC Championships won or shared since 2000 (2000, 2006, 2009)

10 -- Number of SEC championships LSU has won, second most in league.

Last Game – Ole Miss 66, LSU 60 (February 9 -- Baton Rouge, La.)

LSU continued to show improvement at Ole Miss, coming closer to sustaining its game for the full 40 minutes, falling in the final three minutes to the Rebels ... LSU shot over 40 percent for just the second time in SEC play, hitting 45.1 percent (23-51) and outshooting Ole Miss (21-54, 38.9%) ... Tigers also outshot the Rebels from the arc hitting 8-21 (38.1%) to Ole Miss' 5-16 (31.3%) ... LSU was just 6-of-12 at the line, compared to 19-of-30 for the Rebels ... Ole Miss had a 39-30 advantage on the glass.

Matt Derenbecker tied the team high this season for threes with five, hitting 5-of-7 for 19 points in his return to the starting lineup, while Ralston Turner had his best game since his return, hitting three treys for 16 points ... Storm Warren returned to the starting lineup and had 10 points in 20 minutes of play ... LSU trailed the game, 33-32, at the half, jumping to an eight-point lead of 49-41 with 11:29 to play ... Ole Miss would tie the game at 51-51 and the game would be tied four more times at 60-60 on a Turner three at 3:03 to play ... But LSU failed to score again in the game as Ole Miss a minute later took the lead on a bucket and finished with four free throws for the final margin.

It marked the first time this year that LSU lost a lead with five minutes to play.

What Won For LSU

There was a similar look in the last three LSU victories against Southern (12/27), Auburn (1/8) and Arkansas (1/12):

Southern – 4-of-26 FG (15.4%), 1-of-5 3FG (20%), out rebounded by 4 ... LSU leads, 28-12
Auburn – 2-of-24 FG (8.3%), 1-of-8 3FG (12.5%), out rebounded by 12 ... LSU Leads, 32-6
Arkansas – 5-of-27 FG (18.5%), 1-of-9 3FG (11.1%), out rebounded by 16 ... LSU leads, 31-17

The three teams were a combined 11-of-77 (14.3%) from the field, 3-of-22 from three-point range and were out rebounded a combined 32 boards in the three games.

LSU's first half against Auburn (1/8), a combination of LSU defense and a bunch of Auburn missed shots that led to LSU's 32-6 advantage that sent researchers scrambling for the record books for fewest points in a first half in the shot clock era:

1. 5 – by California, vs. Notre Dame (21), 11-26-10
2. 6 – by Auburn, vs. LSU (32), 1-8-11
2. 6 – by Northwestern, vs. Illinois (30)

Savannah State scored just four points in the second half on Jan. 7, 2008 against Kansas State for the fewest points allowed in any half.

The LSU school record actually came in the pre-shot clock era of nine points scored by North Carolina on Dec. 4, 1982 ... In the shot clock era, the fewest points is the 10 Nicholls scored in the second half on Dec. 30, 2001 ... In an SEC game, the previous low LSU has surrendered is 14 by Alabama in the first half on Jan. 20, 1988.

Looking At The Last Three Games

LSU has continued to improve in the last three games as it finds itself getting its players back healthy and putting a full lineup back on the floor:

Against South Carolina (2/2), the Tigers rallied from 13 points down to cut the margin to four with just over four minutes remaining, but the Gamecocks came up with timely buckets in the final minutes to assure the victory.

Versus Mississippi State (2/5), LSU had rallied from three down to take a three-point lead on back-to-back treys by Andre Stringer that gave LSU a 57-54 advantage with 3:23 to play ... LSU would not score again as Mississippi State got a bucket and two free throws to take a 58-57 lead with 1:59 to play ... LSU would not get a shot up after that, turning the ball over three times giving State the win despite one of LSU's best defensive efforts of the year.

This past Wednesday at Ole Miss (2/9), the Tigers led for most of the second half before a series of basket exchanges that left the game tied at 60-60 on a Ralston Turner three with 3:03 to play ... Again, LSU couldn't get any points the rest of the way, although they got some good shots off this time ... Ole Miss a minute later got the lead for good on a jumper and then added four free throws for the final margin.

The Band Is Back Together

The Tigers lineup is beginning to look familiar, especially after the Ole Miss game Wednesday when all three players who missed SEC time because of injuries were in double figures:

Storm Warren – tendonitis in right Achilles, discovered before Jan. 2 UVA game, missed three game off and on in January, returned to starting lineup against Ole Miss, scored 10 points on 5-of-10 shooting, blocking two shots.

CAREER DOUBLE-DOUBLES

STORM WARREN (11)

Game	Date	Pts	Reb
Alcorn State	11/20/08	11	11
ULM	11/13/09	15	12
Indiana State	11/16/09	14	12
Western Ky.	11/17/09	20	11
UL-Laf.	12/1/09	18	16
N'wesern st.	12/12/09	21	16
SE Louisiana	12/14/09	14	12
Nicholls	12/17/09	13	11
Auburn	1/20/10	17	11
UT-Martin	11/18/10	12	11
Houston	11/30/10	12	11

MALCOLM WHITE (2)

Game	Date	Pts	Reb
UT-Martin	11/18/10	12	15
Southern	12/27/10	16	11

GARRETT GREEN (1)

Game	Date	Pts	Reb
Wichita St	12/18/10	15	13
Arkansas	1/12/11	10	10

LSU Scoring Runs

5-0	27
6-0	22
7-0	9
8-0	5
9-0	6
10-0	5
11-0	2 (UTM, C. Mich)
12-0	
13-0	
14-0	1 (Centenary)
15-0	2 (Auburn, Auburn)

Opp. Scoring Runs

5-0	26
6-0	17
7-0	17
8-0	9
9-0	7
10-0	1
11-0	4 (C. Mich, Aub, Miss, Ala)
12-0	1 (Ole Miss)
13-0	1 (Rice)
14-0	1 (C. Carolina)
18-0	1 (Auburn)

COMPARING THE STATISTICS

Overall	LSU	ARK
Scoring Average	62.8	69.9
Opp. Scoring Average	64.5	65.5
Scoring Margin	-1.7	+4.3
FG Percentage	39.9	43.3
Opp. FG Percentage	40.1	40.1
3 PT FG Pct.	32.0	33.4
Opp. 3 PT FG Pct.	32.0	31.4
3FGs per Game	5.8	6.0
FT Percentage	66.0	68.6
Opp. FT Percentage	69.4	72.0
FT Made Per Game	14.1	15.5
Rebound Avg.	35.8	34.1
Opp. Rebound Avg.	36.4	38.6
Rebound Margin	-0.6	-4.5
Assists Average	11.4	12.0
Turnover Average	14.6	13.4
Blocks Average	3.9	6.5
Steals Average	6.0	8.3

--

SEC Games Only	LSU	ARK
Scoring Average	53.9	64.5
Opp. Scoring Average	66.8	68.0
Scoring Margin	-12.9	-3.5
FG Percentage	36.5	41.9
Opp. FG Percentage	41.4	42.9
3 PT FG Pct.	24.7	28.9
Opp. 3 PT FG Pct.	35.5	31.8
3FGs per Game	4.8	3.9
FT Percentage	62.7	69.1
Opp. FT Percentage	72.7	74.5
FT Made Per Game	10.7	17.0
Rebound Avg.	33.9	31.0
Opp. Rebound Avg.	38.1	38.9
Rebound Margin	-4.2	-7.9
Assists Average	10.1	9.9
Turnover Average	15.1	11.8
Blocks Average	3.8	5.0
Steals Average	5.2	6.4

Ralston Turner – missed first five SEC games with stress reaction in right foot suffered in UVA game (Jan. 2), hit 6-of-10 field goals, including three treys with three assists in 37 minutes, posting 16 points.

Matt Derenbecker – played just eight minutes hobbled by sprained ankle against Mississippi State (2/5), but starts at Ole Miss and hits 5-of-7 treys in a 19-point, 37-minute performance. Becomes second player this season to his five treys for LSU.

O'Bryant To Play In McDonald's All-Star Game, March 30

LSU men's basketball signee Johnny O'Bryant of East Side HS in Cleveland, Miss., was named to the East squad for the 2011 McDonald's All-American game, set for March 30 at the United Center in Chicago ... O'Bryant, 6-10 and 260, signed with LSU and Coach Trent Johnson during the fall 2010 signing period and will join the Tigers for the 2011-12 basketball season ... The announcement was made on ESPNU on Thursday afternoon. O'Bryant is ranked 30th on the ESPNU 150 and the seventh-ranked power forward. He is averaging 19.2 points per game, 14.7 rebounds per game and 6.2 blocks per contest for East Side.

Of O'Bryant, Paul Biancardi of ESPNU Recruiting said: "O'Bryant is a true post player whose powerful body and strength allow him to carve out position in the paint. He also has strong hands to rebound and soft hands to score inside."

David Telep, ESPN.com's senior basketball recruiting analyst said: He'll be remembered for his size and overall athletic ability. On dozens of occasions at major national events, O'Bryant would complete a spin move or knock down a jumper. The move would defy his size but demonstrate his physical gifts.

About Arkansas, The Series

Arkansas lost its third straight game Wednesday night at Mississippi State, 67-56 ... State shot 46.8 percent from the field (22-47) and 43.8 percent (7-16) from the three-point arc, while the Razorbacks made 33.3 of their attempts (20-60) and 7-of-20 from the arc ... Mississippi State out rebounded Arkansas, 41-28 ... Marcus Britt was the only player in double figures with 10 points ... One point Arkansas excelled, getting 25 points off Mississippi State's 21 turnovers.

The Razorbacks lead the series, 29-22, with a 14-5 advantage in games in Fayetteville ... LSU has won two straight games, four of the last five and 14-of-the-last-20.

In the first meeting of the year, LSU used a strong first half to build a 31-17 lead and then was able to get the 56-53 decision ... Malcolm White led LSU with 13 points, while Matt Derenbecker had 12 and Andre Stringer 11 ... Marshawn Powell had 15 points and Delvon Johnson 10 for the Razorbacks .... LSU out rebounded Arkansas 46-32 and took advantage of Arkansas shooting just 18 percent in the first half.

John Pelphrey is in his ninth year as a head coach and his fourth year as the head coach of the Arkansas Razorbacks.

Season 40 At PMAC

It was the 1971-72 season that the first game was played in the then LSU Assembly Center, although the Tigers had to open on the road for the first five games before returning home to open the building on Jan. 3, 1972 against Vanderbilt, an 80-73 loss. The Tigers got their first win in the building on Jan. 6, 1972 against Georgetown, 90-71.

LSU is 461-160 all-time in the building and 214-124 in SEC home games in the PMAC ... Trent Johnson is 10-10 in his career in SEC home games ... LSU is 8-6 overall home, 1-3 in league play.

On The Road

The win by the Tigers at South Alabama on Nov. 28 marked the first win on an opponent's home court since the Tigers beat Kentucky on Feb. 28, 2009 ... Between home and neutral courts a year ago, LSU was 0-13, compared to the championship year of 2009 when LSU was 8-6, including 6-3 in SEC play ... LSU's win at Auburn (1/8) was its second road win of the year ... In program history, LSU is 402-575 on opponent's home courts ... Trent Johnson is 8-18 in true road games and 10-28 in all games away from the Maravich Center ... LSU is 2-6 in road games this year, 2-8 in all games away from the PMAC.

LSU Second In SEC Titles Over Last 30 Years

LSU has won 10 Southeastern Conference titles in its first 102 seasons and six of those have come since the 1980-81 season, which is second only to the 12 that Kentucky has won during that time period. Florida is third with four. Tennessee (3), Mississippi State (2), Alabama (2) and Arkansas (2) are the only ones with multiple conference regular season titles in that time period.

Shooting The Ball

LSU's best shooting percentage came Wednesday night against Ole Miss as LSU was 23-of-51 from the field for 45.1 percent ... It was the first time the Tigers shot 40 percent or better from the field since the opening conference game against Auburn when LSU posted a 42.9 percent

total ... Those are the only two times LSU has shot 40 percent or better since the Dec. 16 game with McNeese State ... For the season, LSU is shooting 39.9 percent overall and 36.5 percent in the nine league games.

Three times this season, LSU has been able to shoot at least 50 percent from the field (against Northwestern State, 11/12; at South Alabama, 11/28; and, Houston, 11/30) ... The Tigers are 3-0 this year and 10-0 since Trent Johnson's LSU tenure began when the team shoots 50 percent or better.

The Northwestern State game (24-of-40, 60 percent) marked the first time LSU shot 60 percent from the field since shooting 63.6 percent against Grambling State on Dec. 13, 2008.

The Arc

After making threes on a somewhat record pace through the first part of the season, the treys have been hard to come by for the Tigers who are now 140-of-437 (32.percent) ... LSU is 43-of-174 (24.7 percent) in the league ... Against Ole Miss, the Tigers were 8-of-21 or 38.1 percent, LSU's best single-game three-point percentage since shooting 42 percent on Dec. 29 at Rice.

LSU has made an average of 5.8 treys a contest, an improvement from last season when LSU made 141 threes (an average of 4.5 a game) ... LSU needs just two treys to move past last year's total makes ... LSU made just 28.7 percent a year ago from the arc ... With Ralston Turner slowed, Andre Stringer is now the team leader with 48 makes ... Turner has 38, Matt Derenbecker 27 and Aaron Dotson 15 ... Those four have combined to make 128 of LSU's 140 treys.

The South Alabama game, with LSU making 70.6 percent, marked the first time LSU had hit 70 percent in a game since Jan. 7, 1989 when LSU was 7-of-9 from the three-point line against Auburn (77.8 percent) ... Twice this season at South Alabama and at Rice, LSU has made 12 treys.

The Free Throws

LSU's season percentage is now at 66.0 percent (338-512) for the season ... LSU averaged 70 percent from the stripe in the first eight games of the season, but in the SEC games is 96-of-153 (62.7 percent), up from 55.9 percent prior to the first Ole Miss game (1/22).

Eddie Ludwig leads the team at 79.6 percent (39-of-49), with Andre Stringer at 75.7 percent (84-111), Matt Derenbecker 75 percent (18-24) and Aaron Dotson at 73.5 percent (61-of-83).

Player Efficiency Quota

Like the quarterback ratings in the NFL, the NBA uses an efficiency scale to determine its top players ... It's the plus or minus number coaches look at when determining the success of a players game night ... The quotient is based on a plus-minus + total of: (Points + Rebounds + Assists + Steals + Blocks) minus ((Field Goal Attempts – Field Goals Made) + (Free Throw Attempts – Free Throws Made) + Turnovers) ... Here is what the crack research staff at LSU came up with when applying the formula to some of the LSU players and their season efficiency quota average coming into Wednesday's game:

Storm Warren - +9.6, unchanged
Andre Stringer - + 9.0, down 0.4
Malcolm White -- +8.9, down 0.2
Ralston Turner -- +7.4, plus 0.3 (+ 18 game efficiency at Ole Miss)
Garrett Green -- +7.4, down 0.2
Aaron Dotson -- +6.6, down 0.3
Matt Derenbecker -- +5.7, plus 0.5 (+18 game efficiency at Ole Miss)
Eddie Ludwig -- +5.2, unchanged
Chris Bass -- +3.5, down 0.2

The figure also comes into played in individual game totals and here are some of the best this year -- +25, Aaron Dotson vs. Memphis (11/21); +24, Storm Warren vs. Houston (11/3); +22, Andre Stringer, South Alabama (11/28); +22, Garrett Green, Wichita State (12/18); +22 Malcolm White, Southern (12/27) ... Garrett Green in the Auburn game (1/8) with his 18 points, five rebounds, an assist, a block and a steal, finished at +21 ... Matt Derenbecker was +19 in the contest.

Aaron Dotson

A knee injury at Rainier Beach HS caused him to miss most of his senior season after signing with LSU and it shook his confidence as a college freshman ... Against Northwestern State (11/12), Dotson hit 5-of-5 field goals (one of only two players in the SEC to be perfect from the field on opening night) and scored 17 points in 27 minutes of play ... Against UT-Martin, Dotson hit 4-of-8 field goal attempts and 5-of-6 at the line to get 13 points and six rebounds in 19 minutes ... Against Memphis (11/21), Dotson scored 12 points and had one of the rare four-point plays with a long three-pointer and a free throw ... Dotson has been in double figures twice in SEC play at Kentucky (1/15) and vs. Mississippi State (2/5) with 10 points each ... He is averaging 7.2 points per game (fourth on the team), compared to his freshman average of 3.2 points a season ago ...

TIGER TRENDS

LSU RECORD...	10-11	COACH J ERA
In November	5-2	13-4
In December	3-4	14-7
In January	2-5	9-16
In February	0-3	9-10
In March		3-5
In April		
LSU vs. AP Ranked Opponents		
At home		0-4
On the road	0-1	0-2
Neutral	0-1	1-3
LSU's Record in Games...		
Decided by 5 pts or less	2-2	11-7
Decided by 10 pts or less	4-8	19-22
Decided by 11 pts or more	6-6	29-20
At night	9-10	36-25
During the day	1-4	12-17
Decided in Overtime	1-1	2-2
Televised	7-12	26-38
LSU's Record When Scoring...		
Less than 60 points	2-9	4-27
60-69 points	2-5	11-11
70-79 points	4-0	17-3
80-89 points	2-0	12-1
90-99 points		4-0
100 or more points		
LSU's Record When Allowing...		
Less than 60 points	7-1	21-4
60-69 points	2-4	19-12
70-79 points	1-8	7-23
80-89 points	0-1	0-8
90-99 points		1-1
100 or more points		
LSU's Record When...		
Leading at the half	10-4	38-12
Losing at the half	0-10	7-31
Tied at the half		3-2
Lead 10 minutes left	9-1	41-4
Losing 10 minutes left	1-13	5-37
Tied 10 minutes left		2-1
Lead 5 minutes left	9-1	42-2
Losing 5 minutes left	1-12	5-39
Tied 5 minutes left	0-1	1-1
LSU's Record When Shooting...		
50% or higher	3-0	10-0
Less than 50%	7-14	38-42
Better than opponent	10-2	44-6
Worse than opponent	0-12	4-36
Even Shooting		
More 3PT FGs than opp.	3-5	19-9
LSU's Record When...		
Outrebounding opp.	9-3	39-12
Outrebounded by opp.	1-11	7-29
Equal rebounds		2-1
LSU's Record When Committing...		
Fewer TO than opp.	3-5	26-16
More TO than opp.	7-7	18-21
Equal TO	0-2	4-5
15 or fewer TO	6-9	32-32

TRENT JOHNSON ERA INDIVIDUAL SUPERLATIVES

Points
1. 41 Tasmin Mitchell - at Miss. St. (2-11-09)
2. 38 Tasmin Mitchell - vs. Aub. (1-20-10)
3. 33 Marcus Thornton - vs. SE La (1-3-09)
4. 32 Marcus Thornton - vs. Fla. (2-24-09)
5. 31 Marcus Thornton - vs. Miss. St. (1-21-09)
6. 30 Marcus Thornton - 3 times
6. 30 Tasmin Mitchell - vs. SC (1-14-09)

FG Made
1. 15 Tasmin Mitchell - vs. Aub (1-20-10)
2. 12 Tasmin Mitchell - at Miss. St. (2-11-09)
2. 12 Tasmin Mtichell - at Georgia (2-4-09)
4. 11 Tasmin Mitchell - vs. Nicholls (12-17-09)
4. 11 Marcus Thornton - 3 times

3FG Made
1. 6 Marcus Thornton - vs. Florida (2/24/09)
2. 5 Matt Derenbecker - at Ole Miss (2/9/11)
2. 5 Ralston Turner - vs. Wichita (12/18/10)
2. 5 Marcus Thornton - twice
2. 5 Bo Spencer - twice
8. 4 Andre Stringer - five times
8. 4 Aaron Dotson - at S. Alabama (11/28/10)
8. 4 Ralston Turner - at Rice (12/29/10)
8. 4 15 other times

FT Made
1. 15 - Tasmin Mitchell - vs. Miss. St (2-11-09)
2. 12 - Marcus Thornton - Auburn (2-21-09)
3. 11 - Andre Stringer - vs. Houston (11/30/10)
3. 11 - Tasmin Mitchell - NW State (12-12-09)
5. 10 - Marcus Thornton - Florida (2-24-09)
5. 10 - Tasmin Mitchell twice

Rebounds
1. 18 Tasmin Mitchell - vs. SE La. (12-14-09)
2. 17 Tasmin Mitchell - vs. Tennesse (2-4-10)
3. 16 Storm Warren - vs. NW State (12/12/09)
3. 16 Storm Warren - vs. UL-Laf (12-1-09)
5. 15 Malcolm White - vs. UT-Martin (11/18/10)
5. 15 Tasmin Mitchell - Cal St Full (12/2/08)

Assists
1. 9 Garett Temple - vs. Ole Miss (2/14/09)
1. 9 Garrett Temple - vs. Ole Miss (1/17/09)
3. 8 Chris Bass -- at Rice (12/29/10)
4. 7 Andre Stringer -- vs. Arkansas (1/12/11)
4. 7 Garrett Temple - vs. Cal St Full (12/2/08)
5. 6 Bo Spencer - vs. Florida (2/24/09)
5. 6 Garrett Temple - 4 times
5. 6 Chris Bass - 4 times

Blocks
1. 7 Chris Johnson - vs. Arkansas (1/31/09)
2. 6 Malcolm White -- at Alabama (1/29/11)
2. 6 Chris Johnson - twice
5. 5 Chris Johnson - Nicholls State (12/17/08)

Steals
1. 7 Marcus Thornton - vs. Arkansas (2/18/09)
2. 6 Tasmin Mitchell - vs. UL-Laf (12/31/08)
2. 6 Garrett Temple - twice
5. 5 Tasmin Mitchell - vs. Kentucky (2/28/09)
5. 5 Garrett Temple - vs. Xavier (1/24/09)
5. 5 Bo Spencer - vs. S. Carolina (1/14/09)
5. 5 Storm Warren - vs. Arkansas (2/24/10)
5. 5 Chris Bass - NW State (11/12/10)

Dotson has doubled his three-pointers this season (7 to 15) and upped his three-point percentage from 15.2 percent a year ago to 34.9 percent ... The same could be said of his free throw percentage now at 73.5 percent (61-83) compared to 23-43 (53.5 percent) a year ago.

Chris Bass Turning Assist Numbers

The junior, whose brother Brandon, was 2005 SEC Player of the Year and plays now for the NBA Orlando Magic, last year was one of the tops in the SEC in assist-to-turnover ratio with 97 assists and just 38 turnovers ... Only in three games this year has he not had an equal or positive assist-to-turnover ratio and had the best game of his career at Rice (12/29) when he had eight assists and just one turnover in 24 minutes of play ... For Bass, it marked the first eight assist game for an LSU player since Garrett Temple had nine in 2009.

Bass now has 60 assists and 36 turnovers for the season ... In his career, Bass has hit the 200 assist mark and 88 turnovers (career 2.3 assist-to-turnover ratio).

Andre Stringer

The freshman from Jackson had a unique streak of being the Tigers top scorer in each of the first six games and double figures for the first seven ... He is the leading scorer for the team at 13.0 points per game and in league play at 11.3 a contest after posting his third best game of the season, 19 points against South Carolina (2/2) and following with 15 against Mississippi State (2/5) ... He has made four treys in a game five times and has 48 for the season (48-of-147), 32.7 percent ... He is also averaging 2.4 rebounds and 2.8 assists while playing 30.8 minutes a game ... Stringer has been compared to Darrel Mitchell, the point guard who could also shoot the three in 2006 when LSU went to the NCAA Final Four ... Against Arkansas (1/12), Stringer had seven assists and just two turnovers ... He is the sixth leading freshman scorer in the league and fourth among freshman in assists.

Ralston Turner

Turner's delayed SEC start has been a work in progress as he gets his rhythm and conditioning back ... The rhythm returned at Ole Miss as he hit three treys and scored 16 points, playing 37 minutes Wednesday night.

The freshman had the best game by any LSU player this season against McNeese State (12/16), scoring 23 points ... But what he did against Wichita (12/18) may have been even more impressive as he scored all 21 points in the second half to lead LSU to a rally from 17 down in the first half to take the lead ... He became the first player this season to post back-to-back 20-plus point games and he had five treys in the game, tied for the second most by a player in the Trent Johnson era at LSU ... He is second on the team in scoring averaging 12.3 points per game ... He also became the first Tiger in almost a year to play more than 40 minutes, playing 41 in the overtime contest with McNeese ... Turner started the first 15 games for LSU, and all 19 he has played in.

Freshman Scoring

Turner and Stringer are leading the freshman scoring group for the team that has accounted for over 47 percent of the scoring and 36 of LSU's 59 double figure scoring games this season (Stringer 16, Turner 12, Matt Derenbecker 8) ... Also LSU is one of three teams in the league with a freshman as leading scorer and one of two teams with multiple freshman on the top of the scoring chart for the team ... LSU has Turner and Stringer, while Kentucky has three freshmen (Jones, Knight and Lamb) ... South Carolina has freshman Bruce Ellington leading the Gamecocks in scoring ... Alabama's Trevor Releford is third in scoring for the Tide and Tobias Harris of UT is second in scoring.

Tigers Very Young, According to Pomeroy

This team with no seniors is one of the youngest in Division I basketball this year, ranked 327th youngest of 345 teams, according to the latest rankings of Ken Pomeroy at kenpom.com ... In fact, LSU is ranked youngest in the SEC. just ahead of South Carolina at 324.

Storm Warren

The veteran member returned to the starting lineup for the first time since the Dec. 27 Southern game on Wednesday night, scoring 10 points with two blocks in 20 minutes ... He had played in 48 consecutive games dating back to the end of the 2009 regular season until missing the game at Virginia (1/2) ... He had his second double double of the season at home against Houston (11/30) with 12 points and 11 rebounds ... Warren had his fourth double figure game against North Texas, hitting 5-of-11 shots for 10 points ... He now has 11 career double doubles ... The other came against UT-Martin (11/18) when he also had 12 points and 11 rebounds ... He had one of his double doubles as a freshman, eight last season and now two as a junior ... He was two off his career high in boards when he pulled down 14 against Nicholls State (11/16) ... He is averaging a team co-best 5.7 rebounds a game this season and 6.2 points per game.

Malcolm White

White became the 38th player in LSU history to grab at least 15 rebounds in a game, hitting that number against UTM (11/18) in recording his first collegiate double double ...White, who played at Ole Miss for two seasons, before transferring and sitting out last year under NCAA transfer rules, had 12 points, 15 rebounds and three blocks in 31 minutes ... White came off the bench for the first time at LSU against Southern (12/27) with 15 points and 11 rebounds ... He is averaging 8.2 points (third on the team) and 5.7 rebounds a game with his fourth double figure rebound game at Ole Miss Wednesday with 11 ... At Alabama (1/29), he recorded six blocks, the most since Chris Johnson blocked six in January 2009 and had his 10th double figure game against South Carolina with 10 points (2/2).

Garrett Green

Green is probably the healthiest he has been at LSU fighting back problems all through his career ... Twice after scoring eight points off the bench against Memphis (11/21) and Centenary (11/24), he came back and just missed his first double digit scoring game with nine points in 20 minutes against Coastal Carolina (12/13) ... But starting with the Wichita (12/18) game, things have come up good for Green as he recorded career highs in minutes, points and rebounds to record his first double double with 15 points and 13 rebounds ... The consistency Coach Johnson wanted to see may have shown through as he now, after recording his second double double against Arkansas (1/12) with 10 points and 10 rebounds, the junior has double figure games in seven of the last 13 games after a 12-point, nine rebound night versus South Carolina (2/2) ... Green is now averaging 6.7 points for the season and 5.4 rebounds; and, 8.7 points and 5.9 rebounds in SEC games.

Comparing seasons, Green played 320 minutes in 30 games last year and already has 455 minutes this season in 24 games ... Green was 8-of-27 from the line last year, this year 26-of-58 ... He has doubled his rebound average from 2.5 to 5.4 and after scoring 108 points in his first two seasons combined, Green has posted 161 points.

Matt Derenbecker

The freshman all-state player from Metairie Park Country Day stepped into the starting line-up for LSU at Auburn (1/8) and in his first college start, played 39 minutes, hitting 6-of-12 field goals, including three treys to finish with 15 points and 8 rebounds ... He followed that up in the Arkansas game (1/12) with another double figure start with 12 points and eight boards in 38 minutes ... He has had double figure scoring in seven of the last 11 games after his 19-point game of Wednesday night that included a co-team high five treys ... Derenbecker is averaging 6.7 points per game ... In the league, he is averaging 10.0 points per contest. .

Eddie Ludwig

Ludwig is the team's best free throw shooter, averaging 79.6 percent with only 10 misses in 49 tries ... He is averaging 3.7 points per game and 3.2 rebounds a contest ... In league play, Ludwig is averaging 4.9 points per game.

Seven Former Tigers Playing In NBA This Season

The number of former Tigers has grown from six to eight as both Chris Johnson (Portland) and Garrett Temple (Milwaukee) signed 10-day contracts in the league ... Johnson has since returned to the D-League ... Here is the present list:

Brandon Bass, Orlando Magic – 2nd season with Orlando, sixth in NBA
Glen Davis, Boston Celtics – 4th season with Boston
Shaquille O'Neal, Boston Celtics – 1st season with Boston, 19th in the NBA
Anthony Randolph, New York Knicks – 1st season with Knicks, 3rd in the NBA
Garrett Temple, Milwaukee Bucks – 1st season with Milwaukee, 2nd in the NBA
Tyrus Thomas, Charlotte Bobcats – 1st full season with Charlotte, fifth in NBA
Marcus Thornton, New Orleans Hornets – 2nd season with Hornets

The NBA D-League features former LSU point guard Randy Livingston in his first season as the head coach of the Idaho Stampede. Rookie Tasmin Mitchell is playing for the Erie Bayhawks, while Darnell Lazare is on the roster of the Maine Red Claws. Lazare was a member of the 2006 Final Four team. Chris Johnson is back on the roster for the Dakota Wizard and Temple, who started the season with the Spurs, was playing with Mitchell at Erie ... Ronald Dupree, who had a short stint with Toronto earlier in the season, has joined the Utah Flash.

LSU Adds Two Important Signees During Early Signing Period; One Redshirt Waits To Play

Coach Trent Johnson signed two players in the early signing period and has one redshirt waiting to join the team for the 2011-12 men's basketball campaign.

The players are John Isaac, a 6-4, 215-pound guard from New Llano, La., who attends Pickering High School; and, Johnny O'Bryant, a 6-9, 245-pound power forward from Cleveland,

SCORING BREAKDOWN

CLASS	PTS	PCT.
Freshmen	716	47.5
Sophomores	261	17.3
Juniors	529	35.1
SCORING	**PTS**	**PCT.**
Starters	1102	73.2
Bench	404	26.8
POINTS IN PAINT	**PTS**	**APG**
LSU	524	21.8
Opponents	593	24.7
POINTS OFF TO	**PTS**	**APG**
LSU	290	12.1
Opponents	364	15.2
SECOND CHANCE POINTS	**PTS**	**APG**
LSU	249	10.4
Opponents	251	10.5
BENCH SCORING	**PTS**	**APG**
LSU	404	16.8
Opponents	461	19.2
FT% LAST 5 MINUTES (SEC Games)		**PCT**
LSU (20-36, 55.6%)	89-134	66.4
Opponents (29-36, 80.6%)	108-145	74.5
FG% LAST 5 MINUTES (SEC Games)		**PCT**
LSU (18-49, 36.7%)	72-161	44.7
Opponents (27-64, 42.2%)	78-173	45.1
3FG% LAST 5 MINUTES (SEC Games)		**PCT**
LSU (5-17, 29.4%)	20-65	30.8
Opponents (5-21, 23.8%)	20-62	32.2

W-L RECORDS OF STARTING LINEUPS (G, G, F, F, F or G,G,G,F,F)
1-1 -- Bass, Turner, Dotson, White, Warren
6-4 -- Stringer, Turner, Dotson, White, Warren
1-0 -- Stringer, Turner Dotson, Green, Warren
2-1 -- Stringer Derenbecker, Dotson, White, Ludwig
0-2 -- Stringer, Turner, Dotson, White, Green
0-2 -- Stringer, Turner, Dotson, White, Ludwig
0-1 -- Stringer, Derenbecker, Dotson, White, Green
0-1 -- Stringer, Derenbecker, Turner, White, Ludwig
0-1 -- Stringer, Derenbecker, Turner, White, Green
0-1 -- Stringer, Derenbecker, Turner, White, Warren

LEADING SCORERS -- Stringer 11, White 4 Turner 4, Green 3, Derenbecker 4

LEADING REBOUNDERS -- Green 7, Warren 6, White 5, Turner 2, Ludwig 2, Derenbecker 2

LEADING ASSISTS -- Stringer 12, Bass 10, Dotson 7, Ludwig 3, Turner 2

TOTAL DUNKS -- White 17, Green 9,Warren 8, Dotson 3, Turner 3, Courtney 1, Bass 1.

DOUBLE FIGURE SCORING GAMES -- Stringer 16, Turner 12, White 10, Green 7, Derenebecker 8, Dotson 6, Warren 5, Ludwig 1.

DOUBLE DOUBLE -- Warren 2, White 2, Green 2

PLAYERS SCORING IN DOUBLE FIGURES BY GAME

0	1	2	3	4	5 or more
	1	11	8	3	1

STREAKING...

Consecutive Games in Double Figures...
Ralston Turner 1
Matt Derenbecker 1
Storm Warren 1

Consecutive Games Without Fouling Out...
Chris Bass 37
Daron Populist 30
Matt Derenbecker 24
Jalen Courtney 16
Aaron Dotson 10
Andre Stringer 10
Eddie Ludwig 10
Malcolm White 3
Ralson Turner 2
Garrett Green 1
Storm Warren 0

Consecutive Gms. 3PT FG
Ralston Turner 2
Matt Derenbecker 1

Consecutive Games Scored in
Andre Stringer 24
Ralston Turner 19
Eddie Ludwig 10
Malcolm White 6
Storm Warren 2
Matt Derenbecker 1
Daron Populist 1

Consecutive Games Started
Andre Stringer 22
Malcolm White 11
Ralston Turner 4
Storm Warren 1
Matt Derenbecker 1

Miss., and East Side HS.

"It is a good day for Tiger basketball," said Coach Johnson. "Obviously, these are two quality young men who happen to be very, very good basketball players. They fit into the direction in which our program is headed, and that means playing elite level college basketball."

Isaac missed all of last season with a torn left ACL, but as a sophomore he averaged a double double with 18.5 points and 11.5 rebounds. He shot 59 percent from the field and averaged 8.6 assists and 1.8 steals. He was First-Team All-District that year in his fourth season of varsity competition for Pickering. He has been a starter on the Pickering varsity since the seventh grade.

O'Bryant is the nation's No. 6 ranked power forward by ESPNU (21st overall in the country) and the No. 8 power forward and nation's 38th player overall according to Rivals.com.

He averaged 15 points and 7.2 rebounds last season as a junior as East reached the Class 3A semifinals. Two years ago, O'Bryant was a member of the USA Basketball U16 team that captured gold in Mendoza, Argentina at the FIBA Americans Championship and followed that up with another gold medal in Hamburg, Germany with the U17 national team.

Also, it should be remembered that also waiting to play for LSU in the 2011-12 season is 6-11 center Justin Hamilton, a transfer after playing for two years at Iowa State ... He is practicing with the team this year.

Next Up – The Family of Networks Gets Its Week In Baton Rouge

The main home of the SEC's 15-year contract, ESPN, becomes the home for LSU for the only two times of the 2010-11 season beginning Thursday when the Tigers host Alabama at 8 p.m. ... LSU will also host Florida on ESPN at noon on Sunday, Feb. 20 ... Tickets are on sale at LSUtix.net.

Garrett Green

Forward * 6-11 * 230 * Junior * 2L *Woodland Hills, Calif. (Taft HS)

3

Top Performances

Points

Season:	18, at Auburn, 1/8/11
Career:	18, at Auburn, 1/8/11

Rebounds

Season:	13, vs. Wichita St., 12/18/10
Career:	13, vs. Wichita St., 12/18/10

Field Goals Made

Season:	9, at Auburn, 1/8/11
Career:	9, at Auburn, 1/8/11

3 PT FG Made

Season	2, at Kentucky, 1/15/11
Career:	2, at Kentucky, 1/15/11

Free Throws Made

Season:	8, twice
Career:	8, twice

Assists

Season:	1, six times
Career:	3, at Florida, 1/16/10

Blocks

Season:	2, twice
Career:	2, four times

Steals

Season:	3, vs. Centenary, 11/24/10
Career:	3, twice

Minutes Played

Season	34, vs. Arkansas, 1/12/11
Career:	34, vs. Arkansas, 1/12/11

Top Career Scoring Games

1. 18 -- at Auburn, 1/8/11
2. 15 -- vs. Wichita State, 12/18/10
3. 13 -- at Kentucky, 1/15/11
4. 12 -- vs. South Carolina, 2/2/11
4. 12 -- at Virginia, 1/2/11
6. 10 -- vs. Arkansas, 1/12/11
6. 10 -- vs. North Texas, 12/22/10
8. 9 -- vs. Coastal Carolina, 12/13/10
9. 8 -- three times

2008 SEC Freshman Academic Honor Roll

Junior Season (2010-11)

Had a career high of eight against Memphis (11/21) ... Equaled career high in points and set career high in rebounds against Centenary (11/24) ... Career high of nine points on 4-of-6 shooting and two blocks against Coastal Carolina (12/13) ... Had first career double-double and high marks in points, rebounds, minutes played against Wichita (12/18) ... Made it back-to-back double figure games against North Texas (12/22) ... Made his first start of the season vs. Southern (12/27) ... Started against Rice as well (12/29) ... Came off the bench to hit 6-of-9 field goals at Virginia (1/2) and post his third double figure game of 12 points ... Again off the bench was a big factor in first conference game win at Auburn with 18 points on 9-of-11 field goal shooting ... Green had his second double double of his career and his fifth double figure game in the last seven, with 10 pts-10 rebs against Arkansas (1/12) ,,, Made it four straight double figure games wtih 13 points and nine boards at Kentucky (1/15).

Green's Game-by-Game Statistics

2010-11

OPPONENT	MIN	FG	3FG	FT	REB	PF/D	A	TO	BLK	STL	PTS
Northwestern State	11	1-1	0-0	0-0	6	2-0	0	1	0	0	2
Nicholls	5	0-1	0-0	0-2	4	1-0	1	0	0	0	0
Tennessee-Martin	5	1-2	0-0	1-2	3	1-0	0	1	0	1	3
Memphis (Tupelo)	13	4-7	0-0	0-1	4	5-1	0	0	1	1	8
Centenary	16	4-9	0-1	0-2	9	1-0	0	0	0	3	8
at South Alabama	11	0-3	0-0	0-0	5	3-0	0	3	0	1	0
Houston	14	1-6	0-1	2-4	5	2-0	0	2	0	1	4
Central Michigan	6	1-1	0-0	0-0	3	0-0	0	0	0	0	2
Coastal Carolina	20	4-6	0-0	1-3	4	1-0	0	0	2	0	9
McNeese State	14	1-4	1-1	0-0	3	2-0	1	0	0	0	3
Wichita St. (Bossier)	33	3-7	1-1	8-12	13	3-0	0	1	2	1	15
North Texas	16	5-10	0-0	0-0	5	4-0	1	3	0	1	10
Southern	15	1-6	0-0	1-2	4	3-0	0	2	1	0	3
at Rice	12	2-5	0-0	0-0	3	3-0	0	0	0	1	4
at Virginia	27	6-9	0-1	0-2	5	2-0	0	3	1	1	12
at Auburn	28	9-11	0-0	0-0	5	3-0	1	3	1	1	18
Arkansas	34	4-10	0-2	2-7	10	3-0	1	1	1	1	10
at Kentucky	26	5-16	2-5	1-2	9	4-0	0	2	1	0	13
Ole Miss	32	2-8	0-2	1-4	1	2-0	0	0	1	1	5
at Tennessee	25	3-8	0-1	0-0	3	2-0	0	2	0	0	6
at Alabama	24	3-9	0-0	0-2	5	2-0	1	4	0	0	6
South Carolina	28	2-3	0-1	8-11	9	1-0	0	0	0	1	12
Mississippi State	25	3-8	1-2	1-2	8	5-1	1	0	0	1	8
at Ole Miss	15	0-1	0-0	0-0	3	2-0	1	2	1	0	0
at Arkansas											
Alabama											
Florida											
at Miss. State											
Vanderbilt											
at Georgia											
Auburn											
SEC Tournament											

Garrett Green's Career Stats

YEAR	GP-GS	MIN/AVG	FG-FGA	PCT.	3FG-FGA	PCT.	FT-FTA	PCT.	REB.-AVG	PF-FO	AST	TO	BLK	STL	PTS-AVG.
07-08	25-1	241-9.6	20-47	.426	2-5	.400	3-7	.429	40-1.6	41-1	3	11	5	1	45-1.6
08-09	Redshirt														
09-10	30-11	320-10.7	27-80	.338	1-4	.250	8-27	.296	74-2.5	51-1	9	30	10	12	63-2.1
10-11	24-5	455-19.0	65-151	.430	5-18	.278	26-58	.448	129-5.4	57-2	8	30	12	16	161-6.7
Totals	**79-17**	**1016-12.9**	**112-278**	**.403**	**8-27**	**.296**	**37-92**	**.402**	**243-3.1**	**149-4**	**20**	**71**	**27**	**29**	**269-3.4**



Chris Bass

Guard * 6-1 * 185 * Junior * 2L *Baton Rouge, La. (Lee Academy Prep)

4

Top Performances

Points

Season:	6, vs. Central Mich., 12/11/10
Career:	7, twice

Rebounds

Season:	5, twice
Career:	8, vs. Grambling, 12/13/08

Field Goals Made

Season:	2, four times
Career:	3, three times

3 PT FG Made

Season:	1, twice
Career:	2, twice

Free Throws Made

Season:	2, twice
Career:	3, at Utah, 1/2/10

Assists

Season:	8, at Rice, 12/29/10
Career:	8, at Rice, 12/29/10

Blocks

Season:	
Career:	2, vs. Utah, 1/2/10

Steals

Season:	5, vs. NW St., 11/12/10
Career:	5, vs. NW St., 11/12/10

Minutes Played

Season:	24, at Rice, 12/29/10
Career:	36, vs. N'western St., 12/12/09

Top Career Scoring Games

1.	7	vs. Connecticut, 11/25/09
1.	7	vs. ULM, 11/13/09
3.	6	vs. C. Michigan, 12/11/10
3.	6	at Florida, 1/16/10
3.	6	vs. Southeastern, 12/14/09
3.	6	vs. Grambling
7.	5	vs. Kentucky, 2/6/10
7.	5	vs. Louisiana Lafayette, 12/1/09
7.	5	vs. Alabama, 2/8/09
10.	4	six times

Junior Season (2010-11)

Career high in steals of 5 vs. NW State (11/12) in the opener ... Back on track with assists, getting 5 wtih no turnovers versus UTM (11/18) ... After starting first two games with 2 assists, 6 turnovers, had 14 assists, 3 turnovers last five games ... Bass hit two free throws in the waning seconds to ice the Central Michigan win (12/11) with a season high six points ...Career high in assists, first player to have 8 or more since 2009 against Rice (12/29) ... Scored 4 vs. Miss. State (2/5), first points since Arkansas game (1/12)

Bass' Game-by-Game Statistics

2010-11

OPPONENT	MIN	FG	3FG	FT	REB	PF/D	A	TO	BLK	STL	PTS
Northwestern State	18	1-1	0-0	2-4	2	2-0	2	5	0	5	4
Nicholls	10	0-0	0-0	0-2	2	0-0	0	1	0	0	0
Tennessee-Martin	16	2-3	0-0	0-0	3	3-0	5	0	0	0	4
Memphis (Tupelo)	17	0-1	0-0	0-0	2	0-0	4	1	1	0	0
Centenary	16	1-2	0-0	1-3	5	1-0	1	1	0	0	3
at South Alabama	12	0-0	0-0	1-4	2	2-0	0	0	0	0	1
Houston	20	1-1	0-0	0-0	1	1-0	4	1	0	0	2
Central Michigan	17	2-5	0-0	2-2	4	0-0	4	3	0	1	6
Coastal Carolina	14	2-2	0-0	0-0	0	2-0	1	1	0	0	4
McNeese State	11	0-1	0-0	0-0	3	0-0	2	1	0	0	0
Wichita St. (Bossier)	20	1-3	0-0	0-0	0	0-0	2	1	0	2	2
North Texas	21	0-2	0-0	0-0	2	1-0	4	2	0	1	0
Southern	15	0-1	0-0	0-0	2	0-0	2	3	0	1	0
at Rice	24	1-2	1-1	0-0	1	0-0	8	1	0	2	3
at Virginia	22	1-5	0-2	0-0	3	2-0	2	2	0	0	2
at Auburn	22	1-3	0-0	1-1	3	1-0	4	4	0	0	3
Arkansas	18	0-3	0-0	2-2	2	2-0	2	0	0	0	2
at Kentucky	29	0-3	0-0	0-0	5	1-0	4	3	0	0	0
Ole Miss	16	0-3	0-1	0-0	1	2-0	2	2	0	0	0
at Tennessee	19	0-1	0-1	0-0	4	0-0	2	1	0	0	0
at Alabama	15	0-2	0-2	0-0	0	0-0	2	3	0	0	0
South Carolina	15	0-1	0-0	0-0	2	1-0	0	0	0	1	0
Mississippi State	14	2-4	0-0	0-0	2	1-0	1	0	0	1	4
at Ole Miss	6	0-1	0-0	0-0	0	0-0	2	0	0	0	0
at Arkansas											
Alabama											
Florida											
at Miss. State											
Vanderbilt											
at Georgia											
Auburn											
SEC Tournament											

Chris Bass' Career Stats

YEAR	GP-GS	MIN/AVG	FG-FGA	PCT.	3FG-FGA	PCT.	FT-FTA	PCT.	REB.-AVG	PF-FO	AST	TO	BLK	STL	PTS-AVG.
08-09	28-0	276/9.9	7-26	.269	4-14	.286	5-14	.357	31-1.1	21-0	43	14	1	5	23-0.8
09-10	31-19	744/24.0	28-84	.333	6-33	.182	8-19	.421	73-2.4	51-3	97	38	5	24	70-2.3
10-11	24-2	407-17.0	15-50	.300	1-7	.143	9-18	.500	51-2.1	22-0	60	36	1	14	40-1.7
Totals	**83-21**	**1427-17.2**	**50-160**	**.313**	**11-54**	**.204**	**22-51.**	**431**	**155-1.9**	**93-3**	**200**	**88**	**7**	**43**	**133-1.6**

Malcolm White

Forward * 6-9 * 225 * Junior * Redshirt Transfer * Baton Rouge, La. * Ole MIss

5

Junior Season (2010-11)

In first game in over a year, scored 12 points in 34 minutes with three blocks against NW St. (11/12/10) ... Had his first college double-double against UTM (11/18) with 12 points, 15 rebounds (9 offensive) ... Made first six shots and had season best 14 against Centenary (11/24) ... Had his fourth double figure game against C. Michigan (12/11) with 12 ... Just missed a double double with 13 points, nine rebounds in the McNeese win (12/16) ... Sixth double figure scoring game against North Texas (12/22) ... In first non-start of the season, comes off the bench and has his second double dobule against Southern (12/27) ... Had his third double figure scoring game in last four against Virginia (1/2) ... Just missed htird double double at Tenessee (Jan. 26) wtih nine points and nine rebounds ... Fourth double figure rebound game at Ole Miss (2/9) with 11.

Top LSU Performances

Points

Season:	16, vs. Southern, 12/27/10
Career:	16, vs. Southern, 12/27/10

Rebounds

Season:	15, vs. UT-Martin, 11/18/10
Career:	15, vs. UT-Martin, 11/18/10

Field Goals Made

Season:	7, vs. Southern, 12/27/10
Career:	7, vs. Southern, 12/27/10

3 PT FG Made

Season:	
Career:	

Free Throws Made

Season:	6, vs. NW St., 11/12/10
Career:	6, vs. NW St., 11/12/10

Assists

Season:	2, vs. UT-Martin, 11/18/10
Career:	2, vs. UT-Martin, 11/18/10

Blocks

Season:	6, at Alabama, 1/29/11
Career:	6, at Alabama, 1/29/11

Steals

Season	2, vs. C. Michigan, 12/11/10
Career:	2, vs. C. Michigan, 12/11/10

Minutes Played

Season:	40, vs. McNeese, 12/16/10
Career:	40, vs. McNeese, 12/16/10

Top LSU Career Scoring Games

1.	16	vs. Southern, 12/27/10
2.	14	vs. Centenary, 11/24/10
3.	13	vs. Arkansas, 1/12/11
3.	13	vs. McNeese, 12/16/10
5.	12	vs. North Texas, 12/22/10
5.	12	vs. C.Michigan, 12/11/10
5.	12	vs. UT-Martin, 11/18/10
5.	12	vs, NW State, 11/12/10
9.	11	at Virginia, 1/2/11
10.	10	vs. S. Carolina, 2/2/11

White's Game-by-Game Statistics

2009-10

OPPONENT	MIN	FG	3FG	FT	REB	PF/D	A	TO	BLK	STL	PTS
Northwestern State	34	3-8	0-0	6-11	4	4-0	0	4	3	0	12
Nicholls	10	1-1	0-0	0-0	2	3-0	0	3	1	0	2
Tennessee-Martin	31	5-13	0-0	2-4	15	2-0	2	3	3	0	12
Memphis (Tupelo)	17	1-4	0-0	3-4	4	5-1	0	1	1	0	5
Centenary	21	6-7	0-0	2-2	7	1-0	0	0	0	0	14
at South Alabama	28	2-4	0-0	0-0	4	2-0	0	0	1	0	4
Houston	23	4-7	0-0	1-2	2	4-0	0	0	0	1	9
Central Michigan	30	5-11	0-0	2-4	4	2-0	0	0	2	2	12
Coastal Carolina	19	2-3	0-0	1-4	3	4-0	0	1	0	0	5
McNeese State	40	4-5	0-0	5-10	9	3-0	0	2	3	1	13
Wichita St. (Bossier)	19	1-4	0-0	1-2	1	2-0	0	3	0	0	3
North Texas	30	4-7	0-0	4-6	7	0-0	0	1	2	0	12
Southern	24	7-11	0-0	2-4	11	2-0	0	2	3	0	16
at Rice	13	1-4	0-0	0-0	4	5-1	1	0	0	0	2
at Virginia	33	3-9	0-0	5-5	6	3-0	1	2	0	0	11
at Auburn	21	2-6	0-0	3-4	5	4-0	1	2	1	0	7
Arkansas	25	6-11	0-0	1-2	7	4-0	1	4	1	0	13
at Kentucky	15	0-3	0-0	0-0	3	5-1	0	1	2	0	0
Ole Miss	21	2-6	0-0	2-2	4	4-0	0	5	0	1	6
at Tennessee	26	3-9	0-0	3-5	10	1-0	0	1	1	0	9
at Alabama	23	3-5	0-0	0-0	0	5-0	0	0	6	0	6
South Carolina	26	5-11	0-0	0-1	4	2-0	0	4	1	1	10
Mississippi State	24	3-5	0-0	0-0	9	2-0	0	2	2	1	6
at Ole Miss	25	3-6	0-0	2-6	11	3-0	0	6	0	0	8
at Arkansas											
Alabama											
Florida											
at Miss. State											
Vanderbilt											
at Georgia											
Auburn											
SEC Tournament											

Malcolm White's Career Stats

YEAR	GP-GS	MIN/AVG	FG-FGA	PCT.	3FG-FGA	PCT.	FT-FTA	PCT.	REB.-AVG	PF-FO	AST	TO	BLK	STL	PTS-AVG.
10-11	24-23	578-24.1	76-160	.475	0-0	.000	45-78	.577	136-5.7	72-4	6	47	33	7	197-8.2
Totals	**24-23**	**578-24.1**	**76-160**	**.475**	**0-0**	**.000**	**45-78**	**.577**	**136-5.7**	**72-4**	**6**	**47**	**33**	**7**	**197-8.2**

Andre Stringer

Guard * 5-9 * 170 * Freshman * HS * Jackson, Miss. (Forest Park HS)

10

Top Performances

Points

Season:	21, twice
Career:	21, twice

Rebounds

Season:	6, vs. McNeese State, 12/16/10
Career:	6, vs. McNeese State, 12/16/10

Field Goals Made

Season:	7, at S. Alabama, 11/28/10
Career:	7, at S. Alabama, 11/28/10

3 PT FG Made

Season:	4, five times
Career:	4, five times

Free Throws Made

Season:	11, vs. Houston, 11/30/10
Career:	11, vs. Houston, 11/30/10

Assists

Season:	7, vs. Arkansas, 1/12/11
Career:	7, vs. Arkansas, 1/12/11

Blocks

Season:	2, vs. McNeese, 12/16/10
Career:	2, vs. McNeese, 12/16/10

Steals

Season:	3, three times
Career:	3, three times

Minutes Played

Season:	38, vs. McNeese, 12/16/10
Career:	38, vs. McNeese, 12/16/10

Top Career Scoring Games

1.	21	at S. Alabama, 11/28/10
1.	21	vs. NW State, 11/12/10
3.	19	vs. S. Carolina, 2/2/11
3.	19	at Rice, 12/29/10
5.	18	vs. Wichita State, 12/18/10
6.	16	vs. Coastal Carolina, 12/13/10
6.	16	vs. Centenary, 11/24/10
8.	15	vs. Miss. State, 2/5/11
8.	15	vs. McNeese, 12/16/10
8.	15	vs. UT-Martin, 11/18/10

Freshman Season (2010-11)

Hit four treys in the season opener against NW State (11/12), wtih five assists in scoring 21 points ... Third straight double figure scoring game against UTM (11/18) with 15 points in his first career start ... Led team for fourth straight game in scoring with big second half against Memphis (11/21) ... 26 free throws made in first four games ... Team lead in scoring streak reaches five vs. Centenary (11/24) ... Streak reached six and he was MVP of Coors Classic in Mobile with another 21 point game that included four treys vs. South Alabama (11/28) ... Didn't lead team in scoring for first time this season vs. Houston (11/30), but did have his seventh straight double figure scoring game ... First game not in double figures against C. Michigan (12/11) ... Stringer had four treys for the fourth time against Coast Carolina (12/13) ... Third best scoring game of the season vs. Wichita with 18 (12/18) ... Hit four treys for the fifth time this season at Rice (12/29) ...Career best 7 assists, just two turnovers in Arkansas win (1/12) ... Stringer has the best game of the 2011 point of the season, getting 19 against South Carolina (2/2), two off his season high.

Stringer's Game-by-Game Statistics

2009-10

OPPONENT	MIN	FG	3FG	FT	REB	PF/D	A	TO	BLK	STL	PTS
Northwestern State	25	5-10	4-9	7-10	3	4-0	5	6	0	0	21
Nicholls	31	4-13	3-8	3-3	2	0-0	3	0	0	0	14
Tennessee-Martin	32	3-12	1-7	8-9	2	2-0	1	2	0	3	15
Memphis (Tupelo)	31	2-6	1-3	8-11	2	3-0	2	3	0	1	13
Centenary	19	5-7	4-6	2-3	0	1-0	4	1	0	1	16
at South Alabama	30	7-13	4-6	3-4	4	1-0	3	2	1	2	21
Houston	24	1-6	0-4	11-12	3	3-0	3	4	0	3	13
Central Michigan	21	1-6	0-2	6-6	1	3-0	0	6	0	1	8
Coastal Carolina	33	6-15	4-8	0-0	2	3-0	5	2	0	2	16
McNeese State	38	5-12	2-5	3-4	6	3-0	5	4	2	0	15
Wichita St. (Bossier)	32	5-15	2-8	6-8	2	2-0	1	2	0	1	18
North Texas	20	3-4	1-1	0-0	1	4-0	0	1	1	0	7
Southern	32	2-11	2-8	0-0	5	1-0	4	1	0	0	6
at Rice	30	5-12	4-8	5-8	0	5-1	4	2	0	2	19
at Virginia	35	2-6	1-3	1-2	2	0-0	1	2	0	1	6
at Auburn	37	3-13	2-11	1-3	2	0-0	3	1	0	2	9
Arkansas	35	2-8	1-5	6-9	4	0-0	7	2	0	1	11
at Kentucky	30	3-16	0-10	0-0	4	2-0	1	4	0	1	6
Ole Miss	32	3-6	3-5	2-2	1	1-0	2	2	0	0	11
at Tennessee	36	1-8	1-8	3-5	2	2-0	3	4	0	1	6
at Alabama	36	4-7	2-4	3-5	1	1-0	2	1	0	1	13
South Carolina	36	5-12	3-8	6-7	4	2-0	2	3	0	0	19
Mississippi State	36	6-14	3-10	0-0	3	3-0	4	2	0	3	15
at Ole Miss	29	1-8	0-5	0-0	3	4-0	5	2	0	1	2
at Arkansas											
Alabama											
Florida											
at Miss. State											
Vanderbilt											
at Georgia											
Auburn											
SEC Tournament											

Andre Stringer's Career Stats

YEAR	GP-GS	MIN/AVG	FG-FGA	PCT.	3FG-FGA	PCT.	FT-FTA	PCT.	REB.-AVG	PF-FO	AST	TO	BLK	STL	PTS-AVG.
10-11	24-22	737-30.7	84-240	.350	48-152	.316	84-111	.757	59-2.5	50-1	70	59	4	27	300-12.5
Totals	**24-22**	**737-30.7**	**84-240**	**.350**	**48-152**	**.316**	**84-111**	**.757**	**59-2.5**	**50-1**	**70**	**59**	**4**	**27**	**300-12.5**

Eddie Ludwig

Forward * 6-9 * 215 * Sophomore * 1L * Metairie, La. (Metairie Park Country Day)

13

Top Performances

Points

Season:	12, at Tennessee, 1/26/11
Career:	12, at Tennessee, 1/26/11

Rebounds

Season:	8, vs. Memphis, 11/21/10
Career:	8, vs. Memphis, 11/21/10

Field Goals Made

Season:	4, at Tennessee, 1/26/11
Career:	4, at Tennessee, 1/26/11

3 PT FG Made

Season:	1, twice
Career:	1, twice

Free Throws Made

Season:	5, vs. UT-Martin, 11/18/10
Career:	5, twice

Assists

Season:	4, twice
Career:	5, at Arkansas, 2/10/10

Blocks

Season:	1. at Ole Miss, 2/9/11
Career:	1, four times

Steals

Season:	3, vs. NW St., 11/12/10
Career:	4, vs. Georgia, 3/6/10

Minutes Played

Season:	32, vs, Memphis, 11/21/10
Career:	32, vs. Memphis, 11/21/10

Top Career Scoring Games

1.	12	at Tennessee, 1/26/11
2.	9	at Ole Miss, 3/4/10
2.	9	vs. Rice, 12/19/08
4.	8	vs. Memphis, 11/21/10
4	8	vs. Tennessee (SECT), 3/11/10
6.	7	at Kentucky, 1/15/11
7.	6	at Auburn, 1/8/11
7.	6	vs. Centenary, 11/24/10
7.	6	vs. Connecticut, 11/25/09
10.	5	four times

Sophomore Season (2010-11)

His best game of the year, one point off his career high with 32 minutes with eight points against Memphis (11/21) ... Also had career high eight rebounds and career minutes played (32) ... Limited playing time in mid-December recovering from a blow to the head that required stitches ... Got the first start of the season and second of his career at Virginia (1/2) ... Started SEC opener at Auburn ...Had best SEC game of the year with first career three-pointer at Kentucky, finishing with 7 points (1/15) ... First double figure game of career at Tennessee with 12 points in 25 minutes (1/26)

Ludwig's Game-by-Game Statistics

2010-11

OPPONENT	MIN	FG	3FG	FT	REB	PF/D	A	TO	BLK	STL	PTS
Northwestern State	18	0-0	0-0	4-4	3	5-1	0	2	0	3	4
Nicholls	22	1-2	0-0	2-2	2	3-0	0	2	0	0	4
Tennessee-Martin	12	0-0	0-0	5-6	1	2-0	0	0	0	0	5
Memphis (Tupelo)	32	3-7	0-2	2-2	8	3-0	1	2	0	1	8
Centenary	24	2-5	0-0	2-3	5	2-0	4	1	0	1	6
at South Alabama	21	0-0	0-0	4-4	4	1-0	4	4	0	0	4
Houston	10	2-2	0-0	1-1	3	0-0	0	0	0	2	5
Central Michigan	8	1-3	0-0	1-2	2	2-0	0	1	0	0	3
Coastal Carolina	11	0-0	0-0	0-0	1	0-0	0	0	0	1	0
McNeese State	2	0-0	0-0	0-0	0	0-0	0	0	0	0	0
Wichita St. (Bossier)	5	0-3	0-0	2-2	3	0-0	0	0	0	0	2
North Texas	10	0-2	0-0	1-2	1	1-0	0	0	0	0	1
Southern	9	1-3	0-0	0-1	4	1-0	0	0	0	1	2
at Rice	13	0-0	0-0	0-0	4	5-1	0	1	0	2	0
at Virginia	18	0-1	0-0	1-2	4	0-0	1	0	0	0	1
at Auburn	23	1-3	0-0	4-5	4	1-0	2	2	0	2	6
Arkansas	12	1-2	0-0	1-2	1	3-0	0	0	0	0	3
at Kentucky	18	3-6	1-1	0-0	4	1-0	0	1	0	0	7
Ole Miss	10	0-1	0-0	1-2	0	2-0	2	1	0	0	1
at Tennessee	25	4-9	1-2	3-4	4	2-0	0	1	0	0	12
at Alabama	30	1-5	0-0	2-2	7	3-0	2	3	0	0	4
South Carolina	19	1-3	0-0	0-0	6	0-0	0	0	0	1	2
Mississippi State	16	1-2	0-1	3-3	2	2-0	2	2	0	0	5
at Ole Miss	20	2-2	0-0	0-0	4	2-0	1	2	1	1	4
at Arkansas											
Alabama											
Florida											
at Miss. State											
Vanderbilt											
at Georgia											
Auburn											
SEC Tournament											

Eddie Ludwig's Career Stats

YEAR	GP-GS	MIN/AVG	FG-FGA	PCT.	3FG-FGA	PCT.	FT-FTA	PCT.	REB.-AVG	PF-FO	AST	TO	BLK	STL	PTS-AVG.
09-10	30-1	383/12.8	22-64	.344	0-8	.000	26-30	.867	74-2.5	47-0	19	19	3	14	70-2.3
10-11	24-6	388-16.2	24-61	.393	2-6	.333	39-49	.796	77-3.2	41-2	19	25	1	15	89-3.7
Totals	**54-7**	**771-14.3**	**46-125**	**.368**	**2-14**	**.143**	**65-79**	**.823**	**151-2.8**	**88-2**	**38**	**44**	**4**	**29**	**159-2.9**

Jalen Courtney

Forward * 6-8 * 210 * Freshman * HS * Jackson, Miss. (Provine HS)

14

Top Performances

Points

Season:	3, twice
Career:	3, twice

Rebounds

Season:	3, vs. Centenary, 11/24/10
Career:	3, vs. Centenary, 11/24/10

Field Goals Made

Season:	1, five times
Career:	1, five times

3 PT FG Made

Season:	1, twice
Career:	1, twice

Free Throws Made

Season:	2, vs. Centenary, 11/24/10
Career:	2, vs. Centenary, 11/24/10

Assists

Season:	
Career:	

Blocks

Season:	1, at Tennessee, 1/26/11
Career:	1, at Tennessee, 1/26/11

Steals

Season:	
Career:	

Minutes Played

Season:	12, vs. Centenary, 11/24/10
Career:	12, vs. Centenary, 11/24/10

Top Career Scoring Games

1.	3	vs. Ole Miss, 1/22/11
1.	3	vs. North Texas, 12/22/10
3.	2	at Tennessee, 1//26/11
3.	2	vs. NW State, 11/12/10
3.	2	vs. Centenary, 11/24/10
3.	2	vs. Memphis, 11/21/10
7.	1	vs. Southern, 12/27/10
7.	1	vs. UT-Martin, 11/18/10

Freshman Season (2010-11)

Season best three points vs. North Texas (12/22)

Courtney's Game-by-Game Statistics

2010-11

OPPONENT	MIN	FG	3FG	FT	REB	PF/D	A	TO	BLK	STL	PTS
Northwestern State	3	1-1	0-0	0-0	0	0-0	0	0	0	0	2
Nicholls	DNP										
Tennessee-Martin	4	0-1	0-0	1-2	1	1-0	0	0	0	0	1
Memphis (Tupelo)	5	1-1	0-0	0-0	0	1-0	0	0	0	0	2
Centenary	12	0-1	0-1	2-2	3	1-0	0	0	0	0	2
at South Alabama	1	0-0	0-0	0-0	0	0-0	0	0	0	0	0
Houston	DNP										
Central Michigan	DNP										
Coastal Carolina	1	0-0	0-0	0-0	0	0-0	0	0	0	0	0
McNeese State	DNP										
Wichita St. (Bossier)	2	0-1	0-1	0-0	0	0-0	0	0	0	0	0
North Texas	4	1-2	1-1	0-0	1	0-0	0	0	0	0	3
Southern	5	0-0	0-0	1-2	1	0-0	0	0	0	0	1
at Rice	8	0-1	0-0	0-0	0	2-0	0	1	0	0	0
at Virginia	1	0-0	0-0	0-0	0	0-0	0	0	0	0	0
at Auburn	DNP										
Arkansas	DNP										
at Kentucky	8	0-1	0-0	0-0	2	0-0	0	1	0	0	0
Ole Miss	10	1-2	1-1	0-0	0	1-0	0	0	0	0	3
at Tennessee	4	1-1	0-0	0-0	0	0-0	0	0	1	0	2
at Alabama	4	0-0	0-0	0-0	0	1-0	0	0	0	0	0
South Carolina	DNP										
Mississippi State	DNP										
at Ole Miss	DNP -- injury										
at Arkansas											
Alabama											
Florida											
at Miss. State											
Vanderbilt											
at Georgia											
Auburn											
SEC Tournament											

Jalen Courtney's Career Stats

YEAR	GP-GS	MIN/AVG	FG-FGA	PCT.	3FG-FGA	PCT.	FT-FTA	PCT.	REB.-AVG	PF-FO	AST	TO	BLK	STL	PTS-AVG.
10-11	15-0	72-4.8	5-12	.417	2-4	.500	4-6	.667	8-0.5	7-0	0	2	1	0	16-1.1
Totals	**15-0**	**72-4.8**	**5-12**	**.417**	**2-4**	**.500**	**4-6**	**.667**	**8-0.5**	**7-0**	**0**	**2**	**1**	**0**	**16-1.1**

Matt Derenbecker

Forward * 6-7 * 185 * Freshman * HS * Metairie, La. (Metairie Park Country Day)

21

Freshman Season (2010-11)

Posted his first LSU points in Nicholls game (11/16) ... Hit all three field goal attempts, including two treys in nine-point effort at South Alabama (11/28) .. Second double figure game and best of season at Rice (12/29) with three treys for second time this season ... First start of his college career at Auburn (1/8), recording third double figure game of season with 15 points in 39 minutes ... 10 at Alabama (1/29) marked third straight double figure game, longest consecutive string of season and in double figures six-of-the-last eight dating back to the 12/29 Rice game ... Career scoring night at Ole Miss (2/9) hitting a team equaling season high of five treys and scoring 19 points.

Top Performances

Points

Season:	19, at Ole Miss, 2/9/11
Career:	19, at Ole Miss, 2/9/11

Rebounds

Season:	8, at Auburn, 1/8/11
Career:	8, at Auburn, 1/8/11

Field Goals Made

Season:	6, twice
Career:	6, twice

3 PT FG Made

Season:	5, at Ole Miss, 2/9/11
Career:	5, at Ole Miss, 2/9/11

Free Throws Made

Season	4, twice
Career:	4, twice

Assists

Season:	3, four times
Career:	3, four times

Blocks

Season:	1, vs. Centenary, 11/24/10
Career:	1, vs. Centenary, 11/24/10

Steals

Season:	4, vs. Ole Miss, 1/22/11
Career:	4, vs. Ole Miss, 1/22/11

Minutes Played

Season:	39, at Auburn, 1/8/11
Career:	39, at Auburn, 1/8/11

Top Career Scoring Games

1.	19	at Ole Miss, 2/9/11
2.	17	at Rice, 12/29/10
3.	15	at Auburn, 1/8/11
4.	14	vs. Ole Miss, 1/22/11
4.	14	vs. Nicholls, 11/16/10
6.	13	at Tennessee, 1/26/11
7.	12	vs. Arkansas, 1/12/11
8.	10	at Alabama, 1/29/11
9.	9	at S. Alabama, 11/28/10
10.	8	vs. Southern, 12/27/10

Derenbecker's Game-by-Game Statistics

2009-10

OPPONENT	MIN	FG	3FG	FT	REB	PF/D	A	TO	BLK	STL	PTS
Northwestern State	6	0-0	0-0	0-0	0	2-0	0	2	0	0	0
Nicholls	28	5-10	3-7	1-1	6	3-0	0	2	0	0	14
Tennessee-Martin	19	1-3	0-2	0-0	2	1-0	0	1	0	0	2
Memphis (Tupelo)	8	0-3	0-3	0-0	1	1-0	1	0	0	0	0
Centenary	22	3-8	0-4	0-0	0	1-0	1	1	1	0	6
at South Alabama	15	3-3	2-2	1-2	4	2-0	2	0	0	1	9
Houston	11	2-4	1-2	0-0	0	0-0	0	1	0	0	5
Central Michigan	7	0-0	0-0	0-0	0	2-0	1	1	0	0	0
Coastal Carolina	18	1-6	1-2	0-0	1	2-0	3	0	0	0	3
McNeese State	13	0-1	0-1	0-0	1	1-0	1	0	0	0	0
Wichita St. (Bossier)	14	1-5	0-2	2-3	1	2-0	1	0	0	1	4
North Texas	21	1-6	0-2	1-2	0	1-0	2	1	0	2	3
Southern	24	3-7	2-4	0-0	2	2-0	3	0	0	1	8
at Rice	23	5-9	3-6	4-5	3	2-0	0	1	0	0	17
at Virginia	6	0-1	0-0	0-0	0	1-0	0	0	0	0	0
at Auburn	39	6-12	3-7	0-0	8	2-0	3	2	0	1	15
Arkansas	38	5-9	0-4	2-4	6	2-0	2	3	0	2	12
at Kentucky	26	2-9	0-5	0-0	2	1-0	3	0	0	0	4
Ole Miss	37	4-11	2-6	4-4	5	3-0	1	1	0	4	14
at Tennessee	36	5-11	2-7	1-1	2	1-0	2	2	0	1	13
at Alabama	30	4-11	2-7	0-0	2	2-0	0	3	0	2	10
South Carolina	23	1-7	1-4	0-0	2	2-0	1	1	0	0	3
Mississippi State	8	0-1	0-0	0-0	1	0-0	0	2	0	0	0
at Ole Miss	37	6-10	5-7	2-2	2	2-0	1	1	0	1	19
at Arkansas											
Alabama											
Florida											
at Miss. State											
Vanderbilt											
at Georgia											
Auburn											
SEC Tournament											

Matt Derenbecker's Career Stats

YEAR	GP-GS	MIN/AVG	FG-FGA	PCT.	3FG-FGA	PCT.	FT-FTA	PCT.	REB.-AVG	PF-FO	AST	TO	BLK	STL	PTS-AVG.
10-11	24-8	509-21.2	58-147	.395	27-84	.321	18-24	.750	51-2.1	38-0	28	25	1	16	161-6.7
Totals	**24-8**	**509-21.2**	**58-147**	**.395**	**27-84**	**.321**	**18-24**	**.750**	**51-2.1**	**18-0**	**28**	**25**	**1**	**15**	**161=6.7**



Ralston Turner

Guard * 6-6 * 193 * Freshman * HS * Muscle Shoals, Ala. (Muscle Shoals HS)

22

Top Performances

Points

Season:	23, vs. McNeese, 12/16/10
Career:	23, vs. McNeese, 12/16/10

Rebounds

Season:	7, vs. C. Michigan, 12/11/10
Career:	7, vs. C. Michigan, 12/11/10

Field Goals Made

Season:	6, six times
Career:	6, six times

3 PT FG Made

Season:	5, vs. WIchita St., 12/18/10
Career:	5, vs. Wichita St., 12/18/10

Free Throws Made

Season:	8, vs. McNeese, 12/16/10
Career:	8, vs. McNeese, 12/16/10

Assists

Season:	5, vs. Houston, 11/30/10
Career:	5, vs. Houston, 11/30/10

Blocks

Season:	1, four times
Career:	1, four times

Steals

Season:	2, vs. NW St., 11/12/10
Career:	2, vs. NW St., 11/12/10

Minutes Played

Season:	41, vs. McNeese, 12/16/10
Career:	41, vs. McNeese, 12/16/10

Top Career Scoring Games

1.	23	vs. McNeese, 12/16/10
2.	21	vs. Wichita State, 12/18/10
2.	21	vs. Northwestern State., 11/12/10
4.	17	at S. Alabama, 11/28/10
5.	16	at Ole Miss, 2/9/11
6.	15	vs. Southern, 12/27/10
6.	15	vs. Coastal Carolina, 12/13/10
6.	15	vs. Houston, 11/30/10
9.	14	at Rice, 12/29/10
10.	11	at Virginia, 1/2/11
10.	11	vs. Memphis, 11/21/10

Freshman Season (2010-11)

Started the opening college game of his career and in 38 minutes scored 21 points, hitting 6-of-12 field goals with three treys against NW State (11/12) ... Third double figure game against Memphis (11/21) ... Season high game for Turner and for the LSU team with 23 in the overtime win vs. McNeese (12/16) ... Hits a team high 5 treys all in the second half in scoring over 20 for the second straight game vs. Wichita (12/18) ... Suffered a "stress reaction" in his right foot late during the second half of the game at Virginia (1/2) ... Was able to return at Alabama (1/29) ... First double figures game since return, scoring 16 at Ole Miss (2/9).

Turner's Game-by-Game Statistics

2010-11

OPPONENT	MIN	FG	3FG	FT	REB	PF/D	A	TO	BLK	STL	PTS
Northwestern State	38	6-12	3-6	6-9	5	2-0	2	2	0	2	21
Nicholls	30	1-6	0-2	4-4	2	2-0	2	1	0	0	6
Tennessee-Martin	27	4-10	2-5	0-0	1	0-0	0	3	0	1	10
Memphis (Tupelo)	26	3-10	2-5	3-4	2	2-0	1	2	1	0	11
Centenary	21	3-6	2-5	0-0	3	1-0	1	2	0	0	8
at South Alabama	22	5-7	2-4	5-8	1	5-1	0	1	0	1	17
Houston	34	6-10	2-5	1-2	3	0-0	5	6	0	0	15
Central Michigan	38	3-4	3-4	0-2	7	3-0	4	1	0	1	9
Coastal Carolina	35	5-16	1-9	4-4	6	4-0	1	3	0	1	15
McNeese State	41	6-15	3-10	8-10	2	3-0	3	3	0	1	23
Wichita St. (Bossier)	31	6-13	5-9	4-4	2	4-0	0	2	0	0	21
North Texas	33	4-16	1-8	0-0	4	2-0	1	3	0	0	9
Southern	26	6-14	3-9	0-0	2	0-0	1	2	1	1	15
at Rice	30	4-18	4-12	2-5	2	4-0	1	1	0	1	14
at Virginia	30	5-13	1-5	0-2	5	4-0	1	2	1	1	11
at Auburn	DNP-injury										
Arkansas	DNP-injury										
at Kentucky	DNP-injury										
Ole Miss	DNP-injury										
at Tennessee	DNP-injury										
at Alabama	20	1-3	0-1	2-4	2	3-0	0	2	0	0	4
South Carolina	16	1-5	0-1	0-0	0	5-1	0	2	0	0	2
Mississippi State	28	3-14	1-7	0-0	1	0-0	1	1	0	0	7
at Ole Miss	37	6-10	3-7	1-2	3	0-0	3	1	1	1	16
at Arkansas											
Alabama											
Florida											
at Miss. State											
Vanderbilt											
at Georgia											
Auburn											
SEC Tournament											

Ralston Turner's Career Stats

YEAR	GP-GS	MIN/AVG	FG-FGA	PCT.	3FG-FGA	PCT.	FT-FTA	PCT.	REB.-AVG	PF-FO	AST	TO	BLK	STL	PTS-AVG.
10-11	19-19	563-29.6	78-202	.386	38-114	.333	40-60	.667	53-2.8	44-2	27	40	4	11	234-12.3
Totals	**19-19**	**563-29.4**	**78-202**	**.386**	**38-114**	**.333**	**40-60**	**.667**	**53-2.8**	**44-2**	**27**	**40**	**4**	**11**	**234-12.3**



Storm Warren

Forward * 6-7 * 230 * Junior * 2L * Monroe, La. (Richwood HS)

24

Junior Season (2010-11)

Started his 32nd consecutive game in the season opener against NW St. (11/12) .... 10th career double double against UT-Martin (11/18) and second consecutive game in double figure rebounds ... Had the bucket that forced overtime against McNeese State (12/16) ... Did not play at Virginia (1/2) because of tendonitis in right achilles ... Returned at Auburn, but still bothered by injury, played just seven minutes ... After limited playing time and sitting out two games over the span of eight league games, returned to starting lineup at Ole Miss (2/9) and scored 10 points in 20 minutes.

Warren's Game-by-Game Statistics

2010-11

OPPONENT	MIN	FG	3FG	FT	REB	PF/D	A	TO	BLK	STL	PTS
Northwestern State	17	2-2	0-0	0-0	4	4-0	2	2	0	1	4
Nicholls	36	3-7	0-0	2-3	14	2-0	1	2	1	3	8
Tennessee-Martin	27	6-9	0-0	0-0	11	3-0	0	2	2	2	12
Memphis (Tupelo)	14	1-6	0-0	0-0	3	5-1	0	0	0	2	2
Centenary	16	0-6	0-0	1-2	6	1-0	1	1	3	2	1
at South Alabama	17	3-7	0-0	3-4	3	3-0	0	0	1	0	9
Houston	33	6-10	0-0	0-0	11	3-0	0	2	4	3	12
Central Michigan	29	4-7	0-0	0-0	4	2-0	0	1	1	0	8
Coastal Carolina	22	4-6	0-0	0-0	5	3-0	0	3	0	1	8
McNeese State	35	8-12	0-0	1-2	6	2-0	1	2	1	1	17
Wichita St. (Bossier)	13	1-1	0-0	0-0	4	4-0	0	2	0	1	2
North Texas	19	5-11	0-0	0-0	9	2-0	0	1	1	0	10
Southern	27	2-6	0-0	1-1	6	2-0	3	1	1	3	5
at Rice	29	3-8	0-0	1-5	9	4-0	0	2	0	1	7
at Virginia	DNP -- injury										
at Auburn	7	1-3	0-0	0-2	6	0-0	0	1	2	1	2
Arkansas	11	1-3	0-0	0-1	5	0-0	0	0	1	2	2
at Kentucky	13	2-5	0-0	0-1	1	0-0	0	1	2	0	4
Ole Miss	12	2-5	0-0	2-2	3	1-0	0	2	2	0	6
at Tennessee	DNP -- injury										
at Alabama	DNP -- injury										
South Carolina	6	0-1	0-0	0-0	1	1-0	0	1	0	0	0
Mississippi State	15	1-3	0-0	0-0	7	3-0	0	3	3	1	2
at Ole Miss	20	5-10	0-0	0-0	1	5-1	0	0	2	1	10
at Arkansas											
Alabama											
Florida											
at Miss. State											
Vanderbilt											
at Georgia											
Auburn											
SEC Tournament											

Top Performances

Points

Season:	17, vs. McNeese, 12/16/10
Career:	21, twice

Rebounds

Season:	14, vs. Nicholls, 11/16/10
Career:	16, twice

Field Goals Made

Season:	8, vs. McNeese, 12/16/10
Career:	9, twice

3 PT FG Made

Season:	
Career:	

Free Throws Made

Season:	2, twice
Career:	9, twice

Assists

Season	3, vs. Southern, 12/27/10
Career:	4, vs. ULM, 11/13/09

Blocks

Season:	4, vs. Houston, 11/30/10
Career:	4, three times

Steals

Season:	3, three times
Career	3, five times

Minutes Played

Season:	36, vs. Nicholls, 11/16/10
Career:	39, vs. UL-Lafayette, 12/1/09

Top Career Scoring Games

1.	21	at Utah, 1/2/10
1.	21	vs. Northwestern State, 12/12/09
3.	20	vs. Western Kentucky, 11/17/09
4.	19	at South Carolina, 1/13/10
5.	18	vs. Tennessee (SECT), 3/11/10
5.	18	vs. UL-Lafayette, 12/1/09
7.	17	vs. McNeese, 12/16/10
7.	17	vs. Auburn, 1/20/10
9.	15	vs. UConn, 11/25/09
9.	15	vs. ULM, 11/13/09

Storm Warren's Career Stats

YEAR	GP-GS	MIN/AVG	FG-FGA	PCT.	3FG-FGA	PCT.	FT-FTA	PCT.	REB.-AVG	PF-FO	AST	TO	BLK	STL	PTS-AVG.
08-09	30-0	224-7.5	21-49	.429	0-0	.000	19-39	.487	53-1.8	32-1	6	9	15	12	61-2.0
09-10	31-31	827-26.7	141-263	.536	0-0	.000	84-123	.683	223-7.2	104-5	13	46	44	33	366-11.8
10-11	21-14	418-19.9	60-128	.469	0-0	.000	11-23	.478	119-5.7	50-2	8	29	27	25	131-6.2
Totals	**82-45**	**1469-17.9**	**222-440**	**.505**	**0-0**	**.000**	**114-185**	**.616**	**395-4.8**	**186-8**	**27**	**84**	**86**	**70**	**558-6.8**



Daron Populist

Guard * 5-10 * 170 * Sophomore * 1L * Slidell, La. (Salmen HS)

25

Top Performances

Points

Season:	6, vs. Centenary, 11/24/10
Career:	8, vs. Arkansas, 2/24/10

Rebounds

Season:	2, twice
Career:	2, four times

Field Goals Made

Season:	2, vs. Centenary, 11/24/10
Career:	2, twice

3 PT FG Made

Season:	2, vs. Centenary, 11/24/10
Career:	2, twice

Free Throws Made

Season	
Career:	2, vs. Arkansas, 2/24/10

Assists

Season:	2, vs. NW St., 11/12/10
Career:	2, three times

Blocks

Season:	
Career:	

Steals

Season:	
Career:	1, vs. Georgia, 3/6/10

Minutes Played

Season:	13, vs. Centenary, 11/24/10
Career:	23, twice

Top Career Scoring Games

1.	8	vs. Arkansas, 2/24/10
2.	6	vs. Centenary, 11/24/10
3.	4	at Mississippi State, 1/30/10
4.	3	vs. Georgia, 3/6/10
4.	3	vs. Tennessee, 2/4/10
6.	2	vs. UT-Martin, 11/18/10
6.	2	at Arkansas, 2/10/10
8.	1	at Ole MIss, 2/9/11

Sophomore Season (2010-11)

Played 13 minutes versus Centenary (11/24), scoring six points, hitting two treys

Populist's Game-by-Game Statistics

2009-10

OPPONENT	MIN	FG	3FG	FT	REB	PF/D	A	TO	BLK	STL	PTS
Northwestern State	3	0-0	0-0	0-0	0	1-0	2	0	0	0	0
Nicholls	7	0-1	0-0	0-0	0	4-0	0	3	0	0	0
Tennessee-Martin	8	1-1	0-0	0-0	2	2-0	1	0	0	0	2
Memphis (Tupelo)	DNP										
Centenary	13	2-5	2-4	0-0	2	1-0	1	0	0	0	6
at South Alabama	4	0-1	0-0	0-0	1	0-0	1	0	0	0	0
Houston	DNP										
Central Michigan	4	0-0	0-0	0-0	0	0-0	1	0	0	0	0
Coastal Carolina	DNP										
McNeese State	DNP										
Wichita St. (Bosser)	DNP										
North Texas	DNP										
Southern	3	0-0	0-0	0-0	0	0-0	0	0	0	0	0
at Rice	3	0-1	0-1	0-0	0	2-0	0	0	0	0	0
at Virginia	1	0-0	0-0	0-0	0	0-0	0	0	0	0	0
at Auburn	DNP										
Arkansas	DNP										
at Kentucky	DNP										
Ole Miss	3	0-1	0-1	0-0	0	0-0	0	0	0	0	0
at Tennessee	3	0-1	0-1	0-0	1	0-0	0	0	0	0	0
at Alabama	2	0-0	0-0	0-0	0	0-0	0	0	0	0	0
South Carolina	DNP										
Mississippi State	1	0-0	0-0	0-0	0	0-0	0	0	0	0	0
at Ole Miss	5	0-3	0-2	1-2	1	1-0	0	0	0	0	1
at Arkansas											
Alabama											
Florida											
at Miss. State											
Vanderbilt											
at Georgia											
Auburn											
SEC Tournament											

Daron Populist's Career Stats

YEAR	GP-GS	MIN/AVG	FG-FGA	PCT.	3FG-FGA	PCT.	FT-FTA	PCT.	REB.-AVG	PF-FO	AST	TO	BLK	STL	PTS-AVG.
09-10	16-0	156-9.8	6-21	.286	5-16	.313	3-4	.750	8-0.5	7-0	9	9	0	1	20-1.3
10-11	14-0	60-4.3	3-14	.214	2-9	.222	1-2	.500	7-0.5	11-0	6	3	0	0	9-0.6
Totals	**30-0**	**216-7.2**	**9-35**	**.257**	**7-25**	**.280**	**4-6**	**.667**	**15-0.5**	**18-0**	**15**	**12**	**0**	**1**	**29-1.0**

Aaron Dotson

Guard * 6-4 * 205 * Sophomore * 1 L * Seattle, Wash. (Rainier Beach HS)

45

Top Performances

Points

Season:	17, vs. NW St., 11/12/10
Career:	17, vs. NW St., 11/12/10

Rebounds

Season:	8, vs. Arkansas, 1/12/11
Career:	8, vs. Arkansas, 1/12/11

Field Goals Made

Season:	5, twice
Career:	5, twice

3 PT FG Made

Season:	4, at S. Alabama, 11/28/10
Career:	4, at S. Alabama, 11/28/10

Free Throws Made

Season:	7, vs. NW St., 11/12/10
Career:	7, vs. NW St., 11/12/10

Assists

Season:	4, three times
Career:	5, vs. McNeese, 1/4/10

Blocks

Season:	2, vs. Nicholls, 11/16/10
Career:	2, tjree to,es

Steals

Season:	2, vs. Memphis, 11/21/10
Career:	2, vs. Memphis, 11/21/10

Minutes Played

Season:	39, at S. Alabama, 11/28/10
Career:	39, at S. Alabama, 11/28/10

Top Career Scoring Games

1.	17	vs. Northwestern State, 11/12/10
2.	15	at S. Alabama, 11/28/10
3.	13	vs. UT-Martin,11/18/10
4.	12	vs. Memphis, 11/21/10
5.	11	vs. Washington State, 12/22/09
6.	10	vs. Miss. State, 2/5/11
6.	10	at Kentucky, 1/15/11
6.	10	vs. McNeese, 1/4/10
6.	10	vs. Rice, 12/19/09
10.	9	vs. Coastal Carolina, 12/13/10
10.	9	vs. C. Michigan, 12/11/10

Sophomore Season (2010-11)

Had a career high of 17 points in the season opener against NW St. (11/12) .. Hit two treys for second straight game against Centenary (11/24), 4-of-last-5 from arc ... In six games has made more threes (8) than last year (7) ... Made four at South Alabama (11/28) ... Career high of 8 rebounds against Arkansas (1/12) ... First double figure game since Nov. 28 with 10 at Kentucky (1/15) ... Second time with eight rebounds against Miss. State (2/5)

Dotson's Game-by-Game Statistics

2010-11

OPPONENT	MIN	FG	3FG	FT	REB	PF/D	A	TO	BLK	STL	PTS
Northwestern State	27	5-5	0-0	7-8	3	4-0	0	1	1	2	17
Nicholls	21	1-2	0-0	2-2	2	3-0	0	2	0	0	5
Tennessee-Martin	19	4-8	0-1	5-6	6	3-0	2	3	0	0	13
Memphis (Tupelo)	37	3-7	2-2	4-7	4	2-0	4	4	0	2	12
Centenary	20	3-5	2-3	0-0	1	1-0	4	1	0	0	8
at South Alabama	39	5-9	4-5	1-2	3	5-1	4	1	0	0	15
Houston	31	3-6	2-2	0-0	3	3-0	2	0	1	0	8
Central Michigan	34	2-4	0-1	5-6	0	3-0	2	2	0	1	9
Coastal Carolina	37	2-8	1-3	4-6	5	2-0	3	5	1	0	9
McNeese State	31	1-7	0-3	5-5	3	2-0	3	1	1	0	7
Wichita St. (Bossier)	25	1-3	0-0	0-0	2	4-0	2	0	0	0	2
North Texas	25	0-3	0-1	0-2	1	2-0	1	0	0	0	0
Southern	20	1-3	0-0	4-4	4	2-0	3	0	0	1	6
at Rice	18	1-2	0-0	0-1	1	5-1	0	2	0	0	2
at Virginia	27	1-7	1-2	4-4	4	3-0	1	1	1	0	7
at Auburn	23	1-5	0-1	0-1	4	2-0	0	3	0	2	2
Arkansas	27	0-2	0-2	3-4	8	0-0	1	4	0	0	3
at Kentucky	35	2-6	0-3	6-9	4	3-0	0	2	0	2	10
Ole Miss	27	1-3	0-1	3-3	2	1-0	3	3	0	1	5
at Tennessee	26	1-5	1-3	2-2	3	3-0	3	1	0	0	5
at Alabama	16	1-3	0-1	1-2	4	3-0	0	2	0	0	3
South Carolina	31	3-8	1-4	1-3	3	4-0	2	3	0	1	8
Mississippi State	33	3-8	1-4	3-4	4	3-0	0	1	0	0	10
at Ole Miss	6	0-0	0-0	0-0	0	3-0	1	2	0	0	0
at Arkansas											
Alabama											
Florida											
at Miss. State											
Vanderbilt											
at Georgia											
Auburn											
SEC Tournament											

Aaron Dotson's Career Stats

YEAR	GP-GS	MIN/AVG	FG-FGA	PCT.	3FG-FGA	PCT.	FT-FTA	PCT.	REB.-AVG	PF-FO	AST	TO	BLK	STL	PTS-AVG.
09-10	29-17	539-18.6	32-109	.294	7-46	.152	23-43	.535	48-1.7	61-3	29	33	12	12	93-3.2
10-11	24-21	635-26.5	45-119	.378	15-43	.349	61-83	.735	74-3.1	67-2	42	46	7	12	166-6.9
Totals	**53-38**	**1174-22.2**	**77-228**	**.338**	**22-89**	**.247**	**84-126**	**.667**	**122-2.3**	**128-5**	**71**	**79**	**19**	**24**	**260-4.9**

The Last Time LSU ...

ALL GAMES

Scoring

Less Than 50 points	46 -- at Alabama (46-70), 1/29/11
50 or more points	57 -- vs. Mississippi State (57-58), 2/5/11
60 or more points	60 -- at Ole Miss (60-66), 2/9/11
70 or more points	78 -- vs. McNeese (78-66, ot), 12/16/10
80 or more points	80 -- at S. Alabama (80-65), 11/28/10
90 or more points	97 -- at Miss. State (97-94), 2/11/09
100 or more points	104 -- vs. Nicholls State (104-57), 11/21/05

Opponents Scoring

Less than 50 points	41 -- by Southern, (41-62), 12/27/10
50 or more points	66 -- by Ole Miss (66-60), 2/9/11
60 or more points	66 -- by Ole Miss (66-60), 2/9/11
70 or more points	70 -- by Alabama (70-46), 1/29/11
80 or more points	82 -- by Kentucky (82-44), 1/15/11
90 or more points	94-- by Miss. State (94-97), 2/11/09
100 or more points	101 -- by Ohio State (101-113), 1-15-05

Field Goal Percentage

Shot 29 percent or less	26.2 -- at Kentucky (17-65), 1/15/11
Shot 30 percent or more	45.1 -- at Ole Miss (23-51), 2/9/11
Shot 40 percent or more	45.1 -- at Ole Miss (23-51), 2/9/11
Shot 50 percent or more	50.0 -- vs. Houston (26-52), 11/30/10
Shot 60 percent or more	60.0 -- vs. NW State (24-40), 11/12/10
Shot 70 percent or more	70.3 -- vs. Centenary (45-64), 1-15-03

Opponents Field Goal Percentage

Shot 29 percent or less	28.3 -- by Centenary (13-46), 11/24/10
Shot 30 percent or more	38.9 -- by Ole Miss (21-54), 2/9/11
Shot 40 percent or more	44.0 -- by S. Carolina (22-50), 2/2/11
Shot 50 percent or more	62.2 -- by Ole Miss (28-45), 1/22/11
Shot 60 percent or more	62.2 -- by Ole Miss (28-45), 1/22/11

Three-Point FG Percentage

Shot less than 10 pct	7.7 -- vs. Arkansas (1-13), 1/12/11
Shot 10 percent or more	38.1 -- at Ole Miss (8-21), 2/9/11
Shot 20 percent or more	38.1 -- at Ole Miss (8-21), 2/9/11
Shot 30 percent or more	38.1 -- at Ole Miss (8-21), 2/9/11
Shot 40 percent or more	42.9 -- at Rice (12-28), 12/29/10
Shot 50 percent or more	70.6 -- at S. Alabama (12-17), 11/28/10
Shot 60 percent or more	70.6 -- at S. Alabama (12-17), 11/28/10

Opponents Three-Point FG Percentage

Shot less than 10 pct	7.1 -- by Georgia (1-14), 1/25/06
Shot 10 percent or more	38.9 -- by Miss. State (7-18), 2/5/11
Shot 20 percent or more	38.9 -- by Miss. State (7-18), 2/5/11
Shot 30 percent or more	38.9 -- by Miss. State (7-18), 2/5/11
Shot 40 percent or more	58.8 -- by Ole Miss (10-17), 1/22/11
Shot 50 percent or more	58.8 -- by Ole Miss (10-17), 1/22/11
Shot 60 percent or more	60.0 -- by McNeese State (9-15), 12/22/08

Free Throw Percentage

Shot less than 50 pct	46.7 -- at Ole Miss (7-15), 1/12/08
Shot 50 percent or more	50.0 -- at Ole Miss (6-12), 2/9/11
Shot 60 percent or more	77.8 -- vs. Miss. State (7-9), 2/5/11
Shot 70 percent or more	77.8 -- vs. Miss. State (7-9), 2/5/11
Shot 80 percent or more	90.0 -- vs. Georgia (9-10), 3/6/10
Shot 90 percent or more	90.0 -- vs. Georgia (9-10), 3/6/10
Shot 100 percent	100.0 -- vs. Grambling State (4-4), 12/13/08

Rebounds

Had less than 20 rebounds	19 -- vs. Ole Miss, 1/22/11
Had 20 or more rebounds	30 -- at Ole Miss, 2/9/11
Had 30 or more rebounds	30 -- at Ole Miss, 2/9/11
Had 40 or more rebounds	42 -- at Kentucky, 1/15/11
Had 50 or more rebounds	52 -- vs. UT-Martin, 11/18/10
Had 60 or more rebounds	60 -- vs. Troy State, 12-22-98

Opponent Rebounds

Less than 20 rebounds	17 -- vs. Nicholls State, 12/17/08
Had 20 or more rebounds	39 -- by Ole Miss, 2/9/11
Had 30 or more rebounds	39 -- by Ole Miss, 2/9/11
Had 40 or more rebounds	43 -- by Alabama, 1/29/11
Had 50 or more rebounds	50 -- by Kentucky, 1/15/11

Assists

Less than 5 assists	4 -- vs. Alabama, 1-27-10
5 assists or more	14 -- at Ole Miss, 2/9/11
10 assists or more	14 -- at Ole Miss, 2/9/11
15 assists or more	16 -- vs. Southern, 12/27/10
20 assists or more	22 -- vs. McNeese, 1/4/10
25 assists or more	26 -- vs. Troy, 11/30/08
30 or more assists	33 -- vs. Georgia State, 12-28-94

Opponent Assists

Less than 5 assists	2 -- by Southern, 12/27/10
5 assists or more	9 -- by Ole Miss, 2/9/11
10 assists or more	10 -- by Miss. State, 2/5/11
15 assists or more	20 -- by Tennessee, 1/26/11
20 assists or more	20 -- by Tennessee, 1/26/11
25 assists or more	28 -- by Fresno State, 11/26/99
30 assists or more	33 -- by Kentucky, 1-16-96

Blocks

0 blocks	0 -- at Rice, 12/29/10
1 or more blocks	5 -- at Ole Miss, 2/9/11
5 or more blocks	5 -- at Ole Miss, 2/9/11
10 or more blocks	11 -- vs. Ole Miss, 2/14/09
15 or more blocks	16 -- vs. Alcorn State, 11/20/08

Opponent Blocks

0 blocks	0 -- by Western Kentucky, 11/17/09
1 or more blocks	1 -- by Ole Miss, 2/9/11
5 or more blocks	6 -- vs. S. Carolina, 2/2/11
10 or more blocks	11 -- by UConn, 1/6/07

Steals

0 steals	0 -- vs. Georgia Tech, 3-17-90
1 or more steals	5 -- at Ole Miss, 2/9/11
5 or more steals	5 -- at Ole Miss, 2/9/11
10 or more steals	10 -- vs. Houston, 11/30/10
15 or more steals	22 -- vs. Arkansas, 2-17-01

Opponent Steals

0 steals	0 -- by Washington State, 12/27/08
1 or more steals	6 -- by Ole Miss, 2/9/11
5 or more steals	6 -- by Ole Miss, 2/9/11
10 or more steals	10 -- by Kentucky, 1/15/11
15 or more steals	16 -- by Miami (Fla.), 12-27-01

The Last Time An LSU Player...

ALL GAMES

Scored 20 or more points	21	Ralston Turner, vs. WIchita State, 12/18/10
Scored 25 or more points	26	Bo Spencer, at Auburn, 2/27/10
Scored 30 or more points	38	Tasmin Mitchell, vs. Auburn, 1/20/10
Scored 35 or more points	38	Tasmin Mitchell, vs. Auburn, 1/20/10
Scored 40 or more points	41	Tasmin Mitchell, at Miss State, 2/11/09
Scored 45 or more points	46	Chris Jackson, vs. Vanderbilt, 2-18-90
Scored 50 or more points	51	Chris Jackson, vs. Texas, 1-2-90
Scored 55 or more points	55	Chris Jackson, vs. Ole Miss, 3-4-89
Scored 60 or more	64	Pete Maravich, vs. Kentucky, 2-21-70
Scored double figures in 5 straight games	7	Andre Stringer, 11/12/10 to 11/28/10
Scored double figures in 10 straight games	15	Tasmin Mitchell, 11/27/09 to 1/23/10
Scored double figures in 15 straight games	15	Tasmin Mitchell, 11/27/09 to 1/23/10
Scored double figures in 20 straight games	48	Glen Davis, 3/5/05 to 12/17/06
Scored double figures in 25 straight games	48	Glen Davis, 3/5/05 to 12/17/06
Scored double figures in 30 straight games	48	Glen Davis, 3/5/05 to 12/17/06
Scored double figures in 35 straight games	48	Glen Davis, 3/5/05 to 12/17/06
Scored double figures in 40 straight games	48	Glen Davis, 3/5/05 to 12/17/06
Scored double figures in 45 or more straight game	48	Glen Davis, 3/5/05 to 12/17/06
Scored 20 points or more in 2 straight games	2	Ralston Turner, 23 vs. McNeese (12/16/10); 21 vs. Wichita St. (12/18/10)
Scored 20 points or more in 3 straight games	3	Bo Spencer, 22 vs. Rice (12/19/09); 23 vs. Washington State (12/22/09); 20 at Xavier (12/29/09)
Scored 20 points or more in 4 straight games	4	Tasmin Mitchell, 26 vs. Louisiana-Lafayette (12/1/09); 24 vs. Northwestern State (12/12/09); 24 vs. Southeastern Louisiana (12/14/09); 27 vs. Nicholls State (12/17/09)
Scored 20 points or more in 5 straight games	6	Marcus Thornton, 25 at Ole Miss (1/12/08); 27 vs. Auburn (1/16/08); 27 at Vandy (1/19/08); 20 vs. Arkansas (1/26/08); 38 at Auburn (1/30/08); 22 vs. Alabama (2/2/08)
Scored 30 points or more in consecutive games	2	Marcus Thornton, 31 vs. Miss. State (1/21/09); 30 vs. Xavier (1/24/09)
Made 10-14 field goals in a game	10	Tasmin MItchell, at Miss. State, 1/30/10
Made 15 or more field goals in a game	15	Tasmin Mitchell, vs. Auburn, 1/20/10
Attempted 15-19 field goals in a game	16	Andre Stringer, at Kentucky, 1/15/11
	16	Garrett Green, at Kentucky, 1/15/11
Attempted 20-24 field goals in a game	21	Tasmin Mitchell, vs. Georgia, 3/6/10
Attempted 25-29 field goals in a game	27	Marcus Thornton, at Miss. State, 3/8/08
Attempted 30 or more field goals in a game	34	Ronnie Henderson, vs. Oklahoma State, 12-20-94
Made 5 three pointers in a game	5	Matt Derenbecker, at Ole MIss, 2/9/11
Made 6-9 three pointers in a game	6	Marcus Thornton, vs. Florida, 2/24/09
Made 10 or more three pointers in a game	10	Chris Jackson, vs. Tennessee, 2-10-90
Attempted 7 three pointers in a game	7	Ralston Turner, at Ole Miss, 2/9/11
	7	Matt Derenbecker, at Ole Miss, 2/9/11
Attempted 8-10 three pointers in a game	10	Andre Stringer, vs. Miss. State, 2/5/11
Attempted 11 or more three pointers in a game	11	Andre Stringer, at Auburn, 1/8/11

The Last Time An LSU Player...

ALL GAMES

Had 10 or more rebounds	11	Malcolm White, at Ole Miss, 2/9/11
Had 15 or more rebound	15	Malcolm White, vs. UT-Martin, 11/18/10
Had 20 or more rebounds	21	Jaime Lloreda, vs. McNeese State, 11-24-03
Had 10 or more rebounds in 2 straight games	2	Storm Warren, 14 vs. Nicholls, 11/16/10; 11 vs. UT-Martin, 11/18/10
Had 10 or more rebounds in 3 straight games	3	Tasmin MItchell, 10 at Alabama, 1/27/10; 10 at Miss. State, 1/30/10; 17 vs. Tennessee, 2/4/10
Had 10 or more rebounds in 4 straight games	4	Tasmin Mitchell, 11 vs. Ole Miss, 1/23/10; 10 at Alabama, 1/27/10; 10 at Miss. State, 1/30/10; 17 vs. Tennessee, 2/4/10
Had 10 or more rebounds in 5 straight games	5	Tasmin Mitchell, 10 vs. Auburn, 1/20/10; 11 vs. Ole Miss, 1/23/10; 10 at Alabama, 1/27/10; 10 at Miss. State, 1/30/10; 17 vs. Tennessee, 2/4/10
Had 10 or more rebounds in 6 or more games	8	Glen Davis, 11 at Alabama, 2/4/06; 16 vs. Arkansas, 2/8/06; 15 at Florida, 2/11/06; 13 vs. Miss. State, 2/15/06; 11 at Auburn, 2/18/06; 11 at Vandy, 2/22/06; 15 vs. Kentucky, 2/25/06; 10 at S. Carolina, 2/28/06
Had 9 offensive rebounds in a game	9	Malcolm White, vs. UT-Martin, 11/18/10
Had 10 defensive rebounds in a game	12	Storm Warren, vs. Nicholls, 11/16/10
Had 5 or more assists	5	Andre Stringer, at Ole Miss, 2/9/11
Had 8 or more assists	8	Chris Bass, at Rice, 12/29/10
Had 10 or more assists	12	Torris Bright, vs. McNeese State, 12-7-02
Had 15 or more assists	18	Randy Livingston, vs. George Mason, 12-3-94
Had 3 or more blocks in a game	3	Storm Warren, vs. Miss. State, 2/5/11
Had 5 or more blocks in a game	6	Malcolm White, at Alabama, 1/29/11
Had 8 or more blocks in a game	9	Tyrus Thomas, vs. Tennessee, 1/14/06
Had 10 or more blocks in a game	11	Stromile Swift, vs. Alabama, 2-10-99
Had 3 or more steals in a game	3	Andre Stringer, vs. Miss. State, 2/5/11
Had 5 or more steals in a game	5	Chris Bass, vs. Northwestern St., 11/12/10
Had 8 or more steals in a game	8	Clarence Ceasar, vs. Auburn, 1-8-94
Had 10 or more steals in a game	10	Shawn Griggs, vs. Tennessee, 2-23-91
Had a double-double		Garrett Green, vs. Arkansas, 1/12/11
Had a double-double in 2 straight games		Tasmin Mitchell, at Miss. State, 26 pts-10 reb., 1/30/10; vs. Tennessee, 13 pts-17 reb., 2/4/10
Had a double-double in 3 or more straight games	3	Storm Warren, vs. Northwestern State, 21 pts-16 reb., 12/12/09; vs. Southeastern La. 14 pts-12 reb, 12/14/09; vs. Nicholls St., 13 pts-11 reb., vs. 12/17/09
Had a double-double in 4 or more straight games	4	Storm Warren, vs. UL-Lafayette, 18 pts-16 reb., 12/1/09; vs. Northwestern State, 21 pts-16 reb., 12/1/09; vs. Southeastern La. 14 pts-12 reb., 12/14/09; vs. Nicholls State, 13 pts-11 reb., 12/17/09
Had a triple-double		Shaquille O'Neal, 26 pts-13 reb-11 blks, vs. BYU, 3-19-92
Played 40 minutes in a game	40	Malcom White, vs. McNeese, 12/16/10
	41	Ralston Turner, vs. McNeese, 12/16/10
Played 41 or more in a game	41	Ralston Turner, vs. McNeese, 12/16/10
Played 50 or more minutes in a game	54	Maurice Carter, vs. Alabama, 2-10-99

THE STAT CREW SYSTEM
LSU Season Schedule/Results & Leaders (as of Feb 09, 2011)
All games

RECORD:	OVERALL	HOME	AWAY	NEUTRAL
ALL GAMES	10-14	8-6	2-6	0-2
CONFERENCE	2-7	1-3	1-4	0-0
NON-CONFERENCE	8-7	7-3	1-2	0-2

Date	Opponent		Score		Att.	High Points	High Rebounds
11/12/10	NORTHWESTERN STATE	W	87-78		7842	(21)STRINGER, Andre	(6)GREEN, Garrett
						(21)TURNER, Ralston	
11/16/10	NICHOLLS STATE		53-62	L	6913	(14)DERENBECKER, Matt	(14)WARREN, Storm
						(14)STRINGER, Andre	
11/18/10	TENNESSEE-MARTIN	W	79-56		6607	(15)STRINGER, Andre	(15)WHITE, Malcolm
11/21/10	vs Memphis		61-70	L	7941	(13)STRINGER, Andre	(8)LUDWIG, Eddie
11/24/10	CENTENARY	W	78-36		6742	(16)STRINGER, Andre	(9)GREEN, Garrett
11/28/10	at South Alabama	W	80-65		3653	(21)STRINGER, Andre	(5)GREEN, Garrett
11/30/10	HOUSTON	W	73-57		6688	(15)TURNER, Ralston	(11)WARREN, Storm
12/11/10	CENTRAL MICHIGAN	W	59-55		6898	(12)WHITE, Malcolm	(7)TURNER, Ralston
12/13/10	COASTAL CAROLINA		69-78	Lot	6425	(16)STRINGER, Andre	(6)TURNER, Ralston
12/16/10	MCNEESE STATE	Wot	78-66		6445	(23)TURNER, Ralston	(9)WHITE, Malcolm
12/18/10	vs Wichita State		69-70	L	2165	(21)TURNER, Ralston	(13)GREEN, Garrett
12/22/10	NORTH TEXAS		55-75	L	7017	(12)WHITE, Malcolm	(9)WARREN, Storm
12/27/10	SOUTHERN	W	62-41		6739	(16)WHITE, Malcolm	(11)WHITE, Malcolm
12/29/10	at Rice		68-74	L	3358	(19)STRINGER, Andre	(9)WARREN, Storm
01/02/11	at Virginia		50-64	L	10049	(12)GREEN, Garrett	(6)WHITE, Malcolm
01/08/11	*at Auburn	W	62-55		6873	(18)GREEN, Garrett	(8)DERENBECKER, Matt
01/12/11	*ARKANSAS	W	56-53		7023	(13)WHITE, Malcolm	(10)GREEN, Garrett
1/15/11	*at Kentucky		44-82	L	24330	(13)GREEN, Garrett	(9)GREEN, Garrett
01/22/11	*OLE MISS		51-78	L	8060	(14)DERENBECKER, Matt	(5)DERENBECKER, Matt
01/26/11	*at Tennessee		53-75	L	18991	(13)DERENBECKER, Matt	(10)WHITE, Malcolm
01/29/11	*at Alabama		46-70	L	15383	(13)STRINGER, Andre	(7)LUDWIG, Eddie
02/02/11	*SOUTH CAROLINA		56-64	L	7311	(19)STRINGER, Andre	(9)GREEN, Garrett
02/05/11	*MISSISSIPPI STATE		57-58	L	7938	(15)STRINGER, Andre	(9)WHITE, Malcolm
02/09/11	*at Ole Miss		60-66	L	2112	(19)DERENBECKER, Matt	(11)WHITE, Malcolm

* - Conference game

Attendance Summary	Games	Attend	Avg/Game
Home	14	98648	7046
Away	8	84749	10594
Neutral	2	10106	5053
Total	24	193503	8063

THE STAT CREW SYSTEM
LSU Combined Team Statistics (as of Feb 09, 2011)
All games

RECORD:	OVERALL	HOME	AWAY	NEUTRAL
ALL GAMES	10-14	8-6	2-6	0-2
CONFERENCE	2-7	1-3	1-4	0-0
NON-CONFERENCE	8-7	7-3	1-2	0-2

					Total		3-Point		F-Throw		Rebounds											
##	Player	gp-gs	min	avg	fg-fga	fg%	3fg-fga	3fg%	ft-fta	ft%	off	def	tot	avg	pf	dq	a	to	blk	stl	pts	avg
10	STRINGER, Andre	24-22	737	30.7	84-240	.350	48-152	.316	84-111	.757	11	48	59	2.5	50	1	70	59	4	27	300	12.5
22	TURNER, Ralston	19-19	563	29.6	78-202	.386	38-114	.333	40-60	.667	10	43	53	2.8	44	2	27	40	4	11	234	12.3
05	WHITE, Malcolm	24-23	578	24.1	76-160	.475	0-0	.000	45-78	.577	53	83	136	5.7	72	4	6	47	33	7	197	8.2
45	DOTSON, Aaron	24-21	635	26.5	45-119	.378	15-43	.349	61-83	.735	24	50	74	3.1	67	2	42	46	7	12	166	6.9
21	DERENBECKER, Matt	24-8	509	21.2	58-147	.395	27-84	.321	18-24	.750	8	43	51	2.1	38	0	28	25	1	16	161	6.7
03	GREEN, Garrett	24-5	455	19.0	65-151	.430	5-18	.278	26-58	.448	44	85	129	5.4	57	2	8	30	12	16	161	6.7
24	WARREN, Storm	21-14	418	19.9	60-128	.469	0-0	.000	11-23	.478	45	74	119	5.7	50	2	8	29	27	25	131	6.2
13	LUDWIG, Eddie	24-6	388	16.2	24-61	.393	2-6	.333	39-49	.796	28	49	77	3.2	41	2	19	25	1	15	89	3.7
04	BASS, Chris	24-2	407	17.0	15-50	.300	1-7	.143	9-18	.500	9	42	51	2.1	22	0	60	36	1	14	40	1.7
14	COURTNEY, Jalen	15-0	72	4.8	5-12	.417	2-4	.500	4-6	.667	2	6	8	0.5	7	0	0	2	1	0	16	1.1
25	POPULIST, Daron	14-0	60	4.3	3-14	.214	2-9	.222	1-2	.500	0	7	7	0.5	11	0	6	3	0	0	9	0.6
15	HARRIS, Dennis	4-0	28	7.0	1-4	.250	0-0	.000	0-0	.000	1	4	5	1.3	5	0	0	2	2	2	2	0.5
	Team										53	37	90					6				
	Total.....	24	4850		514-1288	.399	140-437	.320	338-512	.660	288	571	859	35.8	464	15	274	350	93	145	1506	62.8
	Opponents.....	24	4850		533-1329	.401	131-410	.320	351-506	.694	304	569	873	36.4	460	8	211	316	101	181	1548	64.5

TEAM STATISTICS	LSU	OPP
SCORING	1506	1548
Points per game	62.8	64.5
Scoring margin	-1.7	-
FIELD GOALS-ATT	514-1288	533-1329
Field goal pct	.399	.401
3 POINT FG-ATT	140-437	131-410
3-point FG pct	.320	.320
3-pt FG made per game	5.8	5.5
FREE THROWS-ATT	338-512	351-506
Free throw pct	.660	.694
F-Throws made per game	14.1	14.6
REBOUNDS	859	873
Rebounds per game	35.8	36.4
Rebounding margin	-0.6	-
ASSISTS	274	211
Assists per game	11.4	8.8
TURNOVERS	350	316
Turnovers per game	14.6	13.2
Turnover margin	-1.4	-
Assist/turnover ratio	0.8	0.7
STEALS	145	181
Steals per game	6.0	7.5
BLOCKS	93	101
Blocks per game	3.9	4.2
ATTENDANCE	98648	94855
Home games-Avg/Game	14-7046	8-10594
Neutral site-Avg/Game	-	2-5053

Score by Periods	1st	2nd	OT	Totals
LSU	730	753	23	1506
Opponents	688	840	20	1548

	Date	Opponent		Score	Att.
	11/12/10	NORTHWESTERN STATE	W	87-78	7842
	11/16/10	NICHOLLS STATE	L	53-62	6913
	11/18/10	TENNESSEE-MARTIN	W	79-56	6607
	11/21/10	vs Memphis	L	61-70	7941
	11/24/10	CENTENARY	W	78-36	6742
	11/28/10	at South Alabama	W	80-65	3653
	11/30/10	HOUSTON	W	73-57	6688
	12/11/10	CENTRAL MICHIGAN	W	59-55	6898
	12/13/10	COASTAL CAROLINA	Lot	69-78	6425
	12/16/10	MCNEESE STATE	Wot	78-66	6445
	12/18/10	vs Wichita State	L	69-70	2165
	12/22/10	NORTH TEXAS	L	55-75	7017
	12/27/10	SOUTHERN	W	62-41	6739
	12/29/10	at Rice	L	68-74	3358
	01/02/11	at Virginia	L	50-64	10049
*	01/08/11	at Auburn	W	62-55	6873
*	01/12/11	ARKANSAS	W	56-53	7023
*	1/15/11	at Kentucky	L	44-82	24330
*	01/22/11	OLE MISS	L	51-78	8060
*	01/26/11	at Tennessee	L	53-75	18991
*	01/29/11	at Alabama	L	46-70	15383
*	02/02/11	SOUTH CAROLINA	L	56-64	7311
*	02/05/11	MISSISSIPPI STATE	L	57-58	7938
*	02/09/11	at Ole Miss	L	60-66	2112

* - Conference game

THE STAT CREW SYSTEM
LSU Combined Team Statistics (as of Feb 09, 2011)
Conference games

RECORD:	OVERALL	HOME	AWAY	NEUTRAL
ALL GAMES	2-7	1-3	1-4	0-0
CONFERENCE	2-7	1-3	1-4	0-0
NON-CONFERENCE	0-0	0-0	0-0	0-0

					Total		3-Point		F-Throw		Rebounds											
##	Player	gp-gs	min	avg	fg-fga	fg%	3fg-fga	3fg%	ft-fta	ft%	off	def	tot	avg	pf	dq	a	to	blk	stl	pts	avg
10	STRINGER, Andre	9-9	307	34.1	28-92	.304	15-66	.227	21-31	.677	6	18	24	2.7	15	0	29	21	0	10	92	10.2
21	DERENBECKER, Matt	9-8	274	30.4	33-81	.407	15-47	.319	9-11	.818	4	26	30	3.3	15	0	13	15	0	11	90	10.0
03	GREEN, Garrett	9-3	237	26.3	31-74	.419	3-13	.231	13-28	.464	19	34	53	5.9	24	1	5	14	5	5	78	8.7
22	TURNER, Ralston	4-4	101	25.3	11-32	.344	4-16	.250	3-6	.500	1	5	6	1.5	8	1	4	6	1	1	29	7.3
05	WHITE, Malcolm	9-9	206	22.9	27-62	.435	0-0	.000	11-20	.550	17	36	53	5.9	30	2	2	25	14	3	65	7.2
45	DOTSON, Aaron	9-6	224	24.9	12-40	.300	3-19	.158	19-28	.679	11	21	32	3.6	22	0	10	21	0	6	46	5.1
13	LUDWIG, Eddie	9-5	173	19.2	14-33	.424	2-4	.500	14-18	.778	11	21	32	3.6	16	0	9	12	1	4	44	4.9
24	WARREN, Storm	7-1	84	12.0	12-30	.400	0-0	.000	2-6	.333	9	15	24	3.4	10	1	0	8	12	5	26	3.7
14	COURTNEY, Jalen	4-0	26	6.5	2-4	.500	1-1	1.000	0-0	.000	0	2	2	0.5	2	0	0	1	1	0	5	1.3
04	BASS, Chris	9-0	154	17.1	3-21	.143	0-4	.000	3-3	1.000	3	16	19	2.1	8	0	19	13	0	2	9	1.0
25	POPULIST, Daron	5-0	14	2.8	0-5	.000	0-4	.000	1-2	.500	0	2	2	0.4	1	0	0	0	0	0	1	0.2
	Team										17	11	28									
	Total.....	9	1800		173-474	.365	43-174	.247	96-153	.627	98	207	305	33.9	151	5	91	136	34	47	485	53.9
	Opponents.....	9	1800		212-512	.414	60-169	.355	117-161	.727	112	231	343	38.1	156	3	109	106	43	66	601	66.8

TEAM STATISTICS	LSU	OPP
SCORING	485	601
Points per game	53.9	66.8
Scoring margin	-12.9	-
FIELD GOALS-ATT	173-474	212-512
Field goal pct	.365	.414
3 POINT FG-ATT	43-174	60-169
3-point FG pct	.247	.355
3-pt FG made per game	4.8	6.7
FREE THROWS-ATT	96-153	117-161
Free throw pct	.627	.727
F-Throws made per game	10.7	13.0
REBOUNDS	305	343
Rebounds per game	33.9	38.1
Rebounding margin	-4.2	-
ASSISTS	91	109
Assists per game	10.1	12.1
TURNOVERS	136	106
Turnovers per game	15.1	11.8
Turnover margin	-3.3	-
Assist/turnover ratio	0.7	1.0
STEALS	47	66
Steals per game	5.2	7.3
BLOCKS	34	43
Blocks per game	3.8	4.8
ATTENDANCE	30332	67689
Home games-Avg/Game	4-7583	5-13538
Neutral site-Avg/Game	-	0-0

Score by Periods	1st	2nd	Totals
LSU	255	230	485
Opponents	275	326	601

	Date	Opponent		Score	Att.
*	01/08/11	at Auburn	W	62-55	6873
*	01/12/11	ARKANSAS	W	56-53	7023
*	1/15/11	at Kentucky	L	44-82	24330
*	01/22/11	OLE MISS	L	51-78	8060
*	01/26/11	at Tennessee	L	53-75	18991
*	01/29/11	at Alabama	L	46-70	15383
*	02/02/11	SOUTH CAROLINA	L	56-64	7311
*	02/05/11	MISSISSIPPI STATE	L	57-58	7938
*	02/09/11	at Ole Miss	L	60-66	2112

* - Conference game

THE STAT CREW SYSTEM
LSU Category Leaders (as of Feb 09, 2011)
All games

Points	G	Pts	Pts/G
STRINGER, Andre	24	300	12.5
TURNER, Ralston	19	234	12.3
WHITE, Malcolm	24	197	8.2
DOTSON, Aaron	24	166	6.9
DERENBECKER, Matt	24	161	6.7
GREEN, Garrett	24	161	6.7
WARREN, Storm	21	131	6.2
LUDWIG, Eddie	24	89	3.7
BASS, Chris	24	40	1.7
COURTNEY, Jalen	15	16	1.1
POPULIST, Daron	14	9	0.6
HARRIS, Dennis	4	2	0.5

Scoring Average	G	Pts	Avg/G
STRINGER, Andre	24	300	12.5
TURNER, Ralston	19	234	12.3
WHITE, Malcolm	24	197	8.2
DOTSON, Aaron	24	166	6.9
DERENBECKER, Matt	24	161	6.7
GREEN, Garrett	24	161	6.7
WARREN, Storm	21	131	6.2
LUDWIG, Eddie	24	89	3.7
BASS, Chris	24	40	1.7
COURTNEY, Jalen	15	16	1.1
POPULIST, Daron	14	9	0.6
HARRIS, Dennis	4	2	0.5

FG Percentage	FG	Att	Pct
WHITE, Malcolm	76	160	.475
WARREN, Storm	60	128	.469
GREEN, Garrett	65	151	.430
COURTNEY, Jalen	5	12	.417
DERENBECKER, Matt	58	147	.395
LUDWIG, Eddie	24	61	.393
TURNER, Ralston	78	202	.386
DOTSON, Aaron	45	119	.378
STRINGER, Andre	84	240	.350
BASS, Chris	15	50	.300
HARRIS, Dennis	1	4	.250
POPULIST, Daron	3	14	.214

Field Goal Attempts	G	Att	Att/G
STRINGER, Andre	24	240	10.0
TURNER, Ralston	19	202	10.6
WHITE, Malcolm	24	160	6.7
GREEN, Garrett	24	151	6.3
DERENBECKER, Matt	24	147	6.1

Field Goals Made	G	Made	Made/G
STRINGER, Andre	24	84	3.5
TURNER, Ralston	19	78	4.1
WHITE, Malcolm	24	76	3.2
GREEN, Garrett	24	65	2.7
WARREN, Storm	21	60	2.9

3-Point Percentage	3FG	Att	Pct
COURTNEY, Jalen	2	4	.500
DOTSON, Aaron	15	43	.349
LUDWIG, Eddie	2	6	.333
TURNER, Ralston	38	114	.333
DERENBECKER, Matt	27	84	.321
STRINGER, Andre	48	152	.316
GREEN, Garrett	5	18	.278
POPULIST, Daron	2	9	.222
BASS, Chris	1	7	.143

3-Point FG Attempts	G	Att	Att/G
STRINGER, Andre	24	152	6.3
TURNER, Ralston	19	114	6.0
DERENBECKER, Matt	24	84	3.5
DOTSON, Aaron	24	43	1.8
GREEN, Garrett	24	18	0.8

3-Point FG Made	G	Made	Made/G
STRINGER, Andre	24	48	2.0
TURNER, Ralston	19	38	2.0
DERENBECKER, Matt	24	27	1.1
DOTSON, Aaron	24	15	0.6
GREEN, Garrett	24	5	0.2

Free Throw Percent	FG	Att	Pct
LUDWIG, Eddie	39	49	.796
STRINGER, Andre	84	111	.757
DERENBECKER, Matt	18	24	.750
DOTSON, Aaron	61	83	.735
COURTNEY, Jalen	4	6	.667
TURNER, Ralston	40	60	.667
WHITE, Malcolm	45	78	.577
BASS, Chris	9	18	.500
POPULIST, Daron	1	2	.500
WARREN, Storm	11	23	.478
GREEN, Garrett	26	58	.448

Free Throw Attempts	G	Att	Att/G
STRINGER, Andre	24	111	4.6
DOTSON, Aaron	24	83	3.5
WHITE, Malcolm	24	78	3.3
TURNER, Ralston	19	60	3.2
GREEN, Garrett	24	58	2.4

Free Throws Made	G	Made	Made/G
STRINGER, Andre	24	84	3.5
DOTSON, Aaron	24	61	2.5
WHITE, Malcolm	24	45	1.9
TURNER, Ralston	19	40	2.1
LUDWIG, Eddie	24	39	1.6

THE STAT CREW SYSTEM
LSU Category Leaders (as of Feb 09, 2011)
All games

Rebounds	G	Reb	Reb/G
WHITE, Malcolm	24	136	5.7
GREEN, Garrett	24	129	5.4
WARREN, Storm	21	119	5.7
LUDWIG, Eddie	24	77	3.2
DOTSON, Aaron	24	74	3.1

Rebound Average	G	Reb	Avg/G
WHITE, Malcolm	24	136	5.7
WARREN, Storm	21	119	5.7
GREEN, Garrett	24	129	5.4
LUDWIG, Eddie	24	77	3.2
DOTSON, Aaron	24	74	3.1

Offensive Rebounds	G	No.	Avg/G
WHITE, Malcolm	24	53	2.2
WARREN, Storm	21	45	2.1
GREEN, Garrett	24	44	1.8
LUDWIG, Eddie	24	28	1.2
DOTSON, Aaron	24	24	1.0

Defensive Rebounds	G	No.	Avg/G
GREEN, Garrett	24	85	3.5
WHITE, Malcolm	24	83	3.5
WARREN, Storm	21	74	3.5
DOTSON, Aaron	24	50	2.1
LUDWIG, Eddie	24	49	2.0

Fouls	G	No.	Per/G
WHITE, Malcolm	24	72	3.0
DOTSON, Aaron	24	67	2.8
GREEN, Garrett	24	57	2.4
WARREN, Storm	21	50	2.4
STRINGER, Andre	24	50	2.1

Foulouts	G	No.
WHITE, Malcolm	24	4
TURNER, Ralston	19	2
GREEN, Garrett	24	2
WARREN, Storm	21	2
DOTSON, Aaron	24	2
LUDWIG, Eddie	24	2

Assists	G	No.	Ast/G
STRINGER, Andre	24	70	2.9
BASS, Chris	24	60	2.5
DOTSON, Aaron	24	42	1.8
DERENBECKER, Matt	24	28	1.2
TURNER, Ralston	19	27	1.4

Steals	G	No.	Stl/G
STRINGER, Andre	24	27	1.1
WARREN, Storm	21	25	1.2
DERENBECKER, Matt	24	16	0.7
GREEN, Garrett	24	16	0.7
LUDWIG, Eddie	24	15	0.6

Blocked Shots	G	No.	Blk/G
WHITE, Malcolm	24	33	1.4
WARREN, Storm	21	27	1.3
GREEN, Garrett	24	12	0.5
DOTSON, Aaron	24	7	0.3
STRINGER, Andre	24	4	0.2
TURNER, Ralston	19	4	0.2

Minutes	G	No.	Min/G
STRINGER, Andre	24	737	30.7
DOTSON, Aaron	24	635	26.5
WHITE, Malcolm	24	578	24.1
TURNER, Ralston	19	563	29.6
DERENBECKER, Matt	24	509	21.2

Turnovers	G	No.	TO/G
STRINGER, Andre	24	59	2.5
WHITE, Malcolm	24	47	2.0
DOTSON, Aaron	24	46	1.9
TURNER, Ralston	19	40	2.1
BASS, Chris	24	36	1.5

THE STAT CREW SYSTEM
LSU Team Game-by-Game (as of Feb 09, 2011)
All games

TEAM STATISTICS

				Total		3-Pointers		Free throws		Rebounds										
Opponent	Date	Score		fg-fga	pct	3fg-fga	pct	ft-fta	pct	off	def	tot	avg	pf	a	t/o	blk	stl	pts	avg
NORTHWESTERN STATE	11/12/10	87-78	W	24-40	.600	7-15	.467	32-46	.696	9	24	33	33.0	30	13	25	4	13	87	87.0
NICHOLLS STATE	11/16/10	53-62	L	16-43	.372	6-18	.333	15-21	.714	7	30	37	35.0	22	8	18	4	3	53	70.0
TENNESSEE-MARTIN	11/18/10	79-56	W	27-62	.435	3-15	.200	22-29	.759	22	30	52	40.7	20	11	15	5	7	79	73.0
vs Memphis	11/21/10	61-70	L	18-52	.346	5-15	.333	20-29	.690	9	26	35	39.2	27	13	13	4	7	61	70.0
CENTENARY	11/24/10	78-36	W	29-61	.475	10-24	.417	10-17	.588	17	26	43	40.0	12	17	9	4	7	78	71.6
at South Alabama	11/28/10	80-65	W	25-47	.532	12-17	.706	18-28	.643	9	29	38	39.7	24	14	14	3	5	80	73.0
HOUSTON	11/30/10	73-57	W	26-52	.500	5-14	.357	16-21	.762	14	21	35	39.0	16	14	17	5	10	73	73.0
CENTRAL MICHIGAN	12/11/10	59-55	W	20-42	.476	3-7	.429	16-22	.727	7	23	30	37.9	17	12	17	4	8	59	71.2
COASTAL CAROLINA	12/13/10	69-78	Lot	26-64	.406	7-22	.318	10-17	.588	14	21	35	37.6	23	13	16	4	5	69	71.0
MCNEESE STATE	12/16/10	78-66	Wot	25-57	.439	6-20	.300	22-31	.710	14	26	40	37.8	16	16	13	7	3	78	71.7
vs Wichita State	12/18/10	69-70	L	19-56	.339	8-21	.381	23-31	.742	14	22	36	37.6	22	6	11	2	6	69	71.5
NORTH TEXAS	12/22/10	55-75	L	23-63	.365	3-13	.231	6-12	.500	14	18	32	37.2	19	9	12	4	4	55	70.1
SOUTHERN	12/27/10	62-41	W	23-62	.371	7-21	.333	9-14	.643	13	32	45	37.8	13	16	11	6	8	62	69.5
at Rice	12/29/10	68-74	L	22-62	.355	12-28	.429	12-24	.500	15	16	31	37.3	37	14	11	0	9	68	69.4
at Virginia	01/02/11	50-64	L	18-51	.353	3-13	.231	11-17	.647	12	20	32	36.9	15	7	12	3	3	50	68.1
at Auburn	01/08/11	62-55	W	24-56	.429	5-19	.263	9-16	.563	16	25	41	37.2	13	14	18	4	9	62	67.7
ARKANSAS	01/12/11	56-53	W	19-48	.396	1-13	.077	17-31	.548	12	34	46	37.7	14	14	14	3	6	56	67.0
at Kentucky	1/15/11	44-82	L	17-65	.262	3-24	.125	7-12	.583	17	25	42	37.9	17	8	15	5	3	44	65.7
OLE MISS	01/22/11	51-78	L	15-46	.326	6-17	.353	15-19	.789	7	12	19	36.9	17	10	16	3	7	51	64.9
at Tennessee	01/26/11	53-75	L	18-53	.340	5-23	.217	12-17	.706	12	19	31	36.7	11	10	12	2	2	53	64.3
at Alabama	01/29/11	46-70	L	17-45	.378	4-15	.267	8-15	.533	8	16	24	36.0	20	7	18	6	3	46	63.5
SOUTH CAROLINA	02/02/11	56-64	L	18-51	.353	5-18	.278	15-22	.682	14	19	33	35.9	18	5	14	1	5	56	63.1
MISSISSIPPI STATE	02/05/11	57-58	L	22-59	.373	6-24	.250	7-9	.778	8	31	39	36.0	19	9	13	5	7	57	62.9
at Ole Miss	02/09/11	60-66	L	23-51	.451	8-21	.381	6-12	.500	4	26	30	35.8	22	14	16	5	5	60	62.8
LSU		1506		514-1288	.399	140-437	.320	338-512	.660	288	571	859	35.8	464	274	350	93	145	1506	62.8
Opponents		1548		533-1329	.401	131-410	.320	351-506	.694	304	569	873	36.4	460	211	316	101	181	1548	64.5

Games played: 24
Points/game: 62.8
FG Pct: 39.9
3FG Pct: 32.0
FT Pct: 66.0

Rebounds/game: 35.8
Assists/game: 11.4
Turnovers/game: 14.6
Assist/turnover ratio: 0.8
Steals/game: 6.0
Blocks/game: 3.9

THE STAT CREW SYSTEM
LSU Opponent Game-by-Game (as of Feb 09, 2011)
All games

OPPONENT STATISTICS

				Total		3-Pointers		Free throws		Rebounds										
Opponent	Date	Score		fg-fga	pct	3fg-fga	pct	ft-fta	pct	off	def	tot	avg	pf	a	t/o	blk	stl	pts	avg
NORTHWESTERN STATE	11/12/10	87-78	W	29-70	.414	7-26	.269	13-27	.481	24	12	36	36.0	32	8	17	3	14	78	78.0
NICHOLLS STATE	11/16/10	53-62	L	19-53	.358	6-19	.316	18-27	.667	10	23	33	34.5	19	7	8	2	12	62	70.0
TENNESSEE-MARTIN	11/18/10	79-56	W	19-60	.317	4-18	.222	14-22	.636	16	16	32	33.7	23	4	14	2	8	56	65.3
vs Memphis	11/21/10	61-70	L	23-49	.469	7-19	.368	17-28	.607	6	27	33	33.5	27	9	16	5	7	70	66.5
CENTENARY	11/24/10	78-36	W	13-46	.283	4-15	.267	6-10	.600	7	19	26	32.0	16	7	15	4	5	36	60.4
at South Alabama	11/28/10	80-65	W	18-54	.333	6-16	.375	23-31	.742	12	17	29	31.5	24	10	9	7	4	65	61.2
HOUSTON	11/30/10	73-57	W	23-58	.397	6-16	.375	5-12	.417	18	14	32	31.6	20	6	19	3	6	57	60.6
CENTRAL MICHIGAN	12/11/10	59-55	W	17-48	.354	3-10	.300	18-23	.783	11	18	29	31.3	18	2	16	2	9	55	59.9
COASTAL CAROLINA	12/13/10	69-78	Lot	27-60	.450	5-14	.357	19-26	.731	16	29	45	32.8	18	7	16	5	8	78	61.9
MCNEESE STATE	12/16/10	78-66	Wot	25-65	.385	6-23	.261	10-15	.667	16	23	39	33.4	20	9	12	6	11	66	62.3
vs Wichita State	12/18/10	69-70	L	21-52	.404	5-17	.294	23-30	.767	15	26	41	34.1	24	4	15	3	4	70	63.0
NORTH TEXAS	12/22/10	55-75	L	29-56	.518	3-9	.333	14-15	.933	10	31	41	34.7	14	7	13	3	8	75	64.0
SOUTHERN	12/27/10	62-41	W	17-56	.304	1-10	.100	6-11	.545	10	29	39	35.0	14	2	15	4	8	41	62.2
at Rice	12/29/10	68-74	L	20-38	.526	2-10	.200	32-47	.681	8	31	39	35.3	20	10	14	3	5	74	63.1
at Virginia	01/02/11	50-64	L	21-52	.404	6-19	.316	16-21	.762	13	23	36	35.3	15	10	11	6	6	64	63.1
at Auburn	01/08/11	62-55	W	19-61	.311	8-24	.333	9-15	.600	17	18	35	35.3	20	13	14	4	10	55	62.6
ARKANSAS	01/12/11	56-53	W	19-57	.333	2-20	.100	13-16	.813	6	26	32	35.1	25	9	10	3	7	53	62.1
at Kentucky	1/15/11	44-82	L	29-70	.414	10-20	.500	14-18	.778	16	34	50	35.9	13	13	7	6	10	82	63.2
OLE MISS	01/22/11	51-78	L	28-45	.622	10-17	.588	12-16	.750	7	26	33	35.8	20	16	18	8	6	78	63.9
at Tennessee	01/26/11	53-75	L	29-62	.468	10-26	.385	7-10	.700	14	25	39	36.0	14	20	7	7	9	75	64.5
at Alabama	01/29/11	46-70	L	25-60	.417	2-12	.167	18-22	.818	20	23	43	36.3	18	12	12	5	9	70	64.8
SOUTH CAROLINA	02/02/11	56-64	L	22-50	.440	6-16	.375	14-17	.824	11	23	34	36.2	21	7	13	6	4	64	64.7
MISSISSIPPI STATE	02/05/11	57-58	L	20-53	.377	7-18	.389	11-17	.647	8	30	38	36.3	13	10	13	3	5	58	64.4
at Ole Miss	02/09/11	60-66	L	21-54	.389	5-16	.313	19-30	.633	13	26	39	36.4	12	9	12	1	6	66	64.5
Opponents		1548		533-1329	.401	131-410	.320	351-506	.694	304	569	873	36.4	460	211	316	101	181	1548	64.5
LSU		1506		514-1288	.399	140-437	.320	338-512	.660	288	571	859	35.8	464	274	350	93	145	1506	62.8

Games played: 24
Points/game: 64.5
FG Pct: 40.1
3FG Pct: 32.0
FT Pct: 69.4

Rebounds/game: 36.4
Assists/game: 8.8
Turnovers/game: 13.2
Assist/turnover ratio: 0.7
Steals/game: 7.5
Blocks/game: 4.2

THE STAT CREW SYSTEM
LSU Points-Rebounds-Assists (as of Feb 09, 2011)
All games

Opponent	Date	Score		03 GREEN,GARR	04 BASS,CHRIS	05 WHITE,MALC	10 STRINGER,A	13 LUDWIG,EDD	14 COURTNEY,J	21 DERENBECKE
NORTHWESTERN STATE	11/12/10	87-78	W	2-6-0	4-2-2	12-4-0	21-3-5	4-3-0	2-0-0	0-0-0
NICHOLLS STATE	11/16/10	53-62	L	0-4-1	0-2-0	2-2-0	14-2-3	4-2-0	DNP	14-6-0
TENNESSEE-MARTIN	11/18/10	79-56	W	3-3-0	4-3-5	12-15-2	15-2-1	5-1-0	1-1-0	2-2-0
vs Memphis	11/21/10	61-70	L	8-4-0	0-2-4	5-4-0	13-2-2	8-8-1	2-0-0	0-1-1
CENTENARY	11/24/10	78-36	W	8-9-0	3-5-1	14-7-0	16-0-4	6-5-4	2-3-0	6-0-1
at South Alabama	11/28/10	80-65	W	0-5-0	1-2-0	4-4-0	21-4-3	4-4-4	0-0-0	9-4-2
HOUSTON	11/30/10	73-57	W	4-5-0	2-1-4	9-2-0	13-3-3	5-3-0	DNP	5-0-0
CENTRAL MICHIGAN	12/11/10	59-55	W	2-3-0	6-4-4	12-4-0	8-1-0	3-2-0	DNP	0-0-1
COASTAL CAROLINA	12/13/10	69-78	L	9-4-0	4-0-1	5-3-0	16-2-5	0-1-0	0-0-0	3-1-3
MCNEESE STATE	12/16/10	78-66	W	3-3-1	0-3-2	13-9-0	15-6-5	0-0-0	DNP	0-1-1
vs Wichita State	12/18/10	69-70	L	15-13-0	2-0-2	3-1-0	18-2-1	2-3-0	0-0-0	4-1-1
NORTH TEXAS	12/22/10	55-75	L	10-5-1	0-2-4	12-7-0	7-1-0	1-1-0	3-1-0	3-0-2
SOUTHERN	12/27/10	62-41	W	3-4-0	0-2-2	16-11-0	6-5-4	2-4-0	1-1-0	8-2-3
at Rice	12/29/10	68-74	L	4-3-0	3-1-8	2-4-1	19-0-4	0-4-0	0-0-0	17-3-0
at Virginia	01/02/11	50-64	L	12-5-0	2-3-2	11-6-1	6-2-1	1-4-1	0-0-0	0-0-0
at Auburn	01/08/11	62-55	W	18-5-1	3-3-4	7-5-1	9-2-3	6-4-2	DNP	15-8-3
ARKANSAS	01/12/11	56-53	W	10-10-1	2-2-2	13-7-1	11-4-7	3-1-0	DNP	12-6-2
at Kentucky	1/15/11	44-82	L	13-9-0	0-5-4	0-3-0	6-4-1	7-4-0	0-2-0	4-2-3
OLE MISS	01/22/11	51-78	L	5-1-0	0-1-2	6-4-0	11-1-2	1-0-2	3-0-0	14-5-1
at Tennessee	01/26/11	53-75	L	6-3-0	0-4-2	9-10-0	6-2-3	12-4-0	2-0-0	13-2-2
at Alabama	01/29/11	46-70	L	6-5-1	0-0-2	6-0-0	13-1-2	4-7-2	0-0-0	10-2-0
SOUTH CAROLINA	02/02/11	56-64	L	12-9-0	0-2-0	10-4-0	19-4-2	2-6-0	DNP	3-2-1
MISSISSIPPI STATE	02/05/11	57-58	L	8-8-1	4-2-1	6-9-0	15-3-4	5-2-2	DNP	0-1-0
at Ole Miss	02/09/11	60-66	L	0-3-1	0-0-2	8-11-0	2-3-5	4-4-1	DNP	19-2-1

Opponent	Date	Score		22 TURNER,RAL	24 WARREN,STO	25 POPULIST,D	45 DOTSON,AAR
NORTHWESTERN STATE	11/12/10	87-78	W	21-5-2	4-4-2	0-0-2	17-3-0
NICHOLLS STATE	11/16/10	53-62	L	6-2-2	8-14-1	0-0-0	5-2-1
TENNESSEE-MARTIN	11/18/10	79-56	W	10-1-0	12-11-0	2-2-1	13-6-2
vs Memphis	11/21/10	61-70	L	11-2-1	2-3-0	DNP	12-4-4
CENTENARY	11/24/10	78-36	W	8-3-1	1-6-1	6-2-1	8-1-4
at South Alabama	11/28/10	80-65	W	17-1-0	9-3-0	0-1-1	15-3-4
HOUSTON	11/30/10	73-57	W	15-3-5	12-11-0	DNP	8-3-2
CENTRAL MICHIGAN	12/11/10	59-55	W	9-7-4	8-4-0	0-0-1	9-0-2
COASTAL CAROLINA	12/13/10	69-78	L	15-6-1	8-5-0	DNP	9-5-3
MCNEESE STATE	12/16/10	78-66	W	23-2-3	17-6-1	DNP	7-3-3
vs Wichita State	12/18/10	69-70	L	21-2-0	2-4-0	DNP	2-2-2
NORTH TEXAS	12/22/10	55-75	L	9-4-1	10-9-0	DNP	0-1-1
SOUTHERN	12/27/10	62-41	W	15-2-1	5-6-3	0-0-0	6-4-3
at Rice	12/29/10	68-74	L	14-2-1	7-9-0	0-0-0	2-1-0
at Virginia	01/02/11	50-64	L	11-5-1	DNP	0-0-0	7-4-1
at Auburn	01/08/11	62-55	W	DNP	2-6-0	DNP	2-4-0
ARKANSAS	01/12/11	56-53	W	DNP	2-5-0	DNP	3-8-1
at Kentucky	1/15/11	44-82	L	DNP	4-1-0	DNP	10-4-0
OLE MISS	01/22/11	51-78	L	DNP	6-3-0	0-0-0	5-2-3
at Tennessee	01/26/11	53-75	L	DNP	DNP	0-1-0	5-3-3
at Alabama	01/29/11	46-70	L	4-2-0	DNP	0-0-0	3-4-0
SOUTH CAROLINA	02/02/11	56-64	L	2-0-0	0-1-0	DNP	8-3-2
MISSISSIPPI STATE	02/05/11	57-58	L	7-1-1	2-7-0	0-0-0	10-4-0
at Ole Miss	02/09/11	60-66	L	16-3-3	10-1-0	1-1-0	0-0-1

THE STAT CREW SYSTEM
LSU Team High/Low Analysis (as of Feb 09, 2011)
All games

LSU - TEAM GAME HIGHS

POINTS	87		NORTHWESTERN STATE (11/12/10)
	80		at South Alabama (11/28/10)
	79		TENNESSEE-MARTIN (11/18/10)
	78		MCNEESE STATE (12/16/10)
	78		CENTENARY (11/24/10)
FIELD GOALS MADE	29		CENTENARY (11/24/10)
	27		TENNESSEE-MARTIN (11/18/10)
	26		COASTAL CAROLINA (12/13/10)
	26		HOUSTON (11/30/10)
FIELD GOAL ATTEMPTS	65		at Kentucky (1/15/11)
	64		COASTAL CAROLINA (12/13/10)
	63		NORTH TEXAS (12/22/10)
FIELD GOAL PERCENTAGE	.600	(24-40)	NORTHWESTERN STATE (11/12/10)
	.532	(25-47)	at South Alabama (11/28/10)
	.500	(26-52)	HOUSTON (11/30/10)
3 PT FIELD GOALS MADE	12		at Rice (12/29/10)
	12		at South Alabama (11/28/10)
	10		CENTENARY (11/24/10)
3 PT FG ATTEMPTS	28		at Rice (12/29/10)
	24		MISSISSIPPI STATE (02/05/11)
	24		at Kentucky (1/15/11)
	24		CENTENARY (11/24/10)
3 PT FG PERCENTAGE	.706	(12-17)	at South Alabama (11/28/10)
	.467	(7-15)	NORTHWESTERN STATE (11/12/10)
	.429	(12-28)	at Rice (12/29/10)
	.429	(3-7)	CENTRAL MICHIGAN (12/11/10)
FREE THROWS MADE	32		NORTHWESTERN STATE (11/12/10)
	23		vs Wichita State (12/18/10)
	22		MCNEESE STATE (12/16/10)
	22		TENNESSEE-MARTIN (11/18/10)
FREE THROW ATTEMPTS	46		NORTHWESTERN STATE (11/12/10)
	31		ARKANSAS (01/12/11)
	31		vs Wichita State (12/18/10)
	31		MCNEESE STATE (12/16/10)
FREE THROW PERCENTAGE	.789	(15-19)	OLE MISS (01/22/11)
	.778	(7-9)	MISSISSIPPI STATE (02/05/11)
	.762	(16-21)	HOUSTON (11/30/10)
REBOUNDS	52		TENNESSEE-MARTIN (11/18/10)
	46		ARKANSAS (01/12/11)
	45		SOUTHERN (12/27/10)
ASSISTS	17		CENTENARY (11/24/10)
	16		SOUTHERN (12/27/10)
	16		MCNEESE STATE (12/16/10)
STEALS	13		NORTHWESTERN STATE (11/12/10)
	10		HOUSTON (11/30/10)
	9		at Auburn (01/08/11)
	9		at Rice (12/29/10)
BLOCKED SHOTS	7		MCNEESE STATE (12/16/10)
	6		at Alabama (01/29/11)
	6		SOUTHERN (12/27/10)
TURNOVERS	25		NORTHWESTERN STATE (11/12/10)
	18		at Alabama (01/29/11)
	18		at Auburn (01/08/11)
	18		NICHOLLS STATE (11/16/10)
FOULS	37		at Rice (12/29/10)
	30		NORTHWESTERN STATE (11/12/10)
	27		vs Memphis (11/21/10)

THE STAT CREW SYSTEM
LSU High/Low Analysis (as of Feb 09, 2011)
All games

Opponent - GAME HIGHS

POINTS	82		at Kentucky (1/15/11)
	78		OLE MISS (01/22/11)
	78		COASTAL CAROLINA (12/13/10)
	78		NORTHWESTERN STATE (11/12/10)
	75		at Tennessee (01/26/11)
	75		NORTH TEXAS (12/22/10)
FIELD GOALS MADE	29		at Tennessee (01/26/11)
	29		at Kentucky (1/15/11)
	29		NORTH TEXAS (12/22/10)
	29		NORTHWESTERN STATE (11/12/10)
FIELD GOAL ATTEMPTS	70		at Kentucky (1/15/11)
	70		NORTHWESTERN STATE (11/12/10)
	65		MCNEESE STATE (12/16/10)
FIELD GOAL PERCENTAGE	.622	(28-45)	OLE MISS (01/22/11)
	.526	(20-38)	at Rice (12/29/10)
	.518	(29-56)	NORTH TEXAS (12/22/10)
3 PT FIELD GOALS MADE	10		at Tennessee (01/26/11)
	10		OLE MISS (01/22/11)
	10		at Kentucky (1/15/11)
3 PT FG ATTEMPTS	26		at Tennessee (01/26/11)
	26		NORTHWESTERN STATE (11/12/10)
	24		at Auburn (01/08/11)
3 PT FG PERCENTAGE	.588	(10-17)	OLE MISS (01/22/11)
	.500	(10-20)	at Kentucky (1/15/11)
	.389	(7-18)	MISSISSIPPI STATE (02/05/11)
FREE THROWS MADE	32		at Rice (12/29/10)
	23		vs Wichita State (12/18/10)
	23		at South Alabama (11/28/10)
FREE THROW ATTEMPTS	47		at Rice (12/29/10)
	31		at South Alabama (11/28/10)
	30		at Ole Miss (02/09/11)
	30		vs Wichita State (12/18/10)
FREE THROW PERCENTAGE	.933	(14-15)	NORTH TEXAS (12/22/10)
	.824	(14-17)	SOUTH CAROLINA (02/02/11)
	.818	(18-22)	at Alabama (01/29/11)
REBOUNDS	50		at Kentucky (1/15/11)
	45		COASTAL CAROLINA (12/13/10)
	43		at Alabama (01/29/11)
ASSISTS	20		at Tennessee (01/26/11)
	16		OLE MISS (01/22/11)
	13		at Kentucky (1/15/11)
	13		at Auburn (01/08/11)
STEALS	14		NORTHWESTERN STATE (11/12/10)
	12		NICHOLLS STATE (11/16/10)
	11		MCNEESE STATE (12/16/10)
BLOCKED SHOTS	8		OLE MISS (01/22/11)
	7		at Tennessee (01/26/11)
	7		at South Alabama (11/28/10)
TURNOVERS	19		HOUSTON (11/30/10)
	18		OLE MISS (01/22/11)
	17		NORTHWESTERN STATE (11/12/10)
FOULS	32		NORTHWESTERN STATE (11/12/10)
	27		vs Memphis (11/21/10)
	25		ARKANSAS (01/12/11)

THE STAT CREW SYSTEM
LSU High/Low Analysis (as of Feb 09, 2011)
All games

LSU - GAME LOWS

POINTS	44		at Kentucky (1/15/11)
	46		at Alabama (01/29/11)
	50		at Virginia (01/02/11)
	51		OLE MISS (01/22/11)
	53		NICHOLLS STATE (11/16/10)
	53		at Tennessee (01/26/11)
FIELD GOALS MADE	15		OLE MISS (01/22/11)
	16		NICHOLLS STATE (11/16/10)
	17		at Kentucky (1/15/11)
	17		at Alabama (01/29/11)
FIELD GOAL ATTEMPTS	40		NORTHWESTERN STATE (11/12/10)
	42		CENTRAL MICHIGAN (12/11/10)
	43		NICHOLLS STATE (11/16/10)
FIELD GOAL PERCENTAGE	.262	(17-65)	at Kentucky (1/15/11)
	.326	(15-46)	OLE MISS (01/22/11)
	.339	(19-56)	vs Wichita State (12/18/10)
3 PT FIELD GOALS MADE	1		ARKANSAS (01/12/11)
	3		TENNESSEE-MARTIN (11/18/10)
	3		CENTRAL MICHIGAN (12/11/10)
	3		NORTH TEXAS (12/22/10)
	3		at Virginia (01/02/11)
	3		at Kentucky (1/15/11)
3 PT FG ATTEMPTS	7		CENTRAL MICHIGAN (12/11/10)
	13		NORTH TEXAS (12/22/10)
	13		at Virginia (01/02/11)
	13		ARKANSAS (01/12/11)
3 PT FG PERCENTAGE	.077	(1-13)	ARKANSAS (01/12/11)
	.125	(3-24)	at Kentucky (1/15/11)
	.200	(3-15)	TENNESSEE-MARTIN (11/18/10)
FREE THROWS MADE	6		NORTH TEXAS (12/22/10)
	6		at Ole Miss (02/09/11)
	7		at Kentucky (1/15/11)
	7		MISSISSIPPI STATE (02/05/11)
FREE THROW ATTEMPTS	9		MISSISSIPPI STATE (02/05/11)
	12		NORTH TEXAS (12/22/10)
	12		at Kentucky (1/15/11)
	12		at Ole Miss (02/09/11)
FREE THROW PERCENTAGE	.500	(6-12)	NORTH TEXAS (12/22/10)
	.500	(6-12)	at Ole Miss (02/09/11)
	.500	(12-24)	at Rice (12/29/10)
REBOUNDS	19		OLE MISS (01/22/11)
	24		at Alabama (01/29/11)
	30		CENTRAL MICHIGAN (12/11/10)
	30		at Ole Miss (02/09/11)
ASSISTS	5		SOUTH CAROLINA (02/02/11)
	6		vs Wichita State (12/18/10)
	7		at Virginia (01/02/11)
	7		at Alabama (01/29/11)
STEALS	2		at Tennessee (01/26/11)
	3		NICHOLLS STATE (11/16/10)
	3		MCNEESE STATE (12/16/10)
	3		at Virginia (01/02/11)
	3		at Kentucky (1/15/11)
	3		at Alabama (01/29/11)
BLOCKED SHOTS	0		at Rice (12/29/10)
	1		SOUTH CAROLINA (02/02/11)

THE STAT CREW SYSTEM
LSU High/Low Analysis (as of Feb 09, 2011)
All games

Opponent - GAME LOWS

POINTS	36		CENTENARY (11/24/10)
	41		SOUTHERN (12/27/10)
	53		ARKANSAS (01/12/11)
	55		CENTRAL MICHIGAN (12/11/10)
	55		at Auburn (01/08/11)
FIELD GOALS MADE	13		CENTENARY (11/24/10)
	17		CENTRAL MICHIGAN (12/11/10)
	17		SOUTHERN (12/27/10)
FIELD GOAL ATTEMPTS	38		at Rice (12/29/10)
	45		OLE MISS (01/22/11)
	46		CENTENARY (11/24/10)
FIELD GOAL PERCENTAGE	.283	(13-46)	CENTENARY (11/24/10)
	.304	(17-56)	SOUTHERN (12/27/10)
	.311	(19-61)	at Auburn (01/08/11)
3 PT FIELD GOALS MADE	1		SOUTHERN (12/27/10)
	2		at Rice (12/29/10)
	2		ARKANSAS (01/12/11)
	2		at Alabama (01/29/11)
3 PT FG ATTEMPTS	9		NORTH TEXAS (12/22/10)
	10		CENTRAL MICHIGAN (12/11/10)
	10		SOUTHERN (12/27/10)
	10		at Rice (12/29/10)
3 PT FG PERCENTAGE	.100	(1-10)	SOUTHERN (12/27/10)
	.100	(2-20)	ARKANSAS (01/12/11)
	.167	(2-12)	at Alabama (01/29/11)
FREE THROWS MADE	5		HOUSTON (11/30/10)
	6		CENTENARY (11/24/10)
	6		SOUTHERN (12/27/10)
FREE THROW ATTEMPTS	10		CENTENARY (11/24/10)
	10		at Tennessee (01/26/11)
	11		SOUTHERN (12/27/10)
FREE THROW PERCENTAGE	.417	(5-12)	HOUSTON (11/30/10)
	.481	(13-27)	NORTHWESTERN STATE (11/12/10)
	.545	(6-11)	SOUTHERN (12/27/10)
REBOUNDS	26		CENTENARY (11/24/10)
	29		at South Alabama (11/28/10)
	29		CENTRAL MICHIGAN (12/11/10)
ASSISTS	2		CENTRAL MICHIGAN (12/11/10)
	2		SOUTHERN (12/27/10)
	4		TENNESSEE-MARTIN (11/18/10)
	4		vs Wichita State (12/18/10)
STEALS	4		at South Alabama (11/28/10)
	4		vs Wichita State (12/18/10)
	4		SOUTH CAROLINA (02/02/11)
BLOCKED SHOTS	1		at Ole Miss (02/09/11)
	2		NICHOLLS STATE (11/16/10)
	2		TENNESSEE-MARTIN (11/18/10)
	2		CENTRAL MICHIGAN (12/11/10)
TURNOVERS	7		at Kentucky (1/15/11)
	7		at Tennessee (01/26/11)
	8		NICHOLLS STATE (11/16/10)
FOULS	12		at Ole Miss (02/09/11)
	13		at Kentucky (1/15/11)
	13		MISSISSIPPI STATE (02/05/11)

THE STAT CREW SYSTEM
LSU Player High/Low Analysis (as of Feb 09, 2011)
All games

LSU - INDIVIDUAL GAME HIGHS

Points	23		TURNER, Ralston vs McNeese State (12/16/10)
	21		TURNER, Ralston vs Wichita State (12/18/10)
	21		STRINGER, Andre at South Alabama (11/28/10)
	21		STRINGER, Andre vs Northwestern State (11/12/10)
	21		TURNER, Ralston vs Northwestern State (11/12/10)
Field Goals Made	9		GREEN, Garrett at Auburn (01/08/11)
	8		WARREN, Storm vs McNeese State (12/16/10)
	7		WHITE, Malcolm vs Southern (12/27/10)
	7		STRINGER, Andre at South Alabama (11/28/10)
	6		TURNER, Ralston at Ole Miss (02/09/11)
	6		DERENBECKER, Matt at Ole Miss (02/09/11)
	6		STRINGER, Andre vs Mississippi State (02/05/11)
	6		WHITE, Malcolm vs Arkansas (01/12/11)
	6		DERENBECKER, Matt at Auburn (01/08/11)
	6		GREEN, Garrett at Virginia (01/02/11)
	6		TURNER, Ralston vs Southern (12/27/10)
	6		TURNER, Ralston vs Wichita State (12/18/10)
	6		TURNER, Ralston vs McNeese State (12/16/10)
	6		STRINGER, Andre vs Coastal Carolina (12/13/10)
	6		TURNER, Ralston vs Houston (11/30/10)
	6		WARREN, Storm vs Houston (11/30/10)
	6		WHITE, Malcolm vs Centenary (11/24/10)
	6		WARREN, Storm vs Tennessee-Martin (11/18/10)
	6		TURNER, Ralston vs Northwestern State (11/12/10)
Field Goal Att.	18		TURNER, Ralston at Rice (12/29/10)
	16		STRINGER, Andre at Kentucky (1/15/11)
	16		GREEN, Garrett at Kentucky (1/15/11)
	16		TURNER, Ralston vs North Texas (12/22/10)
	16		TURNER, Ralston vs Coastal Carolina (12/13/10)
FG Pct (min 5 made)	1.000	(5-5)	DOTSON, Aaron vs Northwestern State (11/12/10)
	.857	(6-7)	WHITE, Malcolm vs Centenary (11/24/10)
	.818	(9-11)	GREEN, Garrett at Auburn (01/08/11)
	.714	(5-7)	TURNER, Ralston at South Alabama (11/28/10)
	.714	(5-7)	STRINGER, Andre vs Centenary (11/24/10)
3-Point FG Made	5		DERENBECKER, Matt at Ole Miss (02/09/11)
	5		TURNER, Ralston vs Wichita State (12/18/10)
	4		TURNER, Ralston at Rice (12/29/10)
	4		STRINGER, Andre at Rice (12/29/10)
	4		STRINGER, Andre vs Coastal Carolina (12/13/10)
	4		DOTSON, Aaron at South Alabama (11/28/10)
	4		STRINGER, Andre at South Alabama (11/28/10)
	4		STRINGER, Andre vs Centenary (11/24/10)
	4		STRINGER, Andre vs Northwestern State (11/12/10)
3-Point FG Att.	12		TURNER, Ralston at Rice (12/29/10)
	11		STRINGER, Andre at Auburn (01/08/11)
	10		STRINGER, Andre vs Mississippi State (02/05/11)
	10		STRINGER, Andre at Kentucky (1/15/11)
	10		TURNER, Ralston vs McNeese State (12/16/10)
3-Pt FG Pct (min 3 made)	.800	(4-5)	DOTSON, Aaron at South Alabama (11/28/10)
	.750	(3-4)	TURNER, Ralston vs Central Michigan (12/11/10)
	.714	(5-7)	DERENBECKER, Matt at Ole Miss (02/09/11)
	.667	(4-6)	STRINGER, Andre at South Alabama (11/28/10)
	.667	(4-6)	STRINGER, Andre vs Centenary (11/24/10)

Free Throws Made	11		STRINGER, Andre vs Houston (11/30/10)
	8		GREEN, Garrett vs South Carolina (02/02/11)
	8		GREEN, Garrett vs Wichita State (12/18/10)
	8		TURNER, Ralston vs McNeese State (12/16/10)
	8		STRINGER, Andre vs Memphis (11/21/10)
	8		STRINGER, Andre vs Tennessee-Martin (11/18/10)
Free Throw Att.	12		GREEN, Garrett vs Wichita State (12/18/10)
	12		STRINGER, Andre vs Houston (11/30/10)
	11		GREEN, Garrett vs South Carolina (02/02/11)
	11		STRINGER, Andre vs Memphis (11/21/10)
	11		WHITE, Malcolm vs Northwestern State (11/12/10)
FT Pct (min 5 made)	1.000	(6-6)	STRINGER, Andre vs Central Michigan (12/11/10)
	1.000	(5-5)	WHITE, Malcolm at Virginia (01/02/11)
	1.000	(5-5)	DOTSON, Aaron vs McNeese State (12/16/10)
	.917	(11-12)	STRINGER, Andre vs Houston (11/30/10)
	.889	(8-9)	STRINGER, Andre vs Tennessee-Martin (11/18/10)
Rebounds	15		WHITE, Malcolm vs Tennessee-Martin (11/18/10)
	14		WARREN, Storm vs Nicholls State (11/16/10)
	13		GREEN, Garrett vs Wichita State (12/18/10)
	11		WHITE, Malcolm at Ole Miss (02/09/11)
	11		WHITE, Malcolm vs Southern (12/27/10)
	11		WARREN, Storm vs Houston (11/30/10)
	11		WARREN, Storm vs Tennessee-Martin (11/18/10)
Assists	8		BASS, Chris at Rice (12/29/10)
	7		STRINGER, Andre vs Arkansas (01/12/11)
	5		STRINGER, Andre at Ole Miss (02/09/11)
	5		STRINGER, Andre vs McNeese State (12/16/10)
	5		STRINGER, Andre vs Coastal Carolina (12/13/10)
	5		TURNER, Ralston vs Houston (11/30/10)
	5		BASS, Chris vs Tennessee-Martin (11/18/10)
	5		STRINGER, Andre vs Northwestern State (11/12/10)
Steals	5		BASS, Chris vs Northwestern State (11/12/10)
	4		DERENBECKER, Matt vs Ole Miss (01/22/11)
	3		STRINGER, Andre vs Mississippi State (02/05/11)
	3		WARREN, Storm vs Southern (12/27/10)
	3		STRINGER, Andre vs Houston (11/30/10)
	3		WARREN, Storm vs Houston (11/30/10)
	3		GREEN, Garrett vs Centenary (11/24/10)
	3		STRINGER, Andre vs Tennessee-Martin (11/18/10)
	3		WARREN, Storm vs Nicholls State (11/16/10)
	3		LUDWIG, Eddie vs Northwestern State (11/12/10)
Blocked Shots	6		WHITE, Malcolm at Alabama (01/29/11)
	4		WARREN, Storm vs Houston (11/30/10)
	3		WARREN, Storm vs Mississippi State (02/05/11)
	3		WHITE, Malcolm vs Southern (12/27/10)
	3		WHITE, Malcolm vs McNeese State (12/16/10)
	3		WARREN, Storm vs Centenary (11/24/10)
	3		WHITE, Malcolm vs Tennessee-Martin (11/18/10)
	3		WHITE, Malcolm vs Northwestern State (11/12/10)
Turnovers	6		WHITE, Malcolm at Ole Miss (02/09/11)
	6		STRINGER, Andre vs Central Michigan (12/11/10)
	6		TURNER, Ralston vs Houston (11/30/10)
	6		STRINGER, Andre vs Northwestern State (11/12/10)

	5	WHITE, Malcolm vs Ole Miss (01/22/11)
	5	DOTSON, Aaron vs Coastal Carolina (12/13/10)
	5	BASS, Chris vs Northwestern State (11/12/10)
Fouls	5	WARREN, Storm at Ole Miss (02/09/11)
	5	GREEN, Garrett vs Mississippi State (02/05/11)
	5	TURNER, Ralston vs South Carolina (02/02/11)
	5	WHITE, Malcolm at Alabama (01/29/11)
	5	WHITE, Malcolm at Kentucky (1/15/11)
	5	WHITE, Malcolm at Rice (12/29/10)
	5	LUDWIG, Eddie at Rice (12/29/10)
	5	STRINGER, Andre at Rice (12/29/10)
	5	DOTSON, Aaron at Rice (12/29/10)
	5	DOTSON, Aaron at South Alabama (11/28/10)
	5	TURNER, Ralston at South Alabama (11/28/10)
	5	WHITE, Malcolm vs Memphis (11/21/10)
	5	WARREN, Storm vs Memphis (11/21/10)
	5	GREEN, Garrett vs Memphis (11/21/10)
	5	LUDWIG, Eddie vs Northwestern State (11/12/10)

2010-11 LSU Men's Basketball Game Boxscores

Game 1 - LSU 87, Northwestern State 78

11/12/10 7 p.m. at Maravich Center (Baton Rouge, LA)

NW ST	FG-A	3FG-A	FT-A	REB	PF	TP	A	TO	BLK	S	MIN
HULBIN, James f	0-4	0-2	0-2	5	4	0	0	3	1	0	8
EVANS, O.J. c	0-3	0-0	0-0	0	3	0	0	0	0	2	8
DAVIS, Shamir g	1-3	0-1	0-0	1	4	2	0	4	0	0	13
ELLIS, Louis g	1-5	0-2	2-2	4	1	4	1	2	0	1	16
CLARK, Charles g	0-1	0-0	0-0	0	1	0	1	0	0	0	9
KNIGHT, Dominic	1-6	0-1	0-0	1	2	2	1	0	0	1	12
WASHINGTON, T.	1-1	0-0	0-0	1	1	2	0	0	0	0	3
MCCONATHY, L.	0-0	0-0	0-0	0	2	0	2	0	0	0	13
ROBINSON, Patrick	0-1	0-1	0-0	0	0	0	0	0	0	0	3
BAKER, Devon	6-14	3-7	1-2	2	4	16	1	0	0	3	32
PRATT, Will	10-20	1-8	8-12	5	4	29	1	5	0	5	30
MOSLEY, William	4-5	0-0	2-9	9	4	10	0	1	2	2	30
STEWART, Gary	5-7	3-4	0-0	2	2	13	1	2	0	0	23
Team				6							
Totals	29-70	7-26	13-27	36	32	78	8	17	3	14	200

FG% 1st Half	**15-30**	**50.0%**	**2nd half:**	**14-40**	**35.0%**	**Game: 29-70**	**41.4%**
3FG% 1st Half	**4-11**	**36.4%**	**2nd half:**	**3-15**	**20.0%**	**Game: 7-26**	**26.9%**
FT% 1st Half	**7-9**	**77.8%**	**2nd half:**	**6-18**	**33.3%**	**Game: 13-27**	**48.1%**

LSU	FG-A	3FG-A	FT-A	REB	PF	TP	A	TO	BLK	S	MIN
WHITE, Malcolm f	3-8	0-0	6-11	4	4	12	0	4	3	0	34
WARREN, Storm f	2-2	0-0	0-0	4	4	4	2		0	1	17
BASS, Chris g	1-1	0-0	2-4	2	2	4	2	5	0	5	18
TURNER, Ralson g	6-12	3-6	6-9	5	2	21	2	2	0	2	38
DOTSON, Aaron g	5-5	0-0	7-8	3	4	17	0	1	1	2	27
GREEN, Garrett	1-1	0-0	0-0	6	2	2	0	1	0	0	11
STRINGER, Andre	5-10	4-9	7-10	3	4	21	5	6	0	0	25
LUDWIG, Eddie	0-0	0-0	4-4	3	5	4	0	2	0	3	18
COURTNEY Jalen	1-1	0-0	0-0	0	0	2	0	0	0	0	3
DERENBECKER, Matt	0-0	0-0	0-0	0	2	0	0	2	0	0	6
POPULIST, Daron	0-0	0-0	0-0	0	1	0	2	0	0	0	3
Team				3							
Totals	24-40	7-15	32-46	33	30	87	13	25	4	13	200

FG% 1st Half	**13-22**	**59.1%**	**2nd half:**	**11-18**	**61.1%**	**Game: 24-40**	**60.0%**
3FG% 1st Half	**4-10**	**40.0%**	**2nd half:**	**3-5**	**60.0%**	**Game: 7-15**	**46.7%**
FT% 1st Half	**13-22**	**59.1%**	**2nd half:**	**19-24**	**79.2%**	**Game: 32-46**	**69.6%**

Officials: Tony Greene, Bert Smith, Carlos Gonzalez
Attendance: 7842

Northwestern State	**41-37 -- 78**
LSU	**43-44 -- 87**

Game 2 - Nicholls 62, LSU 53

11/16/10 7 p.m. at Maravich Center (Baton Rouge, LA)

NICHOLLS	FG-A	3FG-A	FT-A	REB	PF	TP	A	TO	BLK	S	MIN
BOSE, Anatoly f	8-20	2-5	10-13	5	1	28	2	1	0	0	35
MARTIN, Ben g	0-4	0-4	2-3	3	4	2	1	0	0	2	27
FRANKLIN, Kenny g	3-6	2-4	0-1	2	1	8	3	0	1	0	33
HUNTER, Fred g	7-16	2-5	2-4	7	4	18	1	4	0	6	32
CARTER, Kellan g	0-3	0-0	1-2	3	2	1	0	1	0	3	28
THOMAS, Dantrell	0-2	0-0	0-0	2	3	0	0	0	0	1	14
HAMMOND, Bryan	1-2	0-1	0-0	3	1	2	0	1	0	0	12
MOORE, Eldridge	0-0	0-0	3-4	2	2	3	0	1	1	0	15
TALKINGTON, Chris	0-0	0-0	0-0	0	1	0	0	0	0	0	4
ROETHLE, Andy	0-0	0-0	0-0	0	0	0	0	0	0	0	0+
Team				6							
Totals	19-53	6-19	18-27	33	19	62	7	8	2	12	200

FG% 1st Half	**7-24**	**29.2%**	**2nd half:**	**12-29**	**41.4%**	**Game: 19-53**	**35.8%**
3FG% 1st Half	**3-7**	**42.9%**	**2nd half:**	**3-12**	**25.0%**	**Game: 6-19**	**31.6%**
FT% 1st Half	**4-7**	**57.1%**	**2nd half:**	**14-20**	**70.0%**	**Game: 18-27**	**66.7%**

LSU	FG-A	3FG-A	FT-A	REB	PF	TP	A	TO	BLK	S	MIN
WHITE, Malcolm f	1-1	0-0	0-0	2	3	2	0	3	1	0	10
WARREN, Storm f	3-7	0-0	2-3	14	2	8	1	2	1	3	36
BASS, Chris g	0-0	0-0	0-2	2	0	0	0	1	0	0	10
TURNER, Ralson g	1-6	0-2	4-4	2	2	6	2	1	0	0	30
DOTSON, Aaron g	1-2	0-1	3-4	2	4	5	1	4	2	0	21
GREEN, Garrett	0-1	0-0	0-2	4	1	0	1	0	0	0	5
STRINGER, Andre	4-13	3-8	3-3	2	0	14	3	0	0	0	31
LUDWIG, Eddie	1-2	0-0	2-2	2	3	4	0	2	0	0	22
DERENBECKER, Matt	5-10	3-7	1-1	6	3	14	0	2	0	0	28
POPULIST, Daron	0-1	0-0	0-0	0	4	0	0	3	0	0	7
Team				1							
Totals	16-43	6-18	15-21	37	22	53	8	18	4	3	200

FG% 1st Half	**9-21**	**42.9%**	**2nd half:**	**7-22**	**31.8%**	**Game: 16-43**	**37.2%**
3FG% 1st Half	**2-7**	**28.6%**	**2nd half:**	**4-11**	**36.4%**	**Game: 6-18**	**33.3%**
FT% 1st Half	**5-5**	**100.0%**	**2nd half:**	**10-16**	**62.5%**	**Game: 15-21**	**71.4%**

Officials: Ted Valentine, DOug Shows, John Heatly
Technical Fouls: Nicholls -- None. LSU -- None.
Attendance: 6913

Nicholls State	**21-41 -- 62**
LSU	**25-28 -- 53**

Game 3 - LSU 79, UT-Martin 56

11/18/10 7 p.m. at Maravich Center (Baton Rouge, LA)

UT-MARTIN	FG-A	3FG-A	FT-A	REB	PF	TP	A	TO	BLK	S	MIN
SIMMONS, Benzor f	1-6	0-2	2-2	3	0	4	1	4	0	1	25
SPENCER, Ron c	0-2	0-0	0-2	4	2	0	0	0	2	0	12
RICHARDSON, Chris g	3-9	1-4	0-1	3	3	7	1	5	0	0	23
LIABO, Mike g	3-8	1-5	2-2	1	2	9	2	0	0	1	20
CLAYTON, Reuben g	7-14	2-3	3-3	4	3	19	0	1	0	1	19
SMITH, Terrence	3-10	0-2	3-4	4	2	9	0	1	0	2	25
MINOR, Omari	1-1	0-0	3-4	2	2	5	0	1	0	0	17
KING, Troy	1-5	0-2	0-0	2	4	2	0	1	0	1	15
IRARRAZABAL, A.	0-2	0-0	0-0	1	0	0	0	0	0	0	16
SMITH, Dane	0-3	0-0	1-4	2	1	1	0	1	0	1	16
MOPO, Pierre	0-0	0-0	0-0	0	3	0	0	0	0	1	12
Team				6							
Totals	19-60	4-18	14-22	32	23	56	4	14	2	8	200

FG% 1st Half	**7-22**	**31.82%**	**2nd half:**	**12-38**	**31.6%**	**Game: 19-60**	**31.7%**
3FG% 1st Half	**1-8**	**12.5%**	**2nd half:**	**3-10**	**30.0%**	**Game: 4-18**	**22.2%**
FT% 1st Half	**4-8**	**50.0%**	**2nd half:**	**10-14**	**71.4%**	**Game: 14-22**	**63.6%**

LSU	FG-A	3FG-A	FT-A	REB	PF	TP	A	TO	BLK	S	MIN
WHITE, Malcolm f	5-13	0-0	2-4	15	2	12	2	3	3	0	31
WARREN, Storm f	6-9	0-0	0-0	11	3	12	0	2	2	2	27
STRINGER, Andre g	3-12	1-7	8-9	2	2	15	1	2	0	3	32
TURNER, Ralson g	4-10	2-5	0-0	1	0	10	0	3	0	1	27
DOTSON, Aaron g	4-8	0-1	5-6	6	3	13	2	3	0	0	19
GREEN, Garrett	1-2	0-0	1-2	3	1	3	0	1	0	1	5
BASS, Chris	2-3	0-0	-0	3	3	4	5	0	0	0	16
LUDWIG, Eddie	0-0	0-0	5-6	1	2	5	0	0	0	0	12
COURTNEY, Jalen	0-1	0-0	1-2	1	1	1	0	0	0	0	4
DERENBECKER, Matt	1-3	0-2	0-0	2	1	2	0	1	0	0	19
POPULIST, Daron	1-1	0-0	0-0	2	2	2	1	0	0	0	8
Team				5							
Totals	27-62	3-15	22-29	52	20	79	11	15	5	7	200

FG% 1st Half	**13-32**	**40.6%**	**2nd half:**	**14-30**	**46.7%**	**Game: 27-62**	**43.5%**
3FG% 1st Half	**2-10**	**20.0%**	**2nd half:**	**1-5**	**20.0%**	**Game: 3-15**	**20.0%**
FT% 1st Half	**8-10**	**80.0%**	**2nd half:**	**14-19**	**73.7%**	**Game: 22-29**	**75.9%**

Officials: J. B. Caldwell, Brian Shey, Chuck Jones
Technical Fouls: UTM -- None. LSU -- None.
Attendance: 6607

UT-Martin	**19-37 -- 56**
LSU	**36-43 -- 79**

Game 4 - Memphis 70, LSU 61

11/21/10 4 p.m. at BancorpSouth Arena (Tupelo, MS)

LSU	FG-A	3FG-A	FT-A	REB	PF	TP	A	TO	BLK	S	MIN
WHITE, Malcolm f	1-4	0-0	3-4	4	5	5	0	1	1	0	17
WARREN, Storm f	1-6	0-0	0-0	3	5	2	0	0	0	2	14
STRINGER, Andre g	2-6	1-3	8-11	2	3	13	2	3	0	1	31
TURNER, Ralson g	3-10	2-5	3-4	2	2	11	1	2	1	0	26
DOTSON, Aaron g	3-7	2-2	4-7	4	2	12	4	4	0	2	37
GREEN, Garrett	4-7	0-0	0-1	4	5	8	0	0	1	1	13
BASS, Chris	0-1	0-0	0-0	2	0	0	4	1	1	0	17
LUDWIG, Eddie	3-7	0-2	2-2	8	3	8	1	2	0	1	32
COURTNEY, JALEN	1-1	0-0	0-0	0	1	2	0	0	0	0	5
DERENBECKER, Matt	0-3	0-3	0-0	1	1	0	1	0	0	0	8
Team				5							
Totals	18-52	5-15	20-29	35	27	61	13	13	4	7	200

FG% 1st Half	**12-28**	**42.9%**	**2nd half:**	**6-24**	**25.0%**	**Game: 18-52**	**34.6%**
3FG% 1st Half	**3-6**	**50.0%**	**2nd half:**	**2-9**	**22.3%**	**Game: 5-15**	**33.3%**
FT% 1st Half	**7-12**	**58.3%**	**2nd half:**	**13-17**	**76.5%**	**Game: 20-29**	**69.0%**

MEMPHIS	FG-A	3FG-A	FT-A	REB	PF	TP	A	TO	BLK	S	MIN
BLACK, Tarik f	3-6	0-0	3-8	9	3	9	1	1	1	0	25
WITHERSPOON, W f	6-8	2-2	6-7	7	2	20	1	3	0	2	34
JACKSON, Joe g	4-10	0-1	4-5	2	4	12	2	4	0	1	27
CRAWFORD, Chris g	4-10	3-8	1-1	2	5	12	2	2	2	0	28
CARMOUCHE, C. g	1-3	0-2	1-2	1	3	3	2	1	0	1	24
COLEMAN, Will	0-1	0-0	0-2	0	2	0	0	0	1	0	13
BARTON, Antonio	1-1	0-0	0-0	1	1	2	0	1	0	0	11
BARTON, Will	3-5	1-2	1-1	3	4	8	1	3	0	3	23
STEPHENS, D. J.	0-0	0-0	0-0	0	0	0	0	0	0	0	2
GARCIA, Angel	1-5	1-4	1-2	3	1	4	0	1	1	0	11
Team				3							
Totals	23-49	7-19	17-28	33	27	70	9	16	5	7	200

FG% 1st Half	**12-26**	**46.2%**	**2nd half:**	**11-23**	**47.8%**	**Game: 23-49**	**46.9%**
3FG% 1st Half	**3-11**	**27.3%**	**2nd half:**	**4-8**	**50.0%**	**Game: 7-19**	**36.8%**
FT% 1st Half	**6-10**	**60.0%**	**2nd half:**	**11-18**	**61.1%**	**Game: 17-28**	**60.7%**

Officials: Scott THornley, MIke Stuart, Mark Whitehead
Technical Fouls: Memphis -- None. LSU -- None.
Attendance: 7941

LSU	**34-27 -- 61**
Memphis	**33-37 -- 70**

Game 5 - LSU 78, Centenary 36

11/24/10 7 p.m. at Maravich Center (Baton Rouge, LA)

CENTENARY	FG-A	3FG-A	FT-A	REB	PF	TP	A	TO	BLK	S	MIN
LOWERY, Logan f	1-8	1-4	0-0	8	1	3	2	3	1	3	32
SIMS, Travis f	2-7	0-1	0-0	3	1	4	1	3	0	1	26
REBOL, Andrew f	0-2	0-0	2-4	2	5	2	1	2	1	0	22
TROTMAN, Jeron f	1-6	0-1	0-0	4	2	2	0	3	2	0	29
DAVIS, Leo g	4-11	2-6	0-0	1	0	10	1	0	0	0	29
BLOUNT, Jonathan	1-3	0-1	0-0	0	1	2	0	0	0	1	8
JOSEPH, Brandon	1-1	0-0	2-2	2	0	4	1	0	0	0	8
HARWELL, Aaron	1-4	0-0	2-4	1	0	4	0	1	0	0	15
COOPER, Quin	0-2	0-1	0-0	2	1	0	0	1	0	0	15
DIALLO, Baba	1-1	0-0	0-0	0	2	2	0	0	0	0	4
NAKWAASAH, Maxx	1-1	1-1	0-0	2	3	3	1	2	0	0	12
Team				1							
Totals	13-46	4-15	6-10	26	16	36	7	15	4	5	200

FG% 1st Half	**8-25**	**32.0%**	**2nd half:**	**5-21**	**23.8%**	**Game: 13-46**	**28.3%**
3FG% 1st Half	**4-8**	**50.0%**	**2nd half:**	**0-7**	**0.0 %**	**Game: 4-15**	**26.7%**
FT% 1st Half	**1-2**	**50.0%**	**2nd half:**	**5-8**	**62.5%**	**Game: 6-10**	**60.0%**

DB	**Reb**	**4**									

LSU	FG-A	3FG-A	FT-A	REB	PF	TP	A	TO	BLK	S	MIN
WHITE, Malcolm f	6-7	0-0	2-2	7	1	14	0	0	0	0	21
WARREN, Storm f	0-6	0-0	1-2	6	1	1	1	1	3	2	16
STRINGER, Andre g	5-7	4-6	2-3	0	1	16	4	1	0	1	19
TURNER, Ralston g	3-6	2-5	0-0	3	1	8	1	2	0	0	21
DOTSON, Aaron g	3-5	2-3	0-0	1	1	8	4	1	0	0	20
GREEN, Garrett	4-9	0-1	0-2	9	1	8	0	0	0	3	16
BASS, Chris	1-2	0-0	1-3	5	1	3	1	1	0	0	16
LUDWIG, Eddie	2-5	0-0	2-3	5	2	6	4	1	0	1	24
COURTNEY, Jalen	0-1	0-1	2-2	3	1	2	0	0	0	0	12
DERENBECKER, Matt	3-8	0-4	0-0	0	1	6	1	1	1	0	22
POPULIST, Daron	2-5	2-4	0-0	2	1	6	1	0	0	0	13
Team				2				1			
Totals	29-61	10-24	10-17	43	12	78	17	9	4	7	200

FG% 1st Half	**15-31**	**48.4%**	**2nd half:**	**14-30**	**46.7%**	**Game: 29-61**	**47.5%**
3FG% 1st Half	**4-10**	**40.0%**	**2nd half:**	**6-14**	**42.9%**	**Game: 10-24**	**41.7%**
FT% 1st Half	**5-8**	**62.5%**	**2nd half:**	**5-9**	**55.6%**	**Game: 10-17**	**58.8%**

DB	**Reb**	**3**			

Officials: Anthony Jordan, Mike Kitts, Mike Stuart
Technical Fouls: Centenary -- None. LSU -- None.
Attendance: 6742

Centenary	**21-15 -- 36**
LSU	**39-39 -- 78**

--

Game 6 - LSU 80, South Alabama 65

11/28/10 3 p.m. at Mitchell Center (Mobile, Ala.)

LSU	FG-A	3FG-A	FT-A	REB	PF	TP	A	TO	BLK	S	MIN
WHITE, Malcolm f	2-4	0-0	0-0	4	2	4	0	0	1	0	28
WARREN, Storm f	3-7	0-0	3-4	3	3	9	0	0	1	0	17
STRINGER, Andre g	7-13	4-6	3-4	4	1	21	3	2	1	2	30
TURNER, Ralson g	5-7	2-4	5-8	1	5	17	0	1	0	1	22
DOTSON, Aaron g	5-9	4-5	1-2	3	5	15	4	1	0	0	39
GREEN, Garrett	0-3	0-0	0-0	5	3	0	0	3	0	1	11
BASS, Chris	0-0	0-0	1-4	2	2	1	0	0	0	0	12
LUDWIG, Eddie	0-0	0-0	4-4	4	1	4	4	4	0	0	21
COURTNEY, Jalen	0-0	0-0	0-0	0	0	0	0	0	0	0	1
DERENBECKER, Matt	3-3	2-2	1-2	4	2	9	2	0	0	1	15
POPULIST, Daron	0-1	0-0	0-0	1	0	0	1	0	0	0	4
Team				7				3			
Totals	25-47	12-17	18-28	38	24	80	14	14	3	5	200

FG% 1st Half	**16-24**	**66.7%**	**2nd half:**	**9-23**	**39.1%**	**Game: 25-47**	**53.2%**
3FG% 1st Half	**10-13**	**76.9%**	**2nd half:**	**2-4**	**50.0%**	**Game: 12-17**	**70.6%**
FT% 1st Half	**6-8**	**75.0%**	**2nd half:**	**12-20**	**60.0 %**	**Game: 18-28**	**64.3%**

DB	**Reb**	**6**									

SOUTH ALABAMA	FG-A	3FG-A	FT-A	REB	PF	TP	A	TO	BLK	S	MIN
BROCK, Martino f	5-11	1-3	4-7	2	3	15	1	4	1	2	34
RUBIT, Augustine c	3-8	0-0	3-3	3	2	9	0	1	0	0	19
COOKS, Allyn g	1-6	0-2	4-4	3	4	6	1	0	2	2	28
SANDERS, Rico g	1-3	0-1	0-0	1	4	2	1	0	0	0	15
WILLIAMS, Tim g	2-10	1-3	4-6	4	4	9	1	0	0	0	33
REDUS, Gary	1-4	1-2	2-2	2	2	5	1	1	1	0	17
REYES, P. J.	3-5	3-4	3-4	2	2	12	2	1	1	0	14
SIMS, Raymond	0-1	0-1	0-1	0	2	0	2	1	0	0	15
HERSEY, DeAndre	0-0	0-0	0-0	1	0	0	0	0	0	0	3
CARTER, Javier	2-6	0-0	3-4	7	1	7	1	1	2	0	22
Team				4							
Totals	18-54	6-16	23-31	29	24	65	10	9	7	4	200

FG% 1st Half	**7-25**	**28.0%**	**2nd half:**	**11-29**	**37.9%**	**Game: 18-54**	**33.3%**
3FG% 1st Half	**0-6**	**00.0%**	**2nd half:**	**6-10**	**60.0%**	**Game: 6-16**	**37.5%**
FT% 1st Half	**9-12**	**75.0%**	**2nd half:**	**14-19**	**73.7%**	**Game: 23-31**	**74.2%**

DB	**Reb**	**3**					

Officials: Doug Sirmons, Don Daily, Berth Smith
Technical Fouls: South Alabama -- Cooks. LSU -- Ralston.
Attendance: 3653

LSU	**48-32 -- 80**
Memphis	**23-42 -- 65**

Game 7 - LSU 73, Houston 57

11/30/10 7 p.m. at Maravich Center (Baton Rouge, LA)

HOUSTON	FG-A	3FG-A	FT-A	REB	PF	TP	A	TO	BLK	S	MIN
MCNEIL, Maurice f	3-9	0-0	3-7	8	1	9	0	3	0	0	23
VAN SLYKE, Kirk f	4-8	1-1	0-0	3	1	9	0	1	1	0	27
NIXON, Zamal g	2-6	0-3	0-0	1	3	4	1	5	0	3	26
THIBODEAUX, D. g	1-7	0-3	0-0	1	5	2	1	1	1	1	23
BROWN, Adam g	6-11	3-5	0-0	7	1	15	3	2	0	0	38
MCCLEAN, Mikhail	1-2	0-0	0-0	0	1	2	0	0	0	0	6
HAYWOOD, Nick	1-3	1-3	0-0	1	2	3	0	2	0	1	13
JOHNSON, Trumaine	1-3	1-1	0-0	0	2	3	1	3	0	0	20
WASHINGTON, K.	4-9	0-0	2-5	6	4	10	0	2	1	1	24
Team				5							
Totals	23-58	6-16	5-12	32	20	57	6	19	3	6	200

FG% 1st Half	**12-30**	**40.0%**	**2nd half:**	**11-28**	**39.3%**	**Game: 23-58**	**39.7%**
3FG% 1st Half	**2-9**	**22.2%**	**2nd half:**	**4-7**	**57.1 %**	**Game: 6-16**	**37.5%**
FT% 1st Half	**2-5**	**40.0%**	**2nd half:**	**3-7**	**42.9%**	**Game: 5-12**	**41.7%**

DB	**Reb**	**6**									

LSU	FG-A	3FG-A	FT-A	REB	PF	TP	A	TO	BLK	S	MIN
WHITE, Malcolm f	4-7	0-0	1-2	2	4	9	0	0	0	1	23
WARREN, Storm f	6-10	0-0	0-0	11	3	12	0	2	4	3	33
STRINGER, Andre g	1-6	0-4	11-12	3	3	13	3	4	0	3	24
TURNER, Ralston g	6-10	2-5	1-2	3	0	15	5	6	0	0	34
DOTSON, Aaron g	3-6	2-2	0-0	3	3	8	2	0	1	0	31
GREEN, Garrett	1-6	0-1	2-4	5	2	4	0	2	0	1	14
BASS, Chris	1-1	0-0	0-0	1	1	2	4	1	0	0	20
LUDWIG, Eddie	2-2	0-0	1-1	3	0	5	0	0	0	2	10
DERENBECKER, Matt	2-4	1-2	0-0	0	0	5	0	1	0	0	11
Team				4				1			
Totals	26-52	5-14	16-21	35	16	73	14	17	5	10	200

FG% 1st Half	**17-30**	**56.7%**	**2nd half:**	**9-22**	**40.9%**	**Game: 26-52**	**50.0%**
3FG% 1st Half	**3-8**	**37.5%**	**2nd half:**	**2-6**	**33.3%**	**Game: 5-14**	**35.7%**
FT% 1st Half	**1-3**	**33.3%**	**2nd half:**	**15-18**	**83.3%**	**Game: 15-18**	**76.2%**

DB	**Reb**	**3**					

Officials: Mike Stewart, Lee Cassell, Glen Tuitt
Technical Fouls: Houston -- None. LSU -- None.
Attendance: 6688

Houston	**28-29 -- 57**
LSU	**38-35 -- 73**

--

Game 8 - LSU 59, Central Michigan 55

12/11/10 7 p.m. at Maravich Center (Baton Rouge, LA)

CMU	FG-A	3FG-A	FT-A	REB	PF	TP	A	TO	BLK	S	MIN
MCCLURE, Williams f	1-2	0-0	2-2	5	4	4	0	1	0	0	18
ZEIGLER, Trey g	7-17	1-1	3-4	6	3	18	1	2	0	3	36
RASHID, Amir g	1-6	0-2	1-2	4	3	3	0	3	0	4	35
WEARY, Antonio g	0-2	0-2	0-0	1	3	0	1	2	0	2	26
THOMAS, Jain g	4-9	2-3	11-12	7	1	21	0	2	0	0	34
CRADDOCK, Finis	0-0	0-0	0-0	1	0	0	0	0	0	0	8
COIMBRA, Andre	2-4	0-0	0-1	2	4	4	0	3	0	0	19
JACKSON, Derek	2-6	0-2	1-2	0	0	5	0	0	0	0	15
VOSS, Colin	0-2	0-0	0-0	2	0	0	0	2	0	0	6
HARDEN, Jevon	0-0	0-0	0-0	0	0	0	0	1	2	0	3
Team				1							
Totals	17-48	3-10	18-23	29	18	55	2	16	2	9	200

FG% 1st Half	**6-22**	**27.3%**	**2nd half:**	**11-2**	**42.3%**	**Game: 17-48**	**35.4%**
3FG% 1st Half	**2-6**	**33.3%**	**2nd half:**	**1-4**	**25.0%**	**Game: 3-10**	**30.0%**
FT% 1st Half	**7-8**	**87.5%**	**2nd half:**	**11-15**	**73.3%**	**Game: 18-23**	**78.3%**

DB	**Reb**	**2**									

LSU	FG-A	3FG-A	FT-A	REB	PF	TP	A	TO	BLK	S	MIN
WHITE, Malcolm f	5-11	0-0	2-4	4	2	12	0	0	2	2	30
WARREN, Storm f	4-7	0-0	0-0	4	2	8	0	1	1	0	29
STRINGER, Andre g	1-6	0-2	6-6	1	3	8	0	6	0	1	21
TURNER, Ralston g	3-4	3-4	0-2	7	3	9	4	1	0	1	38
DOTSON, Aaron g	2-4	0-1	5-6	0	3	9	2	2	0	1	34
GREEN, Garrett	1-1	0-0	0-0	3	0	2	0	0	0	0	6
BASS, Chris	2-5	0-0	2-2	4	0	6	4	3	0	1	17
LUDWIG, Eddie	1-3	0-0	1-2	2	2	3	0	1	0	0	8
HARRIS, Dennis	1-1	0-0	0-0	0	0	2	0	1	1	2	6
DERENBECKER, Matt	0-0	0-0	0-0	0	2	0	1	1	0	0	7
POPULIST, Daron	0-0	0-0	0-0	0	0	0	1	0	0	0	4
Team				5				1			
Totals	20-42	3-7	16-22	30	17	59	12	17	4	8	200

FG% 1st Half	**10-26**	**38.5%**	**2nd half:**	**10-16**	**62.5%**	**Game: 20-42**	**47.6%**
3FG% 1st Half	**1-2**	**50.0%**	**2nd half:**	**2-5**	**40.0%**	**Game: 3-7**	**42.9%**
FT% 1st Half	**2-3**	**66.7%**	**2nd half:**	**14-19**	**73.7%**	**Game: 16-22**	**72.7%**

DB	**Reb**	**3**					

Officials: Joe LIndsay, Gary Maxwell, TIm Gattis
Technical Fouls: Central Michigan -- None. LSU -- None.
Attendance: 6898

Central Michigan	**21-34 -- 55**
LSU	**23-36 -- 59**

--

Game 9 - Coastal Carolina 78, LSU 69 (ot)

12/13/10 7 p.m. at Maravich Center (Baton Rouge, LA)

COASTAL	FG-A	3FG-A	FT-A	REB	PF	TP	A	TO	BLK	S	MIN
MCLAURIN, Sam f	1-2	0-0	0-0	7	4	2	1	3	0	2	20
GRAY, Chad f	7-12	4-5	4-6	7	1	22	0	4	2	1	37
NIEMAN, Danny g	1-5	0-1	6-6	4	2	8	4	1	0	1	37
HOLLOWAY, D. g	8-17	0-3	2-2	7	3	18	0	5	0	2	39
GREENWOOD, K. g	1-3	0-1	1-4	2	0	3	1	1	0	0	19
CRAWFORD, Brandon	1-2	0-0	0-0	2	3	2	0	1	1	0	15
RAFFA, Anthony	2-6	1-4	4-4	2	3	9	1	0	0	2	34
HOLMES, Mike	6-13	0-0	2-4	10	2	14	0	1	2	0	24
Team				4							
Totals	27-60	5-14	19-26	45	18	76	7	16	5	8	225

FG% 1st Half 12-29 41.4% 2nd half: 11-25 44.0% OT: 4-6 66.7% Game: 45.0% DB
3FG% 1st Half 1-4 25.0% 2nd half: 2-7 28.6% OT: 2-3 66.7 Game: 35.7% Reb
FT% 1st Half 5-10 50.0% 2nd half: 10-12 83.3% OT: 4-4 100.0 Game: 73.1% 3

LSU	FG-A	3FG-A	FT-A	REB	PF	TP	A	TO	BLK	S	MIN
WHITE, Malcolm f	2-3	0-0	1-4	3	4	5	0	1	0	0	19
WARREN, Storm f	4-6	0-0	0-0	5	3	8	0	3	0	1	22
STRINGER, Andre g	6-15	4-8	0-0	2	3	16	5	2	0	2	33
TURNER, Ralston g	5-16	1-9	4-4	6	4	15	1	3	0	1	35
DOTSON, Aaron g	2-8	1-3	4-6	5	2	9	3	5	1	0	37
GREEN, Garrett	4-6	0-0	1-3	4	1	9	0	0	2	0	20
BASS, Chris	2-2	0-0	0-0	0	2	4	1	1	0	0	14
LUDWIG, Eddie	0-0	0-0	0-0	1	0	0	0	0	0	1	11
COURTNEY, Jalen	0-0	0-0	0-0	0	0	0	0	0	0	0	1
HARRIS, Dennis	0-2	0-0	0-0	3	2	0	0	1	1	0	15
DERENBECKER, Matt	1-6	1-2	0-0	1	2	3	3	0	0	0	18
Team				5							
Totals	26-64	7-22	10-17	35	23	69	13	16	4	5	225

FG% 1st Half 14-25 56.0% 2nd half: 10-31 32.3% OT: 2-8 25.0% Game: 40.6% DB
3FG% 1st Half 2-6 33.3% 2nd half: 4-11 36.4% OT: 1-5 20.0% Game: 31.8% Reb
FT% 1st Half 5-7 71.4% 2nd half: 5-8 62.5% OT: 0-2 0.0% Game: 58.8% 2

Officials: Tony Greene, Anthony Jordan, Mike Nanc
Technical Fouls: Coastal -- None. LSU -- None.
Attendance: 6425

Coastal Carolina 30-34-14 -- 78
LSU 35-29- 5 -- 69

--

Game 10 - LSU 78, McNeese 66 (ot)

12/16/10 7 p.m. at Maravich Center (Baton Rouge, LA)

MCNEESE	FG-A	3FG-A	FT-A	REB	PF	TP	A	TO	BLK	S	MIN
RICHARD, Patrick f	3-9	0-2	0-0	5	3	6	0	1	0	1	28
ALAWOYA, P. J. f	4-6	0-0	2-4	11	2	10	0	2	0	3	36
RICHARD, Daniel f	0-2	0-0	0-0	1	3	0	1	2	0	1	14
KAPELAN, Diego g	1-13	1-10	5-6	2	3	8	2	0	0	0	27
COLLINS, Curry g	6-10	2-3	1-2	3	0	15	2	0	0	1	43
MITCHELL, Jeremie	0-1	0-1	0-0	0	0	0	0	1	0	0	4
CANNON, Dontae	0-1	0-0	0-0	0	2	0	0	1	0	0	2
REGIS, Brandon	1-1	0-0	0-0	0	1	2	0	0	0	0	0+
MARTIN, Stephan	5-11	2-6	2-2	4	1	14	3	3	0	3	30
KONATE, Mari	3-4	1-1	0-0	2	1	7	0	0	0	1	14
DAVID, Preston	2-7	0-0	0-1	8	4	4	1	2	6	1	27
QUEEN, Tyson	0-0	0-0	0-0	0	0	0	0	0	0	0	0+
Team				3							
Totals	25-65	6-23	10-15	39	20	66	9	12	6	11	225

FG% 1st Half 12-27 44.4% 2nd half: 10-27 37.0% OT: 3-11 27.3% Game: 38.5% DB
3FG% 1st Half 2-9 22.2% 2nd half: 4-9 44.4% OT: 0-5 0.0% Game: 26.1% Reb
FT% 1st Half 2-2 100.0% 2nd half: 8-13 61.5% OT: 0-0 0.0% Game: 66.7% 3, 1

LSU	FG-A	3FG-A	FT-A	REB	PF	TP	A	TO	BLK	S	MIN
WHITE, Malcolm f	4-5	0-0	5-10	9	3	13	0	2	3	1	40
WARREN, Storm f	8-12	0-0	1-2	6	2	17	1	2	1	1	35
STRINGER, Andre g	5-12	2-5	3-4	6	3	15	5	4	2	0	38
TURNER, Ralston g	6-15	3-10	8-10	2	3	23	3	3	0	1	41
DOTSON, Aaron g	1-7	0-3	5-5	3	2	7	3	1	1	0	31
GREEN, Garrett	1-4	1-1	0-0	3	2	3	1	0	0	0	14
BASS, Chris	0-1	0-0	0-0	3	0	0	2	1	0	0	11
LUDWIG, Eddie	0-0	0-0	0-0	0	0	0	0	0	0	0	2
DERENBECKER, Matt	0-1	0-1	0-0	1	1	0	1	0	0	0	13
Team				7							
Totals	25-57	6-20	22-31	40	16	78	16	13	7	3	225

FG% 1st Half 10-29 34.5% 2nd half: 10-22 45.5% OT: 5-6 83.3% Game: 43.9% DB
3FG% 1st Half 4-11 36.4% 2nd half: 1-8 12.5% OT: 1-1 100.0%Game: 30.0% Reb
FT% 1st Half 5-8 62.5% 2nd half: 10-14 71.4% OT: 7-9 77.8% Game: 71.0% 3

Officials: Mike Stuart, Mike Kitts, Les Jones
Technical Fouls: McNeese -- None. LSU -- None.
Attendance: 6445

McNeese State 28-32--6 -- 66
LSU 29-31-18 -- 78

Game 11 - Wichita State 70, LSU 69

12/18/10 7 p.m. at CenturyTel Center (Bossier CIty, La.)

WICHITA	FG-A	3FG-A	FT-A	REB	PF	TP	A	TO	BLK	S	MIN
ELLIS, Aaron f	1-4	0-0	0-0	4	5	2	0	2	0	0	17
DURLEY, J. T. c	4-11	1-3	4-4	4	4	13	0	2	1	0	28
HATCH, Graham g	2-4	0-2	0-1	5	3	4	1	2	0	0	33
MURRY, Toure' g	3-12	0-3	7-8	5	3	13	2	5	0	3	32
KYLES, David g	3-10	3-8	4-4	7	1	13	0	2	0	1	33
RAGLAND, Joe	2-2	0-0	2-2	0	1	6	0	0	0	0	19
WILLIAMS, Demetric	0-0	0-0	0-0	0	0	0	0	0	0	0	1
SMITH, Ben	0-0	0-0	0-0	0	0	0	1	0	0	0	2
BLAIR, Gabe	2-5	0-0	3-7	8	3	7	0	0	2	0	23
STUTZ, Garrett	4-4	1-1	3-4	2	4	12	0	2	0	0	12
Team				6							
Totals	21-52	5-17	23-30	41	24	70	4	15	3	4	200

FG% 1st Half 11-27 40.7% 2nd half: 10-25 40.0% Game: 21-52 40.5% DB
3FG% 1st Half 1-6 16.7% 2nd half: 4-11 36.4% Game: 5-17 29.4% Reb
FT% 1st Half 14-17 82.4% 2nd half: 9-13 69.2% Game: 23-30 75.7% 1

LSU	FG-A	3FG-A	FT-A	REB	PF	TP	A	TO	BLK	S	MIN
WHITE, Malcolm f	1-4	0-0	1-2	1	2	3	0	3	0	0	19
WARREN, Storm f	1-1	0-0	0-0	4	4	2	0	2	0	1	13
STRINGER, Andre g	5-15	2-8	6-8	2	2	18	1	2	0	1	32
TURNER, Ralston g	6-13	5-9	4-4	2	4	21	0	2	0	0	31
DOTSON, Aaron g	1-3	0-0	0-0	2	4	2	2	0	0	0	25
GREEN, Garrett	3-7	1-1	8-12	13	3	15	0	1	2	1	33
BASS, Chris	1-3	0-0	0-0	0	0	2	2	1	0	2	20
LUDWIG, Eddie	0-3	0-0	2-2	3	0	2	0	0	0	0	5
COURTNEY, Jalen	0-1	0-1	0-0	0	0	0	0	0	0	0	2
HARRIS, Dennis	0-1	0-0	0-0	2	1	0	0	0	0	0	6
DERENBECKER, Matt	1-5	0-2	2-3	1	2	4	1	0	0	1	14
Team				6							
Totals	19-56	8-21	23-31	36	22	69	6	11	2	6	200

FG% 1st Half 8-35 22.9% 2nd half: 11-21 52.4% Game: 19-56 33.9% DB
3FG% 1st Half 1-10 10.0% 2nd half: 7-11 63.6% Game: 8-21 38.1% Reb
FT% 1st Half 6-7 85.7% 2nd half: 17-24 70.8% Game: 23-31 74.2% 5

Officials: Doug Sirmons, Pat Adams, Earnie Pheal
Technical Fouls: Wichita State -- None. LSU -- None.
Attendance: 2165

Wichita State 37-33 -- 70
LSU 23-46 -- 69

Game 12 - North Texas 75, LSU 55

12/22/10 7 p.m. at Maravich Center (Baton Rouge, LA)

NORTH TEXAS	FG-A	3FG-A	FT-A	REB	PF	TP	A	TO	BLK	S	MIN
ODUFUWA, George f	5-12	0-0	1-2	9	2	11	0	2	1	3	33
KNOX, Ben c	1-2	0-0	0-0	5	1	2	1	1	1	0	21
WHITE, Josh g	7-12	0-2	5-5	2	1	19	2	1	0	1	32
THOMPSON, Tristan g	5-9	0-2	4-4	2	2	14	0	5	0	0	31
SHORTER, Shannon g	1-5	1-2	2-2	5	0	5	2	1	0	1	21
JOHNSON, D.	5-9	1-2	0-0	3	2	11	2	1	0	2	25
REDMOND, Avery	0-0	0-0	0-0	0	0	0	0	1	0	0	1
HOGANS, Kedrick	3-5	0-0	0-0	8	2	6	0	0	1	1	20
HOLMEN, Jacob	1-1	0-0	0-0	3	2	2	0	0	0	0	9
HALL, Tyler	1-1	1-1	0-0	0	0	3	0	0	0	0	1
EDWARDS, Alonzo	0-0	0-0	2-2	0	2	2	0	1	0	0	6
Team				4							
Totals	29-56	3-9	14-15	41	14	75	7	13	3	8	200

FG% 1st Half 15-31 48.4% 2nd half: 14-25 56.0% Game: 29-56 51.8% DB
3FG% 1st Half 1-5 20.0% 2nd half: 2-4 50.0% Game: 5-9 33.3% Reb
FT% 1st Half 11-12 91.7% 2nd half: 3-3 100.0% Game: 14-15 93.3% 0

LSU	FG-A	3FG-A	FT-A	REB	PF	TP	A	TO	BLK	S	MIN
WHITE, Malcolm f	4-7	0-0	4-6	7	0	12	0	1	2	0	30
WARREN, Storm f	5-11	0-0	0-0	9	2	10	0	1	1	0	19
STRINGER, Andre g	3-4	1-1	0-0	1	4	7	0	1	1	0	20
TURNER, Ralston g	4-16	1-8	0-0	4	2	9	1	3	0	0	33
DOTSON, Aaron g	0-3	0-1	0-2	1	2	0	1	0	0	0	25
GREEN, Garrett	5-10	0-0	0-0	5	4	10	1	3	0	1	16
BASS, Chris	0-2	0-0	0-0	2	1	0	4	2	0	1	21
LUDWIG, Eddie	0-2	0-0	1-2	1	1	1	0	0	0	0	10
COURTNEY, Jalen	1-2	1-1	0-0	1	0	3	0	0	0	0	4
HARRIS, Dennis	0-0	0-0	0-0	0	2	0	0	0	0	0	1
DERENBECKER, Matt	1-6	0-2	1-2	0	1	3	2	1	0	2	21
Team				1							
Totals	23-63	3-13	6-12	32	19	55	9	12	4	4	200

FG% 1st Half 10-30 33.3% 2nd half: 13-33 39.4% Game: 23-63 36.5% DB
3FG% 1st Half 2-6 33.3% 2nd half: 1-7 14.3% Game: 3-13 23.1% Reb
FT% 1st Half 4-10 40.0% 2nd half: 2-2 100.0% Game: 6-12 50.0% 1

Officials: Joe Lindsay, Antinio Petty, John Hampton
Technical Fouls: North Texas -- None. LSU -- None.
Attendance: 7017

North Texas 42-33 -- 75
LSU 26-29 -- 55

Game 13 - LSU 62, Southern 41

12/27/10 6 p.m. at Maravich Center (Baton Rouge, LA)

SOUTHERN	FG-A	3FG-A	FT-A	REB	PF	TP	A	TO	BLK	S	MIN
INGRAM, Julius f	1-7	0-0	0-0	7	4	2	0	3	1	2	30
BOL, Madut c	3-7	0-0	0-0	4	3	6	0	0	1	0	13
WHITE, Brandon g	3-10	0-1	2-4	6	1	8	1	4	0	1	30
GRACE, Jameel g	2-6	1-3	3-4	7	1	8	0	3	0	0	33
SANFORD, Blake g	0-8	0-4	1-2	1	0	1	0	1	0	0	22
COLEMAN, Frederick	0-2	0-0	0-0	2	3	0	1	1	0	0	15
WEBB, Neal	3-5	0-1	0-0	1	1	6	0	0	0	2	23
COLEMAN, Patrick	0-2	0-1	0-0	0	0	0	0	0	0	0	7
CHASE, Ray Ray	5-9	0-0	0-1	8	1	10	0	3	2	3	27
Team				3							
Totals	17-56	1-10	6-11	39	14	41	2	15	4	8	200

FG%	**1st Half**	**4-26**	**15.4%**	**2nd half:**	**13-30**	**43.3%**	**Game: 17-56**	**30.4%**
3FG%	**1st Half**	**1-5**	**20.0%**	**2nd half:**	**0-5**	**0.0%**	**Game: 1-10**	**10.0%**
FT%	**1st Half**	**3-4**	**75.0%**	**2nd half:**	**3-7**	**42.9%**	**Game: 6-11**	**54.5%**

DB
Reb
2

LSU	FG-A	3FG-A	FT-A	REB	PF	TP	A	TO	BLK	S	MIN
GREEN, Garrett f	1-6	0-0	1-2	4	3	3	0	2	1	0	15
WARREN, Storm f	2-6	0-0	1-1	6	2	5	3	1	1	3	27
STRINGER, Andre g	2-11	2-8	0-0	5	1	6	4	1	0	0	32
TURNER, Ralston g	6-14	3-9	0-0	2	0	15	1	2	1	1	26
DOTSON, Aaron g	1-3	0-0	4-4	4	2	6	3	0	0	1	20
BASS, Chris	0-1	0-0	0-0	2	0	0	2	3	0	1	15
WHITE, Malcolm	7-11	0-0	2-4	11	2	16	0	2	3	0	24
LUDWIG, Eddie	1-3	0-0	0-1	4	1	2	0	0	0	1	9
COURTNEY, Jalen	0-0	0-0	1-2	1	0	1	0	0	0	0	5
DERENBECKER, Matt	3-7	2-4	0-0	2	2	8	3	0	0	1	24
POPULIST, Daron	0-0	0-0	0-0	0	0	0	0	0	0	0	3
Team				4							
Totals	23-62	7-21	9-14	45	13	62	16	11	6	8	200

FG%	**1st Half**	**10-33**	**30.3%**	**2nd half:**	**13-29**	**44.8%**	**Game: 23-62**	**37.1%**
3FG%	**1st Half**	**3-12**	**25.0%**	**2nd half:**	**4-9**	**44.4%**	**Game: 7-21**	**33.3%**
FT%	**1st Half**	**5-9**	**55.6%**	**2nd half:**	**4-5**	**80.0%**	**Game: 9-14**	**64.3%**

DB
Reb
2

Officials: Tom Eades, Rick Hartzell, Roger Ayers
Technical Fouls: Southern -- None. LSU -- None.
Attendance: 6739

Southern	**12-29 -- 41**
LSU	**28-34 -- 62**

Game 14 - Rice 74, LSU 68

12/29/10 7 p.m. at Tudor Fieldhouse (Houston, Texas)

LSU	FG-A	3FG-A	FT-A	REB	PF	TP	A	TO	BLK	S	MIN
WHITE, Malcolm f	1-4	0-0	0-0	4	5	2	1	0	0	0	13
GREEN, Garrett f	2-5	0-0	0-0	3	3	4	0	0	0	1	12
STRINGER, Andre g	5-12	4-8	5-8	0	5	19	4	2	0	2	27
TURNER, Ralson g	4-18	4-12	2-5	2	4	14	1	1	0	1	30
DOTSON, Aaron g	1-2	0-0	0-1	1	5	2	0	2	0	0	18
BASS, Chris	1-2	1-1	0-0	1	0	3	8	1	0	2	24
LUDWIG, Eddie	0-0	0-0	0-0	4	5	0	0	1	0	2	13
COURTNEY, Jalen	0-1	0-0	0-0	0	2	0	0	1	0	0	8
DERENBECKER, Matt	5-9	3-6	4-5	3	2	17	0	1	0	0	23
WARREN, Storm	3-8	0-0	1-5	9	4	7	0	2	0	1	29
POPULIST, Daron	0-1	0-1	0-0	0	2	0	0	0	0	0	3
Team				4							
Totals	22-62	12-28	12-24	31	37	68	14	11	0	9	200

FG% 1st Half	**9-26**	**34.6%**	**2nd half:**	**13-36**	**36.1%**	**Game: 22-62**	**35.5%**	**DB**
3FG% 1st Half	**8-14**	**57.1%**	**2nd half:**	**4-14**	**28.6%**	**Game: 12-28**	**42.9%**	**Reb**
FT% 1st Half	**0-5**	**00.0%**	**2nd half:**	**12-19**	**63.2 %**	**Game: 12-24**	**50.0%**	**6**

RICE	FG-A	3FG-A	FT-A	REB	PF	TP	A	TO	BLK	S	MIN
KAZEMI, Arsalan f	4-6	0-0	11-17	17	3	19	1	1	1	2	31
KUIPERS, Lucas f	4-7	1-3	0-0	3	3	9	1	1	0	0	27
ABRAHAM, Trevan g	2-2	0-0	1-2	1	4	5	0	1	0	0	12
JACKSON, Tamir g	4-5	0-0	8-13	3	2	16	4	5	0	1	34
PFLIEGER, Cory g	2-4	1-3	0-1	1	0	5	3	2	0	1	34
SCHWARZE, Nate	0-0	0-0	0-0	0	0	0	1	0	0	0	6
FRIZZELLE, Connor	2-11	0-3	9-10	3	2	13	0	1	0	0	23
BRAIMOH, Suleiman	2-2	0-0	1-2	4	3	5	0	0	0	0	14
BEASLEY, Bryan	0-0	0-0	2-2	2	2	2	0	1	1	1	9
STANTON, Trey	0-1	0-1	0-0	3	1	0	0	2	1	0	10
Team				2							
Totals	20-38	2-10	32-47	39	20	74	10	14	3	5	200

FG% 1st Half	**9-19**	**47.4%**	**2nd half:**	**11-29**	**37.9%**	**Game: 20-38**	**52.6%**	**DB**
3FG% 1st Half	**1-4**	**25.0%**	**2nd half:**	**1-6**	**16.7%**	**Game: 2-10**	**20.0%**	**Reb**
FT% 1st Half	**12-21**	**57.1%**	**2nd half:**	**20-26**	**76.9%**	**Game: 32-47**	**68.1%**	**9**

Officials: Gary Maxwell, James Breeding, Brent Meaxu
Technical Fouls: Rice -- None. LSU -- Ralston.
Attendance: 3358

LSU	**26-42 -- 68**
Rice	**31-43 -- 74**

Game 15 - Virginia 64, LSU 50

1/2/11 5:30 p.m. at John Paul Jones Arena (Charlottesville, Va.)

LSU	FG-A	3FG-A	FT-A	REB	PF	TP	A	TO	BLK	S	MIN
WHITE, Malcolm f	3-9	0-0	5-5	6	3	11	1	2	0	0	33
LUDWIG, Eddie f	0-1	0-0	1-2	4	0	1	1	0	0	0	18
STRINGER, Andre g	2-6	1-3	1-2	2	0	6	1	2	0	1	35
TURNER, Ralson g	5-13	1-5	0-2	5	4	11	1	2	1	1	30
DOTSON, Aaron g	1-7	1-2	4-4	4	3	7	1	1	1	0	27
BASS, Chris	1-5	0-2	0-0	3	2	2	2	2	0	0	22
GREEN, Garrett	6-9	0-1	0-2	5	2	12	0	3	1	1	27
COURTNEY, Jaen	0-0	0-0	0-0	0	0	0	0	0	0	0	1
DERENBECKER, Matt	0-1	0-0	0-0	0	1	0	0	0	0	0	6
POPULIST, Daron	0-0	0-0	0-0	0	0	0	0	0	0	0	1
Team				3							
Totals	18-51	3-13	11-17	32	15	50	7	12	3	3	200

FG% 1st Half	**10-25**	**40.0%**	**2nd half:**	**8-26**	**30.8%**	**Game: 18-51**	**35.3%**	**DB**
3FG% 1st Half	**0-4**	**0.0%**	**2nd half:**	**3-9**	**33.3%**	**Game: 3-13**	**23.1%**	**Reb**
FT% 1st Half	**2-6**	**33.3%**	**2nd half:**	**9-11**	**81.8%**	**Game: 11-17**	**64.7%**	**4**

VIRGINIA	FG-A	3FG-A	FT-A	REB	PF	TP	A	TO	BLK	S	MIN
SHERRILL, Will g	3-4	2-2	0-0	5	3	8	1	1	1	1	24
SENE, Assane c	0-0	0-0	0-0	6	4	0	0	2	1	1	19
EVANS, Jontel g	4-7	0-1	0-0	4	1	8	6	0	0	3	32
HARRIS, Joe g	2-9	2-5	3-4	5	1	9	0	2	2	1	21
HARRELL, KT g	4-9	1-3	6-7	3	3	15	0	1	0	0	26
FARRAKHAN, M.	2-6	1-5	6-8	3	0	11	2	1	0	0	25
REGAN, Will	2-8	0-1	0-0	4	0	4	0	1	2	0	19
ZEGLINSKI, Sammy	0-3	0-2	0-0	1	0	0	0	2	0	0	15
MITCHELL, Akil	4-6	0-0	1-2	3	3	9	1	1	0	0	19
Team				2							
Totals	21-52	6-19	16-21	36	15	64	10	11	6	6	200

FG% 1st Half	**10-28**	**35.7%**	**2nd half:**	**11-24**	**45.8%**	**Game: 21-52**	**40.4%**	**DB**
3FG% 1st Half	**3-12**	**25.0%**	**2nd half:**	**3-7**	**42.9%**	**Game: 6-19**	**31.6%**	**Reb**
FT% 1st Half	**3-4**	**75.0%**	**2nd half:**	**13-17**	**76.5%**	**Game: 16-21**	**76.2%**	**3**

Officials: Jamie Luckie, Roger Ayers, Les Jones
Technical Fouls: Virginia -- None. LSU -- TEAM.
Attendance: 10049

LSU	**22-28 -- 50**
Virginia	**26-38 -- 64**

Game 16 - LSU 62, Auburn 55

1/8/11 5 p.m. at Auburn Arena (Auburn, Ala.)

LSU	FG-A	3FG-A	FT-A	REB	PF	TP	A	TO	BLK	S	MIN
WHITE, Malcolm f	2-6	0-0	3-4	5	4	7	1	2	1	0	21
LUDWIG, Eddie f	1-3	0-0	4-5	4	1	6	2	2	0	2	23
STRINGER, Andre g	3-13	2-11	1-3	2	0	9	3	1	0	2	37
DERENBECKER, M. g	6-12	3-7	0-0	8	2	15	3	2	0	1	39
DOTSON, Aaron g	1-5	0-1	0-1	4	2	2	0	3	0	2	23
BASS, Chris	1-3	0-0	1-1	3	1	3	4	4	0	0	22
GREEN, Garrett	9-11	0-0	0-0	5	3	18	1	3	1	1	28
WARREN, Storm	1-3	0-0	0-2	6	0	2	0	1	2	1	7
Team				4							
Totals	24-56	5-19	9-16	41	13	62	14	18	4	9	200

FG% 1st Half	**13-33**	**39.4%**	**2nd half:**	**11-23**	**47.8%**	**Game: 24-56**	**42.9%**	**DB**
3FG% 1st Half	**2-13**	**15.4%**	**2nd half:**	**3-6**	**50.0%**	**Game: 5-19**	**26.3%**	**Reb**
FT% 1st Half	**4-6**	**66.7%**	**2nd half:**	**5-10**	**50.0%**	**Game: 9-16**	**56.3%**	**5, 4**

AUBURN	FG-A	3FG-A	FT-A	REB	PF	TP	A	TO	BLK	S	MIN
PAYNE, Allen f	0-4	0-1	0-0	1	0	0	1	1	0	0	18
CHUBB, Rob c	2-6	0-0	0-1	2	5	4	0	1	1	0	16
LANGFORD, Josh g	1-6	0-1	2-2	6	5	4	3	3	0	1	19
WALLACE, Josh g	0-4	0-0	3-4	4	3	3	4	3	0	1	35
ROSS, Earnest g	7-21	5-15	2-4	5	3	21	3	3	1	2	39
DENSON, Chris	0-2	0-1	0-0	0	0	0	0	0	0	1	5
NEYSMITH, Tony	2-5	0-0	0-1	1	0	4	0	1	0	4	22
GABRIEL, Kenny	6-10	3-6	2-3	7	1	17	2	0	2	1	27
DRUM, Jake	0-0	0-0	0-0	1	1	0	0	1	0	0	4
FORBES, Adrian	1-3	0-0	0-0	4	2	2	0	1	0	0	15
Team				4							
Totals	19-61	8-24	9-15	35	20	55	13	14	4	10	200

FG% 1st Half	**2-24**	**8.3%**	**2nd half:**	**17-37**	**45.9%**	**Game: 19-61**	**31.1%**	**DB**
3FG% 1st Half	**1-8**	**12.5%**	**2nd half:**	**7-16**	**43.8%**	**Game: 8-24**	**33.3%**	**Reb**
FT% 1st Half	**1-2**	**50.0%**	**2nd half:**	**8-13**	**61.5%**	**Game: 9-15**	**60.0%**	**2**

Officials: Ted Valentine, Patrick Evans, Lee Cassell
Technical Fouls: Auburn -- None. LSU -- None.
Attendance: 6873

LSU	**32-30 -- 62**
Auburn	**6-49 -- 55**

Game 17 - LSU 56, Arkansas 53

1/12/11 7 p.m. at Maravich Center (Baton Rouge, LA)

ARKANSAS	FG-A	3FG-A	FT-A	REB	PF	TP	A	TO	BLK	S	MIN
JOHNSON, Delvon f	4-6	0-0	2-2	5	2	10	0	1	3	2	33
POWELL, Marshawn f	7-12	0-0	1-1	6	4	15	0	0	0	0	21
CLARKE, Rotnei g	1-7	1-7	2-3	3	1	5	1	1	0	0	29
NOBLES, Julysses g	1-10	0-6	2-2	0	5	4	1	1	0	0	29
PETERSON, Jeff g	1-8	0-3	0-0	2	2	2	4	3	0	0	19
WADE, Mardracus	1-2	0-1	2-3	1	3	4	1	1	0	2	19
FARMER, Jemal	0-0	0-0	0-0	0	1	0	0	1	0	1	2
BRYANT, Glenn	1-1	0-0	1-2	2	3	3	0	0	0	0	9
BRITT, Marcus	3-7	1-3	1-1	2	3	8	2	1	0	2	22
WAITHE, Marvell	0-1	0-0	0-0	2	0	0	0	0	0	0	5
SANCHEZ, Michael	0-3	0-0	2-2	3	1	2	0	1	0	0	12
Team				6							
Totals	19-57	2-20	13-16	32	25	53	9	10	3	7	200

FG%	**1st Half**	**5-27**	**18.5%**	**2nd half:**	**14-30**	**46.7%**	**Game:**	**19-57**	**33,3%**	**DB**
3FG%	**1st Half**	**1-9**	**11.1%**	**2nd half:**	**1-11**	**9.1%**	**Game:**	**2-20**	**10.0%**	**Reb**
FT%	**1st Half**	**6-9**	**66.7%**	**2nd half:**	**7-7**	**100.0%**	**Game:**	**13-16**	**81.3%**	**1**

LSU	FG-A	3FG-A	FT-A	REB	PF	TP	A	TO	BLK	S	MIN
WHITE, Malcolm f	6-11	0-0	1-2	7	4	13	1	4	1	0	25
LUDWIG, Eddie f	1-2	0-0	1-2	1	3	3	0	0	0	0	12
STRINGER, Andre g	2-8	1-5	6-9	4	0	11	7	2	0	1	35
DERENBECKER, M. g	5-9	0-4	2-4	6	2	12	2	3	0	2	38
DOTSON, Aaron g	0-2	0-2	3-4	8	0	3	1	4	0	0	27
BASS, Chris	0-3	0-0	2-2	2	2	2	2	0	0	0	18
WARREN, Storm	1-3	0-0	0-1	5	0	2	0	0	1	2	11
Team				3							
Totals	19-48	1-13	17-31	46	14	56	14	14	3	6	200

FG%	**1st Half**	**12-28**	**42.9%**	**2nd half:**	**7-20**	**35.0%**	**Game:**	**19-48**	**39.6%**	**DB**
3FG%	**1st Half**	**1-12**	**8.3%**	**2nd half:**	**0-1**	**0.0%**	**Game:**	**1-13**	**7.7%**	**Reb**
FT%	**1st Half**	**6-13**	**50.0%**	**2nd half:**	**11-19**	**57.9%**	**Game:**	**17-31**	**54.8%**	**5**

Officials: Antinio Petty, Mike Nance, Ron Groover
Technical Fouls: Arkansas -- None. LSU -- None.
Attendance: 7023

Arkansas	**17-36 -- 53**
LSU	**31-25 -- 56**

Game 18 -- Kentucky 82, LSU 44

1/15/11 4 p.m. at Rupp Arena (Lexington, Ky.)

LSU	FG-A	3FG-A	FT-A	REB	PF	TP	A	TO	BLK	S	MIN
WHITE, Malcolm f	0-3	0-0	0-0	3	5	0	0	1	2	0	15
LUDWIG, Eddie f	3-6	1-1	0-0	4	1	7	0	1	0	0	18
STRINGER, Andre g	3-16	0-10	0-0	4	2	6	1	4	0	1	30
DERENBECKER, M. g	2-9	0-5	0-0	2	1	4	3	0	0	0	26
DOTSON, Aaron g	2-6	0-3	6-9	4	3	10	0	2	0	2	35
BASS, Chris	0-3	0-0	0-0	5	1	0	4	3	0	0	29
GREEN, Garrett	5-16	2-5	1-2	9	4	13	0	2	1	0	26
WARREN, Storm	2-5	0-0	0-1	1	0	4	0	1	2	0	13
COURTNEY, Jalen	0-1	0-0	0-0	2	0	0	0	1	0	0	8
Team				8							
Totals	17-65	3-24	7-12	42	17	44	8	15	5	3	200

FG% 1st Half	**6-33**	**18.2%**	**2nd half:**	**11-32**	**34.4%**	**Game:**	**17-65**	**26.2%**	**DB**
3FG% 1st Half	**1-12**	**8.3%**	**2nd half:**	**2-12**	**16.7%**	**Game:**	**3-24**	**12.5%**	**Reb**
FT% 1st Half	**6-10**	**60.0%**	**2nd half:**	**1-2**	**50.0%**	**Game:**	**7-12**	**58.3%**	**1,3**

KENTUCKY	FG-A	3FG-A	FT-A	REB	PF	TP	A	TO	BLK	S	MIN
HARRELLSON, Josh f	1-6	0-0	0-1	14	2	2	0	2	3	2	24
MILLER, Darius g	7-11	1-4	0-0	4	2	15	0	1	1	2	26
KNIGHT, Brandon g	7-14	5-7	0-0	6	0	19	2	1	0	2	32
LAMB, Doron g	3-7	1-2	3-3	4	2	10	5	1	0	1	22
LIGGINS, DeAndre g	6-10	3-3	0-0	1	1	15	3	0	1	2	32
POOLE, Stacey	0-1	0-0	0-0	1	1	0	0	0	0	0	4
JONES, Terrence	3-12	0-2	11-14	7	2	17	0	2	1	0	23
HOOD, Jon	1-6	0-2	0-0	4	2	2	3	0	0	1	20
POLSON, Jarrod	0-0	0-0	0-0	0	0	0	0	0	0	0	3
VARGAS, Eloy	1-3	0-0	0-0	4	1	2	0	0	0	0	14
Team				5							
Totals	29-70	10-20	14-18	50	13	82	13	7	6	10	200

FG% 1st Half	**17-36**	**47.2%**	**2nd half:**	**12-34**	**35.3%**	**Game:**	**29-70**	**41.4%**	**DB**
3FG% 1st Half	**7-12**	**58.3%**	**2nd half:**	**3-8**	**37.5%**	**Game:**	**10-20**	**50.0%**	**Reb**
FT% 1st Half	**7-11**	**63.6%**	**2nd half:**	**7-7**	**100.0%**	**Game:**	**14-18**	**77.8%**	**1,1**

Officials: J. B. Caldwell, Bert Smith, Bruce Benedict
Technical Fouls: Kentucky -- None. LSU -- None.
Attendance: 24,330

LSU	**19-25 -- 44**
Kentucky	**48-34 -- 82**

Game 19 - Ole Miss 78, LSU 51

1/22/11 12:47 p.m. at Maravich Center (Baton Rouge, LA)

OLE MISS	FG-A	3FG-A	FT-A	REB	PF	TP	A	TO	BLK	S	MIN
HENRY, Terrance f	5-6	2-3	1-1	10	2	13	0	5	1	1	32
BUCKNER, Reginald f	0-2	0-0	3-4	2	4	3	0	2	6	0	29
WARREN, Chris g	6-10	4-6	2-2	4	3	18	5	0	0	0	33
WILLIAMS, Nick g	5-6	0-0	4-5	4	2	14	4	2	0	2	32
GRAHAM, Zach g	7-9	3-3	0-0	3	3	17	2	3	0	0	22
BOGAN, Will	0-0	0-0	0-0	0	0	0	0	0	0	0	1
NELSON, Dundrecous	3-6	0-2	0-1	2	0	6	2	4	1	2	17
SHORT, Steadman	1-2	0-0	0-1	3	4	2	0	1	0	1	15
GASKINS, Trevor	1-3	1-2	0-0	2	2	3	3	1	0	0	14
WILLIAMS, Donald	0-1	0-1	0-0	0	0	0	0	0	0	0	2
COX, Demarco	0-0	0-0	2-2	1	0	2	0	0	0	0	3
Team				2							
Totals	28-45	10-17	12-16	33	20	78	16	18	8	6	200

FG%	**1st Half**	**14-25**	**56.0%**	**2nd half:**	**14-20**	**70.0%**	**Game:**	**28-45**	**62.2%**	**DB**
3FG%	**1st Half**	**3-7**	**42.9%**	**2nd half:**	**7-10**	**70.0%**	**Game:**	**10-17**	**58.8%**	**Reb**
FT%	**1st Half**	**7-9**	**77.8%**	**2nd half:**	**5-7**	**71.4%**	**Game:**	**12-16**	**75.0%**	**2**

LSU	FG-A	3FG-A	FT-A	REB	PF	TP	A	TO	BLK	S	MIN
GREEN, Garrett f	2-8	0-2	1-4	1	2	5	0	0	1	1	32
WHITE, Malcolm f	2-6	0-0	2-2	4	4	6	0	5	0	1	21
STRINGER, Andre g	3-6	3-5	2-2	1	1	11	2	2	0	0	32
DERENBECKER, M. g	4-11	2-6	4-4	5	3	14	1	1	0	4	37
DOTSON, Aaron g	1-3	0-1	3-3	2	1	5	3	3	0	1	27
BASS, Chris	0-3	0-1	0-0	1	2	0	2	2	0	0	16
LUDWIG, Eddie	0-1	0-0	1-2	0	2	1	2	1	0	0	10
COURTNEY, Jalen	1-2	1-1	0-0	0	1	3	0	0	0	0	10
WARREN, Storm	2-5	0-0	2-2	3	1	6	0	2	2	0	12
POPULIST, Daron	0-1	0-1	0-0	0	0	0	0	0	0	0	3
Team				2							
Totals	15-46	6-17	15-19	19	17	51	10	16	3	7	200

FG%	**1st Half**	**9-22**	**40.9%**	**2nd half:**	**6-24**	**25.0%**	**Game:**	**15-46**	**32.6%**	**DB**
3FG%	**1st Half**	**5-11**	**45.5%**	**2nd half:**	**1-6**	**16.7%**	**Game:**	**6-17**	**35.3%**	**Reb**
FT%	**1st Half**	**9-10**	**90.0%**	**2nd half:**	**6-9**	**66.7%**	**Game:**	**15-19**	**78.9%**	**2**

Officials: Mike Stuart, Doug Sirmons, Tracy Woodson
Technical Fouls: Ole Miss -- None. LSU -- None.
Attendance: 8060

Ole Miss	**38-40 -- 78**
LSU	**32-19 -- 51**

Game 20 -- Tennessee 75, LSU 53

1/26/11 8 p.m. at Thompson-Boling Arena (Knoxville, Tenn.)

LSU	FG-A	3FG-A	FT-A	REB	PF	TP	A	TO	BLK	S	MIN
WHITE, Malcolm f	3-9	0-0	3-5	10	1	9	0	1	1	0	26
LUDWIG, Eddie f	4-9	1-2	3-4	4	2	12	0	1	0	0	25
STRINGER, Andre g	1-8	1-8	3-5	2	2	6	3	4	0	1	36
DERENBECKER, M. g	5-11	2-7	1-1	2	1	13	2	2	0	1	36
DOTSON, Aaron g	1-5	1-3	2-2	3	3	5	3	1	0	0	26
BASS, Chris	0-1	0-1	0-0	4	0	0	2	1	0	0	19
GREEN, Garrett	3-8	0-1	0-0	3	2	6	0	2	0	0	25
POPULIST, Daron	0-1	0-1	0-0	1	0	0	0	0	0	0	3
COURTNEY, Jalen	1-1	0-0	0-0	0	0	2	0	0	1	0	4
Team				2							
Totals	18-53	5-23	12-17	31	11	53	10	12	2	2	200

FG% 1st Half	**9-30**	**30.0%**	**2nd half:**	**9-23**	**39.1%**	**Game:**	**18-53**	**34.0%**	**DB**
3FG% 1st Half	**3-12**	**25.0%**	**2nd half:**	**2-11**	**18.2%**	**Game:**	**5-23**	**21.7%**	**Reb**
FT% 1st Half	**6-9**	**66.7%**	**2nd half:**	**6-8**	**75.0%**	**Game:**	**12-17**	**70.6%**	**3**

TENNESSEE	FG-A	3FG-A	FT-A	REB	PF	TP	A	TO	BLK	S	MIN
HARRIS, Tobias f	5-12	1-2	0-0	11	2	11	2	1	0	2	24
FIELDS, John c	1-1	0-0	0-0	2	1	2	2	0	5	0	19
GOINS, Melvin g	4-8	2-5	1-1	3	0	11	6	0	1	0	22
TATUM, Cameron g	5-9	2-5	1-2	4	2	13	2	1	0	3	20
HOPSON, Scotty g	9-14	3-6	1-1	6	2	22	1	0	0	1	27
GOLDEN, Trae	1-2	0-1	0-0	1	1	2	2	1	0	1	18
MCBEE, Skylar	2-4	2-4	0-0	0	1	6	1	1	0	2	15
SUMMITT, Tyler	0-0	0-0	0-0	0	0	0	0	1	0	0	3
HALL, Kenny	2-3	0-0	0-0	3	0	4	0	0	0	0	4
PEARL, Steven	0-3	0-0	0-0	1	0	0	1	1	0	0	16
BONE, Josh	0-4	0-3	2-2	2	1	2	1	0	0	0	15
WILLIAMS, Brian	0-2	0-0	2-4	5	4	2	2	1	1	0	17
Team				1							
Totals	29-62	10-26	7-10	39	14	75	20	7	7	9	200

FG% 1st Half	**16-33**	**48.5%**	**2nd half:**	**13-29**	**44.8%**	**Game:**	**29-62**	**46.8%**	**DB**
3FG% 1st Half	**6-13**	**46.2%**	**2nd half:**	**4-13**	**30.8%**	**Game:**	**10-26**	**38.5%**	**Reb**
FT% 1st Half	**5-7**	**71.4%**	**2nd half:**	**2-3**	**66.7%**	**Game:**	**7-10**	**70.0%**	**3**

Officials: Anthony Jordan, Mike Kitts, Gary Maxwell
Technical Fouls: Tennessee -- None. LSU -- None.
Attendance: 18,991

LSU	**27-26 -- 53**
Tennessee	**43-32 -- 75**

Game 21 -- Alabama 70, LSU 46

1/29/11 7 p.m. at Coleman Coliseum (Tuscaloosa, Ala.)

LSU	FG-A	3FG-A	FT-A	REB	PF	TP	A	TO	BLK	S	MIN
WHITE, Malcolm f	3-5	0-0	0-0	0	5	6	0	0	6	0	23
LUDWIG, Eddie f	1-5	0-0	2-2	7	3	4	2	3	0	0	30
STRINGER, Andre g	4-7	2-4	3-5	1	1	13	2	1	0	1	36
DERENBECKER, M. g	4-11	2-7	0-0	2	2	10	0	3	0	2	30
TURNER, Ralston g	1-3	0-1	2-4	2	3	4	0	2	0	0	20
BASS, Chris	0-2	0-2	0-0	0	0	0	2	3	0	0	15
GREEN, Garrett	3-9	0-0	0-2	5	2	6	1	4	0	0	24
POPULIST, Daron	0-0	0-0	0-0	0	0	0	0	0	0	0	3
COURTNEY, Jalen	0-0	0-0	0-0	0	1	0	0	0	0	0	4
DOTSON, Aaron	1-3	0-1	1-2	4	3	3	0	2	0	0	16
Team				3							
Totals	17-45	4-15	8-15	24	20	46	7	18	6	3	200

FG% 1st Half	**9-24**	**37.5%**	**2nd half:**	**8-21**	**38.1%**	**Game:**	**17-45**	**37.8%**
3FG% 1st Half	**1-7**	**14.3%**	**2nd half:**	**3-8**	**37.5%**	**Game:**	**4-15**	**26.7%**
FT% 1st Half	**3-5**	**60.0%**	**2nd half:**	**5-10**	**50.0%**	**Game:**	**8-15**	**53.3%**

ALABAMA	FG-A	3FG-A	FT-A	REB	PF	TP	A	TO	BLK	S	MIN
GREEN, JaMychal f	7-14	0-0	6-8	7	3	20	1	2	0	0	23
MITCHELL, Tony f	6-14	0-3	2-2	4	1	14	0	2	0	3	29
HINES, Chris f	3-7	0-0	1-1	7	4	7	2	2	3	1	30
RELEFORD, Trevor g	4-8	0-1	2-2	5	3	10	4	1	0	0	28
DAVIS, Charvez g	1-3	1-3	3-4	5	0	6	2	1	0	1	29
HANKERSON, Charles	0-2	0-1	0-0	1	1	0	0	0	0	2	6
ENGSTROM, Carl	0-0	0-0	0-0	1	0	0	0	0	0	0	2
EBLEN, Ben	1-2	0-0	0-0	2	2	2	2	1	1	0	11
CARTER, Jason	0-0	0-0	2-2	0	0	2	0	0	0	0	1
JEFFERY, Hunter	0-1	0-1	0-0	1	0	0	0	0	0	0	3
HILLMAN, Senario	0-4	0-1	2-2	0	2	2	0	1	1	1	17
STEELE, Andrew	3-5	1-2	0-1	4	2	7	1	1	0	1	18
LUQUIRE, Justin	0-0	0-0	0-0	0	0	0	0	0	0	0	3
Team				6							
Totals	25-60	2-12	18-22	43	18	70	12	12	5	9	200

FG% 1st Half	**11-29**	**37.9%**	**2nd half:**	**14-31**	**45.2%**	**Game:**	**25-60**	**41.7%**
3FG% 1st Half	**0-5**	**0.0%**	**2nd half:**	**2-7**	**28.6%**	**Game:**	**2-12**	**16.7%**
FT% 1st Half	**7-9**	**77.8%**	**2nd half:**	**11-13**	**84.6%**	**Game:**	**18-22**	**81.8%**

Officials: Ted Valentine, Brian Shey, Don Daily
Technical Fouls: Alabama -- Greene. LSU -- White.
Attendance: 15,383

LSU	**22-24 -- 46**
Alabama	**29-41 -- 70**

Game 22 - South Carolina 64, LSU 56

2/2/11 7 p.m. at Maravich Center (Baton Rouge, LA)

S. CAROLINA	FG-A	3FG-A	FT-A	REB	PF	TP	A	TO	BLK	S	MIN
HARRIS, Damontre f	2-4	0-0	1-2	6	4	5	1	4	0	1	22
JACKSON, Lakeem f	1-6	0-0	2-3	8	0	4	4	1	0	0	29
MULDROW, Sam	2-6	0-0	2-2	4	3	6	1	1	4	0	26
GALLOWAY, Ramon g	4-7	1-3	0-0	5	4	9	1	2	0	1	27
ELLINGTON, Bruce g	6-17	3-8	5-6	2	2	20	0	3	0	1	36
RICHARDSON, Brian	3-5	2-4	0-0	0	2	8	0	0	1	0	15
SMITH, Eric	0-0	0-0	0-0	0	3	0	0	0	0	0	11
COOKE, Malik	4-5	0-1	4-4	2	2	12	0	1	1	1	23
JEFFERSON, Johndre	0-0	0-0	0-0	2	0	0	0	1	0	0	8
SLAWSON, RJ	0-0	0-0	0-0	0	1	0	0	0	0	0	3
Team				5							
Totals	22-50	6-16	14-17	34	21	64	7	13	6	4	200

FG% 1st Half	**9-22**	**40.9%**	**2nd half:**	**13-28**	**46.4%**	**Game:**	**22-50**	**44.0%**
3FG% 1st Half	**2-7**	**28.6%**	**2nd half:**	**4-9**	**44.4%**	**Game:**	**6-16**	**37.5%**
FT% 1st Half	**11-12**	**91.7%**	**2nd half:**	**3-5**	**60.0%**	**Game:**	**14-17**	**82.4%**

LSU	FG-A	3FG-A	FT-A	REB	PF	TP	A	TO	BLK	S	MIN
GREEN, Garrett f	2-3	0-1	8-11	9	1	12	0	0	0	1	28
WHITE, Malcolm f	5-11	0-0	0-1	4	2	10	0	4	1	1	26
STRINGER, Andre g	5-12	3-8	6-7	4	2	19	2	3	0	0	36
DERENBECKER, M. g	1-7	1-4	0-0	2	2	3	1	1	0	0	23
TURNER, Ralston g	1-5	0-1	0-0	0	5	2	0	2	0	0	16
BASS, Chris	0-1	0-0	0-0	2	1	0	0	0	0	1	15
LUDWIG, Eddie	1-3	0-0	0-0	6	0	2	0	0	0	1	19
WARREN, Storm	0-1	0-0	0-0	1	1	0	0	1	0	0	6
DOTSON, Aaron	3-8	1-4	1-3	3	4	8	2	3	0	1	31
Team				2							
Totals	18-51	5-18	15-22	33	18	56	5	14	1	5	200

FG% 1st Half	**8-25**	**32.0%**	**2nd half:**	**10-26**	**38.5%**	**Game:**	**18-51**	**35.3%**
3FG% 1st Half	**2-9**	**22.2%**	**2nd half:**	**3-9**	**33.3%**	**Game:**	**5-18**	**27.8%**
FT% 1st Half	**9-14**	**64.3%**	**2nd half:**	**6-8**	**75.0%**	**Game:**	**15-22**	**68.2%**

Officials: J. B. Caldwell, Ron Groover, Karl Hess
Technical Fouls: South Carolina -- None. LSU -- None.
Attendance: 7311

S. Carolina	**31-33 -- 64**
LSU	**27-29 -- 56**

Game 23 - Miss. State 58, LSU 57

2/5/11 3 p.m. at Maravich Center (Baton Rouge, LA)

MISS. STATE	FG-A	3FG-A	FT-A	REB	PF	TP	A	TO	BLK	S	MIN
SIDNEY, Renardo f	7-16	0-1	2-3	11	1	16	1	3	1	0	31
AUGUSTUS, Kodi f	3-8	0-2	4-4	4	4	10	1	2	0	1	34
STEELE, Jalen g	1-6	1-3	1-2	3	2	4	0	1	0	0	26
BOST, Dee g	2-11	1-5	4-7	5	1	9	2	5	1	1	36
BENOCK, Riley g	4-5	4-5	0-0	7	2	12	4	1	1	2	35
SMITH, Shaun	1-3	1-1	0-0	0	2	3	0	0	0	0	7
BRYANT, Brian	2-4	0-1	0-1	2	0	4	2	0	0	1	18
LEWIS, Wendell	0-0	0-0	0-0	1	1	0	0	0	0	0	12
RIEK, John	0-0	0-0	0-0	0	0	0	0	1	0	0	1
Team				5							
Totals	20-53	7-18	11-17	38	13	58	10	13	3	5	200

FG% 1st Half	**11-30**	**36.7%**	**2nd half:**	**9-23**	**39.1%**	**Game:**	**20-53**	**37.7%**
3FG% 1st Half	**5-10**	**50.0%**	**2nd half:**	**2-8**	**25.0%**	**Game:**	**7-18**	**38.9%**
FT% 1st Half	**3-5**	**60.0%**	**2nd half:**	**8-12**	**66.7%**	**Game:**	**11-17**	**64.7%**

LSU	FG-A	3FG-A	FT-A	REB	PF	TP	A	TO	BLK	S	MIN
GREEN, Garrett f	3-8	1-2	1-2	8	5	8	1	0	0	1	25
WHITE, Malcolm f	3-5	0-0	0-0	9	2	6	0	2	2	1	24
STRINGER, Andre g	6-14	3-10	0-0	3	3	15	4	2	0	3	36
DOTSON, Aaron g	3-8	1-4	3-4	4	3	10	0	1	0	0	33
TURNER, Ralston g	3-14	1-7	0-0	1	0	7	1	1	0	0	28
BASS, Chris	2-4	0-0	0-0	2	1	4	1	0	0	1	14
LUDWIG, Eddie	1-2	0-1	3-3	2	2	5	2	2	0	0	16
DERENBECKER, Matt	0-1	0-0	0-0	1	0	0	0	2	0	0	8
WARREN, Storm	1-3	0-0	0-0	7	3	2	0	3	3	1	15
POPULIST, Daron	0-0	0-0	0-0	0	0	0	0	0	0	0	1
Team				2							
Totals	22-59	6-24	7-9	39	19	57	9	13	5	7	200

FG% 1st Half	**11-29**	**37.9%**	**2nd half:**	**11-30**	**36.7%**	**Game:**	**22-59**	**37.3%**
3FG% 1st Half	**4-15**	**26.7%**	**2nd half:**	**2-9**	**22.2%**	**Game:**	**6-24**	**25.0%**
FT% 1st Half	**7-9**	**77.8%**	**2nd half:**	**0-0**	**0.0%**	**Game:**	**7-9**	**77.8%**

Officials: Doug Shows, Pat Adams, Patrick Evans.
Technical Fouls: Miss. State -- None. LSU -- None.
Attendance: 7938

Miss. State	**30-28 -- 58**
LSU	**33-24 -- 57**

Game 24 -- Ole Miss 66, LSU 60

2/9/11 8 p.m. at Tad Smith Coliseum (Oxford, Miss.)

LSU	FG-A	3FG-A	FT-A	REB	PF	TP	A	TO	BLK	S	MIN
WHITE, Malcolm f	3-6	0-0	2-6	11	3	8	0	6	0	0	25
WARREN, Storm f	5-10	0-0	0-0	1	5	10	0	0	2	1	20
STRINGER, Andre g	1-8	0-5	0-0	3	4	2	5	2	0	1	29
DERENBECKER, M. g	6-10	5-7	2-2	2	2	19	1	1	0	1	37
TURNER, Ralston g	6-10	3-7	1-2	3	0	16	3	1	1	1	37
GREEN, Garrett	0-1	0-0	0-0	3	2	0	1	2	1	0	15
BASS , Chris	0-1	0-0	0-0	0	0	0	2	0	0	0	6
LUDWIG, Eddie	2-2	0-0	0-0	4	2	4	1	2	1	1	20
POPULIST, Daron	0-3	0-2	1-2	1	1	1	0	0	0	0	5
DOTSON, Aaron	0-0	0-0	0-0	0	3	0	1	2	0	0	6
Team				2							
Totals	23-51	8-21	6-12	30	22	60	14	16	5	5	200

FG% 1st Half	**12-26**	**46.2%**	**2nd half:**	**11-25**	**44.0%**	**Game:**	**23-51**	**45.1%**
3FG% 1st Half	**3-9**	**33.3%**	**2nd half:**	**5-12**	**41.7%**	**Game:**	**8-21**	**38.1%**
FT% 1st Half	**5-8**	**62.5%**	**2nd half:**	**1-4**	**25.0%**	**Game:**	**6-12**	**50.0%**

OLE MISS	FG-A	3FG-A	FT-A	REB	PF	TP	A	TO	BLK	S	MIN
HENRY, Terrance f	2-6	0-0	1-2	6	2	5	1	1	0	0	28
BUCKNER, Reginald f	2-4	0-0	2-8	7	3	6	0	3	0	2	30
WARREN, Chris g	7-19	3-8	9-9	2	2	26	3	4	0	2	39
WILLIAMS, Nick g	1-4	0-1	1-2	5	1	3	1	1	0	1	19
GRAHAM, Zach g	6-14	1-4	4-4	5	0	17	2	0	0	0	36
NELSON, Dundrecous	1-2	0-1	0-0	1	1	2	0	1	0	1	9
SHORT, Steadman	0-0	0-0	2-5	2	1	2	0	1	1	0	18
GASKINS, Trevor	2-5	1-2	0-0	4	2	5	2	1	0	0	21
Team				7							
Totals	21-54	5-16	19-30	39	12	66	9	12	1	6	200

FG% 1st Half	**9-25**	**36.0%**	**2nd half:**	**12-29**	**41.4%**	**Game:**	**21-54**	**38.9%**
3FG% 1st Half	**2-9**	**22.2%**	**2nd half:**	**3-7**	**42.9%**	**Game:**	**5-16**	**31.3%**
FT% 1st Half	**13-24**	**54.2%**	**2nd half:**	**6-6**	**100.0%**	**Game:**	**19-30**	**63.3%**

Officials: Anthony Jordan, Mike Nance, Tim Higgins
Technical Fouls: Ole Miss -- None. LSU -- None.
Attendance: 2,112

LSU	**32-28 -- 60**
Tennessee	**33-33 -- 66**