BRAVEFLEXIBLE FOCUSEDDEDICATED POWERFULSTRONG

SABRINA FRANCESCHELLI 2009 NCAA ALL-AMERICAN

SUMMER HUBBARD

KAYLA ROGERS 2009 NCAA ALL-AMERICAN

SUSAN JACKSON EIGHT-TIME NGAA ALL-AMERICAN 2009 NGAA VAULT RUNNER UP 2008 NGAA VAULT NATIONAL CHAMPION

1

-



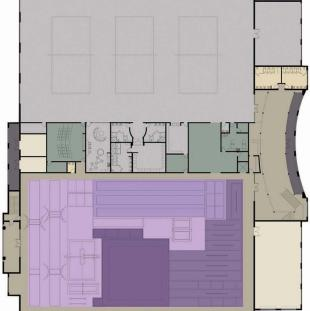
THE FUTURE OF LSU GYMNASTICS

VAULTING



SHARED SPACE

MECHANICAL/ BUILDING STORAGE





Introduction

- Table of Contents/Credits
- Back-to-Back NCAA Super Six
- Appearances Quick Facts 4
- Media Guidelines/www.LSUsports.net Roster Breakdown 6
- Radio/TV Roster 7

This is LSU

- LSU Gymnastics Practice Facility 8
- Pete Maravich Assembly Center 10
- Athletic Training 12 13 Strength and Conditioning
- 14 Academic Success
- 16 Academic Center for Student-Athletes
- 18 Campus Life
- 20 LSU Gymnastics in the Community
- 22 The City of Baton Rouge
- 23 The State of Louisiana
- 24 A Championship Tradition
- 26 LSU Greats
- 28 Prominent LSU Alumni 30 Why LSU
- President/Board of Supervisors 31 32 Chancellor/Faculty Representative
- 33 Director of Athletics

Credits

The 2010 LSU gymnastics media guide is a product of the LSU Sports Information Department.

2010 Season Preview

Season Preview 34 36

2010 Opponents

Tigers

38	Sabrina Franceschelli
40	Summer Hubbard
42	Susan Jackson
44	Kayla Rogers
46	Samantha Engle
48	Nikki Lyons
49	Gloria Johnson
50	Ashley Lee

- Kaleigh Dickson 51 Ericka Garcia
- 52 53 Janelle Garcia
- 54 Shelby Prunty
- 55 Lainie Fleming

Coaches

- 56 Head Coach D-D Breaux
- 59 Assistant Coach Bob Moore Assistant Coach Philip Ogletree 60
- 61 Support Staff

Editor	Jake Terry
Layout & Design	Courtney Wilburn
	Kenli Langlois

2009	Season Review	eason Review
67	Sassan Daviow	Forcon Doviow

02	JEASOII REVIEW
64	2009 Team Results
65	2009 Individual Results

History

68	National Champions
70	All-Americans
74	Team Championships
75	SEC Honors
76	All-SEC Performers
78	Academic All-Americans
79	SEC Academic Honor Roll
80	All-Time Letterwinners

Records

81	Perfect 10.00
82	All-Time Individual Event Scores
83	All-Time Team Event Scores
84	Year-by-Year Results
90	All-Time Opponent Records
92	All-Time Postseason Results

Photography	Steve Franz,
	Chris Parent,
	Scott Bruhn
Printing	EBSCO Printing

BACK-TO-BACK NCAA SUPER SIX APPEARANCES

LSU FOLLOWED UP A PHENOMENAL 2008 SEASON WITH A BANNER YEAR IN 2009

In fact, the last two seasons might be the best back-to-back seasons in LSU history. After reaching the program's first NCAA Super Six at the 2008 NCAA Championships LSU repeated as NCAA Super Six participants in 2009 and set a school record with six Tigers earning All-America honors, including a record-tying four Tigers receiving First-Team All-America honors. LSU scored a 196.300 in the NCAA Championship preliminary round to move past Stanford and earn a spot in the Super Six for the second-straight year.

Two nights later, senior Ashleigh Clare-Kearney made LSU history by winning two individual national titles. With her teammates and coaches giving support, Clare-Kearney leapt her way to a vault national title and followed that by claiming the floor exercise title. Not only did Clare-Kearney win the vault title, but Susan Jackson finished right behind her to give LSU the top two places in the event for the first time in school history.

It truly was a banner year in LSU gymnastics in 2009 as the Tigers repeated as Central Regional champions, won two individual national titles, earned 10 All-America honors among six gymnasts and capped the season with a second-straight appearance in the national championship meet - the Super Six.

SABRINA FRANCESCHELLI 2009 All-American in the all-around

LSU

SUSAN JACKSON 2008 Vault National Champion 2009 Vault Runner Up Eight-time All-American



KAYLA ROGERS 2009 All-American on floor

> SUMMER HUBBARD Two-time All-American on bars

Quick Facts

Gymnastics Information

Head Coach: D-D Breaux, 33rd season Alma Mater: LSU, 1976 Career Record: 562-339-7 (.623)

Assistant Coaches: Bob Moore, 11th season (Samford, 1976) Philip Ogletree, 10th season (Georgia State, 1992)

Team Information

2009 Overall Record: 24-12 2009 Postseason Record: 8-7 2009 SEC Record/Finish: 4-2/4th 2009 NCAA Central Regional Finish: 1st 2009 NCAA Championships Finish: 6th Letterwinners Returning/Lost: 8/5 Newcomers: 5

Media Information

 Gymnastics SID:
 Jake Terry

 SID Office Phone:
 (225) 578-8226

 SID Fax:
 (225) 578-1861

 Terry's Office Phone:
 (225) 578-4758

 Terry's Cell Phone:
 (225) 603-5910

 Terry's E-mail Address:
 jterry9@lsu.edu

 Website:
 www.LSUsports.net

University Information

Location: Baton Rouge, La.
Founded: 1860
Enrollment: 29,317
Nickname: Tigers or Fighting Tigers
Colors: Purple (PMS 268) and Gold (PMS 123)
Mascot: Mike VI (live Bengal Tiger)
Home Facility (Capacity): Pete Maravich Assembly Center (13,215)
Conference: Southeastern

University Administration

President: Dr. John V. Lombardi
Chancellor: Dr. Michael V. Martin
Faculty Representative: Dydia DeLyser

Athletics Department

LSU Vice Chancellor/Athletics Director: Joe Alleva
Senior Associate AD/Operations: Verge Ausberry
Senior Associate AD/Business: Mark Ewing
Senior Associate AD/SWA: Judy Southard
Senior Associate AD/External Relations: Herb Vincent
Senior Associate AD/Compliance: Bo Bahnsen
Associate AD/Operations: Eddie Nunez
Associate AD/Student Services: Miriam Segar
Assistant AD/Facility Services: Ronnie Haliburton
Assistant AD/Ticket Manager: Brian Broussard

Sports Information

Associate AD/SID: Michael Bonnette	
Senior Associate SID: Kent Lowe	
Senior Associate SID: Bill Franques	
Associate SID: Matt Dunaway	
Associate SID: Bill Martin	
Associate SID: Will Stafford	
Graduate Assistant SID: Jake Terry	
Publications Director: Jason Feirman	
Graphic Design Coordinator: Krystal Bennett	

Graphic Design Coordinator: Courtney Wilburn Photography Coordinator: Steve Franz Administrative Secretary: Pat Fredericks

Sports Information Addresses

Mailing Address: LSU Sports Information P.O. Box 25095 Baton Rouge, LA 70894

Overnight Address:

LSU Sports Information Fifth Floor, Athletics Admin. Bldg. Nicholson Dr. at North Stadium Dr. Baton Rouge, LA 70803

Television

Director of Television: Kevin Wagner	
Manager of Television: John Schiebe	
Television Producer: David Landry	

Phone Directory

Athletics Department: (225) 578-8001 Sports Information Office: (225) 578-8226 LSU Gymnastics Office: (225) 578-5050

Live Stats/Video

Live statistics and video will be available at all LSU gymnastics home meets. To view the stats and video, log on to www. LSUsports.net prior to the meet.

Internet Audiocast

Mike Smith, "Voice of LSU Gymnastics"

Jewel Fourrier

Mike Smith and Jewel Fourrier will once again provide live audio accounts of each road meet this season. Anyone can listen in by logging on to www.LSUsports.net. Each broadcast will begin five minutes prior to the start of the meet as Smith and Fourrier will provide pre-meet analysis. Smith will also conduct a post-meet interview with head coach D-D Breaux.



D-D Breaux with Mike Smith after a meet on an audiocast.



The Official Website of LSU Athletics

- Meet previews and reviews, practice notes, live stats and video highlights
- Player and coach profiles, GameDay information and photo galleries
- Exclusive articles, interviews and breaking news
- Live video, live audio and on-demand highlights in the Geaux Zone

Media Information

The 2010 LSU gymnastics media guide is a source of information for the news media. Additional information is available upon request from the LSU Sports Information Office. News releases, photographs and video tape will be made available to accredited members of the media. The LSU Sports Information Office is located on the fifth floor of the Athletic Administration Building.

Media Credentials

Media credentials for all gymnastics meets should be requested at least 24 hours in advance by contacting Jake Terry at (225) 578-4758. Credentials may be picked up at the press will call located in the Northeast Corridor of the Pete Maravich Assembly Center or in advance at the LSU Sports Information Office located on the fifth floor of the LSU Athletic Administration Building.

Media Services

Media services include weekly press releases that provide updated individual and team statistics as well as individual and team notes for general use. During the meets the Sports Information Office will provide updated statistics, media guides and opponent information. Complete books, including all meet results, will be provided at least 15 minutes after the conclusion of the meet. For fax or e-mail requests please contact Jake Terry prior to the meet.

Practices

Practices are held from 2-5 p.m. Monday through Friday at the gymnastics practice facility inside the LSU Fieldhouse. Interviews may be conducted prior to or following practice. All interviews involving coaches and student-athletes must be requested beforehand by contacting Jake Terry.

Mailing Address

LSU Sports Information P.O. Box 25095 Baton Rouge, LA 70894

Overnight Mailing Address

LSU Sports Information LSU Athletics Admin. Building North Stadium Dr. at Nicholson Dr. Baton Rouge, LA 70894 Phone: (225) 578-8226

SID Contact Information

Gymnastics Contact: Jake Terry Work Phone: (225) 578-4758 Cell Phone: (225) 603-5910 E-mail Address: jterry9@lsu.edu Fax: (225) 578-1861

LSUsports.net

As the official website of LSU Athletics, LSUsports.net provides complete and up-to-the-minute information about all 20 of LSU's varsity athletic teams to both fans and media around the nation.

Roster Breakdown

2010 Alphabetical Roster

NAME	EVENTS	HT.	CLEXP.	HOMETOWN/HIGH SCHOOL OR PREVIOUS SCHOOL (CLUB)
Kaleigh Dickson	All-Around	5-0	FrHS	Oldsmar, Fla./Academy of the Holy Names (LaFleur's)
Samantha Engle	All-Around	5-2	Jr2L	Plano, Texas/Spring Creek Academy (Metroplex)
Lainie Fleming	Uneven Bars	5-7	FrHS	Glendale, Calif./Mayfield HS (Club Champion)
Sabrina Franceschelli	All-Around	5-3	Sr3L	Roslindale, Mass./Another Course to College (Massachusetts)
Ericka Garcia	All-Around	5-1	FrHS	Mexico City, Mexico/Preparatoria No. 3 (Regio Club Gimnastico)
Janelle Garcia	All-Around	5-0	FrHS	Miami, Fla./A Beka Academy (Orlando Metro Gym)
Summer Hubbard	All-Around	4-11	Sr3L	St. Petersburg, Fla./St. Petersburg HS (Tampa Bay Turners)
Susan Jackson	All-Around	5-0	Sr3L	Spring, Texas/Klein HS (Brown's Houston)
Gloria Johnson	All-Around	5-3	So1L	Baton Rouge, La./Dunham HS (Elite Gymnastics)
Ashley Lee	All-Around	5-5	So1L	Vacaville, Calif./Vanden HS (Elite Gymnastics)
Nikki Lyons	All-Around	5-3	So1L	Mountaintop, Pa./Crestwood HS (Northeast)
Shelby Prunty	All-Around	5-4	FrHS	Hanover Park, Ill./Bartlett HS (IGI Gymnastics)
Kayla Rogers	All-Around	5-1	Sr3L	Liberty, Mo./Liberty HS (GAGE)

Coaches HEAD COACH

LSU

THIS IS LSU PREVIEW TIGERS COACHES REVIEW HISTORY RECORDS

> D-D Breaux (LSU, 1976) - 33rd Season

> ASSISTANT COACHES Bob Moore (Samford, 1976) -11th Season Philip Ogletree (Georgia State, 1992) - 10th Season

Roster Breakdown

FRESHMEN (5) Kaleigh Dickson Lainie Fleming Ericka Garcia Janelle Garcia Shelby Prunty

SOPHOMORES (3)

Gloria Johnson Ashley Lee Nikki Lyons

JUNIORS (1) Samantha Engle

SENIORS (4)

Sabrina Franceschelli Summer Hubbard Susan Jackson Kayla Rogers

Tigers By State/Country

CALIFORNIA (2)

Lainie Fleming – Glendale Ashley Lee – Vacaville

FLORIDA (3)

Kaleigh Dickson - Oldsmar Janelle Garcia - Miami Summer Hubbard - St. Petersburg

ILLINOIS (1) Shelby Prunty – Hanover Park

LOUISIANA (1) Gloria Johnson – Baton Rouge MASSACHUSETTS (1) Sabrina Franceschelli – Roslindale

MISSOURI (1) Kayla Rogers – Liberty

PENNSYLVANIA (1) Nikki Lyons – Mountaintop

TEXAS (2) Samantha Engle - Plano Susan Jackson - Spring

MEXICO (1) Ericka Garcia – Mexico City ALL-SEC RETURNEE (1) Susan Jackson

ALL-AMERICA RETURNEES (4)

Sabrina Franceschelli Summer Hubbard Susan Jackson Kayla Rogers

Pronunciation Guide

Kaleigh Dickson	Kay-lee
Sabrina Franceschelli	Fran-sis-shell-e
Janelle Garcia	Juh-NELL
Shelby Prunty	Pruhn-tee
D-D Breaux	

Radio/TV Roster



Kaleigh Dickson AA • 5-0 • Fr.-HS Oldsmar, Fla.



Samantha Engle AA • 5-2 • Jr.-2L Plano, Texas



Lainie Fleming UB • 5-7 • Fr.-HS Glendale, Calif.



Sabrina Franceschelli AA • 5-3 • Sr.-3L Roslindale, Mass.



LSU

INTRO THIS IS LSU PREVIEW TIGERS COACHES



Ericka Garcia AA • 5-1 • Fr.-HS Mexico City, Mexico



Janelle Garcia AA • 5-0 • Fr.-HS Miami, Fla.



Summer Hubbard AA • 4-11 • Sr.-3L St. Petersburg, Fla.



Susan Jackson AA • 5-0 • Sr.-3L Spring, Texas



Gloria Johnson AA • 5-3 • So.-1L Baton Rouge, La.



Ashley Lee AA • 5-5 • So.-1L Vacaville, Calif.



Nikki Lyons AA • 5-3 • So.-1L Mountaintop, Pa.



Shelby Prunty AA • 5-4 • Fr.-HS Hanover Park, III.



Kayla Rogers AA • 5-1 • Sr.-3L Liberty, Mo.




D-D Breaux Head Coach 33rd Season



Bob Moore Assistant Coach 11th Season



Philip Ogletree Assistant Coach 10th Season



LSU Gymnastics — PRACTICE FACILITY



- 18,143 square feet of training space
- Private locker room
- Squad meeting room
- Self-contained training areas for each apparatus

Amenities

- Trench bar
- 2 sets of uneven bars
- Tramp-bar
- Foam pit landing from uneven bars
 Conditioning/Aerobic room
- 2010 LSU GYMNASTICS MEDIA GUIDE



The Tigers compete in the nationally renowned Pete Maravich Assembly Center. Our gymnasts train in one of the nation's best facilities as well.

The LSU gymnastics team moved into the newly renovated training area in the LSU Field House in the fall of 2000. Located in the midst of LSU's state-of-theart athletics complexes, the gymnastics facility includes a locker room, squad room and 18,143 square feet of training space. There is an equipment room, sound room and conditioning/aerobic room. Large glass windows allow onlookers to view the Bernie Moore Track Stadium, legendary Tiger Stadium, the Pete Maravich Assembly Center and the beautiful landscaping of the LSU campus.



In-gym rehabilitation and conditioning area



LSU's 18,143 square foot practice facility



Pete Maravich ASSEMBLY CENTER -

Paramount to the success of an intercollegiate program is a first-class facility, and the Tigers have just that in the Pete Maravich Assembly Center.

For over 30 years the "PMAC" has been home to some of the finest gymnastics competitions in the nation, and LSU has been nearly unbeatable in the facility as the Tigers have earned a 230-50-3 record since the program first started in 1975 for a winning percentage of nearly 82 percent.

The PMAC has served as the host site for three SEC Championships and nine NCAA Regional Championships, the last of which came in 2008 and helped propel LSU to its first ever NCAA Super Six. Seating 13,215 spectators, the massive \$11.5 million building has competed with neighboring Tiger Stadium as the most visible structure on the LSU campus since its completion in 1971.

Originally named, "The Assembly Center," in 1988 Louisiana Governor Buddy Roemer signed legislation changing the official name of the building to the Pete Maravich Assembly Center in honor of the former LSU basketball legend who had died earlier that same year.

The PMAC also serves as home to both the LSU men's and women's basketball teams, as well as the volleyball program.

In addition to the normal seating configuration, a proscenium stage

can be lowered into place at the north end allowing some 4,500 seats for theatrical productions. An additional 1,000 seats can be placed on the floor for graduations, convocations, lectures, concerts or other special events.

Several renovations have recently been completed to keep the PMAC as one of the top facilities in the Southeastern Conference. In 2004, the upper concourse was remodeled to include exhibits, displays and interactive kiosks documenting LSU sports history in the PMAC. In 2006, new seating was installed, and in 2008 a new multi-million dollar high definition video replay system was installed in the scoreboard.

Top Gymnastics Attendance Figures in Maravich Center History

RANK	ATTENDANCE	OPPONENT	DATE	RESULT	SCORE
1.	7,717	Alabama	2/22/08	L	196.300-196.125
2.	6,170	North Carolina State	3/7/09	W	197.150-195.725
З.	5,076	Georgia	2/24/95	L	197.095-196.175
4.	4,369	Georgia	1/16/09	L	196.850-195.950
5.	4,170	Alabama	1/23/04	L	197.600-196.750
6.	4,155	Alabama	2/18/94	Т	194.925-194.925
7.	4,122	Georgia	1/24/97	Т	196.425-196.425
8.	4,088	Centenary	3/18/05	W	196.900-190.375
9.	4,022	Kentucky	1/23/98	W	194.975-192.775
10.	4,012	Georgia	2/11/05	W	196.375-195.525
11.	4,003	Florida	2/7/97	L	195.475-195.500
12.	3,932	IIIChicago, New Hampshire, W. Michigan	3/4/05	1st	196.175 (LSU)
13.	3,764	Georgia	2/2/07	L	197.425-196.450
14.	3,646	Super Six Challenge	1/6/06	4th	193.900 (LSU)
15.	3,343	Washington	3/7/08	W	196.550-195.175
16.	3,320	Florida	2/23/07	L	197.200-197.050
17.	3,248	Georgia	1/29/93	L	194.900-190.800
18.	3,127	Florida	2/6/09	W	196.800-195.825
19.	3,048	Alabama	2/4/00	W	196.325-196.250
20.	3,045	Arkansas	2/27/09	W	196.150-195.800





The newly renovated Maravich Center concourse contains exhibits, displays and interactive kiosks to document the histories of the sports that participate in the Maravich Center.





LSU GYMNASTICS YEAR-BY-YEAR HOME RECORD

YEAR	MEETS	RECORD	PERCENTAGE
1975	3	5-0	1.000
1976	4	8-0	1.000
1977	5	6-0	1.000
1978	5	7-0	1.000
1979	5	11-1	.917
1980	6	9-0	1.000
1981	4	7-1	.875
1982	5	5-0	1.000
1983	3	3-0	1.000
1984	3	3-0	1.000
1985	6	2-4	.333
1986	5	8-1	.889
1987	5	6-0	1.000
1988	6	11-1-1	.846
1989	6	8-1	.889
1990	5	5-0	1.000
1991	5	2-3	.400
1992	6	4-8	.333
1993	5	9-3	.750
1994	3	3-0-1	.875
1995	5	5-2	.714
1996	5	8-4	.667
1997	5	3-1-1	.700
1998	6	8-3	.727
1999	6	11-2	.846
2000	5	5-0	1.000
2001	5	7-1	.875
2002	7	12-0	1.000
2003	4	2-2	.500
2004	6	10-1	.909
2005	6	8-0	1.000
2006	8	9-7	.563
2007	6	4-2	.667
2008	7	11-1	.917
2009	5	5-1	.833
Total	181	230-50-3	.818

INTRO PREVIEW TIGERS COACHES REVIEW HISTORY

RECORDS

LSU



Athletic TRAINING

Rehabilitation Graduate assistant athletic trainers monitor the health of LSU gymnasts in rehabilitation rooms.

LSU boasts the largest and most complete athletic training facilities in all of collegiate athletics with both the Operations Center and the Broussard Center for Athletic Training in Tiger Stadium. Both are furnished with the latest in technology and equipment. The Operations Center training room features a full view of the practice fields, two hot/cold jacuzzis and an underwater treadmill. The Broussard Center includes an on-site x-ray room, an in-house pharmacy, as well as the largest hydrotherapy pool in both collegiate and professional sports and is one of the few collegiate training centers with a full-service pharmacy and a full-service vision center.



Hydrotherapy Treatment

An integral part of rehabbing and developing LSU student-athletes is the operations center's hot/cold jacuzzis and underwater treadmill in a fully equipped Hydrotherapy room.

Broussard Athletic TRAINING CENTER

The two story, 22,000 square foot facility contains 20 treatment tables with the newest forms of modalities available, 14 taping stations, a 1,600 square foot rehabilitation area which contains the latest rehabilitation equipment including the Cybex Norm, Woodway treadmills and Body Master select rise equipment. LSU's multi-million dollar athletic training facility is named in honor of Dr. Martin J. Broussard (left), the legendary trainer whose career spanned over 40 years at LSU.





Strength

Strength and conditioning can be the heart and soul of an athletic program's success, and LSU has taken great strides to improve its strength program and facilities. LSU student-athletes enjoy one of the finest strength and conditioning facilities in the nation with a 10,000-square foot weight room located on the North side of Tiger Stadium. The weight room features the latest in both strength training and cardiovascular training equipment.

Amenities

- 28 multi-purpose power stations
- 36 assorted selectorized machines
- 10 dumbbell stations with two sets of 5-180 pound free weights
- Custom made equipment by Body Masters
 and Eleiko





Academic SUCCESS

Critical to the development of an athlete as a student is an academic facility and capable staff that serves all of the athletes' needs and furthers her progress. The Cox Communications Academic Center for Student-Athletes, a state of the art facility with outstanding operations and staff, is responsible for overseeing the educational development and progress toward graduation for all student-athletes. The staff acts as a liaison between the student-athlete and the academic communities and ensures that student-athletes comply with academic rules established by the University, NCAA and Southeastern Conference. The staff also coordinates academic programs designed to assist student-athletes in acquiring a quality education.

"The development of the student is as critical as the development of the athlete." LSU Head Coach D-D Breaux

FACILITY BUILT BY THE TIGER ATHLETIC FOUNDATION



GRADUATION

Ashleigh Clare-Kearney received her diploma in the summer of 2008 with a degree in English. Along with athletic success and community service, one of coach D-D Breaux's three parts of the student-athlete triangle is academic success that culminates in her gymnasts graduating every year. Clare-Kearney is now a graduate student in Sport Management.

2009 SEC Academic Honor Roll

c

L

Since the Southeastern Conference began naming gymnasts to the academic honor roll in 1987, LSU has placed 129 gymnasts on the honor roll, including five Tigers in 2009. Members of the SEC Academic Honor Roll are required to maintain a cumulative 3.0 GPA or better over the previous academic year (Fall-Spring-Summer). Since 1991, LSU has also produced 95 Academic All-Americans, including three Tigers in 2009.

STUDENT-ATHLETE	CLASS	MAJOR
Ashleigh Clare-Kearney	Senior	Sport Management
Sabrina Franceschelli	Junior	Elementary Education
Susan Jackson	Junior	General Studies
Lauren Klein	Senior	Biological Sciences
Kayla Rogers	Junior	Biological Sciences

Academic - SUCCESS

Academic Staff



Dr. Kenneth Miles



lean lacksor Administrative Program Specialis



Dr. Mary Boudreaux f Academic Affair



Leah Saal



Richard Capone Technology Manager



lason Shaw lennifer Timmer utorial Coordinato Associate Director for Studen Learning/Learning Specialist



Walter Holliday Assistant Directo

Derek Cowherd





Becca Hubbard Associate Director for Health and Wellness



Carole Walker





Be the premier provider of student-athlete support services nationally and internationally.

Mission

Vision

The Cox Communications Academic team of LSU is committed to personal growth, academic guidance/ support, and the holistic development of each student-athlete and the quality of their experience.

Values

 Accountability Commitment

Goals and Objectives

- 1. To preserve the academic integrity
- 2. To graduate our studentathletes
- 3. To assist all studentathletes with career planning
- 4. To abide by all NCAA, SEC, and institutional rules and regulations

Integrity

- Diversity
- Teamwork Citizenship

GO ONLINE: LSUsports.net/acsa




The 1,000-seat auditorium is used through the year as a classroom and lecture hall. Each seat in the auditorium has space for a laptop and a modem hookup, providing each student unlimited learning opportunities. The auditorium also contains a movie theatre size screen to aid professors with lectures and classroom activities.

Academic Center FOR STUDENT-ATHLETES -

Study Area

Included in the 54,000 square feet of the Academic Center are individual study areas as well as 14 private computer rooms for studentathletes to work one-on-one with tutors or by themselves.





Computer Stations

Throughout the Academic Center are 300 computer stations, providing student-athletes with a quiet working environment for research, writing and studying.





A \$15 million renovation to the Gym Armory in 2002 not only made it among the nation's premier academic centers, but put it at the forefront. Improvements to the existing center give LSU student-athletes the best opportunity for success by providing access to the latest technology, as well as an array of expanded services.

Amenities

- 54,000 square feet of working space
- ▶ 300 computer workstations
- 14 private computer rooms in a state-of-the-art computer lab
- Additional study rooms and classrooms for private or group study
- Electronic scheduling of tutoring sessions
- A 1,000-seat auditorium for classes and lectures



Campus LIFE

Location: Baton Rouge, La. Founded: January 2, 1860 Enrollment: 29,317 President: Dr. John V. Lombardi Major Fields for Bachelor's Degrees: 72 Major Fields for Master's Degrees: 72 Major Fields for Doctoral Degrees: 54



LSU's Memorial Tower (top main photo) was one of the first structures completed on the present campus and sits east of the quadrangle (above, left). It represents the University as a memorial to those who

gave their lives during World War I. Although it currently houses the LSU Anglo-American Art Museum, plans are in process to return Memorial Tower to a military museum as originally intended. The University lakes (above, right) on the LSU campus give various recreational options.

Louisiana State University and Agricultural & Mechanical College has, throughout its 145year history, served the people of Louisiana, the region, the nation, and the world. LSU is creating a revolution, one of pervasive change and advancement. For the past five years, the focus of the LSU community has been an increased commitment to excellence. Our progress has been dramatic and shows no sign of stopping.

Having witnessed many of yesterday's possibilities become today's tangible realities, the LSU community set forth to capitalize on its success. The goal was to improve our standing as a nationally competitive flagship university. Following intense discussions among the LSU Board of Supervisors, campus administrators, faculty, and student leaders, the objectives required to reach this status crystallized, providing the impetus for LSU's National Flagship Agenda.



CAMPUS APARTMENTS

The Tigers' Home Away From Home

LSU has 18 residence halls with architectural styles ranging from a Renaissance style typical of the older core of the campus to modern highrise buildings. Above is the newest addition, the highly popular East Campus and West Campus apartments, co-ed dormitories that include furnished rooms with connecting suites and e-mail workstations in the lobby, all within a short walk from the dining hall.



Amenities

- Dining Halls
- Weekly Housekeeping
- Cable TelevisionHigh-Speed Internet
- Mail Service
- Card Access
- Facility Repairs
- Security
- Telephone Services
- Furnished
- Washer/Dryer
- Microwave



Gymnastics IN THE COMMUNIITY

The team volunteered at the annual Muscular Dystrophy Association of Greater Baton Rouge telethon in the fall by answering phones to take donations at the Hilton Capitol Center in downtown Baton Rouge.



Members of the team participated in the 14th annual LSU Halloween BOOzar to play games with and pass out treats to local children.



Working with Habitat for Humanity, the Tigers helped raise the foundation of a house destroyed by Hurricane Katrina in New Orleans' Ninth Ward.



This fall, the Tigers helped sponsor and also participated in the kid's bike race presented by Wheels to Succeed. The Tigers annually help with this event that is held outside the Carl Maddox Field House on campus.

Community OUTREACH

LSU gymnastics provides an opportunity to achieve athletic success while also getting a head start on the most important game of all - the game of life.

Job Experience

Student-athletes at LSU take full advantage of their summers by developing skills in their field of study. Gymnasts spend most of their summer participating in jobs that relate to their major, like working at ...

- Hospitals
- Physical therapy centers
- Public relations firms
- Building contractors
- Restaurant
- management
- Engineering firms
- Accounting offices

Shaquille O'Neal CHAMPS/Life Skills

"Through workshops, service projects, and social events, CHAMPS, brings LSU student-athletes information that will prepare them for the biggest game of all - the game of life!"

-SHAQUILLE O'NEAL, LSU ALL-AMERICAN & 13-TIME NBA ALL-STAR

The CHAMPS (Challenging Athletes Minds for Personal Success)/Life Skills program was developed by the NCAA to help prepare studentathletes for the challenges of life beyond the playing field.

How Can CHAMPS Help?

By focusing on "real life" skills and personal development, the CHAMPS Program not only assists the student-athletes with meeting daily challenges, but also enhances student-athlete's growth in their college years and beyond.

CHAMPS at LSU


The CHAMPS/Life Skills program at LSU is operated out of the Academic Center for Student Athletes, and the focus of the program is on five commitments viewed as critical to personal growth.



Mike Mallet Director for the CHAMPS/Life Skills program



Jade Jenkins Assistant Director for the CHAMPS/Life Skills program



Baton ROUGE

Distance Chart from Baton Rouge (BASED ON 70 MPH SPEED):

Atlanta, Ga	7 hours
Biloxi, Miss	2 hours
Birmingham, Ala.	6 hours
Dallas, Texas	
Houston, Texas	4 hours

Jackson, Miss	2 ^{1/2} hours
Jacksonville, Fla	8 ^{1/2} hours
Little Rock, Ark	6 hours
Mobile, Ala	3 hours
Monroe, La.	2 ^{1/2} hours

rs	New Orleans, La	1 hour
Irs	Orlando, Fla	10 hours
	Pensacola, Fla	4 hours
	Shreveport, La	4 hours
irs		

Hospitality and comfort are a Southern tradition practiced to perfection around Baton Rouge. Minutes from the city, ancient moss-draped oaks, fragrant honeysuckle, formal gardens and the finest examples of Southern architecture await. Combine this with the excitement of the mighty Mississippi River, Cajun music and a gournet meal that is topped with freshly brewed cafe-au-lait at one of Baton Rouge's fine restaurants. So what does the future hold? Baton Rouge is now one of the fastest growing cities in the South -- a bustling Metropolis of cutting edge technology companies, high-powered law firms and forward thinking city leaders who passionately support the arts and promote the local economy. Old Man River just got an upgrade. Yes, this is one city that's rolling on the river.

Proximity

Baton Rouge is just an hour away from the French Quarter in New Orleans and even closer to the million-acre Atchafalaya Swamp, which is called one of the biggest fishing ponds in the country.





Louisiana THE PELICAN STATE



Louisiana, one of America's most culturally and geographically diverse states, is located in the heart of the Deep South. Adjacent to the Gulf of Mexico and dotted with hundreds of lakes and bayous, Louisiana is home to all types of terrain from swamps and marshes to lush forests and gentle hills.

Unique Culture

Louisiana is home to Mardi Gras, a two-week party that includes more than 60 parades and millions of visitors from around the world. All year long New Orleans Jazz, Creole culture, stately riverboats and some of the finest cuisine in the world is mixed into the diverse and renowned culture of Louisiana.

Cuisine ►

Foods like boiled crawfish, jambalaya, shrimp etouffee and gumbo make the cajun and creole cuisine of Louisiana the envy of the nation.



INTRO
THIS IS LSU
PREVIEW
TIGERS
COACHES
REVIEW
HISTORY
RECORDS

Championship TRADITION

The Nation's Elite Teams



BASEBALL

The Team of the 90s returned to the top of 21st-century college baseball as LSU brought home a sixth national championship in its first season at New Alex Box Stadium. The Tigers knocked off top-seeded Texas in the best-of-three College World Series championship series and were sparked by a 14-game postseason winning streak. Third-year head coach Paul Mainieri was the unanimous choice for National Coach of the Year as LSU finished the season with a 56-17 record, a Southeastern Conference regular season title and an SEC Tournament title.

MEN'S BASKETBALL

The LSU men's basketball team captured its fourth SEC Western Division title this decade and won the Southeastern Conference regular season championship with a 13-3 record, winning the title by three games under first-year head coach Trent Johnson. LSU was 27-8 on the year and advanced to the second round of the NCAA championships. Johnson was the consensus choice as SEC Coach of the Year and a finalist for three national coach of the year honors.

GYMNASTICS

The gymnastics team continued to show it is one of the nation's elite programs in 2009 by advancing to the Super Six after capturing the NCAA Central Regional for the second year in a row. The regional championship marked the Tigers' sixth overall, and the Super Six berth was the team's second straight. LSU has now made 25-consecutive postseason appearances.


TRACK & FIELD

The Tigers earned a pair of top-five finishes in NCAA competition with a fourth-place finish at the NCAA Indoor Championships followed by a fifth-place finish at the NCAA Outdoor Championships. The Lady Tigers finished sixth nationally during both the indoor and outdoor seasons while earning a pair of runner-up team finishes at the SEC Championships.

SOCCER

The LSU soccer team continued its rise to national prominence with an outstanding 2008 season in which it captured its second-straight SEC Western Division championship and earned an at-large berth into the NCAA Tournament for the second year in a row. The Tigers recorded program bests with a

14-4-2 overall record and a 7-3-1 mark in SEC play, while they also finished second in the final SEC standings.



Ashleigh Clare-Kearney GYMNASTICS

LSU's all-time leader in career individual titles with 114, Ashleigh Clare-Kearney became the fifth national champion in school history and the first LSU gymnast to capture two individual national titles. She became the Vault National Champion with a 9.9000 average and the Floor National Champion with a 9.9500 score. In addition. Clare-Kearney earned First Team All-America honors on vault, bars and floor.

Trindon Hollidav **MEN'S TRACK & FIELD/FOOTBALL**

Trindon Holliday wrapped up the 2009 season as the NCAA's fastest man as he was crowned NCAA champion in the 100meter dash while setting a new personal best with the top time in the country at 10.00 seconds in the national final. Holliday also earned a pair of runner-up finishes in NCAA competition during the 2009 season in the 60 meters indoors and 4x100-meter relay outdoors to finish with eight All-America honors for his career.

Tyson Jackson FOOTBALL

Tyson Jackson became the highest LSU defender to ever be picked in the NFL Draft when he was selected as the No. 3 overall pick by the Kansas City Chiefs in the 2009 draft. A second team All-SEC selection, he finished his career with 122 tackles and 18.5 sacks while leading the Tigers to a fourth straight bowl victory in the 2008 Chick-fil-A Bowl against Georgia Tech.

lared Mitchell BASEBALL

Jared Mitchell became LSU's first Major League Baseball first round draft selection since 2003 when he was taken No. 23 overall by the Chicago White Sox. The junior outfielder was named the Most Outstanding Player of the 2009 College World Series following the Tigers' run to a sixth national title Mitchell also a wide receiver on the gridiron. became just the second athlete in school history to win national titles in multiple sports.

Marcus Thornton MEN'S BASKETBALL

The consensus Player of the year for the Southeastern Conference as he led the Tigers to the regular season SEC championship with a 13-3 record. Thornton averaged over 21 points a game and would be among the quickest Tigers to 1,000 points, reaching it in less than two years. Thornton was drafted in the second round by the Miami Heat and traded to the New Orleans Hornets.

From the football team's 2007 Bowl Championship Series national title to the baseball team's 2009 national championship, LSU is the home of the nation's elite teams. The 2008-09 year was no exception.

TWO STRAIGHT TOP 10 DIRECTOR'S CUP FINISHES

Another record-setting and historical season in LSU athletics was capped when the school recorded its second straight top 10 finish in the Learfield Sports Director's Cup with a No. 9 showing among all Division I institutions. The ninth-place finish comes on the heels of last year's No. 8 national finish, which marks only the second time in school history that LSU has posted backto-back top 10 finishes in the Director's Cup.

2008-09 DIRECTOR'S CUP STANDINGS

- 1. Stanford
- 2. North Carolina 3. Florida 4. Southern Cal
- 5. Michigan
- 6. Texas
- 7. California
- 8. Virginia
- 9. LSU
- 10. Ohio State



46 National Team Championships

Elite Athletes

Brittnee Cooper VOLLEYBALL

Brittnee Cooper racked up All-SEC, All-Louisiana and All-AVCA South Region First-Team accolades after a breakout junior season posting 302 kills on a team-best .336 attack percentage. She was a contributing member on the USA Volleyball Women's National A2 Red Team that captured a silver medal at the USA Adult Championships in May 2009.

Megan Falcon

Three-time All-American Megan Falcon left her mark on the women's tennis program as she ended her college career with a 99-18 record and ranked eighth on LSU's all-time wins list. Falcon finished at No. 14 for her senior campaign and earned first team All-SEC honors for the third consecutive season.

Julius Gloeckner MEN'S SWIMMING & DIVING

The 2009 SEC Male Scholar-Athlete of the Year for his sport, Julius Gloeckner earned three NCAA All-America honors and broke four individual school records last season. The senior swimmer was also a part of two relay records and led the team with 16 event victories during the dual-meet season.

Samantha Henry WOMEN'S TRACK & FIELD

LSU is world-renown for its sprint program, and Samantha Henry continued that tradition in 2009 while earning five All-America honors in NCAA competition. Henry proved to be the most dominant sprinter in the SEC while capturing three conference titles in the 60 meters and 200 meters.

Allison Hightower WOMEN'S BASKETBALL

Allison Hightower became the first player in school history to lead LSU in points, assists, steals and blocks in a single season. A State Farm All-America Honorable Mention and unanimous firstteam All-SEC selection, the junior guard guided the Lady Tigers to an 11th straight NCAA Tournament appearance.

Megan McChrystal WOMEN'S GOLF

McCrystal became the first LSU women's golfer in the 30-year history of the program to average less than 73 strokes per round for a full season as she earned first-team All-SEC honors and second team All-America honors. She finished 12th nationally in the NCAA Division I Women's Golf Championships.

John Peterson MEN'S GOLF

The LSU men's golf team enjoyed its most successful season in a decade by winning three team titles in 2008-09, and John Peterson led the way with six Top 10 finishes. Peterson earned his first career first-team All-SEC honor and became the first Tiger to earn All-America honors since 2003 as he was named a PING Second-Team All-American.

Malorie Rutledge SOCCER

Malorie Rutledge was named the program's first SEC Offensive Player of the Year and consensus All-American in team history. Rutledge helped the Tigers to a 14-4-2 overall record and school record 7-3-1 mark in SEC play while scoring nine goals and 18 assists for 36 points on the year.

Kirsten Shortridge SOFTBALL

A NFCA All-America Third-Team selection, Kirsten Shortridge ranked inside the SEC's top seven in hits (80), batting average (.426), multi-hit games (26) and stolen bases (26). She also gamered All-SEC, All-Louisiana and NFCA All-South First-Team picks after her .426 average was second-highest in program history.

Jane Trepp WOMEN'S SWIMMING & DIVING

Jane Trepp enjoyed one of the finest seasons in recent program history, shattering three individual school records in three different stroke disciplines and playing a role on four recordbreaking relay squads. The sophomore also earned three NCAA All-America honors, including first-team recognition in the 200yard medley relay.

Michael Venus MEN'S TENNIS

Michael Venus imprinted his name among the LSU greats in the history books and wrote a new line of his own as he became the first Tiger to capture the ITA All-American Championship in the fall of 2008. The SEC Player of the Year earned both singles and doubles All-America status en route to compiling a team-best 26 victories during the season.

To National Team cha	inpionsinps
Men's Basketball (1)	1935
Boxing (1)	1949
Football (3)	1958, 2003, 2007
Men's Golf (4)	1940, 1942, 1947, 1955
Men's Indoor Track (2)	2001, 2004
Women's Indoor Track(11)	1987, 1989, 1991, 1993, 1994,
	1995, 1996, 1997, 2002, 2003,
	2004
Men's Outdoor Track (4)	1933, 1989, 1990, 2002
Women's Outdoor Track (14)	1987, 1988, 1989, 1990, 1991,
	1992, 1993, 1994, 1995, 1996,
	1997, 2000, 2003, 2008
Baseball (6)	1991, 1993, 1996, 1997, 2000,
	2009

115 SEC Team Championships

В

N

V

F

N

W

G

M

Μ

V

N

M

S

V

aseball (14)	1939, 1943, 1946, 1961, 1975,
	1986, 1990, 1991, 1992, 1993, 1996, 1997, 2003, 2009
App's Packothall (10)	
1en's Basketball (10)	1935, 1953, 1954, 1979, 1981, 1985, 1991, 2000, 2006, 2009
Vomen's Basketball (3)	2005, 2006, 2008
ootball (10)	1935, 1936, 1958, 1961, 1970,
00tball (10)	1986. 1988. 2001. 2003. 2007
1en's Golf (15)	1937, 1938, 1939, 1940, 1942,
	1937, 1938, 1939, 1940, 1942, 1946, 1947, 1948, 1953, 1954,
lomon's Colf (1)	1960, 1966, 1967, 1986, 1987 1992
Vomen's Golf (1)	
ymnastics (1)	1981
1en's Swimming & Diving (1)	1988
1en's Tennis (4)	1976, 1985, 1998, 1999
1en's Indoor Track (4)	1957, 1963, 1989, 1990
Vomen's Indoor Track (11)	1985, 1987, 1988, 1989, 1991,
	1993, 1995, 1996, 1998, 1999, 2008
1en's Outdoor Track (22)	1933, 1934, 1935, 1936, 1938,
	1939, 1940, 1941, 1942, 1943,
	1946, 1947, 1948, 1951, 1957,
	1958, 1959, 1960, 1963, 1988,
	1989, 1990
Vomen's Outdoor Track (10	1985, 1987, 1988, 1989, 1990,
	1991, 1993, 1996, 2007, 2008
oftball (5)	1999, 2000, 2001, 2002, 2004
'olleyball (4)	1986, 1989, 1990, 1991
	0
verall NCAA Championships *	Overall Women's

	eran neede champion	silips
1.	UCLA	104
2.	Stanford	97
3.	USC	88
4.	Abilene Christian	54
5.	Kenyon	53
6.	Oklahoma State	48
7.	LSU	43
8.	Arkansas	41

9. Texas 39 10. College of New Jersey 37

Overall Women's NCAA Championships

1.	Stanford	37	
2.	UCLA	33	
З.	College of New Je	ersey 31	
4.	LSU	25	
4.	Kenyon	25	
* - The NCAA does not recognize			

Football Bowl Subdivision

The following eight individuals are the only athletes to have their jerseys retired by LSU. Basketball has retired the No. 23 for Pete Maravich, No. 50 for Bob Pettit, Jr., No. 33 for Shaquille O'Neal and No. 40 for Rudy Macklin. Football's only two retired jerseys are the No. 20 worn by Billy Cannon and the No. 37 worn by Tommy Casanova. Baseball retired the No. 15 in honor of longtime coach and athletics director emeritus Skip Bertman and the No. 20 for Ben McDonald. Casanova, Macklin and McDonald joined the prestigious list in May 2009.

S I DR S

50

Bob Pettit

Pettit led LSU to its first NCAA Final Four in 1953 and he later became the first player in NBA history to exceed the 20,000-plus point barrier. Pettit is a member of the NBA Hall of Fame, and in 1997, he was named as one of the top 50 players in NBA history.



20


Billy Cannon

One of the true legends of college football in the South, Cannon was the 1959 Heisman Trophy winner and helped the Tigers to the 1958 national title. Cannon's most memorable performance came in 1959 against Ole Miss when No. 1 LSU trailed No. 3 Ole Miss 3-0 in the fourth quarter. He fielded a punt, broke seven tackles and returned it 89 yards for the 7-3 victory. He went on to a successful 11-year professional career.



Z5 Pete Maravich

"Pistol Pete," Maravich still holds the NCAA record for career points with 3,667 and for career scoring average with 44.2 points a game. He was selected the National Player of the Year in 1970 after leading the Tigers to the NIT Final Four. He scored 50-plus points an amazing 28 times. He went on to a 10-year professional career and was selected as one of the NBA's 50 greatest players in 1997.



33

Shaquille O'Neal O'Neal was the first pick in the 1992 NBA Draft. He was named MVP of the league in 2000 and was a three-time NBA Finals MVP after leading the Los Angeles Lakers to three World Championships. At LSU, O'Neal averaged 21.6 points

and 13.6 rebounds for his career, and in 1991, he was named the World's Amateur Athlete of the Year as well as SEC Athlete of the Year and National Player of the Year. In 1997, he was named as one of the top 50 players in NBA history.

WORLD-CLASS TIGERS



Seimone Augustus

• Two-time NCAA National Player
of the Year

• 2008 U.S. Olympic Gold
Medalist, WNBA star



Ashleigh Clare-Kearney • In 2009, became first LSU gymnast to capture two individual national titles



Glen "Big Baby" Davis • 2006 First-Team All-American • 2008 NBA World Champion Boston Celtics



Walter Davis • Two-time track Olympian • 2002 SEC Male Athlete of the Year



Sylvia Fowles • Three-time All-American • 2008 U.S. Olympic Gold Medalist, WNBA star

About LSU Retired Jerseys

The retirement of the jerseys of Casanova, McDonald and Macklin comes under a new provision of the LSU jersey retirement bylaws that says the retirement of an athlete's jersey in a particular sport does not preclude a current student-athlete in that sport from wearing the jersey number in that or any other sport, subject to the discretion of the head coach. This provision applies only to jerseys retired after January 1, 2007, so the numbers worn by Maravich, Pettit, O'Neal, Cannon and Bertman may never again be worn by future student-athletes in their respective sports. To have a jersey retired at LSU, an athlete must have completed intercollegiate competition for LSU a minimum of five years prior to nomination. Athletes must have demonstrated truly unusual and outstanding accomplishments, exceeding and in addition to all criteria used for Hall of Fame selection. Nominees must have a unanimous vote of support from the Hall of Fame committee.



15

Skip Bertman

A legend in the college baseball ranks, Bertman created a dynasty at LSU, guiding the Tigers to five national titles in a 10-year stretch from 1991-2000. He also coached the United States to a bronze medal at the 1996 Olympics in Atlanta and was an assistant on the gold medal-winning U.S. souad in Seoul. Korea. in 1988. Bertman retired from coaching following the 2001 season and is the LSU athletics director emeritus. Bertman was inducted into the College Baseball Hall of Fame in 2006.




Tommy Casanova

Tommy Casanova is the only threetime All-American in the history of LSU football and is a member of the College Football Hall of Fame. During his Tiger career from 1969-71, Casanova personified versatility for his myriad of talents as he played offense, defense, returned punts and kickoffs. One of just two three-time All-SEC performers at LSU, he played six seasons with the Cincinnati Bengals of the NFL while earning his medical degree. INTRO

THIS IS LSU

PREVIEW

TIGERS COACHES REVIEW HISTORY RECORDS



4U Rudy Macklin

Rudy Macklin was a two-time basketball All-American selection during his Tiger career from 1976-81 during which time he became LSU's all-time leading rebounder with 1,276 boards and the second-leading scorer in school history behind only the legendary Pete Maravich with 2,080 points. He led the Tigers to two Elite Eight appearances and the 1981 Final Four in Philadelphia. He still holds the school single game rebound record with 32, a mark like some of the great records in any sport that may never be broken.




19 Ben McDonald

Ben McDonald won the prestigious Golden Spikes Award, given annually to the nation's most outstanding player, in 1989 and is a member of the College Baseball Hall of Fame. He led LSU to two College World Series appearances. In 1989, McDonald was also named National Player of the Year by Baseball America, The Sporting News and Collegiate Baseball as he went 14-4 with an ERA of 3.49 and an SEC record 202 strikeouts. He was selected by the Baltimore Orioles as the No. 1 pick in the major league draft in 1989 and went on to enjoy a 10-year major league career with the Orioles and the Milwaukee Brewers.



Esther Jones • 21-time track All-American • 1992 Olympic Gold medalist



Muna Lee • 20-time track All-American • Two-time Olympian



Richard Thompson • Eight-time track All-American • 2008 Olympic Silver medalist



David Toms
Two-time SEC Golfer of the Year
2001 PGA Champion



Todd Walker • All-time College World Series team



Sylvia Fowles ►

Sylvia Fowles was a two-time State Farm All-American at LSU before going onto a career in the WNBA with the Chicago Sky. Fowles and Seimone Augustus became the first LSU basketball players to claim Olympic gold when they did so in 2008 for the United States. Fowles returned to LSU to get her degree in general studies in May 2009.

Prominent



Eduardo Aguirre, Jr.

Named the first Director of U.S. Citizenship and Immigration Services (USCIS) for the Department of Homeland Security in 2003, Aguirre, Jr., was the U.S. Ambassador to Spain from 2005 until 2009.



Dr. James Andrews

A world-renowned orthopedic surgeon, Andrews is a 1963 graduate of LSU and a 1967 graduate of LSU Medical School. While at LSU, Andrews won the SEC indoor and outdoor titles in the pole vault.



Lod Cook Cook graduated from LSU with a bachelor's degree in mathematics in 1955 and then earned his Master's degree in petro engineering in 1955. Cook served as CEO of ARCO for nine years.







Shaquille O'Neal

A four-time NBA champion and 15-time All-Star, Shaquille O'Neal is one of the most dominant centers in league history. O'Neal, one of the most quotable athletes on the planet, joined the long list of prominent LSU alumni when he earned his degree in general studies in December 2000. O'Neal was traded to the Cleveland Cavs in June 2009.

Seimone Augustus -

Seimone Augustus received her degree in 2005 after just three years at LSU and while earning NCAA Women's Basketball National Player of the Year honors twice. She was the first pick of the 2006 WNBA Draft by the Minnesota Lynx and teamed with fellow LSU alum Sylvia Fowles to claim an Olympic gold medal for the United States in 2008.

Kevin Faulk

Excelled in both the classroom and on the playing field as he graduated in just three years. Faulk is currently a member of the three-time Super Bowl champion New England Patriots.

Carlos Roberto Flores

The president of Honduras from 1997-2001, Flores helped the nation recover after Hurricane Mitch devastated the country in 1998. Flores is married to the former Mary Carol Flake, also an alumnus of LSU.

Jim Flores

Flores graduated with two bachelor's of science degrees; one in corporate finance in 1981 and the second in petroleum land management in 1982. Flores is currently Chairman, President and CEO of Plains Exploration & Production Company.

LSU's enrollment is more than 25,000 students, including more than 1,600 international students and nearly 5,000 graduate students.

Dr. Larry O. Arthur - AIDS researcher.

John Ed Bradley - Sports Illustrated writer and novelist, former LSU football player

John Breaux - U.S. Senator (1987-2005) and U.S. Congressman (1972-86) from Louisiana.

Wil Calhoun - Executive Producer of television sitcom "Friends".

Cassandra Chandler - One of the Federal Bureau of Investigation's highest ranking African-American women as special agent in charge of the Norfolk Fielf office.

"Lightning Joe" Lawton Collins - Chief of Staff for President Harry Truman.

Bill Conti - Oscar-winning composer who has written theme music for several well-known movies, including "Rocky" and its sequels.

Eric Arturo Delvalle - President of Panama (1985-1988).

Dr. Alexander William "Alex" Dunlap -Current chief veterinarian for NASA who is responsible for all NASA policies related to animal health and welfare

A. Wright Elliott - Retired executive vice president. Chase Manhattan Bank.

Graves Erskine - U.S. Marine Corps General in WWII.

Maxime A. Faget - Designed Mercury and Gemini spacecrafts.

Mary Carol Flake Flores - Former first lady of Honduras.

Murphy "Mike" Foster, Jr. - Former governor of Louisiana (1996-2004).

Kevin Griffin - Lead singer of the platinum-selling rock band "Better Than Ezra"

Paul Groves - Award-winning tenor with the Metropolitian Opera

Rufus William (Bill) Harp - Television set decorator for series including "L.A. Law" and "Moonlighting"

Pat Hewlett - CIO of Exxon Mobil.

Walter Hitesman - Former president, Reader's Digest.

Hubert Humphrey - U.S. vice president (1965-69).

W. Vernon Jones - Senior Scientist for Suborbital Research, NASA headquarters.

Catherine D. "Kitty" Kimball - In 2009, was sworn in as first female to serve as chief justice of Louisiana's highest court

Delos "Kip" Knight - Vice president of marketing and brand management for eBay international.

Russell Long - U.S. Senator from Louisiana (1948-87).

Ray Marshall - Secretary of Labor under President Jimmy Carter.

James E. Maurin - Founding partner and CEO of Stirling Properties, a national real estate services firm.

Grover Murray - Former president of Texas Tech University.

Jake Lee Netterville - Chairman of the board of Postlethwaite and Netterville, the largest Louisianabased public accounting firm.

Edwin Newman - Longtime NBC News journalist and author.

Michael Papajohn - Only actor to star in four \$150 million movies in the same calendar year doing so in 2009; former LSU baseball player



Kenneth Brown

A 1995 graduate of LSU and the host of Home and Garden Television's (HGTV) show "redesign", Brown credits much of his success to LSU's interior design program, which is ranked among the top 10 nationally. Brown's show completed its first season in 2005.

Carolyn Bennett Patterson - Former senior editor, National Geographic.

J. Howard Rambin - Former CEO and Chairman of the Board, Texaco.

Rex Reed - Drama critic, syndicated columnist.

Maj. Gen. Thomas Rhame - Led 1st Infantry Division against Iraq during Persian Gulf War.

Thomas O. Ryder - Chairman of the Board, The Reader's Digest Association.

Frances Seghers - Senior VP of Sony Entertainment European Community Affairs, which includes Sony Music, Sony Pictures and Sony Playstation. **Dolores Spikes** - Former President of the Southern University System and the University of Maryland-Eastern Shore.

Ray Strother - Author, political consultant.

David Suarez - Co-owner of Atlantic Company of America, Inc., which performed the historic restoration of the Washington Monument, the Smithsonian's Air and Space Museum and the main U.S. Treasury Building.

Rebeccca Wells - Author of the novel and film "Devine Secrets of the Ya-Ya Sisterhood."

Joanne Woodward - Academy Award-winning actress and wife of Paul Newman.



Reinosuke Hara

Hara researched at LSU in the 1950s and then later received an honorary doctorate of science degree from LSU in 1992. He is the former President and CEO of Seiko Instruments.



Mary L. Landrieu Landrieu became the first woman from Louisiana elected to a full term in the United States Senate in 1997.



Harry J. Longwell Longwell graduated from LSU in 1963 with a bachelor's degree in petroleum engineering and retired in 2004 as the Executive Vice President and Director of ExxonMobil.







Eddie J. Jones

The former president of the NFL's Miami Dolphins franchise, the 37-year veteran of the NFL is currently a Trustee of the Bert Bell/Pete Rozelle Retirement and Disability Plan.

Marty Sixkiller Senior Technical Director for PDI/ DreamWorks' movies "Antz," "Shrek," "Shrek 2," "Shrek the Third," "Madagascar" and "Over the Hedge".

James Carville

Carville received both a bachelor's degree and law degree from LSU and gained fame in the 1990s as the chief campaign strategist for Bill Clinton and Al Gore. Carville also penned a best-selling memoir titled "All's Fair: Love, War and Running for President".

INTRO
THIS IS LSU
PREVIEW
TIGERS
COACHES
REVIEW
HISTORY
RECORDS

SU

Why LSU?

"I chose LSU because it was clear to me that LSU puts the student first. I knew I would have endless support here as it relates to academic excellence, athletic success and community involvement. The coaching staff, academic advisors, athletic administration and Champs/Life Skills coordinators have a true passion for bettering each and every student-athlete both on and off the field. They know how to bring out the best in each athlete by holding us accountable, making us responsible and empowering us to make informed decisions. After learning about the school, seeing the campus and interacting with the people by whom I was surrounded, I knew I could and would forever call LSU my home away from home."



Ashleigh Clare-Kearney (LSU Gymnast, 2005-09)

Merchandising



"It was really quite an honor to be able to play for LSU. Being from Lockport, everybody down there is a big LSU fan. Once I graduated from high school and had to make the decision where I was going to play, LSU was the obvious choice because I had grown up an LSU fan and it was a place where my family could watch me play. LSU really helped me grow both

as a player and a person. I have nothing but fond memories of the nlace."



Tommy Hodson Quarterback (1986-89) All-SEC I always knew LSU was the best choice. Being from the great state of Louisiana, LSU was a home away from home. I knew that this would be a place I could grow as a student-athlete and a young man. The coaches, faculty, and the 92,000 marvelous fans only help to make the decision much easier. Looking back on it, I couldn't have asked for more from

"Throughout the entire recruiting process

the experience."



Tyson Jackson Defensive End (2005-08) 2009 NFL Draft No. 3 Pick crossed my mind that there was anywhere else to go other than LSU. The experiences and relationships that I developed at LSU have been an integral part of my life. No other colleges existed in my mind. I am fortunate to have attended a place that I considered a dream and look forward to my association with

the day I die."

"As far hack as I can remember (riding

bicycles, playing little league baseball), I

have literally bled purple and gold. It never



David Toms 2001 PGA Champion and LSU Graduate

College of Agriculture Agricultural Business (B.S.) Agribusiness Finance Agribusiness Management International Marketing Animal, Dairy, & Poultry Sciences (B.S.) International Market Animal Sciences Dairy Foods Technology Dairy Production Poultry Sciences Preveterinary Medicine-Animal Preveterinary Medicine-Dairy Preveterinary Medicine-Poultry Science & Technology-Animal Science Science & Technology–Dairy Science Science & Technology–Poultry Science Environmental Management Systems (B.S.) Environmental Science Policy Analysis Resource Conservation Family, Child, & Consumer Sciences (B.S.) Consumer Science Human Services Management Food Science & Technology (B.S.) Food Business/Marketing Food Chemistry & Analysis Food Processing & Technology Food Safety/Applied Microbiology Forestry (Forest Management) (B.S.F.) Ecological Restoration Forest Resource Management Natural Resource Ecology & Management (B.S.) Conservation Biology Fisheries & Aquaculture Natural Resource Conservation Preveterinary Medicine–Wildlife & Fisheries Wetland Science Wildlife Ecology Wildlife Law Enforcement Nutritional Sciences (B.S.) Dietetics Nutritional Sciences/Premedical Plant & Soil Systems (B.S.) Agricultural Pest Management-Entomology Agricultural Pest Management-Plant Pathology Crop Management Environmental Horticulture Horticultural Science Landscape Management Soil Science Turfgrass Management Urban Entomology Textiles, Apparel, & Merchandising (B.S.) Apparel Design

Textile Science Vocational Education (B.S.) Adult, Extension, International Education Agricultural Education Business Education Career Development Home Economics Education Human Resource Leadership and Development Industrial Education College of Art & Design Architecture (B.Arch.) Interior Design (B.I.D.) Landscape Architecture (B.L.A.) Studio Art (B.F.A.) Ceramics Graphic Design Jewelry/Metalsmithing Painting Photography Printmaking Sculpture College of Arts & Sciences Anthropology (B.A.) Communication Disorders (B.A.) Communication Studies (B.A.) Economics (B.A.) English (BA) Creative Writing l iterature Secondary Education-English Writing & Culture French (B.A.) French & Franconhone Cultural Studies French & Francophone Political Studies International Business International Studies Literary Studies Secondary Education-French General Studies (B.G.S.) Health Sciences Interdisciplinary Studies Studies in Organizations Studies in Social Issues Writing & Performing Arts Geography (B.A. & B.S.) German (B.A.) History (BA) Secondary Education-History International Studies (B.A.)

Africa & the Middle East

Asia

Colonialism & Diasnora Environment & Development Furone Global Diplomacy Global Studies Latin America Russia & Central Asia Latin (B.A.) Liberal Arts (B.A.) African & African American Studies Art History Studio Art Mathematics (B.S.) Actuarial Science Applied/Discrete Mathematics Computer Science Mathematical Statistics Mathematics Secondary Education-Math Philosophy (B.A.) Religious Studies Political Science (B.A.) Psychology School of the Coast and Environment Coastal Environmental Science Sociology (B.A.) Applied Sociology Criminology Rural Sociology Spanish (B.A.) Secondary Education–Spanish Women's & Gender Studies (B.A.) College of Basic Sciences Biochemistry (B.S.) Biological Sciences (B.S.) Marine Biology Secondary Education-Biology Chemistry (B.S.) Biological Chemistry Chemical Physics Chemistry Chemistry and a Second Discipline Environmental Chemistry Materials Polymers Preprofessional Chemistry Secondary Education-Chemistry

Geology Microbiology (B.S.) Physics (B.S.) Astronomy Medical Physics Physics Physics and a Second Discinline Secondary Education-Physics

E. J. Ourso College of Business Accounting (B.S.) Economics (B.S.) Empirical Economic Analysis Finance (B.S.) General Business Administration (B.S.) Information Systems & Decision Sciences (B.S.) International Trade & Finance (B.S.) Empirical Economics Analysis . Management (B.S.) Entrepreneurship Human Resource Management Management Marketing (B.S.)

College of Education Farly Childhood Education: PK-3 Teacher Certification (B.S.) Elementary Grades Education (B.S.) Four-Year Teacher Certification, Grades 1-6 Holmes Certification Kinesiology (B.S.) Athletic Training Fitness Studies Health & Physical Education Teacher Certification Human Movement Science Sports Studies Secondary Education (B.S.) Art

College of Engineering Biological Engineering (B.S.B.E.) Chemical Engineering (B.S.Che.E.) Bioengineering Environmental Materials Civil Engineering (B.S.C.E.) Computer Engineering (B.S.E.E.) Construction Management (B.S.C.M.) Electrical Engineering (B.S.E.E.) Environmental Engineering (B.S.Env.E.) Industrial Engineering (B.S.I.E.) Mechanical Engineering (B.S.M.E.) Petroleum Engineering (B.S.P.E.)

Manship School of Mass Communication Mass Communication (B.A.M.C.) Advertising lournalism Political Communication Public Relations

College of Music & Dramatic Arts Music (B.A.) Music (B.M.) Brass Composition Harp Organ Percussio Piano Pedagogy Piano Performance String Voice Woodwind Music Education (B.M.Ed.) Instrumental Vocal Theatre (B.A.) Arts Administratio Design/Technology Literature, History, & Theory Performance heatre Studie

University College Center for Advising & Counseling Prenrofessional Programs (Nondegree) Allied Health Programs Dental Hygiene Dental Laboratory Technology Ophthalmic Medical Technology . Physician's Assistant Premedical Technology Prenursing Preoccupational Therapy Prephysical Therapy Rehabilitation Counseling Respiratory Therapy

*The final two-three years of these preprofessional programs are offered by the LSU Health Sciences Center and/or other medical schools. These are nondegree programs.

Computer Science (B.S.)

Software Engineering

Environmental Geology

Geology (B.S.Geol.)

Networking


Computer Science and a Second Discipline



Dr. John V. Lombardi is the fifth individual to serve as the President of the Louisiana State University System. As its Chief Executive Officer, Dr. Lombardi oversees 11 institutions, including five academic campuses, as well as 10 public hospitals located throughout the state. He is also a Professor of History at Louisiana State University and Agricultural and Mechanical College.

Dr. Lombardi was born in Los Angeles, California and attended Pomona College where he earned his bachelor's degree. He received his M.A. and Ph.D. degrees in history from Columbia University. He joined the faculty in the Department of History at Indiana University, where he later served as Dean of International Programs and Dean of the College of Arts and Sciences. In 1987, he became Provost and Vice President for Academic Affairs at the Johns Hopkins University. From 1990-1999, Dr. Lombardi was President of the University of Florida. Prior to his appointment as President of the LSU System, he served as Chancellor of the University of Massachusetts Amherst.

He is a Latin American historian, with a special interest in Venezuela. Dr. Lombardi is also one of the country's foremost authorities in higher education, serving as Co-Editor of The Top American Research Universities. He is the author of numerous professional publications, and along with his wife, Cathryn, co-authored a teaching atlas on Latin American History. He has taught courses in history, intercollegiate sports, and university management.



Dr. John Lombardi with Mike the Tiger at the 2009 LSU Athletics Hall of Fame ceremony.

LSU Board of Supervisors



Ronald Anderson Baton Rouge, La. District 6



Dr. Jack A. Andonie Metairie, La. District 1



Dr. John V. Lombardi

President, Louisiana State University System

R. Blake Chatelain Alexandria, La. Chairman-Elect District 5



Tony Falterman Napoleonville, La. District 3



Dr. John George Shreveport, La. District 4



Hank Gowen, Jr. Shreveport, La. District 4

Dorothy "Dottie" Reese

New Orleans, La.

District 2



Stanley J. Jacobs New Orleans, La. District 1



James P. Roy Chairman Lafayette, La. District 7



Alvin Kimble Baton Rouge, La. District 6



Laura A. Leach Lake Charles, La. District 7



Jerry E. Shea, Jr. Past Chairman New Iberia, La. District 3



James Moore Monroe, La. District 5



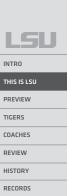
Rod West New Orleans, La. District 2



Ben W. Mount Lake Charles, La. Member at Large



Scott Sternberg Baton Rouge, La. Student Representative



Chancellor



Dr. Michael V. Martin

Chancellor, LSU



Dr. Michael V. Martin assumed the chancellorship of Louisiana State University and A&M College on August 1, 2008. Prior to his appointment as LSU's eighth chancellor, Dr. Martin established a distinguished career in higher education, serving most recently as president of New Mexico State University.

Before arriving at NMSU in 2004, Dr. Martin served for six years as vice president for agriculture and natural resources at the University of Florida, leading the university's Institute of Food and Agricultural Sciences. He was elevated to senior vice president of the University of Florida shortly before being selected as NMSU's president. Previously, he was vice president for agricultural policy and the dean of the College of Agricultural, Food and Environmental Sciences at the University of Minnesota. He began his academic career at Oregon State University as a faculty member in the Department of Agricultural and Resource Economics.

An academic leader dedicated to the land-grant mission. Dr. Martin is recognized as a strong voice for higher education. In 2007, he received the Justin Smith Morrill Memorial Award, named after the author of the bill creating land-grant universities, which honors outstanding service on behalf of the land-grant mission. Only six individuals have been designated to receive this award since it was first given in 1980. For his leadership in improving the quality of life for New Mexico citizens and future generations, he was awarded the 2008 Distinguished Leadership Award by Leadership New Mexico.

Other recent awards include his recognition as a powerbroker by The New Mexico Business Weekly in 2006, being named Outstanding Alumnus of Minnesota State University Mankato in 2006, and receiving the NMSU Social Justice Award in 2005.


Dr. Martin is involved in a wide array of professional and community organizations and activities

An active scholar, Dr. Martin has authored numerous book chapters and articles for academic journals, trade publications, and the popular press and recently published pieces for The Chronicle of Higher Education and University Business.

Some of his philosophy is summed up in the following quote: "It is the tradition of landgrant universities to be non-traditional," written as part of a 2001 article titled "The Land-Grant University in the 21st Century," published in the Journal of Agricultural and Applied Economics. He traced the history of the land-grant movement from the mid-1800s and concluded that "the fundamental land-grant principles of accessibility, practical as well as classical education, research and discovery in the public interest, and connectedness to all the people remain powerful and profound."

A native of Crosby, Minn., Dr. Martin earned a bachelor's degree in business and economics and a master's degree in economics at Mankato State College (Minnesota State University) in Minnesota. He received his Ph.D. in applied economics from the University of Minnesota in 1977.

Dr. Martin and his wife, Jan, have two children, both adopted from South Korea. Amanda, a graduate of the University of Wisconsin-Eau Claire, is a graphic artist in Saint Paul, Minn. Sam, who holds a bachelor's degree from the University of Minnesota and a master's from Sarah Lawrence College, is a genetics counselor at Beth Israel Hospital in New York City.



Dr. Michael V. Martin, visiting with SEC Commissioner Mike Slive, at the 2008 Chick-fil-A Bowl.



Dydia DeLyser

Faculty Athletics Representative

Dydia DeLyser, an associate professor in the Department of Geography and Anthropology, serves in her fourth year as LSU's Faculty Athletics Representative.

DeLyser, a native of Santa Monica, Calif., earned her bachelor's degree in 1992 from UCLA, and her master's and doctoral degrees from Syracuse University (in 1996 and 1998).

DeLyser arrived at LSU in August 1998 as an Instructor before becoming an assistant professor one year later. She was promoted to associate professor with tenure in August 2005.

DeLyser is a cultural-historical geographer. Her research has been both ethnographic and historical, and most of it questions how different built landscapes can help make the past meaningful in the present.

Much of her published research has focused on two different studies. One was a many-year ethnographic study of a ghost town in California (Bodie State Historic Park) where she examined how images and ideas about the American mythic West became meaningful to the tourists who visited the town. The second was an historical study that examined a 19th century novel (Ramona) and how it changed the way people understood (and still understand) southern California's past.

Her current research concerns early women aviators and how they used their practices of flying to advance feminism in the post-suffrage era.

DeLyser teaches graduate courses in cultural geography, qualitative research, and academic and professional writing. She has also taught undergraduate courses in cultural, and urban geography, and an introductory world-regional geography course.

DeLyser is a first-generation American -- her parents were Dutch immigrants and English is her second language. She also has language abilities in Russian and Spanish.

DeLyser's hobbies include driving/riding antique cars and motorcycles. She is also a licensed pilot and co-owns a Citabria, which is a two-place aerobatic airplane.

Vice Chancellor and Director of Athletics



Under Alleva's guidance in 2008-09, LSU reached new heights in terms of athletic success while continuing to be recognized as one of the top enterprises in college athletics.

The LSU Board of Supervisors approved a promotion on August 28, 2009, expanding his role to the academic side of the university. Alleva accepted the position of LSU Vice-Chancellor while still continuing his role as Director of Athletics.

A veteran leader in college athletics, Alleva is dedicated to athletic and academic excellence. He is committed to providing the opportunities and the resources necessary for student-athletes to excel in competition, in the classroom and in the community.

Alleva, 56, is well-respected for sustaining high standards of excellence and integrity in athletic programs, hiring the finest coaches in the country and the high level of success achieved by studentathletes.

Under Alleva's direction, all 20 LSU sports competed in NCAA post-season play for the first time in school history, and it culminated with the baseball team winning the national championship. In addition, six teams finished in the top 10 nationally. The Tigers hold claim to being the only school in the Southeastern Conference to participate in a bowl game and the men's and women's NCAA basketball tournaments during 2008-09. Furthermore, LSU student-athletes volunteered a total of 2,360 hours for community service projects.

LSU earned a ninth place ranking in the 2009 Learfield Director's Cup, which measures the overall athletic success for institutions across the country. LSU was second only to Florida in the Director's Cup among SEC institutions as the Tigers accumulated points in 18 of a possible 20 categories in the standings, also a first for the school.

Upon being hired at LSU, Alleva immediately made an impact by hiring Trent Johnson to lead the men's basketball program. Johnson, the 2009 SEC Coach of the Year, wasted little time in turning the Tigers into a winner as LSU claimed the 2009 SEC regular season title and reached the second round of the NCAA Tournament.

LSU also had top 10 national finishes in gymnastics, men's and women's indoor track and field and men's and women's outdoor track and field. Thirteen of LSU's 20 sports finished the year ranked among the top 25 in the nation.

The Tiger football team capped their season with a record ninth-straight bowl appearance as LSU closed out 2008 with a 38-3 win over 14th-ranked Georgia Tech in the Chick-fil-A Bowl. During the offseason, Alleva helped secure the funding necessary for the addition of a stateof-the-art artificial turf practice field, which compliments the surface the Tigers have in their indoor practice facility. The addition of the

Joe Alleva

LSU Vice Chancellor/Director of Athletics



Joe Alleva enters his second year as LSU's Director of Athletics after being hired to lead one of the nation's most powerful athletic programs on April 4, 2008. Alleva joined LSU after 10 years of outstanding leadership as the director of athletics at Duke University. He officially took over at LSU on July 1, 2008.

outdoor artificial turf field gives the LSU football program one of the nation's finest all-around facilities.

Not only did LSU teams set records but so did the fans as over 1.5 million fans filled venues on the LSU campus. LSU set the school record for overall attendance in the sports of football, baseball, and softball.

Alleva oversaw the grand opening of two of the premier baseball and softball facilities in college athletics, Alex Box Stadium and Tiger Park.

LSU also broke ground on a basketball practice facility that will house both the men's



and women's basketball teams starting in December of this year. The new basketball practice facility will feature two full length courts as well as locker rooms and other amenities for both squads.

In addition, LSU opened a new gift center for its fans – the LSU SportsShop. The LSU SportsShop, a spectacular, free-standing facility that features the latest in LSU apparel and merchandise, is located adjacent to Mike's Habitat.

Under Alleva's guidance, LSU has one of the most lucrative apparel and shoe contracts with Nike while also having one of the nation's most attractive multi-media rights contracts with CBS Collegiate Sports Properties. LSU athletic budget is now approaching \$85 million, which allows the university to compete at the highest level in the nation.

Alleva has a long-term vision for continued improvements to LSU's athletic facilities in order to insure that the Tigers are among the best in the

country well into the 21st Century. One of his top priorities is the enhancement of Tiger Stadium and making Tiger Stadium and the North Stadium Drive corridor a showplace for the university. Alleva's innovative plan is to make a plaza area between the Maravich Assembly Center and Tiger Stadium that would recognize LSU's national championship teams and distinguished alumni. This special area, along with Mike's Habitat, and the LSU SportsShop, would become the focal point for visitors to campus. INTRO THIS IS LSU

PREVIEW

COACHES

REVIEW

HISTORY

RECORDS

Alleva is also pursuing a major renovation to the golf course at the University Club and

is developing plans for a new gymnastics practice facility, indoor tennis center and improved soccer and track facilities.

"Joe Alleva brings a wealth of experience and accomplishment to LSU," LSU President John Lombardi said of hiring Alleva. "I'm confident we've found a new leader for LSU athletics who exemplifies the vision and integrity needed to lead our sports programs to new heights, a champion of student athletes who believes in the highest standards of competition both on the field and in the classroom."

Alleva's impressive tenure as director of athletics at Duke propelled the university into the ranks of America's top all-around collegiate programs. Among his outstanding list of accomplishments includes the greatest 10-year period in Duke athletics, winning more ACC and NCAA championships than in any other decade in school history. Also, his fundraising reached extensive heights providing new facilities or renovations for all 26 sports at Duke, which enhanced the experience for every student-athlete. Alleva is active on the national collegiate athletics scene, having served on the Football Bowl Certification Committee. He sat on several Atlantic Coast Conference committees and served on the NCAA Division

I Championships/Competition Cabinet. Alleva majored in Finance at Lehigh

University and received his bachelor's degree in 1975. While at Lehigh, Alleva was the quarterback of the football team and team captain in 1974. Alleva also played on the Lehigh baseball team. He served as a graduate assistant football coach and earned an MBA in 1976.

Alleva began his 32-year career at Duke University in 1976. He spent 28 years in the athletic administration prior to becoming director of athletics in 1998.

Alleva played a key role in Durham's community sports scene. He started Little League Baseball in Durham over 20 years ago, and also began the American Legion baseball program

Alleva is a member of the North Carolina American Legion Hall of Fame, Suffern High School Hall of Fame and the Rockland County Hall of Fame.

Alleva and his wife, Annie, have three children, J.D., Jeff, and Jenny.

Season Preview

SU

INTRO THIS IS LSU PREVIEW TIGERS COACHES REVIEW HISTORY RECORDS



Over the years, head coach D-D Breaux has seen 32 LSU teams prepare for a season, but few of those teams have moved toward a new season with so many accomplishments and accolades behind them as the 2010 LSU Tigers. That is why she sees a new attitude in this group that is different from her teams in the past.

"I think they feel a little more sense of urgency when they come to practice," Breaux said. "There is a little more pressure to get ready. They know what it takes, and they feel the responsibility to get the job done."

Indeed, this 2010 team is different because they enter the season as the two-time defending NCAA Central Regional Champions as well as back-toback NCAA Super Six performers.

LSU returns eight letterwinners from 2009, including four All-American seniors, who bring the Tigers a wealth of experience and leadership. However, LSU will also welcome in five freshmen in 2010, so there will be a healthy blend of experience and youth on the team.

"Having this many returning All-Americans adds some credibility to our team," Breaux said. "It validates that we are a team that does a good job preparing our kids and keeping them prepared throughout their four years."

The Tigers are working hard every day in the gym, and for the first time since 2004 they are doing so without Ashleigh Clare-Kearney who finished her LSU career by winning two national titles on vault and floor in 2009.Although it is never easy to replace the consistent high scores that Clare-Kearney earned, several Tigers have stepped up to assume the leadership position that Clare-Kearney held.

"Seeing kids like Summer Hubbard and Susan Jackson step up, take leadership roles and assume the responsibility of taking care of the younger kids on the team is wonderful," Breaux said. "They speak out and say things that need to be said, and those are important components to our team."

As LSU heads into the 2010 season they bring back at least four starters on every event, including five on beam and floor. Clare-Kearney graduated and Staci Schwitkis was forced to give up gymnastics because of a nagging back injury, but the Tigers are strong with Hubbard, Jackson, Kayla Rogers, Sabrina Franceschelli, Sam Engle, Gloria Johnson and Ashley Lee ready to compete once again. LSU also received an added bonus when redshirt sophomore Nikki Lyons was medically cleared to compete. Lyons sat out all of 2009 with an ankle injury after displaying excellent gymnastics as a freshman in 2008.

LSU adds five new faces to the roster in Kaleigh Dickson, Lainie Fleming, Ericka Garcia, Janelle Garcia and Shelby Prunty who will only add more potency to an already strong cast of Tigers.

VAULT OUTLOOK

The Tigers return four potential starters from 2009 on vault with Rogers, Franceschelli, Johnson and Jackson, but LSU must find two new starters and will also need to create depth on what was the team's strongest event last year.

"We have a couple freshmen who we are expecting to be able to challenge, step in and do a great job for us," Breaux said. "Susan Jackson won the vault national title her sophomore year, finished second and pushed Ashleigh Clare-Kearney to win it last year, so that is a pretty dominant force right there at the end of the lineup. Summer is really vaulting well, and (assistant coach) Bob Moore is doing a great job developing new vaulters and



Susan Jackson

Season Preview

GU

INTRO

THIS IS I SU

PREVIEW

TIGERS

COACHES

REVIEW

HISTORY

RECORDS

getting kids ready. This will be an event where we may not stick a lot of landings early, but as this vaulting group gets their confidence they will be a very competitive group."

BARS OUTLOOK

On bars, LSU returns Franceschelli, Engle, Hubbard and Jackson, and two starters will need to be determined for the Tigers to continue to have outstanding success in the event like they had in 2009.

"We are hoping that Nikki Lyons can come back strong from her injury," Breaux said. "She has beautiful bar work, and we would like to think she is durable enough to be able to go out there and compete. Developing the five freshmen is key for us to have a high level of success. The only event Lainie trains is bars, and that is a tough event to break into the lineup. If she does get in one time, hits and does a good job, it will be a hard thing to take her out. She has to create consistency."

BEAM OUTLOOK

LSU returns five strong starters from 2009 on beam with Johnson, Franceschelli, Engle, Hubbard and Jackson, and the team appears to have outstanding depth in the event heading into the season.

"We have a pretty good crew of kids who know how to work beam," Breaux said. "We have some freshmen who are pretty good beam workers. We haven't lost much on beam, and this group is working hard to improve the little things that make a difference. It's all about



Samantha Engle

sticking and consistency. I am pretty confident that we will find six people who will stay on the beam and do it well."

FLOOR OUTLOOK

As many as five starters are back on floor in 2010 with Rogers, Franceschelli, Hubbard and Jackson as the mainstays in the lineup from 2009. Johnson and Engle split time at one of the other spots in the lineup, so LSU brings back an extremely experienced group on floor this season. However, Johnson is coming off shoulder surgery that has limited her work in the event during fall practice.

"Filling in a couple floor slots will be a little more difficult because we don't have Gloria because we are limiting what she can do," Breaux said. "Hopefully



Sabrina Franceschelli

Susan, Summer and Sabrina will stay healthy and fit all season and be our three anchors. We are continuing to develop the freshmen, and Sam Engle looks better right now than she has ever looked. With her three events that she is doing, she is in command of her gymnastics."

ALL-AROUND OUTLOOK

LSU returns two gymnasts who spent most of last season as all-arounders – Franceschelli and Jackson. Both earned All-America honors as all-around competitors in 2009, and the team will count on them once again to provide outstanding leadership and solid scores this season. However, if Breaux has her way they won't be the only two allarounders for the Tigers in 2010.

"Sabrina Franceschelli has stepped up and done a great job for us," Breaux said. "She and Susan Jackson were All-Americans in the all-around last year. That speaks volumes to have those two cranking on four events. Summer Hubbard should be an All-American in the all-around this year. If Franceschelli and Jackson repeat that, and we can get Hubbard vaulting in the PMAC like we see her do it in the practice gym, she will be a strong all-arounder and a tough competitor."

As each and every LSU gymnast continues to prepare for the 2010 season, one can sense a different attitude, a new determination in the efforts of each Tiger. After all, LSU has "been there, done that" when it comes to the Super Six finals. This group wants more, not only as individuals but as a team, and not only in the gym but in all areas of their lives.

"They are working hard in the gym, in the classroom and in the community," Breaux said. "There is a triangle of responsibilities that they must take care of, and they just seem to be focused and working hard in all areas. We have kids on every event who are taking charge and have the Eye of the Tiger. They are staying focused on what they have to do."

2010 Opponents

MARYLAND JAN. 8 (7 P.M.) BATON ROUGE. LA.

INTRO THIS IS LSU PREVIEW TIGERS COACHES REVIEW HISTORY RECORDS

SU



Enrollment: 36,014 Nickname: Terrapins or Terps Colors: Red, White, Black and Gold Conference: East Atlantic Gymnastics League (EAGL) Athletics Director: Deborah A. Yow Arena: Comcast Center Pavilion (1,500) Head Coach: Brett Nelligan Record at School: 0-0 (1st Season) Career Record: 0-0 (1st Season) Assistant Coaches: Vicki Chliszczyk, Erinn Dooley 2009 Overall Record: 15-19 2009 EAGL Record/Finish: 10-8/6th 2009 Regional/National Finish: 6th/--Letterwinners Returning/Lost: 12/1 Gymnastics SID: Rose DiPaula SID Phone: (301) 314-7066 SID Email: rdipaula@umd.edu Website: www.umterps.com Series Record: LSU leads, 5-0

ARIZONA STATE

JAN. 15 (9 P.M.) LAS VEGAS, NEV. (LADY LUCK INVITATIONAL) Location: Tempe. Ariz. Enrollment: 68.064 Nickname: Sun Devils Colors: Maroon and Gold Conference: Pacific-10 Athletics Director: Lisa Love Arena: Wells Fargo Arena (13,931) Head Coach: John Spini Record at School: 327-161-2 (29 years) Career Record: 327-161-2 (29 years) Assistant Coaches: Jean-Luc Cairon, Kari Ward 2009 Overall Record: 6-16 2009 Pac-10 Record/Finish: 2-4/6th 2009 Regional/National Finish: 5th/--Letterwinners Returning/Lost: 11/6 Gymnastics SID: Jennifer Jaeckels SID Phone: (480) 965-9544 SID Email: iennifer.iaeckels@asu.edu Website: www.thesundevils.com Series Record: Tied, 9-9

MISSOURI JAN. 15 (9 P.M.)

LAS VEGAS, NEV. (LADY LUCK INVITATIONAL) Location: Columbia, Mo. Enrollment: 30,831 Nickname: Tigers Colors: Old Gold and Black Conference: Big 12 Athletics Director: Michael Alden Arena: Hearnes Center (13,611) Head Coach: Rob Drass Record at School: 117-78 (10 years) Career Record: 117-78 (10 years) Assistant Coaches: John Figueroa, Amy Smith 2009 Overall Record: 24-10 2009 Big 12 Record/Finish: 1-2/3rd 2009 Regional/National Finish: 3rd/--Letterwinners Returning/Lost: 7/5 Gymnastics SID: Paige Fredrickson SID Phone: (573) 882-3241 SID Email: paf4z3@mail.mizzou.edu Website: www.mutigers.com Series Record: LSU leads. 22-5



KENTUCKY JAN. 15 (9 P.M.) LAS VEGAS, NEV.

(LADY LUCK INVITATIONAL) Location: Lexington, Ky. Enrollment: 27.000 Nickname: Wildcats Colors: Blue and White Conference: Southeastern Athletics Director: Mitch Barnhart Arena: Memorial Coliseum (8.500) Head Coach: Hajile "Mo" Mitchell Record at School: 59-100 (6 years) Career Record: 59-100 (6 years) Assistant Coaches: Chuck Dickerson, Heather Hite 2009 Overall Record: 8-19 2009 SEC Record/Finish: 0-6/7th 2009 Regional/National Finish: 6th/--Letterwinners Returning/Lost: 11/3 Gymnastics SID: Sara Reichbaum SID Phone: (859) 257-6846 SID Email: sjreic2@uky.edu Website: www.ukathletics.com Series Record: LSU leads, 62-3

AUBURN JAN. 22 (7 P.M.)

BATON ROUGE, LA.



Location: Auburn. Ala. Enrollment: 24,530 Nickname: Tigers Colors: Burnt Orange and Navy Blue Conference: Southeastern Athletics Director: Jay Jacobs Arena: Beard-Eaves Memorial Coliseum (10,500) Head Coach: Jeff Thompson Record at School: 98-151-1 (11 years) Career Record: 98-151-1 (11 years) Assistant Coaches: Rachelle Thompson, Kurt Hettinger 2009 Overall Record: 10-12 2009 SEC Record/Finish: 3-3/5th 2009 Regional/National Finish: 4th/--Letterwinners Returning/Lost: 8/3 Gymnastics SID: Scott Kemps SID Phone: (334) 844-9900 SID Email: SMK0008@auburn.edu Website: www.auburntigers.com Series Record: LSU leads, 60-11

FLORIDA

JAN. 29 (6 P.M.) GAINESVILLE, FLA. Location: Gainesville. Fla. Enrollment: 52,112 Nickname: Gators Colors: Orange and Blue Conference: Southeastern Athletics Director: Jeremy Foley Arena: Stephen C. O'Connell Center (11,120) Head Coach: Rhonda Faehn Record at School: 123-34-2 (7 years) Career Record: 123-34-2 (7 years) Assistant Coaches: Adrian Burde, Robert Ladanyi 2009 Overall Record: 21-10 2009 SEC Record/Finish: 3-3/3rd 2009 Regional/National Finish: 1st/4th Letterwinners Returning/Lost: 11/1 Gymnastics SID: Mary Howard SID Phone: (352) 375-4683, ext. 6100 SID Email: maryh@gators.uaa.ufl.edu Website: www.GatorZone.com Series Record: Florida leads. 54-29



Duckworth

ALABAMA

FEB. 5 (7 P.M.)

BATON ROUGE, LA.

TEXAS WOMAN'S

FEB. 12 (7 P.M.) **BATON ROUGE, LA.** Location: Denton. Texas Enrollment: 12.183 Nickname: Pioneers Colors: Maroon (202) and White Conference: Midwest Independent Athletics Director: Chalese Connors Arena: Kitty Magee Arena (1,800) Head Coach: Frank Kudlac Record at School: 436-477 (31 years) Career Record: 436-477 (31 years) Assistant Coaches: Lisa Klein. Tim Rivera 2009 Overall Record: 13-19 2009 MIC Record/Finish: 1-2/3rd 2009 Regional/National Finish: 4th (USAG Collegiate National Championships) Letterwinners Returning/Lost: 10/7 Gymnastics SID: Naveen Boppana SID Phone: (940) 898-2373 SID Email: nboppana@twu.edu Website: www.twuathletics.com Series Record: LSU leads. 10-0

ARKANSAS

FEB. 19 (7 P.M.) FAYETTEVILLE. ARK. Location: Fayetteville, Ark. Enrollment: 19.849 Nickname: Razorhacks Colors: Cardinal and White Conference: Southeastern Athletics Director: Jeff Long Arena: Barnhill Arena (8,500) Head Coaches: Mark and Rene Cook Record at School: 88-117-2 (7 years) Mark's Career Record: 124-129-2 (11 years) Rene's Career Record: 88-117-2 (7 years) Assistant Coach: Tom Farden 2009 Overall Record: 21-14 2009 SEC Record/Finish: 3-3/6th 2009 Regional/National Finish: 1st/5th Letterwinners Returning/Lost: 8/1 Gymnastics SID: Robby Edwards SID Phone: (479) 575-2751 SID Email: robbye@uark.edu Website: www.ArkansasRazorbacks.com Series Record: LSU leads, 17-1



Location: Tuscaloosa, Ala. Enrollment: 27,052 Nickname: Crimson Tide Colors: Crimson and White Conference: Southeastern Athletics Director: Mal Moore Arena: Coleman Coliseum (15,075) Head Coach: Sarah Patterson Record at School: 384-88-4 (31 years) Career Record: 384-88-4 (31 years) Assistant Coaches: David Patterson, Bryan Raschilla, Dana 2009 Overall Record: 28-6 2009 SEC Record/Finish: 2-4/1st 2009 Regional/National Finish: 1st/2nd Letterwinners Returning/Lost: 14/5 Gymnastics SID: Roots Woodruff , SID Phone: (205) 348-2088 SID Email: rwoodruff@ia.ua.edu Website: www.rolltide.com Series Record: Alabama leads, 80-14-2





2010 Opponents



Gloria Johnson

GEORGIA FEB. 26 (6:30 P.M.)

ATHENS, GA. Location: Athens, Ga. Enrollment: 34,180 Nickname: Gym Dogs Colors: Red and Black Conference: Southeastern Athletics Director: Damon Evans Arena: Stegeman Coliseum (10,224) Head Coach: Jay Clark Record at School: 0-0 (First year) Career Record: 0-0 (First year) Assistant Coaches: Doug McCavinn, Julie Clark 2009 Overall Record: 32-1 2009 SEC Record/Finish: 6-0/2nd 2009 Regional/National Finish: 1st/1st Letterwinners Returning/Lost: 10/4 Gymnastics SIDs: Ben Beaty/Kate Burkholder SID Phone: (706) 542-9344 SID Emails: bbeaty@sports.uga.edu; kateburk@sports.uga.edu Website: www.georgiadogs.com Series Record: Georgia leads, 61-15-2

OREGON STATE

MARCH 5 (7 P.M.) BATON ROUGE, LA. Location: Corvallis, Ore. Enrollment: 20.200 Nickname: Beavers Colors: Orange and Black Conference: Pac-10 Athletics Director: Bob De Carolis Arena: Gill Coliseum (8,100) Head Coach: Tanya Chaplin Record at School: 223-106-1 (12 years) Career Record: 223-106-1 (12 years) Assistant Coaches: Michael Chaplin, John Carney 2009 Overall Record: 21-13 2009 Pac-10 Record/Finish: 3-3/2nd 2009 Regional/National Finish: 2nd/11th Letterwinners Returning/Lost: 9/6 Gymnastics SID: Jason Amberg SID Phone: (541) 737-7469 SID Email: jason.amberg@oregonstate.edu Website: www.osubeavers.com Series Record: LSU leads, 9-6-1



IOWA

MARCH 12 (7 P.M.) **BATON ROUGE, LA.** Location: Iowa City, Iowa Enrollment: 30,328 Nickname: Hawkeyes Colors: Black and Gold Conference: Big Ten Athletics Director: Gary Barta Arena: Carver-Hawkeye Arena (15,500) Head Coach: Larissa Libby Record at School: 40-51-1 (5 years) Career Record: 40-51-1 (5 years) Assistant Coaches: Caleb Phillips, Linas Gaveika 2009 Overall Record: 10-16 2009 Big Ten Record/Finish: 2-2/7th 2009 Regional/National Finish: 6th/--Letterwinners Returning/Lost: 15/6 Gymnastics SID: Nick Hegland SID Phone: (319) 335-9411 SID Email: nicholas-hegland@uiowa.edu Website: www.hawkeyesports.com Series Record: LSU leads. 8-1

CENTENARY

MARCH 19 (6 P.M.) SHREVEPORT, LA. Location: Shreveport, La. Enrollment: 973 Nickname: Ladies Colors: Maroon and White Conference: Midwest Independent (MIC) Athletics Director: Dr. Tom Tallach Arena: Gold Dome (3,000) Head Coach: Gretchen Goerlitz Record at School: 0-0 (First year) Career Record: 0-0 (First year) Assistant Coach: N/A 2009 Overall Record: 7-15 2009 MIC Record/Finish: 0-3/4th 2009 Regional/National Finish: --/--Letterwinners Returning/Lost: 11/3 Gymnastics SID: Allison McClain , SID Phone: (318) 869-5092 SID Email: amcclain2@centenary.edu Website: www.GoCentenary.com Series Record: LSU leads, 27-1



Nikki Lyons



SEC CHAMPIONSHIPS SATURDAY, MARCH 27 (3 P.M.) JACKSONVILLE, FLA. VETERANS MEMORIAL ARENA (12,217)

NCAA REGIONALS SATURDAY, APRIL 10 SITE TBD

NCAA CHAMPIONSHIPS APRIL 22-24 GAINESVILLE, FLA. O'CONNELL CENTER





LSU

Sabrina (Franceschelli

5-3 • Senior • Roslindale, Mass. • Another Course to College

2009 Second Team All-American (AA) 2009 SEC Academic Honor Roll 2008 Academic All-American 2008 SEC Academic Honor Roll 2007 SEC Freshmen Academic Honor Roll


JUNIOR SEASON (2009)

Earned Second Team All-America status in the all-around by scoring a 39.250 in the NCAA Prelims (4/16) ... Competed in the all-around in 10 of 15 meets during the season ... Set a career high all-around score with a 39.325 at Centenary (3/13) and did not score lower than a 9.825 in the meet ... Tied her career high on vault with a 9.825 at the NCAA Prelims (4/16) and set a new career high on bars with a 9.925 against North Carolina and Illinois-Chicago (2/20) and a career-best on beam with a 9.85 against Florida (2/6) ... Solid competitor on all four events but excelled on bars where she finished second on the team with a 9.804 season average ... Also finished second on the team with a 9.737 season average of 9.769 ... Performed well for the Tigers down the stretch by posting four scores of 9.80 or better in the final five meets, including two 9.85's at the NCAA Championships (4/16-17) ... Member of the SEC Academic Honor Roll for the third straight season.

SOPHOMORE SEASON (2008)

Saw action on each of the four events for the Tigers during the season, competing most consistently on the bars, beam and floor ... Scored a career-high 9.850 on the bars against Alabama (2/22) ... Matched that total on the bars against Michigan State (2/29) ... Scored a 9.825 on the bars against Florida (2/15) ... Won the first individual event title of her career versus lowa (1/11), taking home top honors on the bars with a score of 9.825 ... Captured her first floor event title against Kentucky (2/1) with a career high score of 9.850 ... Scored a career high on the floor against Washington (3/7 - 9.875) ... Posted a career-high on the beam against Auburn and West Virginia with a 9.825 (2/8) ... Notched a respectable 9.800 on the floor at the SEC Championships (3/29) ... Made her first career appearance in the all-around versus Georgia (1/26) and scored a 38.425 ... Appeared in the all-around against Washington (3/7) and scored a career-high 39.050 ... Topped that all-around performance with a career-high 39.150 at North Carolina State (3/14), good enough for second place in the meet ... Also scored a career-high 9.750 on the vault at North Carolina State (3/14) ... Earned a share of the bars event title at N.C. State with a 9.825 ... Performed well in the preliminary round at the NCAA Championships (4/24) ... Scored a 9.825 on the bars, a 9.775 on the beam and a 9.800 on the floor ... Went on to notch a 9.800 on the bars. a 9.750 on the beam and a 9.700 on the floor at the Super Six (4/25) ... Was named to the SEC Academic Honor Roll in addition to earning NACGC Academic All-American honors.





FRESHMAN SEASON (2007)

A mainstay in the Tigers' vault and beam lineups as a freshman she also saw occasional action on the uneven bars ...Turned in her best meet of the season against top-ranked Florida, posting career-highs of 9.825 on both the vault and beam ... Did not score below a 9.700 on the vault all year, while averaging a 9.746 ... Finished the year with a 9.671 average on the beam ... Tallied a 9.800 on the event at the NCAA Championships ... Competed on the bars three times ... Notched a career-high 9.825 versus Penn State.

CLUB/HIGH SCHOOL

Trained under Kristen Freundlich and Ivan Ivanov at the Massachusetts Gymnastics Center ... Competed for five seasons as an international elite gymnast before dropping down to Level 10 for her senior season ... Qualified for Level 10 nationals as a senior where she placed 21st in the all-around and sixth on the uneven bars ... Prepped at Another Course to College ... Was a member of the honor roll.

PERSONAL

Full name is Sabrina Maria Franceschelli ... Born May 17, 1988 ... Daughter of Theresa and Nicholas Franceschelli ... Has two sisters, Heather and Angiolina, and a brother, Nick ... Majoring in elementary education.

FRANCESCHELLI'S CAREER HIGHS

Vault: 9.825 (3 times; last: 4-16-09 at NCAA Championship Prelims) Bars: 9.925 (2-20-09 vs. North Carolina/Illinois-Chicago) Beam: 9.850 (2-6-09 vs. Florida) Floor: 9.875 (3-7-08 vs. Washington) All-Around: 39.325 (3-13-09 at Centenary)

FRANCESCHELLI'S CAREER INDIVIDUAL TITLES

Bars: 2 Floor: 1 Total: 3



ABOUT SABRINA Name: Sabrina Franceschelli Nickname: Brini Favorite color: Purple Favorite restaurant and what city is it in? The Cheesecake Factory in Boston Favorite food: Tacos Favorite actor and actress: Orlando Bloom and Jennifer Aniston After college I want to: Teach The TV show I never miss: One Tree Hill If you could have one super power what would it be? Climb up walls Favorite band/musical artist: Not sure! Favorite movie: He's Just Not That Into You My favorite thing about LSU is: The sports! My favorite sport besides gymnastics is: Hockey What superstitions do you have? I have to take a bath before every meet and spray the bar before my routine. Who inspires you? My older sister and my dad The best piece of advice I ever received was: To stand up for myself I've always wanted to travel to: Italy where my dad went Before a meet I have to: Pray and talk to my mom What I will miss most about LSU when I leave: My coaches Three words that best describe me are: Motivated, crazy and determined Three words that best describe our team are: Beastly, hardworking, silly

Summer Hubbard

4-11 • Senior • St. Petersburg, Fla. • St. Petersburg HS

2009 First Team All-American (UB) 2008 First Team All-American (UB) 2007 SEC Freshmen Academic Honor Roll

JUNIOR SEASON (2009)


Earned First Team All-America honors for the second straight years on bars with a 9.875 at the NCAA Championship Prelims (4/16) ... Excelled for the Tigers on bars, beam and floor and competed in all three events every meet ... Finished the season ranked No. 25 nationally on beam with a 9.870 RQS ... Set a career high with a 9.90 on beam, earning the score three times ... Tallied a career-high 9.875 on floor four meets in a row in the middle of the season ... Had arguably her best meet as a Tiger at Centenary (3/13) when she posted 9.90's on bars and beam and a 9.875 on floor ... Earned five individual titles – one on bars and four on beam ... Captured the bars title at the NCAA Central Regional (4/4) with a season-best 9.925 ... Tallied beam titles against Kentucky (1/23), Alabama (2/13), Arkansas (2/27) and Centenary (3/13), scoring a 9.90 three times and a 9.875 in those meets ... Recorded a 9.80 on beam and a 9.825 on floor at the SEC Championship (3/21) ... Was impressive at the NCAA Championships with a 9.875 on bars and a 9.80 on floor in the prelims and


a 9.825 on bars and 9.85 on floor in the Super Six (4/17).

SOPHOMORE SEASON (2008)

Earned All-America honors on the bars at the NCAA Championship Prelims ... A major contributor to the Tigers' success on the bars ... Made her season debut on the bars against Kentucky

(2/1 - 9.850) after missing the first four meets of the year due to a back injury ... Won a share of the bars event title against Kentucky (2/1) and Michigan State (2/29) ... Notched a career-high on the bars against Michigan State with a 9.950 (2/29) ... Scored a 9.875 on the bars against Florida (2/15), taking home the event title ... Made her season debut on the floor against Centenary (3/2), posting a career-high 9.850 ... Posted a career-high on the beam at North Carolina State with a 9.800 (3/14) ... Notched a respectable 9.800 on the bars at the SEC Championships (3/29) ... Scored an impressive 9.925 on the bars at the NCAA Central Regional (4/12) ... Tallied a 9.925 on the bars in the preliminary round of the NCAA Championships (4/24) ... Followed that up with a 9.850 on the bars at the Super Six (4/25).





FRESHMAN SEASON (2007)

A standout on the bars, she competed on the event in every meet for the Tigers as a freshman ... Won three meet titles on the bars ... Picked up her first win at Iowa (9.850) ... Earned her others against Arkansas (9.875) and Centenary (9.900) ... Finished second on the event at the NCAA Southeast Regional Championships after scoring a career-high tying 9.900 ... Posted a 9.875 at the SEC Championships (3/31) ... Finished the year with a 9.778 average on the bars, the second highest on the team ... Also saw limited action on the beam and floor ... Recorded top marks of 9.750 on both events.

CLUB/HIGH SCHOOL


Trained at Tampa Bay Turners under coaches Brad Harris, Amy Shultess and Heather Breasbo ... Qualified to the 2006 Level 10 Junior Olympic Nationals, where she placed second on the bars, third on the beam, seventh on the floor and sixth in the all-around in the Senior C section ... Won the 2006 regional titles on the bars, beam, floor and in the all-around ... Attended St. Petersburg High School where she also competed in diving and cheerleading.

PERSONAL

Full name is Summer Anne Hubbard ... Born July 25, 1988 ... Daughter of Annemarie and Guy Hubbard ... Majoring in mass communication with a concentration in journalism.

HUBBARD'S CAREER HIGHS

Bars: 9.950 (2-29-08 vs. Michigan State) Beam: 9.900 (3 times; last: 3-13-09 at Centenary) Floor: 9.875 (4 times; last: 3-13-09 at Centenary)



HUBBARD'S CAREER INDIVIDUAL TITLES Bars: 7

Bars: 7 Beam: 4 Total: 11

ABOUT SUMMER

Name: Summer Hubbard Nickname: Sum Favorite color: Pink Favorite restaurant and what city it is in: Salt Rock Grill in Indian Rocks Beach, Fla. Favorite actor and actress: Adam Sandler and Reese Witherspoon After college I want to: Be a Dallas Cowboys cheerleader (to cheer for Bradie James) and then get into broadcasting The TV show I never miss: The Hills or The Real World If you could have one super power what would it be? To stop time or time travel Favorite band/musical artist: I like it all. Favorite movie: I like too many to choose. My favorite thing about LSU is: Tailgating My favorite sport besides gymnastics is: Baseball and football What superstitions do you have? None. Who inspires you? My grandma The best advice I ever received is: When you think it's too hard or you feel too tired, keep pushing; it will get easier. I always wanted to travel to: Greece Before a meet I have to: Listen to my iPod and dance What I will miss most about LSU when I leave: teammates and tailgating Three words that best describe me are: peppy, encouraging, demanding Three words that best describe our team are: fun, cohesive, dynamic

Susan Sackson

5-0 • Senior • Spring, Texas • Klein HS

2009 First Team All-American (AA, VT) 2009 Second Team All-American (BB) 2009 NCAA Central Regional All-Around Champion 2009 SEC Beam Champion 2009 First Team All-SEC 2009 SEC Academic Honor Roll 2008 NCAA Vault National Champion 2008 SEC Vault Champion 2008 First Team All-SEC 2008 First Team All-American (BB, FX, VT, AA) 2007 First Team All-American (FX)

The 2008 NCAA Vault National Champion with a score of 9.8563 at the

individual event finals at the NCAA Championships (4/26) ... A 2008 First Team

All-American on the beam, floor, vault and all-around ... A 2008 first-team

All-SEC selection ... A solid all-around athlete for the Tigers that has proven

all but two meets this season ... Finished sixth in the all-around at the SEC

title at the SEC Championships with a 9.950 ... Posted a 39.500 in the all-

9.900 abilities on each of the four events ... Was an all-around competitor in

Championships (3/29) with a 39.450 ... Also captured a share of the vault event

around at the NCAA Central Regional, tying for third ... Notched scores of 9.950

on the vault, 9.850 on the bars, 9.800 on the beam and 9.900 on the floor at

one of the best all-around scores for

the season ... Scored a 39.500 in

SOPHOMORE SEASON (2008)

JUNIOR SEASON (2009)


Provided outstanding scoring potential at the end of the lineup all season in all four events ... Earned three All-America honors including First Team recognition in the all-around and vault and a Second-Team honor on beam ... Is an eight-time All-American which is third highest in LSU history ... Captured the all-around at the NCAA Central Regional in Columbus, Ohio (4/4) with a 39.600 ... Nearly repeated as NCAA Vault National Champion as she finished second behind teammate Ashleigh Clare-Kearney with a 9.8938 average (9.9125 first vault, 9.8750 second) ... Finished No. 4 nationally in the all-around rankings with a 39.505 RQS and also ranked in the top 20 in three other events - No. 12 on vault with a 9.90 RQS, No. 14 on bars (9.885) and No. 16 on beam (9.880) ... Tied a season and career high with a 9.95 on vault in the NCAA Prelims (4/16) to advance to the Individual Event Finals ... Earned First Team All-SEC honors for the second straight season after she became SEC Beam Champion with a 9.90 and finished second in the all-around with a 39.525 ... Set a career high with a 39.700 all-around score against NC State when she also set a career high with a 9.95 on beam ... Earned her first career SEC Gymnast of the Week honor (3/10) for her performance against NC State ... Matched her career high of 9.95 on vault twice with the final time coming in the NCAA Prelims ... Equaled her career high on floor with a 9.975 at Centenary (3/13) ... Led the team with a 39.352 all-around average and a 9.853 beam average ... Finished second on the team with a 9.895 vault average and a 9.797 floor average ... Claimed 19 individual titles in the season – six on beam, four all-around, four on vault, three on bars and two on floor ... Four all-

around titles came at lowa when she scored a 39.350, against NC State (39.700), at Centenary (39.550) and at the Central Regional (39.600) ... Enters her senior season with 29 career individual titles ... Member of the SEC Academic Honor Roll.



the NCAA Regionals for

the Tigers during




the all-around in the preliminary round of the NCAA Championships (4/24) ... Notched a 9.875 on the floor and bars, while scoring a 9.850 on the beam and a 9.900 on the floor in the preliminary round of the NCAA Championships ... Scored an impressive 9.925 on the vault at the Super Six (4/25), as well as a 9.800 on the beam and a 9.875 on the floor ... Tied the fifth-highest score on the vault in LSU history, scoring a 9.975 against Florida (2/15) ... Additionally, she surpassed her career high in the all-around for the fourth time this season, scoring a 39.525 against Florida (2/15) ... Matched that all-around score against Centenary (3/2) ... Notched back-to-back-to-back 9.975 scores on the floor against Michigan State (2/29), Centenary (3/2) and Washington (3/7) ... Won a share of the beam title against Washington, posting a 9.825 ... Scored a season high on the beam at N.C. State with a 9.850 ... Posted a 39.400 against Auburn and West Virginia (2/8), a 39.250 versus Georgia (1/26), a 39.225 at Arkansas (1/18) and a 39.050 at N.C. State (3/14) ... Has posted season top scores of 9.975 on the vault, 9.975 on the floor, 9.950 on the bars and 9.850 on the beam.

FRESHMAN SEASON (2007)

Developed into a solid all-arounder for LSU by the end of the season, seeing fourevent action in each of the Tigers' last three meets ... Capped the year by earning first-team All-America honors on the floor at the NCAA Championships ... Scored a 9.850 during prelims to advance to the Individual Event Finals where she placed 15th overall with a 9.7875 ... In the all-around, notched a career-high 39.200 at the NCAA Southeast Regional Championships ... Score was good enough for a fifthplace finish ... Tallied a 39.150 at the SEC Championships ... Throughout the season, posted career-highs of 9.900 on each of the four individual events ... Picked up the first individual event title of her career against Centenary, winning a share of the uneven bars crown with a 9.900 ... Finished the year with season averages of 9.867 on the vault, 9.801 on the floor, 9.723 on the bars and 9.703 on the beam ... Was exceptional against top-ranked Florida, recording scores of 9.900 on the beam, 9.875 on the bars and 9.850 on the floor.

CLUB/HIGH SCHOOL

Trained under Dan and Ashley Baker at Stars Gymnastics ... One of the nation's top elite level performers, she was a four-time member of the USA National Team ... Competed at the 2005 Elite National Classic where she finished fourth in the all-around ... Also finished fifth in the all-around at the 2001 USA Championships and was third at the Pan-Am Games in 2000 ... Competed as a Level 10 her senior season ... Qualified to J.O. Nationals where she finished first on the floor, second on the vault, fourth on the beam and seventh in the all-around ... Recorded career highs of 9.800 on the bars and beam, 9.850 on the floor and 9.900 on the vault during her club career.



PERSONAL

Full name is Susan Michelle Jackson ... Born April 6, 1987 ... Daughter of Karen and James Jackson ... Has an older sister, Robin, and an older brother, David ... Majoring in mass communications.

JACKSON'S CAREER HIGHS

Vault: 9.950 (5 times; last: 4-16-09 at NCAA Championship Prelims) Bars: 9.950 (3-2-08 at Centenary) Beam: 9.950 (3-7-09 vs. NC State) Floor: 9.975 (4 times; last: 3-13-09 at Centenary) All-Around: 39.700 (3-7-09 vs. NC State)

JACKSON'S CAREER INDIVIDUAL TITLES

Vault: 7 Bars: 5 Beam: 7 Floor: 5 All-Around: 5 Total: 29

ABOUT SUSAN

Name: Susan Jackson Nickname: Suz, Sue Favorite color: Pink Favorite restaurant and what city is it in? Sweet Tomato in Houston, Texas Favorite restaurant and what city is it in? Sweet Tomato in Houston, Texas Favorite food: Sloppy joe Favorite actor: Vince Vaughn Favorite band/musical artist: Rascal Flatts and all country My favorite sport besides gymnastics is: Baseball Who inspires you? Different people for different situations....but mostly my family I've always wanted to travel to: Russia Before a meet I have to: Drink a diet coke What I will miss most about LSU when I leave: Football season and competing with my best friends Three words that best describe me are: Spontaneous, prankster, entertaining

Kayla Rogers 5-1 • Senior• Liberty, Mo. • Liberty HS

2009 Second Team All-American (FX) 2009 SEC Academic Honor Roll

2008 SEC Academic Honor Roll 2007 SEC Freshmen Academic Honor Roll

JUNIOR SEASON (2009)


Earned the first All-America honor of her career by becoming a Second Team All-American with a 9.85 on floor at the NCAA Championship Prelims (4/16) ... Was a strong competitor in two events - vault and floor - all season for the Tigers as she led off both events in every meet ... Captured her first career individual title with a career-high 9.925 on floor against North Carolina and Illinois-Chicago (2/20) ... Tied her career high on vault by scoring a 9.90 against Arkansas (2/27) and Centenary (3/13) ... Increased her production on floor where she scored a 9.825 or higher in the last six meets including a 9.85 in the Super Six (4/17) ... Was also excellent on vault where she posted eight scores of 9.80 or higher all season including two 9.85's in a row at the SEC Championships (3/21) and NCAA Regional (4/4) and a 9.825 at the NCAA Championship Prelims ... Also posted a 9.825 on floor at the SEC Championship and NCAA Regional ... Earned status on the SEC Academic Honor Roll for the third straight season.

SOPHOMORE SEASON (2008)

Saw action on the vault, bars and floor for the Tigers this year ... Greatly improved on the floor during the 2008 campaign ... Scored a career-high 9.900 on the floor against Michigan State (2/29) ... Competed well at the SEC Championships, notching a 9.825 on the vault and a 9.800 on the floor ... Followed that performance with a 9.875 on the vault and a 9.825 on the floor at the NCAA Central Regionals (4/12) ... Notched a 9.775 on the vault and a 9.650 on the floor in the preliminary round of the NCAA Championships (4/24) ... Posted a season-high on the vault (9.850) against Auburn and West Virginia (2/8) ... Scored a 9.825 on the vault against Alabama (2/22) and against Washington (9.825) ... Made her collegiate debut on the bars at the Cancun Classic (1/4) ... Notched a 9.700 on the floor and a 9.675 on the bars in that outing ... Tied her career high on the vault with a 9.900 at N.C. State (3/14) ... Member of the SEC Academic Honor Roll.







FRESHMAN SEASON (2007)

Served as the Tigers' lead-off performer on the vault during her freshman campaign ... Excelled in that capacity, averaging a solid 9.763 on the event over the course of the season ... Notched a career-high 9.900 at the NCAA Southeast Regional Championships ... Was nearly as good at the SEC Championships, posting a 9.850 ... Also scored a 9.825 on three different occasions as well as a 9.800 twice.

CLUB/HIGH SCHOOL

Competed for Al and Armine Fong and Rodney Gust at Great American Gymnastics Express ... A five-time Junior Olympic National qualifier ... Finished 10th in the allaround at the 2005 championship meet ... Was second on the vault and 15th in the all-around at the 2004 nationals ... Won the 2005 Missouri state all-around title ... Was named the Show-Me Female Athlete of the Year in 2002 ... Attended Liberty High School ... A member of the school's honor roll, she was also a MAP testing scholar and a French honors student.

PERSONAL

Full name is Kayla Mishay Rogers ... Born August, 24, 1987 ... Daughter of Dana and Jim Rogers ... Has a younger sister, Courtney ... Majoring in biological sciences.



ROGERS' CAREER HIGHS

Vault: 9.900 (4 times; last: 3-13-09 at Centenary) Bars: 9.675 (1-4-08 at Cancun Classic) Floor: 9.925 (2-20-09 vs. North Carolina/Illinois-Chicago)

ROGERS' CAREER INDIVIDUAL TITLES Floor: 1

ABOUT KAYLA

Name: Kayla Rogers Nickname: K Major: Biology After college I want to: Go to pharmacy school Who inspires you: my sister Courtney The TV show I never miss is: Entourage and Grey's Anatomy My favorite sporting event to watch is: diving My biggest pet peeve is: When people say they are going to do something and they don't follow through. Hypocritical or judgmental people. My favorite place on LSU campus is: The art quad by the design building, where all the sculptures are. Before a meet I have to: I don't have to do anything. I'm not a superstitious person. What I will miss most about LSU when I leave: The LSU tailgating and gameday atmosphere

Samantha Engle 5-2 • Junior • Plano, Texas • Spring Creek Academy

SOPHOMORE SEASON (2009)

Competed every meet on bars and was a regular in the beam lineup ... Also competed five times on floor ... Scored a career high 9.875 on bars against Florida (2/6) and posted 11 scores of 9.80 or higher on bars after not competing in the event at all as a freshman ... Tied her career high on beam with two 9.85's on the season - against Florida (2/6) and at the NCAA Championship Prelims (4/16) ... After not competing on floor in eight straight meets, she tallied a season-high 9.825 in the Super Six (4/17) ... Performed well at the NCAA Central Regional (4/4) and the Championship Prelims when she posted a 9.80 on bars both times and a 9.825 on beam at the regional and 9.85 in the prelims ... Captured her first career individual title by scoring a 9.825 on beam at Iowa (1/9).

FRESHMAN SEASON (2008)

A mainstay in the Tigers' beam and floor lineups this season ... Averaged a 9.7038 on the floor, posting nine scores of 9.800 or higher in 16 meets ... Scored a careerhigh 9.850 on the beam versus Auburn and West Virginia (2/8) ... Posted a careerhigh 9.900 on the floor against Washington (3/7) ... Performed exceptionally well at the NCAA Central Regionals, notching a 9.800 on the beam and a 9.850 on the floor ... Posted a 9.825 on the floor and a 9.750 in the Tigers preliminary round at the NCAA Championships (4/24) ... Scored a 9.850 on the floor at the Super Six (4/25).





CLUB/HIGH SCHOOL

Trained under Larry McDoungh and Brian Streeter at Metroplex Gymnastics ... A four-time Level 10 J.O. National qualifier ... Was the 2007 national floor champion ... Won the all-around and beam titles and placed fifth on both the vault and bars at the 2005 national meet ... Won both the state and regional all-around titles before going on to finish eighth at the national championships in 2004 ... Attended Spring Creek Academy ... Graduated with a 3.9 grade point average ... Was also given the Pride of Texas Award in 2005.

PERSONAL


Full name is Samantha Rose Engle ... Daughter of Sandra and Gary Holsaple ... Born August 26, 1989 ... Plans to major in kinesiology.

ENGLE'S CAREER HIGHS

Bars: 9.875 (2-6-09 vs. Florida) Beam: 9.850 (3 times; last: 4-16-09 at NCAA Championship Prelims) Floor: 9.900 (3-7-08 vs. Washington)

ENGLE'S CAREER INDIVIDUAL TITLES

Beam: 1



ABOUT SAMANTHA

Name: Samantha Rose Engle Nickname: Sam Favorite color: Purple Favorite restaurant: Chipotle Favorite food: Strawberry Ice Cream Favorite actor: Adam Sandler After college I want to: travel to Europe and then maybe apply to physical therapy school The TV show I never miss: House Favorite band: I have no idea. There are too many I like! My favorite thing about LSU is: Saturday nights at Tiger Stadium and the Design Building What superstitions do you have? I don't know if these are superstitions really, but I must count the stairs any time I go up or down and I cant stand it when the dishwasher is out of order The best advice I ever received is: "Have faith in yourself as others have faith in you."

Before a meet I have to: Have Paige tie my ribbon in my hair

What I will miss most about LSU when I leave: my teammates and LSU gamedays Three words that best describe me: independent, clumsy, silly

Three words that describe our team are: united, outgoing, loud, focused. (Sorry, that's four words!)

Nikki Lyons

5-3 • Sophomore • Mountaintop, Pa. • Crestwood HS



SOPHOMORE SEASON (2009)

Suffered a broken foot before the season began and received a redshirt ... Did not compete.

FRESHMAN SEASON (2008)

Proved to be a solid performer for the Tigers this year, competing primarily on the vault and bars while also seeing limited action on the beam ... Steadily improved in each meet this season ... In her first SEC Championships (3/29), posted a 9.850 on the vault ... Scored a 9.900 on the vault and a 9.850 on the beam at the NCAA Central Regionals (4/12) ... Scored a 9.800 on the vault, a 9.700 on the bars and on the beam in the preliminary round of the NCAA Championships (4/24) ... Notched a 9.850 on the vault at the Super Six, along with a 9.625 on the floor (4/25) ... Had a career meet against Auburn and West Virginia (2/11), scoring career-highs on the vault (9.900) and bars (9.850) ... Matched her career high on the vault against Florida ... Matched her career-high on the vault against Florida ... Matched her career-high on the vault against Klichigan State (2/29), while scoring a career-high 9.900 on the beam ... Scored a 9.800 or better on the vault in 13 of the 16 meets this season ... Made her collegiate debut on the beam at Arkansas (1/18) and scored a solid 9.75 ... Suffered a sprained ankle against Washington (3/7), and did not compete at N.C. State (3/14).

CLUB/HIGH SCHOOL

Coached by Lori Dexter at Northeast Gymnastics ... Competed three years at the elite level, including one season as an international elite, before dropping down to Level 10 for her junior and senior seasons ... Was crowned the Level 10 regional champion in 2006 ... Went on to place fifth on the vault, sixth on the bars and 10th in the all-around at the J.O. National Championships that year ... Attended Crestwood High School ... Graduated with a 3.85 grade point average and was a member of the National Honors Society for five years.

PERSONAL

Full name is Nicole Marie Lyons ... Goes by Nikki ... Daughter of Sandie and Tim Lyons ... Has one older brother, Timmy ... A pre-med major.

LYONS' CAREER HIGHS

Vault: 9.900 (4 times; last: 4-12-08 at NCAA Regionals) Bars: 9.850 (2-8-08 vs. Aubum/W.Va.) Beam: 9.900 (2-29-08 vs. Michigan State)

ABOUT NIKKI

Name: Nicole Lyons Nickname: Nik Major: Kinesiology After College I want to: go to Physical Therapy school. My hobbies are: shopping, swimming and hanging out with my friends and family. Who inspires you? My parents The TV show I never miss is: The Hills. My favorite sporting event to watch is: Football. My biggest pet peeve is: when people lie. The best advice I ever received is: "If you're happy you will make others happy too." "Always remember your strength comes from your faith." My favorite place on LSU campus is: Tiger Stadium Before a meet I have to: Say a prayer and listen to my iPod Who is the biggest prankster on the team? Susan Who tells the best stories? Sam, because her stories just make me laugh. She has a hard time getting the story out because all she does is laugh. What I will miss most about LSU when I leave: football games

2010 LSU GYMNASTICS MEDIA GUIDE

Gloria Johnson

5-3 • Sophomore • Baton Rouge, La. • The Dunham School

FRESHMAN SEASON (2009)

Was solid on vault and beam as she competed in both events all season and also saw time in the floor lineup ... Proved to be one of the Tigers' best vaulters as she averaged a solid 9.818 in the event which ranked fourth on the team ... Scored four straight 9.825's on vault to open her career ... Earned SEC Freshman of the Week honors twice in back-to-back weeks for her strong performances against Alabama (2/13) and North Carolina and Illinois-Chicago (2/20) ... Helped guide LSU to its first win at Alabama since 1976 and took home SEC Freshman of the Week honors by posting a 9.825 on vault and a season-high 9.825 on beam as well as a 9.775 on floor ... Earned Freshman of the Week honors against UNC

and Illinois-Chicago by scoring career highs on vault and floor with identical 9.90 scores while also posting a 9.80 on beam ... Picked up her first career individual title with her

9.90 on vault against UNC and Illinois-Chicago ... Posted 12 scores of 9.80 or higher on vault, four of 9.80 or higher on beam and three on floor ... Scored a 9.85 on vault at both the SEC Championship (3/21) and NCAA Central Regional (4/4) and scored a 9.80 on vault at the Super Six (4/17) ... Tallied a 9.80 on floor at the regional.

CLUB/HIGH SCHOOL

Coached by Johnny Moyal at Elite Gymnastics ...Set the Louisiana all-time record for Level 10 at the State Championship in 2007 ... Won multiple Louisiana state all-around titles ... Finished second at the regional championship in 2007 ... Captured the beam title at the 2007 Junior Olympic National Championship ... Competed as an international elite level during the 2005 season ... Won the all-around at the National Training Center qualifier ... Attended The Dunham School in Baton Rouge, La.

PERSONAL

Full name is Gloria Alexandra Johnson ... daughter of Seth James and Isidora Johnson ... Has two sisters named: Jamie and Nicole ... Born May 1, 1990 ... Majoring in Fashion Merchandising at LSU.

JOHNSON'S CAREER HIGHS

Vault: 9.900 (2-20-09 vs. North Carolina/Illinois-Chicago) Beam: 9.825 (2 times; last: 2-27-09 vs. Arkansas) Floor: 9.900 (2-20-09 vs. North Carolina/Illinois-Chicago)

JOHNSON'S CAREER INDIVIDUAL TITLES Vault: 1

ABOUT GLORIA

Name: Gloria Johnson Nickname: G and Glo-Rida Major: Fashion Merchandising After college I want to: succeed in whatever I do My hobbies are: shopping and looking at magazines Something I've done that most people don't know is: played soccer in the first grade Who inspires you: when people say I can't do it and then I have to prove them wrong The TV show I never miss is: Sex and the City My favorite sporting event to watch is: LSU football My biggest pet peeve is: people cracking their necks and jaws. The best advice I ever received is: "Go for it!" My favorite place on LSU campus is: West Campus Apartments What I will miss most about LSU when I leave: the gymnastics team

Shley Lee 5-5 • Sophomore • Vacaville, Calif. • Vanden HS

FRESHMAN SEASON (2009)

Joined the team in January as a talented vaulter ... Competed three times on vault and scored a 9.625 at Auburn (1/30), a career-high 9.80 at Alabama (2/13) and a 9.775 at Centenary (3/13) ... Provided excellent depth on vault for the Tigers and will look to compete as a regular in the lineup as a sophomore.

CLUB/HIGH SCHOOL

Trained at Elite Gymnastics in Baton Rouge for Johnny Moyal and Jessica Conner ... A 2006 level 10 regional qualifier ... Finished second on vault at the 2006 level 10 California state championships ... Competed in track and field for one week before suffering an injury at Vanden High School.

PERSONAL

Full name is Ashley DeLane Lee ... Born November 23, 1990 ... Daughter of Joe Lee and Nicole Arabia ... Has one older sister Erica and one younger sister Morgan ... Her father Joe attended LSU ... Majoring in sports administration ... Chose to attend LSU because she has family in Baton Rouge and she loves her teammates and the atmosphere.

LEE'S CAREER HIGHS

Vault: 9.800 (2-13-09 at Alabama)

ABOUT ASHLEY

Name: Ashley Lee Nickname: Al Favorite color: pink and purple Favorite restaurant and what city it is in: Ed Debevic's in Chicago Favorite food: grandma's home-cooked meals Favorite actor: Matthew McConaughey After college I want to: be famous! If you could have one super power what would it be? Read people's minds Favorite band: Spice Girls Favorite movie: Sweetest Thing My favorite thing about LSU is: football games! My favorite sport besides gymnastics is: football What superstitions do you have? I have to wear my lucky socks before meets! Who inspires you? My grandparents I've always wanted to travel to: France What I will miss most about LSU when I leave: my team

Three words that best describe me are: energetic, outgoing, happy

Kaleigh Dickson 5-0 • Freshman • Oldsmar, Fla. • Academy of the Holy Names

CLUB/HIGH SCHOOL

Trained at LaFleur's Gymnastics in Tampa, Fla., under coaches Jeff LaFleur, Billy West and Amanda Stroud ... Was a three-time Level 10 Junior Olympic National Qualifier ... Placed second on vault and bars at the 2009 Florida state championships and finished second in the all-around ... Came in fourth in the all-around at the 2009 regional for Region 8 of USA Gymnastics and captured first place on vault and second on floor ... Was the 2008 Florida state vault and beam champion and finished second in the all-around ... Captured the all-around title at the 2008 regional with second-place finishes on vault and bars and a third-place mark on floor ... Finished 13th in the all-around at the 2008 national meet ... Placed 10th on bars and 17th in the all-around at the 2007 nationals ... Attended The Academy of the Holy Names High School in Tampa ... Earned status on the Principal and President's Honor Roll all four years ... Was a member of the Beta Club, Red Cross Club and Service Club ... Graduated with a 3.77 grade point average.

PERSONAL

Full name is Kaleigh Elizabeth Dickson ... Born August 15, 1991 ... Daughter of Bob and Joanne Dickson ... Has an older brother, Bobby, and a younger brother, Jack ... Plans to major in Mass Communication at LSU ... Chose LSU because of the coaches, team and staff as well as the academic programs.

ABOUT KALEIGH

Name: Kaleigh Dickson Nickname: Kay, Kales Favorite color: periwinkle Favorite restaurant and what city is it in? Carrabbas in Tampa, Fla. Favorite food: grilled chicken and pasta Favorite actor and actress: Paul Walker and Jennifer Anniston After college I want to: work for ESPN The TV show I never miss: Jon and Kate Plus Eight If you could have one super power what would it be? Mind reading Favorite band: everything Favorite movie: The Notebook My favorite thing about LSU is: gameday! My favorite sport besides gymnastics is: football Who inspires you? My family because they help me through it all and believe in me I've always wanted to travel to: Europe Before a meet I have to: listen to my IPod What I will miss most about LSU when I leave: the team and gamedays Three words that best describe me are: perpetually perky, nice and hardworking Three words that best describe our team are: hardworking, energetic and talented

Ericka Garcia

5-1 • Freshman • Mexico City, Mexico • Preparatoria No. 3 HS

CLUB/HIGH SCHOOL

Trained at Regio Club Gimnastico in Monterrey, Mexico, under coaches Antonio Barraza and Teresa Lopez ... Has represented Mexico in several international meets ... Competed at the 2009 Artistic Gymnastics World Championships in London, England ... Finished fifth in the all-around and on vault at the Hungarian Grand Prix 2009 Artistic Gymnastics Championships ... Captured the vault title and placed third on beam at the 33rd Memorial Joaquim Blume 2008 Artistic Gymnastics World Cup in Barcelona, Spain ... Earned third place on vault and ninth in the all-around at the 2008 Pacific Rim Gymnastics Championships in San Jose, Calif. ... Member of the Mexican national team that finished in third place at the XV Pan American Games in Rio de Janeiro, Brazil, in 2007 ... Attended Preparatoria No. 3 High School.

PERSONAL

Born August 13, 1990 ... Full name is Ericka Marlene Garcia Aguiñiga ... Daughter of Angeles Aguiñiga and the late Fernando Garcia ...Plans to major in nutrition at LSU.

ABOUT ERICKA

Name: Ericka Garcia

Favorite color: Purple

Favorite actor and actress: Hugh Laurie and Jennifer Aniston

After college I want to: Continue studying my major in nutrition and then work at a research center.

The TV show I never miss: House, Friends

If you could have one super power what would it be? I would like to fly.

Favorite band/musical artist: Shakira and Black Eyed Peas

Favorite movie: The Notebook, The Pianist, Charlie and the Chocolate Factory My favorite thing about LSU is: The gymnastics team and all the people on campus.

My favorite sport besides gymnastics is: Swimming

What superstitions do you have? Hmm, I don't think I have superstitions. Who inspires you? My mother

The best advice I ever received is: To never give up and fight for the things you want I always wanted to travel to: China and Russia

Before a meet I have to: Listen to my IPod and visualize my routines

Janelle Garcia

5-0 • Freshman • Miami, Fla. • A Beka Academy

CLUB/HIGH SCHOOL

Trained at Orlando Metro Gymnastics in Orlando, Fla., under coaches Jeff Wood and Christi Mitchell ... Was a Level 10 Junior Olympic National Qualifier ... Was the 2008 Region 8 and Florida state bar champion ... Finished third in the all-around in 2008 ... Reached nationals in 2006 and placed 15th in the all-around and ninth on floor ... Was home schooled since fourth grade through A Beka Academy ... A member of the Honor Roll.

PERSONAL

Born October 7, 1991 ... Daughter of Miguel and Marizel Garcia ... Has an older brother, Lester, and an older sister, Yesenia ... Plans to major in health and medicine ... Chose to attend LSU because of the coaches as well as the reputation of the program.

ABOUT JANELLE

Name: Janelle Garcia Nickname: (too embarrassing to share) Favorite color: pink! Favorite restaurant: Greens and Grille in Orlando, Fla. Favorite food: grilled salmon Favorite actor and actress: Jim Carey and Rachel McAdams After college I want to: BUT I just got here! I believe I will be going back home where I will make up for the eight years I have been living away from home. Hopefully my parents will want me back, though! haha The TV show I never miss: Jon and Kate plus 8 If you could have one super power what would it be? Either the ability to multiply myself so I can multitask or mind reading Favorite band: pretty much anything BUT COUNTRY Favorite movie: The Notebook, A Walk to Remember, and The Little Mermaid Favorite thing about LSU: Our homey/family like atmosphere AND having a pet tiger :)

My favorite sport besides gymnastics: baseball!

What superstitions do you have? None!

Who inspires you? My family and Brandi George

The best piece of advice I ever received was: "This is not the end; it is still the path" I've always wanted to travel to: Europe

Before a meet I have to: Just treat it like any other day

What I will miss most about LSU when I leave: the Math Lab and endless hours at Cox. Sike! Definitely the team and all the blessings/benefits that come with being part of it. Three words that best describe me are: dedicated, strong-willed and high-maintenance Three words that best describe our team: caring, committed, and blessed

Shelby Prunty 5-4 • Freshman • Hanover Park, III. • Bartlett HS

CLUB/HIGH SCHOOL

Competed for Todd Gardner at Illinois Gymnastics Institute in Westmont, Ill. ... Was a two-time Junior Olympic National gualifier ... Captured the 2009 Illinois state title on bars ... Placed 15th in the all-around at the 2007 national championships ... Earned the beam title at the 2007 Region 5 Championships ... Finished sixth on bars and 10th in the all-around at the 2006 nationals ... Was phenomenal at the 2006 Region 5 Championships where she captured the floor title and finished second in the all-around ... Was a member of the honor roll all four years of high school.

PERSONAL

Full name is Shelby Elizabeth Prunty ... Born September 1, 1991 ... Daughter of William and Cindy Prunty ... Has one older sister, Colby ... Plans to major in nutrition ... Her mother coaches gymnastics ... Chose to attend LSU because of her relationship with her teammates and coaches.

ABOUT SHELBY

Name: Shelby Prunty Nickname: Shelbs Favorite color: Aqua Favorite restaurant and what city is it in? Atcha Bakery and Café in Baton Rouge Favorite food: chicken Favorite actor and actress: Matthew McConaughey and Rachel McAdams After college I want to: dominate! The TV show I never miss: Grey's Anatomy If you could have one super power what would it be? Unlimited energy Favorite band: everything Favorite movie: Center Stage My favorite thing about LSU is: school spirit My favorite sport besides gymnastics is: football What superstitions do you have? I don't have any Who inspires you? My sister, Colby The best piece of advice I ever received was: Come to LSU I've always wanted to travel to: Europe Before a meet I have to: eat chicken What I will miss most about LSU when I leave: football games Three words that best describe me are: honest, happy, dedicated Three words that best describe our team are: family, hardworking, talented

Lainie Fleming 5-7 • Freshman • Glendale, Calif. • Mayfield HS

CLUB/HIGH SCHOOL

Trained at Club Champion Gymnastics under coaches Zak Johnson, Jennifer Dantzcher and Ivan Bereznyakov ... Captured the bars title at the 2007 California state championships ... Also won the bars titles at the 2007 LA Classic and the 2008 Surf City Classic ... Attended Mayfield Senior School ... Member of the California Scholarship Foundation for all four years and was a member of the national honor society her junior year ... Graduated with a 4.2 grade point average ... Received the class Latin award three years including AP Latin ... Also received the AP-US class award in 2008 and the math class award in 2007, 2008 and 2009.

PERSONAL

Full name is Elaine Theresa Fleming ... Goes by "Lainie" ... Born February 25, 1991 ... Daughter of Mark and Dara Fleming ... Has three younger brothers - Steven, Ryan and Luke ... Plans to major in kinesiology ... Chose LSU because she has family in Louisiana and has always wanted to compete for LSU.

ABOUT LAINIE

Name: Elaine Theresa Fleming Nickname: Lainie Favorite color: Purple Favorite restaurant and what city is it in? New Orleans Food and Spirits Favorite food: Crawfish Favorite actor: Will Ferrell After college I want to: Be a doctor The TV show I never miss: Scrubs If you could have one super power what would it be? To stop time Favorite band/musical artist: Coldplay, The Killers Favorite movie: Father of the Bride My favorite thing about LSU is: The school spirit My favorite sport besides gymnastics is: Football What superstitions do you have? I have to put my grips on my left hand first Who inspires you? My parents The best piece of advice I ever received was: "Come to LSU" I've always wanted to travel to: Paris Before a meet I have to: Eat pasta the night before What I will miss most about LSU when I leave: The Team Three words that best describe me are: Kind, hardworking, caring Three words that best describe our team are: Dedicated, supportive, happy

2010 LSU GYMNASTICS MEDIA GUIDE



5510 Season • L30, 157

CAREER RECORDS

Overall - 562-339-7 (.623) Regular Season - 395-210-5 (.651) Postseason - 167-129-2 (.564)

For the past two seasons LSU gymnastics has joined the elite list of teams to compete in the Super Six, and it is easy to see why the Tigers have reached the sport's highest collegiate stage because they are coached by one of the sport's elite coaches – D-D Breaux.

After taking the Tigers so close in the previous years, Breaux broke through into the six-team field for the first time in program history to compete for college gymnastics' national championship in 2008. The Tigers finished fifth, beating out rival Alabama, for the best finish in program history since the current NCAA format was implemented in 1993. In 2009, LSU made a repeat trip to the Super Six to compete for the national title, and one day later Breaux coached senior Ashleigh Clare-Kearney to a school-record two individual national titles on vault and floor.

As the "Dean of Coaches" at LSU, Breaux has represented the University at the highest level both in the gym and, most importantly, in the classroom for more than 30 years. Her dedication to the student-athlete on an individual basis has transcended into academic success, community involvement, Coach of the Year honors, SEC Championships, NCAA Regional Championships and top-10 national rankings throughout her tenure.

Now entering season No. 33 as the mastermind of the LSU gymnastics program, the fire in Breaux's eyes burns as brightly today as it did on her first day on the job.

Maintaining Excellence

What is so impressive about Breaux's success at LSU is the level of consistency she has been able to uphold in the face of all the adversity she has handled over the years. During her tenure Breaux has established and maintained LSU's reputation as one of the premier collegiate gymnastics programs in the country. Under her tutelage, the Tigers have placed among the nation's top-10 teams 21 times in 32 seasons, finishing a program-best fourth in 1988, fifth in 2008 and sixth on four separate occasions – including last season.

LSU has also placed among the top three in regional competition on 24 separate occasions, winning regional titles nine times in three different decades, including back-to-back firstplace regional finishes in 2008 and 2009. Her teams have included five national champions, 37 All-Americans with 91 All-America honors and 26 gymnasts with 42 All-SEC selections.

Additionally, Breaux's Tigers won the inaugural SEC Championship title in 1981 and have gone on to finish second four times and third five other times.

For her dedication to the sport and her teams' numerous accomplishments, Breaux has been recognized by her peers time and time again. In the summer of 2009, Breaux received one of the highest honors as she was voted into the USA Gymnastics Region 8 Hall of Fame. She has been named the SEC Coach of the Year on five occasions (1993, 1994, 1995, 2000 and 2005), NCAA Central Regional Coach of the Year four times (1999, 2002, 2005 and 2006) and was a finalist for National Coach of the Year honors in 1988 when she guided the Tigers to a fourth-place finish at the NCAA Championships.

To this day, the accolades continue to roll in for Breaux and LSU as the program has seemed to reach its zenith in recent years.

In 2009, LSU produced a schoolrecord six All-Americans with a total of 10 All-America honors, highlighted by senior Ashleigh Clare-Kearney who

took home first-team honors on vault, bars and floor and followed that up by winning two national titles. For the first time in school history and only the fourth time in NCAA history. LSU had the first and second-place finishers in the vault event final as Clare-Kearney won the national title and junior Susan Jackson was runnerup after winning the title in 2008. Clare-Kearney and Jackson both earned All-SEC honors for the second-straight year as Clare-Kearney repeated as SEC Floor Champion and Jackson was SEC Beam Champion. Clare-Kearney was named NCAA Central Region Gymnast of the Year, and Jackson won the NCAA Central Regional All-Around title to lead the Tigers to the NCAA Championships.

In 2008 under Breaux's tutelage, Clare-Kearney and Jackson racked up numerous individual accolades. Jackson was the NCAA Champion on vault. She also was a first-team All-



American in the all-around and on vault, beam and floor. Clare-Kearney --- also a first-team All-American on bars and floor -- was named the SEC Gymnast of the Year and also won the SEC All-Around title, the first Tiger gymnast to do so since 1991. LSU earned a total of seven All-America honors and produced two All-SEC selections.

In all it has been a very productive decade for LSU gymnastics, as the Tigers have finished in the top 10 every year but one since 2000 with eight NCAA appearances. The Tigers also reached all the way to a No. 1 ranking in 2005 and boasted a school-record four first-team All-Americans in 2007 - the same year in which the legendary Breaux picked up career victory No. 500. Four of LSU's five individual national championships have come since 2000. with Nicki Arnstad on floor in 2002, April Burkholder on beam in 2006, Susan Jackson on vault in 2008 and Ashleigh Clare-Kearney on vault and floor in 2009.

SEC Academic Honor Roll, an honor reserved for sophomores, juniors and seniors. In 1999, the Tigers posted the third-highest GPA in the nation and the highest of any team in the NCAA Championship field. Breaux's team won the Tiger Award in 2008 given to the team with the most community service hours, the highest GPA and national placement in postseason competition.

Also active members of the community, Breaux and her team continually participate in volunteer activities throughout the Baton Rouge area. From 2005-08 Breaux's teams were awarded the LSU CHAMPS Community Service Award after logging hundreds of hours of community service work. Breaux, who has served as the Chairman of the YWCA's Pink Ribbon Campaign for Breast Cancer, and her team have also volunteered their time to benefit the Muscular Dystrophy Association, St. Jude's Hospital and the Alzheimer's Association, among others. The Tigers' coach also took on a



An all-around coach

Aside from athletic honors, Breaux excels in recruiting quality studentathletes. A Louisianan through and through, Breaux concentrates her recruiting efforts in her native state, but her reach extends to the national and international levels as well where she has been responsible for recruiting some of Canada's top athletes of all time.

Outside of the gym, Breaux has taken an active role in the academic success her program has achieved in her 30-plus seasons at LSU. By making academic success her team's No. 1 priority, Breaux's teams have reached the highest scholastic goals she has established over the years. Throughout the country, she is acknowledged as having one of the finest academic teams year in and year out. LSU gymnasts have been named Academic All-Americans 94 times and members of the SEC Academic Honor Roll on 127 occasions since 1991. During the 2003 season, a school-record 13 of Breaux's student-athletes were named to the

new role in 2008 as the chair for LSU's United Way campaign, and just recently she received the McMain's Community Service Award from the McMain's Children's Development Center, a great honor for the coach.

For the past two years, the Tigers have joined forces with Foundation56 – established by former LSU standout linebacker and current Dallas Cowboys defensive star, Bradie James. James' mother, Etta, succumbed to breast cancer in February 2002. The Etta James Memorial Meet against Alabama in 2008 successfully raised \$30,000 to promote breast cancer awareness in the Baton Rouge area, and the Second Annual Etta James Memorial Meet in 2009 against North Carolina State raised more than \$50,000 for the organization to help fight the disease.

It is this delicate balance between exceptional academics, athletic excellence and exemplary community service efforts that has allowed Breaux to keep her team at the top of the national scene year in and year out.

Behind Breaux

The foundation for Breaux's coaching career developed long before her arrival at LSU. An excellent athlete in her own right Breaux's affiliation with the sport began at the club level where she was a nationally ranked gymnast by both the A.A.U. and the U.S.G.F. She was also a lunior Olympic National Champion that earned the S.A.A.U.'s Outstanding Gymnast award. By virtue of her accomplishments Breaux qualified as one of the top-15 athletes in the country to compete at the World Games Trials and was set to compete at the 1972 Olympic Trials before a career-ending knee injury forced her to retire.

Breaux, a native of Donaldsonville, La., attended Southeastern Louisiana University where she competed for the Lady Lions gymnastics team for two seasons (1972-73) and helped SLU to a second-place finish at the 1972 AIAW Championships.

Breaux then served as an assistant coach for the Lady Lions for three

seasons, where she also became a national level judge and served as the first state director for the Louisiana USA gymnastics program. She later transferred to LSU in 1976 where she earned both her bachelor's and

master's degrees. Breaux is one of eight children and comes from a great family tradition. Her narents, brothers, sisters and their spouses and children have supported the program since the coach's arrival at LSU. Breaux has two daughters, Jewel and Sara. Sara, her vounger child. played soccer at LSU and earned her degree in May 2009. Jewel, Breaux's older daughter, is also a graduate of LSU, a proud volunteer coach for the gymnastics team and provides color commentary on radio for away meets, lewel is married to Beau Fourrier, and they are the proud parents of Breaux's two grandsons, Porter Thomas - who is three years old – and Chase Hebert – who was born in Sept. 2009.

BREAUX'S YEAR-BY-YEAR RECORDS

YEAR	REGULAR SEASON	POSTSEASON	NATIONAL FINISH	REGIONAL FINISH	SEC FINISH
1978	9-1	-	9th*	1st*	-
1979	8-1-1	-	11th*	1st*	-
1980	10-3	-	6th*	1st*	-
1981	18-5	-	11th*	2nd*	1st
1982	12-5	1-2	-	Зrd	Зrd
1983	11-6	6-7-1	6th	Зrd	Зrc
1984	8-10	-	-	-	4th
1985	12-13	4-1	-	2nd	4th
1986	7-9	6-8	9th	1st	4th
1987	13-4	10-7	7th	2nd	4th
1988	15-5-1	13-4	4th	2nd	4th
1989	17-6	5-1	-	2nd	4tł
1990	16-3	11-6	6th	2nd	2nc
1991	9-8	9-8	7th	Зrd	Зro
1992	8-14	0-6	-	7th	5tł
1993	8-9	9-7-1	7th(t)	2nd	4th
1994	13-4-1	6-5	8th	2nd	Зro
1995	14-4	6-5	9th	3rd	2nc
1996	9-11	4-2	-	3rd	5tł
1997	12-6-1	4-7	12th	Зrd	Зro
1998	15-7	5-6	9th	Зrd	Зro
1999	11-6	6-4	9th	2nd	4th
2000	15-4-1	6-4	9th	2nd	2nc
2001	11-5	3-2	18th	Зrd	4tł
2002	10-10	6-4	8th	1st	4th
2003	10-10	5-5	10th	2nd	4tł
2004	15-6	7-3	7th	1st	Зro
2005	19-4	7-3	9th	1st	2nc
2006	14-11	5-5	8th	2nd	4tł
2007	13-9	6-4	7th	2nd	4tł
2008	17-6	9-6	5th	1st	4th
2009	16-5	8-7	6th	1st	4tł

32 Years 395-210-5 (.651) 167-129-2 (.564)

* AIAW finish

Regular season records include SEC Championships



INTRO THIS IS LSU PREVIEW TIGERS COACHES REVIEW HISTORY

RECORDS


A Hall of Fame Legacy

When D-D Breaux took over a fledgling LSU gymnastics program in the fall of 1977 Breaux was only a graduate student at LSU who had a dream of coaching a small program into a national power. More than 30 years later Breaux has established LSU as one of the nation's elite programs. For all her efforts in the sport of gymnastics, Breaux was honored by USA Gymnastics in the summer of 2009 by being inducted into the Region 8 Hall of Fame. The honor has only cemented Breaux's legacy as she continues to provide her coaching provess and influence on the sport of gymnastics, not only on the past and present student-athletes at LSU but also in the region and across the nation.





D-D's oldest daughter and volunteer assistant coach, Jewel, and her husband, Beau Fourrier, and D-D's two grandsons, Porter Thomas (right) - who is three years old - and Chase Hebert - who was born in Sept. 2009.



Besides playing for the LSU soccer team, D-D's youngest daughter, Sara, thrilled audiences and the team on senior nights in the past as pseudo-Russian gymnast "Svetlana." She now works for Louisiana Senator Mary Landrieu in Washington, D.C.



LSU GYMNASTICS UNDER D-D BREAUX

- Back-to-Back NCAA Super Six Appearances (2008, 2009)
- 21 NCAA Championship Appearances
- 6 Individual National Championships
- 37 All-Americans with 91 All-America Honors
- 11 NCAA Regional Titles
- 12 SEC Champions
- 26 All-SEC Gymnasts with 42 All-SEC Honors
- 3 SEC Gymnasts of the Year
- 1 SEC Championship

Bob Moore

11th Season • Samford, 1976

COLLEGE COACHING EXPERIENCE 2000-Present - Assistant Coach, LSU 1994-99 - Assistant Coach, Florida 1989-93 - Assistant Coach, Auburn

2009 NCAA Central Region Assistant Coach of the Year 2007 NCAA Central Region Assistant Coach of the Year 2005 NCAA Central Region Co-Assistant Coach of the Year

For more than a decade, Bob Moore has consistently coached the Tigers to be one of the top vaulting lineups in the nation, and in the past two seasons he has shown his mastery of coaching the event.

Moore coached Susan Jackson to the 2008 NCAA individual vault national title, and he followed that up by coaching Ashleigh Clare-Kearney to the 2009 NCAA vault title while Jackson was the runner up – giving LSU back-to-back national titles in the event. On top of that, Moore guided three Tigers to First Team All-America status on vault in 2009 – Clare-Kearney, Jackson and Staci Schwitkis.

Recognized for his exceptional work, Moore was once again named the NCAA Central Region Assistant Coach of the Year in 2009, marking the third time he has received the distinguished award. Moore first earned the award in 2005, sharing it with fellow LSU assistant Philip Ogletree, and Moore also received the award in 2007.

A longtime Southeastern Conference assistant, Moore begins his 11th season with the LSU gymnastics program, and his presence has been undeniable. He has helped the Tigers maintain their status as one of the nation's premier programs.

Moore's primary responsibility with the Tigers is the vault where the team has flourished under his watch as the team has finished in the top five of the national rankings in the event the past three seasons – including second-place rankings in 2007 and 2008.


In his 10 seasons at LSU, Moore has tutored his athletes to 11 All-America honors – including Clare-Kearney, Jackson and Schwitkis' first-team honors in 2009 – and two national titles and a national runner up. In fact, LSU's one-two finish on vault in 2009 marked only the fourth time in NCAA history that two gymnasts from the same team finished first and second in the vault national finals.

As well as strengthening the Tigers on the vault, Moore plays a significant role with LSU's Bengal Gymnastics program, a highly successful youth age group program that practices in the Tigers' gymnastics training facility.

"Bob provides us with experience at the highest level, not only within the SEC, but the NCAA," said Breaux. "He knows exactly how tough this conference is and what it takes to take a program like ours to the next level."

Moore's expertise was fine tuned at two other SEC programs. Before joining the Tigers, Moore spent six years at the University of Florida where he served as the program's top assistant. To his credit, Moore coached two national champions on the vault, in addition to numerous All-Americans and SEC champions. And prior to his stint in Gainesville, Moore coached for five seasons as an assistant at Auburn.

A native of Birmingham, Ala., Moore graduated from Samford University in 1976 with a degree in general studies with an emphasis in music. Bob is married to Sandra Ballard and "Pops" and "Momme" are the proud grandparents to Isabella, Sophia and David.



Philip Ogletree

10th Season • Georgia State, 1992

COLLEGE COACHING EXPERIENCE 2001-Present - Assistant Coach, LSU

2005 NCAA Central Region Co-Assistant Coach of the Year 2004 NCAA Central Region Assistant Coach of the Year

As Philip Ogletree begins his 10th season as an assistant coach with the LSU gymnastics program it is obvious the role he has played in the Tigers' continued success.

Working primarily with the Tigers on uneven bars, Ogletree has guided LSU to 12 of the top 13 bar scores in school history, including a school-record 49.650 in 2002. In fact, under Ogletree's guidance the Tigers posted two of the top 10 scores in school history on bars in 2009 as LSU scored a 49.500 against UNC/ Illinois-Chicago and a 49.450 versus North Carolina State.

Ogletree has coached LSU to a top 10 team ranking on bars for six straight seasons, including a No. 4 ranking in 2009.

Individually, Ogletree's athletes have flourished under his watch, earning 12 All-America honors on the bars, including a school record three athletes - April Burkholder, Annie Gagnon and Lisa Rennie - in 2005. He produced two more in 2009 as Ashleigh Clare-Kearney and Summer Hubbard were both First Team All-Americans for the second straight year.

In addition, Ogletree helped Sharene Mamby to a rare 10.0 on the bars during the 2001 season. The performance marked just the second perfect score on the event in school history.

For his efforts, Ogletree has been recognized by his peers on several occasions, as he was named the NCAA Central Region Assistant Coach of the Year in 2004 and then shared that same honor a year later with fellow assistant Bob Moore.

"Philip does a tremendous job for us," said Breaux. "He is an asset to our staff, both as a coach and an administrator. Our team and staff blend well with Philip in the mix."

Not only has Ogletree provided outstanding coaching on bars, but he also serves as recruiting coordinator for LSU and has helped the Tigers maintain their status as one of the elite programs in the nation.


Ogletree came to LSU after spending the previous season at the Georgia Gymnastics Academy. He arrived at LSU with 18 years of coaching experience, including 11 with Level 10 gymnasts in Georgia.

While his stop at LSU was his first collegiate stop, he was no stranger to LSU Athletics. During his time at the Atlanta School of Gymnastics, he tutored future LSU greats Abbey Burns and Kim and Kerry Descalopoulis, all natives of Georgia.

During his time in the state of Georgia, he coached six Level 10 national champions on the floor exercise and helped place five athletes on the Level 10 Junior Olympic national team. Ogletree has also coached at the American Classic and U.S. Classic national meets.

In his time as an athlete, Ogletree was a gymnast at the University of Georgia from 1980-82. He later graduated from Georgia State with a Bachelor of Science degree in education in 1992.

Ogletree is married to the former Jill Hickok. The couple has two children, Bridgette, 16, and Jake, 14.



Support Staff





Andy Barker Senior Associate Athletic Trainer



Chris Bogantes Manager



Mary Boudreaux Academic Advisor



Cade Carter Manager



Jewel Fourrier Volunteer Assistant Coach



Daniel Nunes Marketing Graduate Assistant



Craig Pintens Marketing Director



Paige Cipolloni

Manager

David Messer Graduate Athletic Trainer



Eric Duchman

Sports Psychologist

Shelly Mullenix Nutritional Consultant



Jake Terry Sports Information



Jami Woodling Manager







Earl Chevalier

Strength and Conditioning

RayLynne Lee Student Athletic Trainer



Mike Smith Electronic Media

2009 Season Review

SU

INTRO

THIS IS LSU

PREVIEW

TIGERS

COACHES

REVIEW

HISTORY

RECORDS



LSU earned another berth in the Super Six.

TIGERS EARN SECOND-STRAIGHT SUPER SIX APPEARANCE

LSU made school history by reaching its first NCAA Super Six in 2008, and the Tigers made history again by earning a second-straight appearance in the Championship finals in 2009. LSU finished third in the NCAA Championship Prelims to reach the Super Six. The Tigers posted a 196.300 to edge out fourth-place Stanford's 196.225.

CLARE-KEARNEY GOES OUT ON TOP WITH TWO NATIONAL TITLES

Senior Ashleigh Clare-Kearney made LSU history by winning two individual national titles on the final night at the NCAA Championships. Clare-Kearney became the Vault National Champion with a 9.9000 combined score and the Floor National Champion with a 9.9500 score. In her final time in a Tiger leotard, Clare-Kearney finished her sensational career by becoming LSU's fifth national champion.

TIGERS FINISH ONE-TWO ON VAULT FOR FIRST TIME

Not only did Ashleigh Clare-Kearney win the vault national title, but junior Susan Jackson finished right behind her for second place in the event. It was the first time that two LSU gymnasts finished No. 1 and No. 2 in an event final at the NCAA Championships. The one-two finish on vault marked only the fourth time in NCAA history that two gymnasts from one team took the top two spots in the vault finals. LSU has also won back-to-back vault national titles because Jackson won the event as a sophomore in 2008.

LSU SETS SCHOOL RECORD WITH SIX ALL-AMERICANS

For the first time in program history six Tigers earned All-America recognition as Ashleigh Clare-Kearney, Susan Jackson, Summer Hubbard, Staci Schwitkis, Sabrina Franceschelli and Kayla Rogers all received the distinction. The team also tied a school record with four gymnasts earning First-Team All-America honors. Clare-Kearney was a First-Team All-American on vault, bars and floor. Jackson was a First-Team honoree in the all-around and vault and a Second-Team member on beam. Hubbard earned her second-straight First-Team honor on bars, while Schwitkis became a First-Team All-American on vault for the first time. Franceschelli was a Second-Team member in the all-around, and Rogers was a Second-Team All-American on floor.

TIGERS CAPTURE BACK-TO-BACK NCAA REGIONAL TITLES

For the third time in school history LSU was crowned as regional champions in back-to-back seasons. The Tigers posted a 196.875 to win the Central Regional hosted by Ohio State, while LSU won the 2008 Central Regional at home last year with a 197.625 score. The last time LSU posted two straight regional titles was in 2004 in Baton Rouge and 2005 in Durham, N.H. The appearance in the regional marked the 28th time in 29 years of NCAA-sanctioned gymnastics that LSU has advanced to the regionals, and the victory was the sixth time the Tigers had captured the regional title.

BREAUX INDUCTED INTO HALL OF FAME In June 2009, head coach D-D Breaux was inducted into the USA Gymnastics Region 8 Hall of Fame in Inducement III. Clip. One of 11 members of the 2000

Jacksonville, Fla. One of 11 members of the 2009 induction class, Breaux was honored for 32 years of outstanding coaching at LSU as well as her accomplishments as a gymnast. As a coach, she has led LSU to several regional titles and NCAA Championship appearances, including two Super Sixes. As a gymnast, she earned regional and national honors and qualified for the World Game Trials. She was also a Junior Olympic National Champion and earned the S.A.A.U.'s Outstanding Gymnast award before suffering a career-ending knee injury.

CLARE-KEARNEY NAMED LSU'S FIRST NCAA WOMAN OF THE YEAR FINALIST

Ashleigh Clare-Kearney became the first NCAA Woman of the Year finalist from LSU in 2009. Originally 132 student-athletes across Divisions I, II and III made up the field of nominees, and those were whittled down to 30 semifinalists. Clare-Kearney became one of nine finalists for the award. The award honors senior student-athletes who have distinguished themselves throughout their collegiate careers in the areas of academic achievements, athletics excellence, service and leadership.

MOORE, CLARE-KEARNEY EARN REGIONAL HONORS

For the first time in her career Ashleigh Clare-Kearney was selected as the Central Region Gymnast of the Year. Clare-Kearney led LSU to its second-straight Super Six appearance as well as the team's second-straight Central Regional title. Bob Moore was named the Central Region Assistant Coach of the Year for the third time in his career. Moore also received assistant of the year honors in 2007 and 2005, sharing the award in '05 with fellow LSU assistant Philip Ogletree. Moore coached Clare-Kearney and Susan Jackson to a one-two finish on vault at the NCAA Championships.

JACKSON WINS REGIONAL ALL-AROUND

Susan Jackson captured the Central Regional allaround title with a 39.600 score. Jackson clinched the overall meet championship for LSU by winning the beam title with a 9.925, the final performance of the meet. Jackson also posted a 9.925 on vault, 9.90 on floor and 9.85 on bars.

THREE TIGERS WIN EVENT TITLES AT REGIONAL

Susan Jackson not only won the all-around title at the Central Regional, but she also won the beam title with a 9.925. Ashleigh Clare-Kearney captured the vault title with a 9.95, and Summer Hubbard scored her season high on bars to win the title with a 9.925.

JACKSON, CLARE-KEARNEY WIN SEC TITLES For the second-straight year Susan Jackson and Ashleigh Clare-Kearney won event titles at the SEC Championship. Clare-Kearney repeated as SEC Floor Champion with a 9.95 after she won the title in 2008 with a 9.95. Jackson became the SEC Beam Champion by scoring a 9.90, and it marked

the second time Jackson was an SEC champion. In

2008, Jackson won the vault title with a 9.95.

TWO TIGERS CLAIM ALL-SEC HONORS Both Ashleigh Clare-Kearney and Susan Jackson were named First-Team All-SEC for winning event titles at the SEC Championship. It marked the third-straight year Clare-Kearney had earned First-Team honors and the second year in a row for Jackson. It also marked the eighth consecutive year that LSU had at least one gymnast earn All-SEC honors.

CLARE-KEARNEY TOPS IN CAREER INDIVIDUAL TITLES

Senior Ashleigh Clare-Kearney captured 31 individual titles in 2009 to surpass former Tiger great April Burkholder as the all-time leader in career individual titles at LSU. Clare-Kearney finished with 114 career titles with the vault and floor national titles coming as her final two. April Burkholder recorded 109 from 2003-06. Clare-Kearney earned 37 vault, 27 floor, 22 all-around, 18 bars and 10 beam titles to give her 114 total.

2009 Season Review

INTRO

THIS IS LSU

PREVIEW

TIGERS

COACHES

REVIEW

HISTORY

RECORDS

LSU COMPILES ALL-TIME TOP 10 TEAM SCORE The Tigers registered the 10th-best team score in school history on Feb. 20 with a 197.400 in a victory against North Carolina and Illinois-Chicago. LSU scored a 49.200 on vault, 49.500 on bars, 49.225 on beam and 49.475 on floor in the meet.

TIGERS SET TOP 10 EVENT SCORES

Throughout the season LSU scored record highs on events. In the NCAA Championship Prelims the Tigers scored a 49.450 on vault which tied the 10th-best score on the event in school history. LSU also tied the fifth-best bars score in school history with a 49.500 against North Carolina and Illinois-Chicago, and two weeks later against North Carolina State the Tigers tied the eighth-highest score with a 49.450 on bars. LSU was just outside the top 10 team bars scores against Florida when the Tigers tied the 11th-highest bars score with a 49.425 in a win over the Gators.

LSU IN THE TEAM RANKINGS

Not only did the Tigers rank sixth nationally, but they also scored top-10 rankings in three of the four events. For the third-straight season LSU finished in the top five in the vault rankings with a fifth-place finish in 2009. For the sixth-straight season the Tigers ranked in the top 10 on bars as LSU finished No. 4 in 2009. LSU also cracked the top 10 on beam with a ninth-place finish, and the Tigers were just outside the top 10 on floor at No. 12.

LSU ALL-AROUNDERS AMONG NATION'S BEST

LSU was the only team to place two gymnasts in the top five of the all-around rankings as senior Ashleigh Clare-Kearney and junior Susan Jackson were ranked third and fourth, respectively. Clare-Kearney finished the season with a 39.515 all-around RQS while Jackson was close behind with a 39.505 score.

CLARE-KEARNEY NO. 1 ON FLOOR

Ashleigh Clare-Kearney ended the season as the No. 1-ranked gymnast on floor exercise with a 9.945 RQS, and she proved it by winning the national title in the event. However, Clare-Kearney ended her career by earning top five rankings on vault and bars as well. She ranked No. 4 on vault with a 9.930 RQS and No. 5 on bars with a 9.910 score.

JACKSON RANKS AMONG NATION'S BEST TOO

Susan Jackson picked up top 20 rankings on three events as she was ranked No. 12 on vault at the end of the season with a 9.90 RQS. She ranked No. 14 on bars with a 9.885 RQS and No. 16 on beam at 9.880.

HUBBARD DISPLAYS BEAM PROWESS

Summer Hubbard finished the season ranked No. 25 nationally on beam, and she proved her skill in the event all season long. Hubbard earned three 9.90 scores in the event, and she also picked up four scores of 9.80 or higher as well. In all, Hubbard picked up four individual titles on beam in 2009.

THREE TIGERS EARN ACADEMIC ALL-AMERICA HONORS

LSU not only competed hard in the gym in 2009, but the Tigers also worked hard in the classroom as three Tigers earned Academic All-America honors from the NACGC/W. Ashleigh Clare-Kearney, Lauren Klein and Amanda Morales earned the distinction. It marked the fourth-straight year that Klein and Morales were recognized as scholar-athletes, while Clare-Kearney picked up her second-straight honor.



LSU's four First-Team All-Americans in 2009.

FIVE GYMNASTS NAMED TO SEC ACADEMIC HONOR ROLL

Ashleigh Clare-Kearney, Sabrina Franceschelli, Susan Jackson, Lauren Klein and Kayla Rogers earned recognition as Academic All-SEC members in 2009. Klein received her fourth-straight honor, while Franceschelli and Rogers earned their thirdstraight honor. Clare-Kearney was recognized for the second-straight year, and Jackson earned the distinction for the first time in her career.

TWO TIGERS EARN GYMNAST OF THE WEEK HONORS

Ashleigh Clare-Kearney and Susan Jackson both received SEC Gymnast of the Week honors for outstanding performances during the season. Clare-Kearney earned the honor for the sixth time in her career with a 39.625 all-around mark and a 9.975 on floor to seal LSU's victory over Florida. Jackson earned her first SEC Gymnast of the Week honor with a spectacular, career-high 39.700 allaround performance against North Carolina State. She scored a 9.90 or higher on all four events, including a career-best 9.95 on beam.

JOHNSON IS SEC FRESHMAN OF THE WEEK TWICE

Gloria Johnson earned back-to-back SEC Freshman of the Week honors on Feb. 17 and Feb. 24. Johnson led LSU to a huge win at Alabama on Feb. 17 as she scored a 9.825 on vault and beam to help seal the victory. A week later she had her best meet as a Tiger when she posted a 9.90 on vault and floor and also scored a 9.80 on beam against North Carolina and Illinois-Chicago.

A WIN FOR THE AGES

LSU captured a historic win by beating Alabama in Tuscaloosa, 196.625-195.750, on Feb. 13. It marked only the second time in the 35 years of the program's history that LSU beat Alabama in its home arena. The first victory at Alabama came back in 1976, two seasons before head coach D-D Breaux took over the program, so the win last season marked the first time in Breaux's career that she has defeated the Crimson Tide on the Capstone.

ETTA JAMES MEMORIAL MEET A SUCCESS AGAIN

LSU hosted the Second Annual Etta James Memorial Meet against North Carolina State, and it was another huge success. LSU and the Baton Rouge community raised \$50,171 for Foundation56, an organization created by former LSU football player and current Dallas Cowboys linebacker Bradie James to raise awareness for breast cancer. James' mother, Etta, passed away from breast cancer in 2002. The second-largest crowd in school history – 6,170 people – attended the meet to cheer on the Tigers and support breast cancer awareness.

HOME MEET ATTENDANCE AMONG NATION'S BEST

For the second-straight season LSU finished No. 6 in the attendance rankings in 2009. It marked the sixth-consecutive year that LSU ranked among the nation's top 10 in home attendance figures. A home opener record crowd of 4,369 saw LSU take on Georgia, and that total ranks fourth in school history. In the Second Annual Etta James Memorial Meet, 6,170 fans came out to see LSU dominate North Carolina State 197.150-195.725. The total was the second-largest crowd in school history behind the first Etta James Memorial Meet that saw 7,717 fans cheer on the Tigers against Alabama in 2008.

CLARE-KEARNEY HONORED FOR COMMUNITY SERVICE WORK

Ashleigh Clare-Kearney was chosen to the SEC Community Service Team for the second-straight season. The Community Service Team looks to highlight an athlete from each SEC school who gives back to their community in superior service efforts. In the fall of 2008, Clare-Kearney volunteered for the Keep Baton Rouge Beautiful Hurricane Debris Cleanup, and she also participated in the Juvenile Diabetes Walk. She was a part of LSU's Big Buddy Program Evening of Champions, and she helped with the Operation Christmas Child campaign to buy toys for needy children and spend time with them.

2009 Team Results

.SU

INTRO THIS IS LSU PREVIEW CIGERS COACHES REVIEW HISTORY

Overall Record: 24-12 Postseason Record: 8-7 SEC Record: 4-2 Home: 5-1 Away: 5-1 Neutral: 14-10

DATE 1/2	MEET at Cancun Classic	team LSU	теам score 194.900	VAULT 49.200	BARS 48.500	веам 48.625	FLOOR 48.575	attend. 500	
	(Cancun, Mexico)	BSU	193.700	48.375	48.700	48.175	48.450		
		UM	192.700	47.950	48.200	47.750	48.800		
		UNC	190.325	47.950	48.300	47.925	46.150		
/9	at Iowa/SE Missouri	LSU	194.175	49.425	48.225	47.675	48.850	568	
		SE Missouri	191.675	48.300	48.475	46.975	47.925		
		lowa	191.375	48.200	47.100	48.425	47.650		
/16	Georgia	Georgia	196.850	49.300	49.175	49.300	49.075	4,369	
/ 10	ueuigia	LSU	195.950	49.225	48.975	48.800	48.950	4,505	
		230	155.550	13.225	10.575	10.000	10.550		
/23	at Kentucky	LSU	196.575	49.175	49.300	49.025	49.075	1,311	
		Kentucky	195.225	49.225	48.975	47.825	49.200		
/30	at Auburn	Auburn	196.575	49.200	49.150	48.925	49.300	3,521	
,		LSU	195.300	49.150	49.025	48.900	48.225	5,521	
10	FI 11		405 000	40.450	40.425	40.000*	40.025	2427	
2/6	Florida	LSU	196.800	49.150	49.425	49.300*	48.925	3,127	
		Florida	195.825	49.175	48.975	48.350	49.325		
/13	at Alabama	LSU	196.625	49.250	49.125	49.225	49.025	9,663	
		Alabama	195.750	49.100	49.200	48.750	48.700	,	
120			107.400°	40.200	40 500*	40.000	40 4TT	4.055	
/20	UNC/Illinois-Chicago	LSU	197.400*	49.200	49.500*	49.225	49.475*	1,953	
		UNC	194.775	48.925	48.875	48.750	48.225		
		Illinois-Chicago	192.875	48.600	48.475	47.475	48.325		
/27	Arkansas	LSU	196.150	49.275	49.225	49.150	48.500	3,045	
,		Arkansas	195.800	49.075	48.975	48.625	49.125	-,	
-				10.0	10 /	10.1			
/7	N.C. State	LSU	197.150	49.325	49.450	49.100	49.275	6,170	
		NC State	195.725	49.050	49.000	48.850	48.825		
/13	at Centenary	LSU	196.650	49.300	49.350	48.650	49.350	500	
		Centenary	192.400	47.625	48.275	47.850	48.650		
3/21	SEC Championship	Alabama	197.300	49.450	49.350	49.025	49.475	5,045	
/21	(Nashville, Tenn.)	Georgia	196.925	49.450	49.500	49.025	49.475	5,045	
	(Nashvine, Termi)	Florida	196.750	49.200	49.375	48.825	49.350		
		LSU	196.550	49.325	49.150	48.900	49.175		
		Auburn	196.350	49.125	49.250	48.850	49.125		
		Arkansas	195.650	49.200	49.075	48.275	49.100		
		Kentucky	195.000	49.225	48.650	48.300	48.825		
1/4	NCAA Central Regional	LSU	196.875	49.425	49.375	48.850	49.225	2,476	
-/4	(Columbus, Ohio)	Oregon State	196.800	49.325	49.150	49.050	49.275	2,470	
	(columbus, only	Ohio State	195.950	49.100	48.875	49.050	48.925		
		Michigan State	194.825	49.075	48.500	48.200	49.050		
		Kent State	194.650	48.900	47.900	48.825	49.025		
		Kentucky	193.700	49.250	48.625	46.800	49.025		
/16	NCAA Prelims	Georgia	197.450	49.300	49.375	49.550	49.225	2,949	
710	(Lincoln, Neb.)	Florida	197.450	49.300	49.375	49.550	49.225	2,343	
		LSU	196.300	49.450*	49.125	48.525	49.200		
		Stanford	196.225	49.125	49.175	48.975	48.950		
		Penn State	196.100	49.100	49.075	48.900	49.025		
		Oklahoma	195.825	49.050	48.675	49.125	48.975		
/17	NCAA Super Six	Georgia	197.825	49.625	49.425	49.200	49.575	3,090	
F/ 1/	(Lincoln, Neb.)	Alabama	197.825	49.625	49.425	49.200	49.575	5,090	
	(Encon, Neb.)	Utah	197.425	49.525	49.275	49.175	49.450		
		Florida	196.725	49.000	49.150	49.200	49.375		
		Arkansas	196.475	49.325	48.975	48.925	49.250		
		LSU	196.375	49.275	49.100	48.700	49.300		

* - Denotes season high

2009 Individual Results

Paige Cipolloni

	5		VAULT	BARS	BEAM	FLOOR	A-A
1/2	at Canc	un Classic					
1/9	at lowa	/SE Missouri					
1/16	Georgia						
1/23	at Kent	ucky	9.750				
1/30	at Aubu	ırn					
2/6	Florida						
2/13	at Alab	ama					
2/20	UNC/III	inois-Chicago					
2/27	Arkansa	as					
3/7	N.C. Sta	ate					
3/13	at Cent	enary	9.750				
3/21	SEC Cha	ampionship					
4/4	NCAA F	Regionals					
4/16	Champ	ionship Prelims					
4/17	NCAA S	Super Six					
4/18	NCAA I	ndiv. Champs.					
SEAS	SON AVE	RAGE	9.750				



Ashleigh Clare-Kearney

	-	VAULT	B ARS	BEAM	FLOOR	A-A
1/2	at Cancun Classic	9.900	9.875	9.775	9.800	39.350
1/9	at Iowa/SE Missouri	9.925	9.850	9.350	9.875	39.000
1/16	Georgia	9.950	9.875	9.325	9.825	38.975
1/23	at Kentucky	9.900	9.925	9.875	9.900	39.600
1/30	at Auburn	9.925	9.825	9.825	9.925	39.500
2/6	Florida	9.875	9.900	9.875	9.975	39.625
2/13	at Alabama	9.900	9.825	9.825	9.950	39.500
2/20	UNC/Illinois-Chicago	9.850	9.950	9.900	9.925	39.625
2/27	Arkansas	9.950	9.875	9.350	9.975	39.150
3/7	N.C. State	10.00	9.900	9.425	9.900	39.225
3/13	at Centenary		9.925			
3/21	SEC Championship	9.900	9.900	9.350	9.950	39.100
4/4	NCAA Regionals	9.950	9.900	9.325	9.900	39.075
4/16	Championship Prelims	9.950	9.875	9.325	9.900	39.050
4/17	NCAA Super Six	9.950	9.850	9.825	9.925	
4/18	NCAA Indiv. Champs.	9.9000	9.8500		9.9500	
SEAS	SON AVERAGE	9.922	9.881	9.596	9.912	39.290



Samantha Engle

	Indituria Eligie					
	5	VAULT	BARS	BEAM	FLOOR	A-A
1/2	at Cancun Classic		9.800	9.775	9.200	
1/9	at Iowa/SE Missouri		9.250	9.825	9.800	
1/16	Georgia		9.800	9.750	9.800	
1/23	at Kentucky		9.850	9.775		
1/30	at Auburn		9.825	9.800		
2/6	Florida		9.875	9.850	9.175	
2/13	at Alabama		9.850	8.975		
2/20	UNC/Illinois-Chicago		9.800			
2/27	Arkansas		9.300			
3/7	N.C. State		9.850	9.775		
3/13	at Centenary		9.800	9.300		
3/21	SEC Championship		9.125	9.750		
4/4	NCAA Regionals		9.800	9.825		
4/16	Championship Prelims		9.800	9.850		
4/17	NCAA Super Six		9.325	9.600	9.825	
4/18	NCAA Indiv. Champs.					
SEAS	SON AVERAGE		9.670	9.681	9.560	





Sabrina Franceschelli

1/2	at Cancun Classic	VAULT 9.725	BARS 9.750	веам 9.600	floor 9.700	A-A 38.775
1/9	at Iowa/SE Missouri	9.700	9.550	9.600	8.150	37.000
1/16	Georgia	9.800	9.750	9.775	9.625	38.950
1/23	at Kentucky					
1/30	at Auburn			9.525	9.750	
2/6	Florida	9.725	9.850	9.850	9.475	38.900
2/13	at Alabama		9.775	9.825	9.775	
2/20	UNC/Illinois-Chicago	9.775	9.925	9.800		
2/27	Arkansas	9.700	9.825	9.800	9.000	38.325
3/7	N.C. State	9.775	9.875			
3/13	at Centenary	9.825	9.825	9.825	9.850	39.325
3/21	SEC Championship	9.800	9.800	9.700	9.675	38.975
4/4	NCAA Regionals	9.800	9.850	9.750	9.800	39.200
4/16	Championship Prelims	9.825	9.825	9.750	9.850	39.250
4/17	NCAA Super Six	9.775	9.850	9.750	9.850	
4/18	NCAA Indiv. Champs.					
SEAS	SON AVERAGE	9.769	9.804	9.737	9.540	38.744



Summer Hubbard

		VAULT	BARS	BEAM	FLOOR	A-A			
1/2	at Cancun Classic		9.300	9.575	9.600				
1/9	at Iowa/SE Missouri		8.850	8.375	9.700				
1/16	Georgia		9.800	9.700	9.625				
1/23	at Kentucky		9.875	9.900	9.725				
1/30	at Auburn		9.750	9.725	9.025				
2/6	Florida		9.575	9.875	9.800				
2/13	at Alabama		9.775	9.875	9.700				
2/20	UNC/Illinois-Chicago		9.875	9.725	9.875				
2/27	Arkansas		9.825	9.900	9.875				
3/7	N.C. State		9.900	9.800	9.875				
3/13	at Centenary		9.900	9.900	9.875				
3/21	SEC Championship		9.750	9.800	9.825				
4/4	NCAA Regionals		9.925	9.650	9.775				
4/16	Championship Prelims		9.875	9.300	9.800				
4/17	NCAA Super Six		9.825	9.675	9.850				
4/18	NCAA Indiv. Champs.		9.0500						
SEAS	SON AVERAGE		9.678	9.652	9.728				



Susan Jackson

	,,	VAULT	BARS	BEAM	FLOOR	A-A
1/2	at Cancun Classic	9.875	9.200	9.800	9.775	38.650
1/9	at Iowa/SE Missouri	9.950	9.825	9.800	9.775	39.350
1/16	Georgia	9.850	9.750	9.850	9.850	39.300
1/23	at Kentucky	9.875	9.875	9.725	9.900	39.375
1/30	at Auburn	9.875	9.900	9.875	9.850	39.500
2/6	Florida	9.900	9.925	9.850	9.775	39.450
2/13	at Alabama	9.825	9.850	9.875	9.825	39.375
2/20	UNC/Illinois-Chicago	9.875	9.875	9.900	9.850	39.500
2/27	Arkansas	9.875	9.825	9.850	9.100	38.650
3/7	N.C. State	9.900	9.925	9.950	9.925	39.700
3/13	at Centenary	9.950	9.850	9.775	9.975	39.550
3/21	SEC Championship	9.875	9.850	9.900	9.900	39.525
4/4	NCAA Regionals	9.925	9.850	9.925	9.900	39.600
4/16	Championship Prelims	9.950	9.750	9.875	9.825	39.400
4/17	NCAA Super Six	9.925	9.800	9.850	9.725	
4/18	NCAA Indiv. Champs.	9.8938				
SEAS	ON AVERAGE	9.895	9.803	9.853	9.797	39.352



Gloria Johnson

	•	VAULT	BARS	BEAM	FLOOR	A-A
1/2	at Cancun Classic	9.825		9.675		
1/9	at Iowa/SE Missouri	9.825		9.100		
1/16	Georgia	9.825		9.725		
1/23	at Kentucky	9.825		9.750	9.750	
1/30	at Auburn	9.700		9.675		
2/6	Florida	9.850		9.800		
2/13	at Alabama	9.825		9.825	9.775	
2/20	UNC/Illinois-Chicago	9.900		9.800	9.900	
2/27	Arkansas	9.800		9.825		
3/7	N.C. State	9.800		9.725	9.750	
3/13	at Centenary			9.075	9.800	
3/21	SEC Championship	9.850		9.750	9.650	
4/4	NCAA Regionals	9.850		9.700	9.800	
4/16	Championship Prelims	9.775		9.700	9.650	
4/17	NCAA Super Six	9.800		9.200		
4/18	NCAA Indiv. Champs.					
SEAS	SON AVERAGE	9.818		9.622	9.759	



Lauren Klein

La						
		VAULT	BARS	BEAM	FLOOR	A-A
1/2	at Cancun Classic					
1/9	at Iowa/SE Missouri					
1/16	Georgia					
1/23	at Kentucky		9.775			
1/30	at Auburn		9.050			
2/6	Florida					
2/13	at Alabama					
2/20	UNC/Illinois-Chicago					
2/27	Arkansas					
3/7	N.C. State					
3/13	at Centenary					
3/21	SEC Championship					
4/4	NCAA Regionals					
4/16	Championship Prelims					
4/17	NCAA Super Six					
4/18	NCAA Indiv. Champs.					
SEAS	SON AVERAGE		9.413			



2009 Individual Results

Ashley Lee

	,	VAULT	BARS	BEAM	FLOOR	A-A
1/2	at Cancun Classic					
1/9	at Iowa/SE Missouri					
1/16	Georgia					
1/23	at Kentucky					
1/30	at Auburn	9.625				
2/6	Florida					
2/13	at Alabama	9.800				
2/20	UNC/Illinois-Chicago					
2/27	Arkansas					
3/7	N.C. State					
3/13	at Centenary	9.775				
3/21	SEC Championship					
4/4	NCAA Regionals					
4/16	Championship Prelims					
4/17	NCAA Super Six					
4/18	NCAA Indiv. Champs.					
SEAS	SON AVERAGE	9.733				



Kayla Rogers

	1	VAULT	BARS	BEAM	FLOOR	A-A
1/2	at Cancun Classic	9.750			9.700	
1/9	at Iowa/SE Missouri	9.850			9.700	
1/16	Georgia	9.750			9.850	
1/23	at Kentucky	9.050			9.800	
1/30	at Auburn	9.800			8.600	
2/6	Florida	9.700			9.900	
2/13	at Alabama	9.825			9.675	
2/20	UNC/Illinois-Chicago	9.775			9.925	
2/27	Arkansas	9.900			9.775	
3/7	N.C. State	9.775			9.825	
3/13	at Centenary	9.900			9.850	
3/21	SEC Championship	9.850			9.825	
4/4	NCAA Regionals	9.850			9.825	
4/16	Championship Prelims	9.850			9.825	
4/17	NCAA Super Six	9.725			9.850	
4/18	NCAA Indiv. Champs.					
SEAS	SON AVERAGE	9.755			9.730	



Staci Schwitkis

		VAULT	BARS	BEAM	FLOOR	A-A
1/2	at Cancun Classic	9.850	9.775			
1/9	at Iowa/SE Missouri	9.875	9.750			
1/16	Georgia	9.800	9.725			
1/23	at Kentucky	9.825	9.775	9.250	9.700	38.550
1/30	at Auburn	9.850	9.725		9.675	
2/6	Florida	9.800	9.875			
2/13	at Alabama	9.875	9.825			
2/20	UNC/Illinois-Chicago	9.800	9.875	9.825	9.850	39.350
2/27	Arkansas	9.750	9.875	9.775	9.775	39.175
3/7	N.C. State	9.850	9.850	9.850	9.700	39.250
3/13	at Centenary	9.850	9.850	9.850		
3/21	SEC Championship	9.850	9.850			
4/4	NCAA Regionals	9.850	9.850			
4/16	Championship Prelims	9.900	9.175			
4/17	NCAA Super Six	9.825	9.775			
4/18	NCAA Indiv. Champs.	9.6813				
SEASON AVERAGE 9.			9.770	9.710	9.740	39.081



Kirstie Viens

		VAULT	BARS	BEAM	FLOOR	A-A
1/2	at Cancun Classic					
1/9	at Iowa/SE Missouri					
1/16	Georgia					
1/23	at Kentucky					
1/30	at Auburn					
2/6	Florida					
2/13	at Alabama					
2/20	UNC/Illinois-Chicago					
2/27	Arkansas					
3/7	N.C. State					
3/13	at Centenary				9.800	
3/21	SEC Championship					
4/4	NCAA Regionals					
4/16	Championship Prelims					
4/17	NCAA Super Six					
4/18	NCAA Indiv. Champs.					
SEAS	SON AVERAGE				9.800	



INTRO THIS IS LSU

PREVIEW
TIGERS
COACHES
REVIEW
HISTORY

RECORDS

National Champions



Jeanie Beadle 1977 AIAW Champion - Beam



A pioneer in LSU gymnastics history, Jeanie Beadle won the Tigers' first individual national championship, claiming the AIAW beam title in 1977. She competed for LSU from 1976-80 and earned All-America status in 1977 and 1978.



Nicki Arnstad 2002 NCAA Champion - Floor



Nicki Arnstad capped an exceptional four-year career by winning the NCAA floor title at the 2002 national championships. She earned a total of four All-America honors during her career as she was recognized twice on the floor and twice in the all-around. Also a two-time first-team All-SEC performer, she still shares the school record on the floor exercise (10.00).





April Burkholder 2006 NCAA Champion - Beam



One of the most decorated gymnasts in LSU history, April Burkholder capped a stellar four-year career by winning the national beam title at the 2006 NCAA Championships. She recorded a school record 14 All-America honors during her career and was named to the All-SEC team four times. Burkholder was also selected as both the NCAA Central Region and SEC Gymnast of the Year twice (2004 and 2005) and was named the SEC Freshman of the Year in 2003.



National Champions

INTRO THIS IS LSU PREVIEW TIGERS COACHES REVIEW HISTORY RECORDS



Susan Jackson 2008 NCAA Champion - Vault



Susan Jackson followed up her stellar performance in the team competition at the 2008 NCAAs by claiming an individual title of her own on vault in the individual event finals. It was the fourth individual title for LSU and the first ever on vault. Entering her senior season, Jackson already has eight All-America honors on her resume in addition to the NCAA title. She also is a two-time All-SEC gymnast and won a share of the SEC Vault title in 2008. In 2009, Jackson again showed her prowess on vault by finishing as the national runner up to teammate Ashleigh Clare-Kearney, and she also captured the 2009 SEC Beam title as well as the allaround title at the NCAA Central Regional.





Ashleigh Clare-Kearney 2009 NCAA Champion - Vault & Floor



Ashleigh Clare-Kearney finished her outstanding career April 18, 2009, by becoming LSU's first two-time national champion as she captured the vault national championship with a 9.900 average and the floor national title with a 9.950 score in Lincoln, Neb. The five-time All-American capped her senior season by earning NCAA Central Region Gymnast of the Year recognition, and she recorded her third-straight first-team All-SEC honor after repeating as SEC Floor Exercise Champion. Clare-Kearney also ended her career as LSU's all-time leader in individual titles as she finished with 114.

All-Americans_

1977 Jeanie Beadle

1978 Jeanie Beadle Jamie Middleton

1980 Jolaine Mighton Sandra Smith

1981 Sandra Smith

1982 Sandra Smith

1983 Sandra Smith

1986 Angie Topham

1987 Jennifer Lyerly

1988 Patti Kieckhefer **1990** Rachelle Fruge' (BB, FX, AA) Elizabeth Wilson (UB)

1993 Kristine McDonald (VT) Jennifer Wood (VT, UB, AA)

1994 Aida Canovas (BB) Jennifer Wood (FX)

1995 Kristy Savoie (FX, AA) Jennifer Wood (VT)

1996 Jennifer Wood (VT, UB, FX, AA)

1997 Colleen Barger (BB) Amy McClosky (BB, FX)

1998 Colleen Barger (BB) Abbey Burns (UB, AA) Amy McClosky (BB) **1999** Shanyn MacEachern (VT) Stacey Wegener (BB) Colleen Barger (BB)

2000 Beth Boudreaux (BB) Abbey Burns (UB) Kim Descalopoulis (VT) Shanyn MacEachern (VT) Stacey Wegener (BB)

2001 Nicki Arnstad (FX, AA)

2002 Nicki Arnstad (FX, AA) Lauren Companioni (FX) Kristin Uransky (UB)

2003 Annie Gagnon (UB)

2004 April Burkholder (VT, BB, FX, AA) Annie Gagnon (UB)

2005 April Burkholder (VT, UB, BB, FX, AA) Annie Gagnon (VT, UB) Terin Martinjak (BB) Lisa Rennie (UB)

2006 April Burkholder (VT, UB, BB, FX, AA) Kelly Lea (UB) Terin Martinjak (BB, FX) Kelly Phelan (FX) Lisa Rennie (UB)

2007 Nicki Butler (VT, AA) Kristi Esposito (BB) Susan Jackson (FX) Kelly Phelan (BB, FX)

2008 Ashleigh Clare-Kearney (UB, FX) Summer Hubbard (UB) Susan Jackson (AA, VT, BB, FX)


2009 Ashleigh Clare-Kearney (VT, UB, FX) Susan Jackson (AA, VT, BB) Summer Hubbard (UB) Staci Schwitkis (VT) Sabrina Franceschelli (AA) Kayla Rogers (FX)



Jeanie Beadle 1977 • 1978



Jamie Middleton 1978



Jolaine Mighton 1980



Sandra Smith 1980 • 1981 • 1982 • 1983



Angie Topham 1986



Jennifer Lyerly 1987



Patti Kieckhefer 1988



Rachelle Fruge' 1990

All-Americans



Elizabeth Wilson 1990



Kristine McDonald 1993



Jennifer Wood 1993 • 1994 • 1995 • 1996



Aida Canovas 1994



Kristy Savoie 1995



Colleen Barger 1997 • 1998



Amy McClosky 1997 • 1998



Abbey Burns 1998 • 2000



Shanyn MacEachern 1999 • 2000



Stacey Wegener 1999 • 2000



Beth Boudreaux 2000



Kim Descalopoulis 2000

LSU
INTRO
THIS IS LSU
PREVIEW
TIGERS
COACHES
REVIEW
HISTORY
RECORDS

All-Americans_____



Nicki Arnstad 2001 • 2002



Lauren Companioni 2002



Kristin Uransky 2002



Annie Gagnon 2003 • 2004 • 2005



April Burkholder 2004 • 2005 • 2006



Terin Martinjak 2005 • 2006



Lisa Rennie 2005 • 2006



Kelly Lea 2006




Kelly Phelan 2006 • 2007

All-Americans



Nicki Butler 2007



Kristi Esposito 2007



Susan Jackson 2007 • 2008 • 2009



Ashleigh Clare-Kearney 2008 • 2009



Summer Hubbard 2008 • 2009



Staci Schwitkis 2009



Kayla Rogers 2009



Sabrina Franceschelli 2009

LSU
INTRO
THIS IS LSU
PREVIEW
TIGERS
COACHES
REVIEW
HISTORY

RECORDS

Team Championships

SU INTRO THIS IS LSU PREVIEW TIGERS COACHES REVIEW HISTORY RECORDS





Lisa Benn

Jamie Middleton

SEC Team Championships - 1981

Michelle Camarata





Dionne Estopinal

NOT PICTURED

Terri Harris Paula Stansbury



Event Championships

1988	Vault	47.60
1990	Floor Exercise	48.150
1995	Floor Exercise	49.175
1998	Floor Exercise	49.400
2002	Beam	48.975
2004	Bars	49.400

1981 SEC Champions



1986 NCAA Central Regional Champions



2008 NCAA Central Regional Champions

Regional Team Championships

Year 1975*	Location Baton Rouge, La.	Team Score 79.75
1976*	Baton Rouge, La.	99.90
1977*	Stillwater, Okla.	134.25
1979*	Baton Rouge, La.	137.55
1980*	Baton Rouge, La.	147.65
1986	Baton Rouge, La.	185.25
2002	Baton Rouge, La.	196.450
2004	Baton Rouge, La.	197.500
2005	Durham, N.H.	197.125
2008	Baton Rouge, La.	197.625
2009	Columbus, Ohio	196.875

*AIAW Regional Finish



SEC Honors

LSU

INTRO THIS IS LSU PREVIEW TIGERS COACHES REVIEW HISTORY RECORDS



D-D Breaux Six-time SEC Coach of the Year

-All-SEC-

	and the second
	and the second
Russer	
	Constant States
the state of the s	States - States - States
	And the Party of t
	Contraction of the second
	and the second of
E.	and the second second
	and the second
	and the second
Contraction of the second states of the second states of the second states of the second states of the second st	All the second second
CARDING AND	
	Contraction of the second
	ana and a final state
and the second	and the second second
	and the second
	C. C. Martin
	States Service and States
	and the second
	and the second and
	and the second

Ashleigh Clare- Kearney 2008 SEC Gymnast of the Year

1981	Lisa Benn	1993	Jennifer Wood	2003	April Burkholder
	Michelle Camarata	1994	Jennifer Wood	2004	Lindsay Beddow
	Jamie Middleton	1995	Kristy Savoie		April Burkholder
	Sandra Smith		Jennifer Wood	2005	April Burkholder
	Paula Stansbury	1996	Jennifer Wood		Nicki Butler
1982	Lisa Benn	1997	Stephanie Hyett		Lisa Rennie
	Sandra Smith		Amy McClosky	2006	April Burkholder
1983	Sandra Smith	1998	Colleen Barger	2007	Ashleigh Clare-Kearney
1984	Ellen Donaldson		Stephanie Hyett		Lauren Klein
1985	Angie Topham		Amy McClosky	2008	Ashleigh Clare-Kearney
1987	Mary Spence	1999	Abbey Burns		Susan Jackson
1990	Rachelle Fruge'	2000	Nicki Arnstad	2009	Ashleigh Clare-Kearney
	Jami Snopek	2002	Nicki Arnstad		Susan Jackson
1991	Rachelle Fruge'		Rebecca Lightsey		
	Elizabeth Wilson				

SEC Coach of the Year	SEC Freshman of the Year	1	Elizabeth Wilson (UB)
1990 D-D Breaux	2003 April Burkholder	1994	Jennifer Wood (UB)
1993 D-D Breaux		1998 2006	Amy McClosky (BB) April Burkholder (BB)
1994 D-D Breaux (Co-Head Coach of the Year)	SEC Champions	2008	Ashleigh Clare-Kearney (AA, FX)
1995 D-D Breaux (Co-Head Coach of the Year)	SEC Champions	2008	3
2000 D-D Breaux (Co-Head Coach of the Year)	1981 Sandra Smith (VT, FX)	2000	Susan Jackson (VT)
2005 D-D Breaux	1982 Sandra Smith (FX)	2009	Ashleigh Clare-Kearney (FX)
	1983 Sandra Smith (VT)		Susan Jackson (BB)
	1985 Angie Topham (BB)		
SEC Gymnast of the Year	1988 Jennifer Lyerly (VT)		
2004 April Burkholder	Julianne Wilson (VT)		
2005 April Burkholder	1990 Jami Snopek (VT)		
2008 Ashleigh Clare-Kearney	1991 Rachelle Fruge' (BB, AA)		



All-SEC Performers



Sandra Smith 1981 • 1982 • 1983



Lisa Benn 1981 • 1982



Michelle Camarata 1981



Paula Stansbury 1981



Jamie Middleton 1981



Ellen Donaldson 1984



Angie Topham 1985



Mary Spence 1987



Rachelle Fruge' 1990 • 1991



Jami Snopek 1990



Elizabeth Wilson 1991



Jennifer Wood 1993 • 1994 • 1995 • 1996



Kristy Savoie 1997



Stephanie Hyett 1997 • 1998



Amy McClosky 1997 • 1998



Colleen Barger 1998

All-SEC Performers



Abbey Burns 1999



Beth Boudreaux 2000



Shanyn MacEachern 2000



LSU

INTRO THIS IS LSU PREVIEW TIGERS COACHES REVIEW HISTORY RECORDS

Nicki Arnstad 2000 • 2002



Rebecca Lightsey 2000 • 2002



April Burkholder 2003 • 2004 2005 • 2006



Lindsay Beddow 2004



Nicki Butler 2005



Lisa Rennie 2005



Lauren Klein 2007



Ashleigh Clare-Kearney 2007 • 2008 • 2009



Susan Jackson 2008 • 2009

Academic All-Americans





1991

LSU

INTRO THIS IS LSU PREVIEW TIGERS COACHES REVIEW HISTORY RECORDS

> Kristine McDonald Christine Wetzel Elizabeth Wilson

1992

Alana Long

1993

Alana Long Kristy Savoie

1994

Kelly Duffy
Alysia Furgatch
Alana Long
Roxanne St. Romain
Kristy Savoie

1995

Kelly Duffy	
Alysia Furgatch	
Jennifer Landry	
Alana Long	
Cindy Marion	
Kristy Savoie	

1996

Robin Evans
Jennifer Landry
Cindy Marion
Kristy Savoie

1997

Abbey Burns
Kerry Descalopoulis
Robin Evans
Cindy Marion
Amy McClosky

1998

Colleen Barger Abbey Burns



Lauren Companioni

Leah Concannon	
Jennie Conrad	_
Kerry Descalopoulis	
Kim Descalopoulis	
Robin Evans	
Cindy Marion	
Amy McClosky	
Stacey Wegener	

1999

Colleen Barger
Abbey Burns
Leah Concannon
ennie Conrad
Kerry Descalopoulis
Kim Descalopoulis
Stacey Wegener

2000

Colleen Barger	
Abbey Burns	
Marina Degtev	a
Adrienne Cour	et
Kerry Descalop	oulis
Kim Descalopo	ulis
Sharene Maml	ν
Stacey Wegen	er

2001

Lindsay Beddow	
Adrienne Couret	
Marina Degteva	
Sharene Mamby	

2002

Lindsay Beddow
Lauren Companioni
Adrienne Couret
Marina Degteva
Rachel Franzella
Jade Jenkins
Sharene Mamby

2003

Lindsay Beddow Lauren Companioni



Kelly Lea

lade Jenkins
Kelly Lea
Terin Martinjak
Amanda Mueller

2004

Lindsay Beddow
Lauren Companioni
Annie Gagnon
Jade Jenkins
Kelly Lea
Amanda Mueller

2005

2005
Lauren Companioni
Annie Gagnon
Jade Jenkins
Kelly Lea

2006

Kristi Esposito
Lauren Klein
Kelly Lea
Amanda Morales
Kelly Phelan

2007

2007
Kristi Esposito
Lauren Klein
Amanda Morales
Kelly Phelan

2008

Ashleigh Clare-Kearney
Kristi Esposito
Sabrina Franceschelli
Lauren Klein
Amanda Morales

2009

SEC Academic Honor Roll

1987

Angie Topham

1990

Elizabeth Wilson

1991

Kristine McDonald Christine Wetzel Elizabeth Wilson

1992

Alana Long Elizabeth Wilson

1993

Alana Long Kristy Savoie

1994

Jennifer Landry	
Alana Long	
Kristy Savoie	

1995

Kelly Duffy	
Alysia Furgatch	
Jennifer Landry	
Alana Long	
Roxanne St. Romain	
Kristy Savoie	

1996

Jennifer Landry
Cindy Marion
Amy McClosky
Kristy Savoie

1997

Robin Evans
Cindy Marion
Amy McClosky
Denise Savoie

1998

Colleen Barger
Abbey Burns
Kerry Descalopoulis
Kim Descalopoulis
Robin Evans
Stephanie Hyett
Cindy Marion
Amy McClosky
Denise Savoie
Kellye Smith
Stacey Wegener

1999

Colleen Barger
Abbey Burns
Leah Concannon
Jennie Conrad
Patricia Corbello
Kerry Descalopoulis

Kim Descalopoulis	
Stephanie Hyett	
Kellye Smith	
Stacey Wegener	

2000

2000
Colleen Barger
Beth Boudreaux
Abbey Burns
Patricia Corbello
Adrienne Couret
Marina Degteva
Kerry Descalopoulis
Kim Descalopoulis
Stephanie Hyett
Sharene Mamby
Kellye Smith
Stacey Wegener

2001

Beth Boudreaux	
Patricia Corbello	
Adrienne Couret	
Marina Degteva	
Sharene Mamby	

2002

Beth Boudreaux	
Tricia Corbello	
Adrienne Couret	
Marina Degteva	
Sharene Mamby	

2003

Lindsay Beddow
Beth Boudreaux
Brooke Cazeaux
Lauren Companioni
Adrienne Couret
Marina Degteva
Rachel Franzella
Annie Gagnon
Jade Jenkins
Rebecca Lightsey
Sharene Mamby
Chelsea Richard
Kristin Uransky

2003

SEC Freshman Academic Honor Roll

Kelly Lea	
Terin Martinjak	

2004

2004
Lindsay Beddow
Lauren Companioni
Annie Gagnon
Jade Jenkins
Kelly Lea
Terin Martinjak

2004

SEC Freshman Academic Honor Roll Lisa Rennie

|--|

April Burkholder
Lauren Companioni
Megan Durning
Annie Gagnon
Katherine Hilton
Jade Jenkins
Kelly Lea
Rikki L'Heureux
Kelly Phelan
Terin Martinjak
Lisa Rennie

2006

Kelly Lea	
Terin Martinjak	
Kelly Phelan	
Lisa Rennie	

2006

SEC Freshman Academic Honor Roll	
Lauren Klein	
Amanda Morales	
Vanessa Rodriguez	
Christina Suhr	

2007

Kristi Esposito
Lauren Klein
Amanda Morales
Kelly Phelan
Lisa Rennie

2007

SEC Freshman Academic Honor Roll Sabrina Franceschelli Summer Hubbard Kayla Rogers Yvette Triay

2008

Ashleigh Clare-Kearney
Kristi Esposito
Sabrina Franceschelli
Lauren Klein
Kayla Rogers

2009



PREVIEW
TIGERS
COACHES
REVIEW
HISTORY

LSU

INTRO

RECORDS

THIS IS LSU

All-Time Letterwinners

A

INTRO

THIS IS LSU

PREVIEW

TIGERS

COACHES

REVIEW

HISTORY

RECORDS

Nicki Arnstad (1999-2002)

В

Colleen Barger (1997-2000) Syreeta Barnett (1994-97) Jeanie Beadle (1977-78) Lindsay Beddow (2001-04) Lisa Benn (1981-84) Beth Boudreaux (1999-2002) Brittany Brown (2003-04) Stephanie Buck (1996) April Burkholder (2003-06) Nicki Butler (2004-07) Abbey Burns (1997-2000)

C

Michelle Camarata (1981) Aida Canovas (1993-95) Brooke Cazeaux (2000-03) Allison Christopher (1986) Aimee Churchill (1988-91) Paige Cipolloni (2008-09) Ashleigh Clare-Kearney (2005, 2007-09) Lauren Companioni (2002-05) Leah Concannon (1998-99) Jennie Conrad (1998-99) Tricia Corbello (1998-2001) Adrienne Couret (1999-2002) Lauren Craig (1983-84)

D

Marina Degteva (1999-2002) Tammy DeFries (1986-88) Tracy Delello (1986) Kerry Descalopoulis (1997-2000) Kim Descalopoulis (1997-2000) Ellen Donaldson (1982-84) Cathy Douglass (1987) Kelly Duffy (1994-95) Megan Durning (2003-05) Amy Duval (1985)

E

Emily Ellis (2005-06) Samantha Engle (2008-09) Kristi Esposito (2007-08) Dionne Estpinel (1981) Robin Evans (1996-98)

F

Tricia Fortson (1990) **Sabrina Franceschelli (2007-09)** Rachel Franzella (2002-03) Nancy Frey (1983-84) Rachelle Fruge' (1988-91) Alysia Furgatch (1994-95)

G

Annie Gagnon (2002-05) Teri Gibson (2006) Amber Goforth (1992-93)

Η

Terri Harris (1980) Sherri Hayes (1977-78) Katherine Hilton (2003-05) Ashley Hopson (2001) Eva Hozman (1989-90) Summer Hubbard (2007-09) Stephanie Hyett (1997-2000)

Susan Jackson (2007-09) Jade Jenkins (2002-05)

Gloria Johnson (2009)
Jennifer Jones (1994)

Κ

Lori Kent (1977-80) Patti Kieckhefer (1986-89) Lauren Klein (2006-09)

L

Jennifer Landry (1993-96) Kelly Lea (2003-06) **Ashley Lee (2009)** Rikki L'Heureux (2003-05) Susan Lindblom (1988-90) Rebecca Lightsey (2000-01) Alana Long (1992-95) Larissa Lowing (1992-95) Jennifer Lyerly (1986-89) **Nikki Lyons (2008)***

Μ

Shanyn MacEachern (1999-2002) Sharene Mamby (1998-2000, 02) Cindy Marion (1995-98) Terin Martinjak (2003-06) Amy McClosky (1995-98) Kristine McDonald (1990-93) Debbie Menzie (1977-78) Jamie Middleton (1978-81) Jolaine Mighton (1980) Kim Miner (1986) Cecilia Montani (1984-86) Amanda Morales (2006-08) Amanda Mueller (2001) Daniela Muzkat (1987)

Ρ

Kelly Phelan (2004-07) Jennifer Pokrana (1996-97) Kathy Polko (1986-88)

Q

Elizabeth Qualine (1978-79)

R

Aparna Ray (1994-97) Pam Reither (1982-85) Lisa Rennie (2004-07) Chelsea Richard (2001-03) Tami Richardson (1985-86) Vanessa Rodriguez (2006) Nina Roffey (1986) Donna Rogers (1984-85) **Kayla Rogers (2007-09)** Roxanne St. Romain (1994-95)

S

Denise Savoie (1996-98) Kristy Savoie (1993-96) Staci Schwitkis (2008-09) Kellye Smith (1997-2000) Sandra Smith (1980-83) Jami Snopek (1988-91) Mary Spence (1985-87) Michelle Spillman (1987) Paula Stansbury (1981-84) Shea Lyn Streeter (1991) Christina Suhr (2006) Missy Sweeton (1979)

T

Jessica Thompson (2001) Lindsey Thompson (2003-05) Angie Topham (1985-88) Beth Tostevin (1985-86) Yvette Triay (2007-08) Cindy Truman (1986)

U

Kristin Uransky (2001-02)

V

Maureen Valentine (1982-85) Stephanie Viado (1996) Kirstie Viens (2009)

W

Marla Walker (1982-85) Stacey Wegener (1997-2000) Elizabeth Wilson (1990-93) Julianne Wilson (1988-90) SuAnna Wells (1992-93) Christine Wetzel (1989-91) Sonja Wojtkun (1992) Jennifer Wood (1993-96)

γ

Lisa Young (1987)


Current gymnasts in **bold**. *Redshirted in 2009.

Perfect 10.00

LSU

INTRO THIS IS LSU PREVIEW TIGERS COACHES REVIEW HISTORY RECORDS

Vault		
Jennifer Wood	vs. Alabama	2/18/94
Jennifer Wood	vs. North Carolina State	2/25/94
Jennifer Wood	vs. Kentucky	3/4/94
Jennifer Wood	vs. Georgia	2/17/95
Jennifer Wood	vs. Arizona	2/24/95
Jennifer Wood	vs. Florida	3/3/95
Jennifer Wood	at NCAA Regional Championships	4/7/95
Jennifer Wood	vs. Alabama	2/23/96
Jennifer Wood	vs. New Hampshire/Missouri/Centenary	3/15/96
Stephanie Hyett	vs. Illinois-Chicago	3/7/97
April Burkholder	at Texas Woman's/Arizona	2/23/04
April Burkholder	at Oklahoma	3/11/05
Ashleigh Clare-Kearney	at Super Six Challenge (Fayetteville, Ark.)	1/5/07
Ashleigh Clare-Kearney	vs. Michigan State	2/29/08
Ashleigh Clare-Kearney	at NCAA Regional Championships	4/12/08
Ashleigh Clare-Kearney	vs. North Carolina State	3/7/09
Sharene Mamby	vs. Denver	1/26/01
Beam		
Amy McClosky	vs. New Hampshire/Missouri/Centenary	3/15/96
April Burkholder	at Centenary	3/12/04
Terin Martinjak	at Centenary at Centenary	3/12/04
April Burkholder	at Oklahoma	3/11/05
Floor		
	vs. Florida	2 /15 /01
Rachelle Fruge' Nicki Arnstad		3/15/91
	at Super Six Challenge	1/11/02
Nicki Arnstad	at NCAA Central Regional Championships	4/6/02
April Burkholder	at Centenary/Texas Woman's vs. Alabama	3/21/04
April Burkholder		1/23/04
April Burkholder Nicki Butler	vs. Kentucky at Texas Woman's/Arizona	2/20/04
		2/23/04
Terin Martinjak	at Texas Woman's/Arizona	2/23/04




vs. Arkansas

vs. Michigan St.

April Burkholder

Ashleigh Clare-Kearney

Nicki Arnstad scored a 10.00 to win the floor at the 2002 NCAA Central Regional Championships.



2/4/05

2/29/08

Rachelle Fruge' was the first athlete in LSU history to score a perfect 10.00, doing so on floor against Florida during the 1991 season.

LSU INTRO THIS IS LSU PREVIEW TIGERS COACHES REVIEW HISTORY RECORDS

All-Time Individual Event Scores

Vault

Va	ult		
1.	Jennifer Wood	10.00 (nine times)	1994-96
	Stephanie Hyett	10.00	1997
	April Burkholder	10.00 (twice)	2004-05
	Ashleigh Clare-Kearney	10.00 (four times)	2007-09
2.	Jennifer Wood	9.975 (five times)	1994-96
	Kerry Descalopoulis	9.975	1997
	Marina Degteva April Burkholder	9.975 9.975 (twice)	2002 2003-04
	Nicki Butler	9.975 (twice)	2003-04
	Ashleigh Clare-Kearney	9.975 (five times)	2007-08
	Susan Jackson	9.975	2008
З.	Abbey Burns	9.950	1997
	Kerry Descalopoulis	9.950	1997
	Shanyn MacEachern	9.950	2002
	Kristin Uransky April Burkholder	9.950 9.950 (nine times)	2002 2003-06
	Nicki Butler	9.950 (eight times)	2003-00
	Annie Gagnon	9.950	2004
	Ashleigh Clare-Kearney	9.950 (15 times)	2005, 07-09
	Kelly Phelan	9.950	2005
	Emily Ellis	9.950	2006
4.	Susan Jackson Jennifer Wood	9.950 (five times) 9.925 (three times)	2008-09 1994, 96
4.	Kristy Savoie	9.925 (tillee tilles)	1995
	Kerry Descalopoulis	9.925	1997
	Stephanie Hyett	9.925	1997
	Kellye Smith	9.925	1997
	Shanyn MacEachern	9.925	1999
	Kristin Uransky	9.925 (three times)	2001-02
	Marina Degteva April Burkholder	9.925 9.925 (eight times)	2002 2003-06
	Nicki Butler	9.925 (five times)	2003-00
	Ashleigh Clare-Kearney	9.925 (nine times)	2005, 07-09
	Emily Ellis	9.925	2006
	Kelly Phelan	9.925	2007
	Susan Jackson	9.925 (five times)	2008-09
_			
Ba	rs		
1.	Syreeta Barnett	10.00	1997
_	Sharene Mamby	10.00	2001
2.	Jennifer Wood Beth Boudreaux	9.975 9.975 (twice)	1994
	Annie Gagnon	9.975 (twice) 9.975	2002 2004
3.	Jennifer Wood	9.950 (twice)	1994-95
	Abbey Burns	9.950	1998
	Beth Boudreaux	9.950 (twice)	1999, 2002
	Sharene Mamby	9.950 (three times)	2001-02
	Marina Degteva	9.950 (twice)	2002
	April Burkhoder Annie Gagnon	9.950 9.950 (twice)	2003 2004-05
	Lisa Rennie	9.950	2005
	Ashleigh Clare-Kearney	9.950 (three times)	2008-09
	Susan Jackson	9.950	2008
_	Staci Schwitkis	9.950	2008
4.	Jennifer Wood	9.925 (twice)	1994 1997
		9 9 2 5	
	Syreeta Barnett	9.925 9.925	
	Syreeta Barnett Stephanie Hyett	9.925 9.925 9.925	1997 1998
	Syreeta Barnett Stephanie Hyett Stacey Wegener Shanyn MacEachern	9.925 9.925 9.925	1997 1998 1999
	Syreeta Barnett Stephanie Hyett Stacey Wegener Shanyn MacEachern Sharene Mamby	9.925 9.925 9.925 9.925 (three times)	1997 1998 1999 1999, 2002
	Syreeta Barnett Stephanie Hyett Stacey Wegener Shanyn MacEachern Sharene Mamby Abbey Burns	9.925 9.925 9.925 9.925 (three times) 9.925	1997 1998 1999 1999, 2002 1999
	Syreeta Barnett Stephanie Hyett Stacey Wegener Shanyn MacEachern Sharene Mamby Abbey Burns Beth Boudreaux	9.925 9.925 9.925 9.925 (three times) 9.925 9.925	1997 1998 1999 1999, 2002 1999 2000
	Syreeta Barnett Stephanie Hyett Stacey Wegener Shanyn MacEachern Sharene Mamby Abbey Burns Beth Boudreaux Marina Degteva	9.925 9.925 9.925 (three times) 9.925 9.925 9.925 9.925 (four times)	1997 1998 1999 1999, 2002 1999
	Syreeta Barnett Stephanie Hyett Stacey Wegener Shanyn MacEachern Sharene Mamby Abbey Burns Beth Boudreaux	9.925 9.925 9.925 9.925 (three times) 9.925 9.925 (sour times) 9.925 (three times) 9.925 (three times) 9.925	1997 1998 1999 1999, 2002 1999 2000 2001-02
	Syreeta Barnett Stephanie Hyett Stacey Wegener Shanyn MacEachern Sharene Mamby Abbey Burns Beth Boudreaux Marina Degteva April Burkholder Katherine Hilton Annie Gagnon	9.925 9.925 9.925 (three times) 9.925 (three times) 9.925 (9.925 9.925 (four times) 9.925 (three times) 9.925 (three times) 9.925 (four times)	1997 1998 1999 1999, 2002 1999 2000 2001-02 2003, 05-06 2003 2004-05
	Syreeta Barnett Stephanie Hyett Stacey Wegener Shanyn MacEachern Sharene Mamby Abbey Burns Beth Boudreaux Marina Degteva April Burkholder Katherine Hilton Annie Gagnon Lisa Rennie	9.925 9.925 9.925 9.925 (three times) 9.925 9.925 9.925 (four times) 9.925 (three times) 9.925 (four times) 9.925 (three times) 9.925 (three times)	1997 1998 1999 1999, 2002 1999 2000 2001-02 2003, 05-06 2003 2004-05 2004-05
	Syreeta Barnett Stephanie Hyett Stacey Wegener Shanyn MacEachern Sharene Mamby Abbey Burns Beth Boudreaux Marina Degteva April Burkholder Katherine Hilton Annie Gagnon Lisa Rennie Ashleigh Clare-Kearney	9.925 9.925 9.925 9.925 (three times) 9.925 9.925 9.925 (four times) 9.925 (three times) 9.925 (three times) 9.925 (three times) 9.925 (three times)	1997 1998 1999 1999, 2002 1999 2000 2001-02 2003, 05-06 2003 2004-05 2004-05 2008-09
	Syreeta Barnett Stephanie Hyett Stacey Wegener Shanyn MacEachern Sharene Marnby Abbey Burns Beth Boudreaux Marina Degteva April Burkholder Katherine Hilton Annie Gagnon Lisa Rennie Ashleigh Clare-Kearney Summer Hubbard	9.925 9.925 9.925 9.925 (three times) 9.925 9.925 (four times) 9.925 (three times) 9.925 (three times) 9.925 (three times) 9.925 (three times) 9.925 (three times) 9.925 (three times)	1997 1998 1999 1999, 2002 1999 2000 2001-02 2003, 05-06 2003 2004-05 2004-05 2008-09 2008-09
	Syreeta Barnett Stephanie Hyett Stacey Wegener Shanyn MacEachern Sharene Mamby Abbey Burns Beth Boudreaux Marina Degteva April Burkholder Katherine Hilton Annie Gagnon Lisa Rennie Ashleigh Clare-Kearney Summer Hubbard Staci Schwitkis	9.925 9.925 9.925 9.925 (three times) 9.925 9.925 9.925 (four times) 9.925 (three times) 9.925 (three times) 9.925 (three times) 9.925 (three times)	1997 1998 1999 1999, 2002 1999 2000 2001-02 2003, 05-06 2003 2004-05 2004-05 2008-09
	Syreeta Barnett Stephanie Hyett Stacey Wegener Shanyn MacEachern Sharene Marnby Abbey Burns Beth Boudreaux Marina Degteva April Burkholder Katherine Hilton Annie Gagnon Lisa Rennie Ashleigh Clare-Kearney Summer Hubbard	9.925 9.925 9.925 9.925 (three times) 9.925 9.925 (tour times) 9.925 (three times)	1997 1998 1999 1999, 2002 1999 2000 2001-02 2003, 05-06 2003 2004-05 2004-05 2008-09 2008-09 2008-09
	Syreeta Barnett Stephanie Hyett Stacey Wegener Shanyn MacEachern Sharene Mamby Abbey Burns Beth Boudreaux Marina Degteva April Burkholder Katherine Hilton Annie Gagnon Lisa Rennie Ashleigh Clare-Kearney Summer Hubbard Staci Schwitkis Susan Jackson Sabrina Franceschelli	9.925 9.925 9.925 9.925 (three times) 9.925 9.925 (three times) 9.925 (three times)	1997 1998 1999 2002 1999, 2002 2001-02 2003, 05-06 2003, 05-06 2004-05 2004-05 2004-05 2008-09 2008-09 2008 2009
Be	Syreeta Barnett Stephanie Hyett Stacey Wegener Shanyn MacEachern Sharene Mamby Abbey Burns Beth Boudreaux Marina Degteva April Burkholder Katherine Hilton Annie Gagnon Lisa Rennie Ashleigh Clare-Kearney Summer Hubbard Staci Schwitkis Susan Jackson	9.925 9.925 9.925 9.925 (three times) 9.925 9.925 (three times) 9.925 (three times)	1997 1998 1999 2002 1999, 2002 2001-02 2003, 05-06 2003, 05-06 2004-05 2004-05 2004-05 2008-09 2008-09 2008 2009
Bee 1.	Syreeta Barnett Stephanie Hyett Stacey Wegener Shanyn MacEachern Sharene Mamby Abbey Burns Beth Boudreaux Marina Degteva April Burkholder Katherine Hilton Annie Gagnon Lisa Rennie Ashleigh Clare-Kearney Summer Hubbard Staci Schwitkis Susan Jackson Sabrina Franceschelli	9.925 9.925 9.925 9.925 (three times) 9.925 9.925 (three times) 9.925 (three times)	1997 1998 1999 2002 1999, 2002 2001-02 2003, 05-06 2003, 05-06 2004-05 2004-05 2004-05 2008-09 2008-09 2008 2009
	Syreeta Barnett Stephanie Hyett Stacey Wegener Shanyn MacEachern Sharene Mamby Abbey Burns Beth Boudreaux Marina Degteva April Burkholder Katherine Hilton Annie Gagnon Lisa Rennie Ashleigh Clare-Kearney Summer Hubbard Staci Schwitkis Susan Jackson Sabrina Franceschelli	9.925 9.925 9.925 9.925 (three times) 9.925 (sour times) 9.925 (three times) 9.925 (th	1997 1998 1999 1999, 2002 1999, 2002 2001-02 2003, 05-06 2003 2004-05 2008-09 2008-09 2008 2009 2009 2009
1.	Syreeta Barnett Stephanie Hyett Stacey Wegener Shanyn MacEachern Sharene Mamby Abbey Burns Beth Boudreaux Marina Degteva April Burkholder Katherine Hilton Annie Gagnon Lisa Rennie Ashleigh Clare-Kearney Summer Hubbard Staci Schwitkis Susan Jackson Sabrina Franceschelli	9.925 9.925 9.925 9.925 (three times) 9.925 9.925 (four times) 9.925 (three times) 9.9	1997 1998 1999 1999, 2002 1999 2000 2001-02 2003, 05-06 2003 2004-05 2008-09 2008-09 2008 2009 2009 2009
	Syreeta Barnett Stephanie Hyett Stacey Wegener Shanyn MacEachern Sharene Mamby Abbey Burns Beth Boudreaux Marina Degteva April Burkholder Katherine Hilton Annie Gagnon Lisa Rennie Ashleigh Clare-Kearney Summer Hubbard Staci Schwitkis Susan Jackson Sabrina Franceschelli	9.925 9.925 9.925 9.925 (three times) 9.925 9.925 9.925 (four times) 9.925 (three time	1997 1998 1999 1999, 2002 1999 2000 2001-02 2003, 05-06 2003 2004-05 2008-09 2008-09 2008-09 2008-09 2008 2009 2009 2009 2009
1.	Syreeta Barnett Stephanie Hyett Stacey Wegener Shanyn MacEachern Sharyn MacEachern Sharene Mamby Abbey Burms Beth Boudreaux Marina Degteva April Burkholder Katherine Hilton Annie Gagnon Lisa Rennie Ashleigh Clare-Kearney Summer Hubbard Staci Schwitkis Susan Jackson Sabrina Franceschelli Amy McClosky April Burkholder Terin Martinjak Jennifer Wood Amy McClosky	9.925 9.925 9.925 9.925 (three times) 9.925 (sour times) 9.925 (sour times) 9.925 (three times) 9.925 (thr	1997 1998 1999 1999, 2002 1999 2000 2001-02 2003, 05-06 2003 2004-05 2008-09 2008-09 2008 2009 2009 2009 2009 2009 2009 20
1.	Syreeta Barnett Stephanie Hyett Stacey Wegener Shanyn MacEachern Sharene Mamby Abbey Burns Beth Boudreaux Marina Degteva April Burkholder Katherine Hilton Annie Gagnon Lisa Rennie Ashleigh Clare-Kearney Summer Hubbard Staci Schwitkis Susan Jackson Sabrina Franceschelli	9.925 9.925 9.925 9.925 (three times) 9.925 9.925 9.925 (four times) 9.925 (three time	1997 1998 1999 1999, 2002 1999 2000 2001-02 2003, 05-06 2003 2004-05 2008-09 2008-09 2008-09 2008-09 2008 2009 2009 2009 2009
1. 2.	Syreeta Barnett Stephanie Hyett Stacey Wegener Shanyn MacEachern Sharene Mamby Abbey Burns Beth Boudreaux Marina Degteva April Burkholder Katherine Hilton Annie Gagnon Lisa Rennie Ashleigh Clare-Kearney Summer Hubbard Staci Schwitkis Susan Jackson Sabrina Franceschelli Parmi Amy McClosky April Burkholder Terin Martinjak Jennifer Wood Amy McClosky April Burkholder Lisa Rennie Ashleigh Clare-Kearney	9.925 9.925 9.925 9.925 (three times) 9.925 9.925 (three times) 9.925 (three times) 9.975 (four times) 9.975 (four times) 9.975	1997 1998 1999 1999, 2002 1999, 2002 2001-02 2003, 05-06 2003, 05-06 2004-05 2004-05 2008-09 2008-09 2008 2009 2009 2009 2009 2009 2009 2004 1996 2004-05 2004 1995 1996 2003-05 2003-05 2008
1.	Syreeta Barnett Stephanie Hyett Stacey Wegener Shanyn MacEachern Sharene Mamby Abbey Burns Beth Boudreaux Marina Degteva April Burkholder Katherine Hilton Annie Gagnon Lisa Rennie Ashleigh Clare-Kearney Summer Hubbard Staci Schwitkis Susan Jackson Sabrina Franceschelli Parm Amy McClosky April Burkholder Terin Martinjak Jennifer Wood Amy McClosky April Burkholder Lisa Rennie Ashleigh Clare-Kearney	9.925 9.925 9.925 9.925 (three times) 9.925 (sour times) 9.925 (sour times) 9.925 (three times) 9.975 (three times) 9.975 (there times) 9.975 (there times) 9.975 (there times)	1997 1998 1999 1999, 2002 1999, 2002 2001-02 2003, 05-06 2003 2004-05 2008-09 2008-09 2008-09 2008 2009 2009 2009 2009 2009 2009 20
1. 2.	Syreeta Barnett Stephanie Hyett Stacey Wegener Shanyn MacEachern Sharene Mamby Abbey Burns Beth Boudreaux Marina Degteva April Burkholder Katherine Hilton Annie Gagnon Lisa Rennie Ashleigh Clare-Kearney Summer Hubbard Staci Schwitkis Susan Jackson Sabrina Franceschelli Amy McClosky April Burkholder Terin Martinjak Jennifer Wood Amy McClosky April Burkholder Lisa Rennie Ashleigh Clare-Kearney Amy McClosky April Burkholder Lisa Rennie Ashleigh Clare-Kearney Amy McClosky Aida Canovas	9.925 9.925 9.925 9.925 (three times) 9.925 9.925 (four times) 9.925 (three times) 9.975 (four times) 9.975 (four times) 9.950 (four times) 9.950 (four times)	1997 1998 1999 1999, 2002 1999, 2002 2001-02 2003, 05-06 2003, 05-06 2004-05 2004-05 2008-09 2008 2009 2009 2009 2009 2009 2009 20
1. 2.	Syreeta Barnett Stephanie Hyett Stacey Wegener Shanyn MacEachern Sharene Mamby Abbey Burns Beth Boudreaux Marina Degteva April Burkholder Katherine Hilton Annie Gagnon Lisa Rennie Ashleigh Clare-Kearney Summer Hubbard Staci Schwitkis Susan Jackson Sabrina Franceschelli ECC Amy McClosky April Burkholder Terin Martinjak Jennifer Wood Amy McClosky April Burkholder Lisa Rennie Ashleigh Clare-Kearney Amy McClosky April Burkholder Lisa Rennie Ashleigh Clare-Kearney Amy McClosky April Burkholder Lisa Rennie Ashleigh Clare-Kearney Amy McClosky Aida Canovas Stephanie Hyett	9.925 9.925 9.925 9.925 9.925 9.925 9.925 9.925 (four times) 9.925 (three times) 9.925 (four times) 9.975 (four times) 9.975 (four times) 9.950 (four times) 9.950	1997 1998 1999 1999, 2002 1999, 2002 2001-02 2003, 05-06 2003 2004-05 2008-09 2008-09 2008-09 2008 2009 2009 2009 2009 2009 2009 2009 2009 2009 2009 2009 2009 2009 2009 2009 2009 2009 2009 2009 2009 2009 2009 2009 2009 2009 2009 2009 2009 2009 2009 2009 2009 2009 2009 2009 2009 2009 2009 2009 2009 2009 2009 2009 2009 2009 2009 2009 2009 2009 2009 2009 2009 2009 2009 2009 2009 2009 2009 2009 2009 2009 2009 2009 2009 2009 2009 2009 2009 2009 2009 2009 2009 2009 2009 2009 2009 2009 2009 2009 2009 2009 2009 2009 2009 2009 2009 2009 2009 2009 2009 2009 2009 2009 2009 2009 2009 2009 2009 2009 2009 2009 2009 2009 2009 2009 2009 2009 2009 2009 2009 2009 2009 2009 2009 2009 2009 2009 2009 2009 2009 2009 2009 2009 2009 2009 2009 2009 2009 2009 2009 2009 2009 2009 2009 2009 2009 2009 2009 2009 2009 2009 2009 2009 2009 2009 2009 2009 2009 2009 2009 2009 2009 2009 2009 2009 2009 2009 2009 2009 2009 2009 2009 2009 2009 2009 2009 2009 2009 2009 2009 2009 2009 2009 2009 2009 2009 2009 2009 2009 2009 2009 2009 2009 2009 2009 2009 2009 2009 2009 2009 2009 2009 2009 2009 2009 2009 2009 2009 2009 2009 2009 2009 2009 2009 2009 2009 2009 2009 2009 2009 2009 2009 2009 2009 2009 2009 2009 2009 2009 2009 2009 2009 2009 2009 2009 2009 2009 2009 2009 2009 2009 2009 2009 2009 2009 2009 2009 2009 2009 2009 2009 2009 2009 2009 2009 2009 2009 2009 2009 2009 2009 2009 2009 2009 2009 2009 2009 2009 2009 2009 2009 2009 2009 2009 2009 2009 2009 2009 2009 2009 2000 2000 2000 2000 2000 200200 20
1. 2.	Syreeta Barnett Stephanie Hyett Stacey Wegener Shanyn MacEachern Sharyn MacEachern Sharyn MacEachern Sharyn MacEachern Sharyn MacEachern Sharyn MacBarn Beth Boudreaux Marina Degteva April Burkholder Katherine Hilton Annie Gagnon Lisa Rennie Ashleigh Clare-Kearney Summer Hubbard Staci Schwitkis Susan Jackson Sabrina Franceschelli Amy McClosky April Burkholder Terin Martinjak Jennifer Wood Amy McClosky April Burkholder Lisa Rennie Ashleigh Clare-Kearney Amy McClosky April Burkholder Lisa Rennie Ashleigh Clare-Kearney Amy McClosky Aida Canovas Stephanie Hyett Stacey Wegener	9.925 9.925 9.925 9.925 (three times) 9.925 9.925 (three times) 9.925 (three times) 9.975 (four times) 9.975 (four times) 9.950 (four times) 9.950 (sour times) 9.950 (twice)	1997 1998 1999 1999, 2002 1999, 2002 2001-02 2003, 05-06 2003, 05-06 2004-05 2004-05 2008-09 2008-09 2008 2009 2009 2009 2009 2009 2009 2009 2009 2004 1996 2004-05 2004-05 2004 1995 1996 2003-05 2008 1996 2003 -05 2008 1996 2003 -05 2005 2005 2005 2009 2009 2009 2009 2009 2009 2009 2009 2009 2009 2009 2009 2009 2009 2009 2009 2009 2009 2009 2009 2009 2009 2009 2009 2009 2009 2009 2009 2009 2009 2009 2009 2009 2009 2009 2009 2009 2009 2009 2009 2009 2009 2009 2009 2009 2009 2009 2009 2009 2009 2009 2009 2009 2009 2009 2009 2009 2009 2009 2009 2009 2009 2009 2009 2009 2009 2009 2009 2009 2009 2009 2009 2009 2009 2009 2009 2009 2009 2009 2009 2009 2009 2009 2009 2009 2009 2009 2009 2009 2009 2009 2009 2009 2009 2009 2009 2009 2009 2009 2009 2009 2009 2009 2009 2009 2009 2009 2009 2009 2009 2009 2009 2009 2009 2009 2009 2009 2009 2009 2009 2009 2009 2009 2009 2009 2009 2009 2009 2009 2009 2009 2009 2009 2009 2009 2009 2009 2009 2009 2009 2009 2009 2009 2009 2009 2009 2009 2009 2009 2009 2009 2009 2009 2009 2009 2009 2009 2009 2009 2009 2009 2009 2009 2009 2009 2009 2009 2009 2009 2009 2009 2009 2009 2009 2009 2009 2009 2009 2009 2009 2009 2009 2009 2009 2009 2009 2009 2009 2009 2009 2009 2009 2009 2009 2009 2009 2009 2009 2009 2009 2009 2009 2009 2009 2009 2009 2009 2009 2009 2009
1. 2.	Syreeta Barnett Stephanie Hyett Stacey Wegener Shanyn MacEachern Sharene Mamby Abbey Burns Beth Boudreaux Marina Degteva April Burkholder Katherine Hilton Annie Gagnon Lisa Rennie Ashleigh Clare-Kearney Summer Hubbard Staci Schwitkis Susan Jackson Sabrina Franceschelli Parm Amy McClosky April Burkholder Terin Martinjak Jennifer Wood Amy McClosky April Burkholder Lisa Rennie Ashleigh Clare-Kearney Army McClosky April Burkholder Lisa Rennie Ashleigh Clare-Kearney Army McClosky April Burkholder Lisa Rennie Ashleigh Clare-Kearney Army McClosky Aida Canovas Stephanie Hyett Stacey Wegener Abbey Burns	9.925 9.925 9.925 9.925 9.925 9.925 9.925 9.925 (four times) 9.925 (three times) 9.925 (four times) 9.975 (four times) 9.975 (four times) 9.950 (four times) 9.950	1997 1998 1999 1999, 2002 1999, 2002 2001-02 2003, 05-06 2003 2004-05 2008-09 2008-09 2008-09 2008 2009 2009 2009 2009 2009 2009 2009 2009 2009 2009 2009 2009 2009 2009 2009 2009 2009 2009 2009 2009 2009 2009 2009 2009 2009 2009 2009 2009 2009 2009 2009 2009 2009 2009 2009 2009 2009 2009 2009 2009 2009 2009 2009 2009 2009 2009 2009 2009 2009 2009 2009 2009 2009 2009 2009 2009 2009 2009 2009 2009 2009 2009 2009 2009 2009 2009 2009 2009 2009 2009 2009 2009 2009 2009 2009 2009 2009 2009 2009 2009 2009 2009 2009 2009 2009 2009 2009 2009 2009 2009 2009 2009 2009 2009 2009 2009 2009 2009 2009 2009 2009 2009 2009 2009 2009 2009 2009 2009 2009 2009 2009 2009 2009 2009 2009 2009 2009 2009 2009 2009 2009 2009 2009 2009 2009 2009 2009 2009 2009 2009 2009 2009 2009 2009 2009 2009 2009 2009 2009 2009 2009 2009 2009 2009 2009 2009 2009 2009 2009 2009 2009 2009 2009 2009 2009 2009 2009 2009 2009 2009 2009 2009 2009 2009 2009 2009 2009 2009 2009 2009 2009 2009 2009 2009 2009 2009 2009 2009 2009 2009 2009 2009 2009 2009 2009 2009 2009 2009 2009 2009 2009 2009 2009 2009 2009 2009 2009 2009 2009 2009 2009 2009 2009 2009 2009 2009 2009 2009 2009 2009 2009 2009 2009 2009 2009 2009 2009 2009 2009 2009 2009 2009 2009 2009 2009 2009 2009 2009 2009 2009 2009 2009 2009 2009 2009 2009 2009 2009 2009 2009 2009 2009 2009 2009 2009 2009 2009 2009 2009 2009 2009 2009 2009 2009 2009 2009 2009 2009 2009 2009 2009 2009 2009 2009 2009 2009 2009 2009 2009 2009 2000 2000 2000 2000 2000 200200 20
1. 2.	Syreeta Barnett Stephanie Hyett Stacey Wegener Shanyn MacEachern Sharyn MacEachern Sharyn MacEachern Sharyn MacEachern Sharyn MacEachern Sharyn MacBarn Beth Boudreaux Marina Degteva April Burkholder Katherine Hilton Annie Gagnon Lisa Rennie Ashleigh Clare-Kearney Summer Hubbard Staci Schwitkis Susan Jackson Sabrina Franceschelli Amy McClosky April Burkholder Terin Martinjak Jennifer Wood Amy McClosky April Burkholder Lisa Rennie Ashleigh Clare-Kearney Amy McClosky April Burkholder Lisa Rennie Ashleigh Clare-Kearney Amy McClosky Aida Canovas Stephanie Hyett Stacey Wegener	9.925 9.925 9.925 9.925 (three times) 9.925 (four times) 9.925 (four times) 9.925 (three times) 9.925 (twice) 9.925 (twice) 9.975 (four times) 9.975 (four times) 9.950 (four times) 9.950 (twice) 9.950 (twice)	1997 1998 1999 2000 2001-02 2003, 05-06 2003, 05-06 2004-05 2004-05 2008-09 2008-09 2008 2009 2009 2009 2009 2009 2009 20

	Terin Martinjak	9.950 (twice)	2003, 05
	Lisa Rennie		
		9.950 (three times)	2004-05
	Nicki Butler	9.950	2005
	Kelly Phelan	9.950	2005
	Ashleigh Clare-Kearney	9.950	2008
	Susan Jackson	9.950	2009
4.	Beth Boudreaux	9.925 (twice)	1999, 2002
4.			
	April Burkholder	9.925 (four times)	2003-04, 06
	Lauren Companioni	9.925	2003
	Megan Durning	9.925	2003
	Terin Martinjak	9.925 (twice)	2003, 06
	Kelly Phelan	9.925 (twice)	2004-05
	Lisa Rennie		
		9.925 (five times)	2004-05
	Annie Gagnon	9.925 (twice)	2005
	Ashleigh Clare-Kearney	9.925	2007
	Susan Jackson	9.925	2009
- E 1			
-FI	oor		
1.	Rachelle Fruge'	10.00	1991
	Nicki Arnstad	10.00 (twice)	2002
	April Burkholder	10.00 (four times)	2003-05
	Nicki Butler	10.00	2004
	Terin Martinjak	10.00	2004
	Ashleigh Clare-Kearney	10.00	2008
2.	Jennifer Wood	9.975	1995
	Nicki Arnstad	9.975	2001
	April Burkholder	9.975 (four times)	2004-05
	Ashleigh Clare-Kearney	9.975 (three times)	2007, 09
	Lauren Klein	9.975	2007
	Susan Jackson	9.975 (four times)	2008-09
З.	Jennifer Wood	9.950 (twice)	1993, 96
	Abbey Burns	9.950	1997
	Amy McClosky	9.950 (twice)	1998
	Stacey Wegener	9.950	1998
	Abbey Burns	9.950	1999
	Nicki Arnstad	9.950 (twice)	2000-02
	Lauren Companioni	9.950	2002
	Marina Degteva	9.950 (twice)	2002
	April Burkholder	9.950 (eight times)	2003-06
	Brittany Brown	9.950	2004
	Kelly Lea	9.950	2004
	Ashleigh Clare-Kearney	9.950 (nine times)	2005, 07-09
	Terin Martinjak	9.950	2005
	Kelly Phelan	9.950 (twice)	2005-06
	Lauren Klein	9.950	2007
4.	Kristy Savoie	9.925 (twice)	1996
	Jennifer Wood	9.925	1996
		9.925 (five times)	1997-98
	Amy McClosky		
	Kim Descalopoulis	9.925	1997, 99
	Abbey Burns	9.925	1998
	Kellye Smith	9.925	1998
	Stacey Wegener	9.925 (twice)	1998-99
	Beth Boudreaux	9.925 (twice)	1999, 2001
	Shanyn MacEachern	9.925 (three times)	1999-2000
	Nicki Arnstad		2001-02
		9.925 (twice)	
	Marina Degteva	9.925 (three times)	2001
	Brooke Cazeaux	9.925	2002
	Lauren Companioni	9.925 (three times)	2002-03
	Rachel Franzella	9.925	2002
	Brittany Brown	9.925 (two times)	2003-04
	April Burkholder	9.925 (eight times)	2003-06
	Jade Jenkins	9.925 (twice)	2003
	Terin Martinjak	9.925 (four times)	2004-06
	Kelly Phelan	9.925 (eight times)	2004-07
	Lisa Rennie	9.925	2004
	Ashleigh Clare-Kearney	9.925 (nine times)	2005, 07-09
	Lauren Klein	9.925 (four times)	2007
	Kristi Esposito	9.925	2008
	Susan Jackson	9.925	2009
	Kayla Rogers	9.925	2009
			2005
Δ	II-Around		
		20.975	conc
1.	April Burkholder	39.875	2003
2.	April Burkholder	39.825	2005
	Ashleigh Clare-Kearney	39.825	2008
4	Anril Burkholder	39,800	2004

Ι.	April Burkholder	39.875	2003
2.	April Burkholder	39.825	2005
	Ashleigh Clare-Kearney	39.825	2008
4.	April Burkholder	39.800	2004
	Ashleigh Clare-Kearney	39.800	2008
6.	April Burkholder	39.775	2004
	Ashleigh Clare-Kearney	39.775	2007
8.	Jennifer Wood	39.750	1995
9.	April Burkholder	39.700	2004
	Susan Jackson	39.700	2009
10.	Abbey Burns	39.675	1997
	April Burkholder	39.675	2004
	Ashleigh Clare-Kearney	39.675	2007

All-Time Team Event Scores

	/ault	Vault	V
3/12/04	49.625 at Centenary	1. 49.625	1.
4/12/08	NCAA Central Regional Championships		
3/18/05		3. 49.550	з.
4/2/04	· ·	4. 49.525	4.
2/29/08	vs. Michigan State		
4/14/07	49.500 at NCAA Southeast Regional Championships	6. 49.500	6.
3/7/97	49.475 vs. Illinois-Chicago	7. 49.475	7.
4/9/05	at NCAA Northeast Regional Championships		
2/15/08	at Florida		
3/11/05). 49.450 at Oklahoma	10. 49.450	10.
3/31/07	at SEC Championships		
3/7/08	vs. Washington		
4/16/09	at NCAA Championships Prelims		
	Bars	Bars	Ba
3/1/02	49.650 vs. Kentucky	1. 49.650	1.
2/13/98	49.550 vs. Centenary	2. 49.550	2.
2/8/02	vs. Alabama		
1/26/01	. 49.525 vs. Denver	4. 49.525	4.
3/14/02	49.500 vs. Rhode Island/Centenary	5. 49.500	5.
2/20/09	vs. North Carolina/Illinois-Chicago		
3/2/08	49.475 at Centenary	7. 49.475	7.
1/18/02	. 49.450 vs. Auburn	8. 49.450	8.
4/24/08	at NCAA Prelims		
3/7/09	vs. North Carolina State		
3/9/01	. 49.425 vs. New Hampshire/Michigan State	11. 49.425	11.
2/29/08	vs. Michigan State		
2/6/09	vs. Florida		
	Beam	Beam	B
3/11/05	49.725 at Oklahoma	1. 49.725	1.
3/13/05	49.550 at Texas Woman's	2. 49.550	2.
3/6/99	49.475 at Alabama	3. 49.475	З.
2/28/03	vs. Arkansas		
2/12/99	49.450 vs. Centenary/Texas Woman's	5. 49.450	5.
2/26/99	vs. Florida		
		5. 49.450	5.

		vs. Illinois/Illinois-Chicago/Michigan State	3/12/99
		vs. Georgia	3/7/03
		at Centenary	3/12/04
10.	49.425	vs. Kentucky	2/20/04
-1			
FI	oor		
1.	49.675	vs. Ohio State	3/5/04
2.	49.600	at Centenary/Texas Woman's	3/21/03
3.	49.575	vs. Missouri	3/14/98
4.	49.550	vs. Centenary/Rhode Island	3/14/02
		vs. Michigan State	1/28/05
		vs. Arkansas	2/4/05
		vs. Michigan State	2/29/08
8.	49.525	NCAA Central Regional Championships	4/2/02
9.	49.500	vs. Centenary/Texas Woman's/Towson	2/9/01
		vs. New Hampshire/Michigan State	3/9/01
		vs. Centenary/Texas Woman's	1/30/04
		vs. Oklahoma	2/24/06
		vs. Penn State	3/9/07
			-,-,-
Те	eam		-,-,-
Te 1.	2am	at Oklahoma	
	197.850	at Oklahoma	3/11/05
1.		at Oklahoma vs. Michigan State	3/11/05 2/29/08
1. 2.	197.850 197.775	at Oklahoma vs. Michigan State vs. Centenary/Rhode Island	3/11/05 2/29/08 3/14/02
1. 2. 3.	197.850 197.775 197.675	at Oklahoma vs. Michigan State vs. Centenary/Rhode Island at Centenary	3/11/05 2/29/08 3/14/02 3/12/04
1. 2. 3. 4.	197.850 197.775 197.675 197.650	at Oklahoma vs. Michigan State vs. Centenary/Rhode Island	3/11/05 2/29/08 3/14/02 3/12/04 4/12/08
1. 2. 3. 4. 5.	197.850 197.775 197.675 197.650 197.625	at Oklahoma vs. Michigan State vs. Centenary/Rhode Island at Centenary at NCAA Central Regional Championship	3/11/05 2/29/08 3/14/02 3/12/04 4/12/08 2/27/04
1. 2. 3. 4. 5.	197.850 197.775 197.675 197.650 197.625	at Oklahoma vs. Michigan State vs. Centenary/Rhode Island at Centenary at NCAA Central Regional Championship vs. Auburn vs. Ohio State	3/11/05 2/29/08 3/14/02 3/12/04 4/12/08 2/27/04 3/5/04
1. 2. 3. 4. 5. 6.	197.850 197.775 197.675 197.650 197.625 197.525	at Oklahoma vs. Michigan State vs. Centenary/Rhode Island at Centenary at NCAA Central Regional Championship vs. Auburn vs. Ohio State vs. Kentucky	3/11/05 2/29/08 3/14/02 3/12/04 4/12/08 2/27/04 3/5/04 3/1/02
1. 2. 3. 4. 5. 6.	197.850 197.775 197.675 197.650 197.625 197.525	at Oklahoma vs. Michigan State vs. Centenary/Rhode Island at Centenary at NCAA Central Regional Championship vs. Auburn vs. Ohio State vs. Kentucky NCAA Central Regional Championships	3/11/05 2/29/08 3/14/02 3/12/04 4/12/08 2/27/04 3/5/04 3/1/02 4/2/04
1. 2. 3. 4. 5. 6. 8.	197.850 197.775 197.675 197.650 197.625 197.525 197.525	at Oklahoma vs. Michigan State vs. Centenary/Rhode Island at Centenary at NCAA Central Regional Championship vs. Auburn vs. Ohio State vs. Kentucky	3/11/05 2/29/08 3/14/02 3/12/04 4/12/08
1. 2. 3. 4. 5. 6. 8. 10.	197.850 197.775 197.675 197.650 197.625 197.525 197.500 197.500	at Oklahoma vs. Michigan State vs. Centenary/Rhode Island at Centenary at NCAA Central Regional Championship vs. Auburn vs. Ohio State vs. Kentucky NCAA Central Regional Championships vs. North Carolina/Illinois-Chicago	3/11/05 2/29/08 3/14/02 3/12/04 4/12/08 2/27/04 3/5/04 3/1/02 4/2/04 2/20/09
1. 2. 3. 4. 5. 6. 8. 10. 11.	197.850 197.775 197.675 197.650 197.625 197.525 197.500 197.400 197.375	at Oklahoma vs. Michigan State vs. Centenary/Rhode Island at Centenary at NCAA Central Regional Championship vs. Auburn vs. Ohio State vs. Kentucky NCAA Central Regional Championships vs. North Carolina/Illinois-Chicago vs. Kentucky at Georgia	3/11/05 2/29/08 3/14/02 3/12/08 2/27/04 3/5/04 3/1/02 4/2/04 2/20/09 2/20/04 2/13/04
1. 2. 3. 4. 5. 6. 8. 10. 11. 12.	197.850 197.775 197.675 197.650 197.625 197.525 197.500 197.400 197.375 197.300	at Oklahoma vs. Michigan State vs. Centenary/Rhode Island at Centenary at NCAA Central Regional Championship vs. Auburn vs. Ohio State vs. Kentucky NCAA Central Regional Championships vs. North Carolina/Illinois-Chicago vs. Kentucky	3/11/05 2/29/08 3/14/02 3/12/04 4/12/08 2/27/04 3/5/04 3/1/02 4/2/04 2/20/09 2/20/04 2/13/04 3/20/04
1. 2. 3. 4. 5. 6. 8. 10. 11. 12. 13.	197.850 197.775 197.675 197.650 197.625 197.525 197.500 197.400 197.375 197.300 197.275	at Oklahoma vs. Michigan State vs. Centenary/Rhode Island at Centenary at NCAA Central Regional Championship vs. Auburn vs. Ohio State vs. Kentucky NCAA Central Regional Championships vs. North Carolina/Illinois-Chicago vs. Kentucky at Georgia at SEC Championships	3/11/05 2/29/08 3/14/02 3/12/08 2/27/04 3/5/04 3/1/02 4/2/04 2/20/09 2/20/04 2/13/04



2010 LSU GYMNASTICS MEDIA GUIDE

LSU

INTRO THIS IS LSU PREVIEW TIGERS COACHES REVIEW HISTORY RECORDS

Year-by-Year Results

.SU

INTRO

TIGERS

COACHES REVIEW HISTORY

RECORDS

THIS IS LSU PREVIEW

LSU SCORE	W/L	OPPONENT OP	P. SCO
82.85	W	USL	66
78.00	W	Alabama	72
89.65	L W	at Memphis State at Texas	92
85.20 79.74	1st	AIAW Regional Championships	81
/5//4	150	(Baton Rouge, La.)	
	W	Texas	78
	W	Southwest Texas State	73
	W	Southwestern Louisiana	54
1070			
1976 14-22 0\	/ERALL. 6	-22 POSTSEASON	
LSU SCORE	W/L	OPPONENT OP	P. SCO
93.15 95.15	W	ArkLittle Rock at Florida	46 94
85.90	W	at Alabama	94 68
89.50	W	Furman	27
95.20	1st	LSU Triangular	
	W	Texas	89
	W	Memphis State	75
91.90	W	at Georgia	84
93.30	W	at Tennessee	68
99.90	1st	AIAW Regional Championships	i .
	w	(Baton Rouge, La.)	00
	W	Texas Southwort Toxas State	96 92
	W	Southwest Texas State Amarillo College	92 88
	W	Oklahoma State	86
96.40	23rd	AIAW National Championships	
		(Boone, N.C.)	
	L	Clarion State	107
	L	Southwest Missouri State	106
	L	Cal State Fullerton	106
	L	Southern Illinois	106
	L	Penn State	104
	L	Arizona State	103
	L	Massachusetts	102
	L	Nevada Indiana State	102 101
	L	Utah	101
	Ĺ	Canisius	101
	Ĺ	Oregon	99
	L	Washington	99
	L	Grand View College	99
	L	Seattle Pacific	99
	L	Louisville	98
	L	Kent State	97
	L	San Diego State	97
	L	Colorado USC	97 96
	L	Wisconsin	96
	ĩ	Michigan State	96
	Ŵ	Minnesota	93
	W	Central Michigan	91
1977			
13-13 OV LSU SCORE	ERALL, 3 W/L	-13 POSTSEASON OPPONENT OP	P. SCO
177.65	W	Southern Miss.	P. SLL 54
	W	at Memphis State	114
123.70	1st	LSU Triangular	
123.70 132.00		Florida	115
	W		
132.00	W	Alabama	
132.00	W	Jacksonville State	118
132.00 132.15 132.10	W W W	Jacksonville State Miss. Univ. for Women	118
132.00 132.15 132.10	W W W 1st	Jacksonville State Miss. Univ. for Women Texas A&M Invitational	118 110
132.00 132.15 132.10	W W N 1st W	Jacksonville State Miss. Univ. for Women Texas A&M Invitational Amarillo College	118 110 111
132.00 132.15 132.10	W W 1st W W	Jacksonville State Miss. Univ. for Women Texas A&M Invitational Amarillo College Southwest Texas State	118 110 111 106
132.00 132.15 132.10 138.40	W W N 1st W	Jacksonville State Miss. Univ. for Women Texas A&M Invitational Amarillo College Southwest Texas State Texas A&M	118 110 111 106 105
132.00 132.15 132.10 138.40 118.75	W W 1st W W W W	Jacksonville State Miss. Univ. for Women Texas A&M Invitational Amarillo College Southwest Texas State	118 110 111 106 105 85
132.00 132.15 132.10 138.40 118.75	W W Ist W W W W Ist	Jacksonville State Miss. Univ. for Women Texas A&M Invitational Amarillo College Southwest Texas State Texas A&M Southern Mississippi AIAW Regional Championships (Stillwater, Okla.)	118 110 111 106 105 85
132.00 132.15 132.10 138.40 118.75 134.25	W W Ist W W W Ist W	Jacksonville State Miss. Univ. for Women Texas A&M Invitational Amarillo College Southwest Texas State Texas A&M Southern Mississippi AIAW Regional Championships (Stillwater, Okla.) Oklahoma State	118 110 117 106 105 85
132.00 132.15 132.10 138.40 118.75	W W Ist W W W W Ist	Jacksonville State Miss. Univ. for Women Texas A&M Invitational Amarillo College Southwest Texas State Texas A&M Southern Mississippi AIAW Regional Championships (Stillwater, Okla.) Oklahoma State AIAW National Championships	118 110 111 106 105 85
132.00 132.15 132.10 138.40 118.75 134.25	W W Ist W W W Ist W 14th	Jacksonville State Miss. Univ. for Women Texas A&M Invitational Amarillo College Southwest Texas State Texas A&M Southern Mississippi AIAW Regional Championships (Stillwater, Okla.) Oklahoma State AIAW National Championships (Mount Pleasant, Mich.)	118 110 106 105 85 121
132.00 132.15 132.10 138.40 118.75 134.25	W W Ist W W W W Ist Ist L	Jacksonville State Miss. Univ. for Women Texas A&M Invitational Amarillo College Southwest Texas State Texas A&M Southern Mississippi AIAW Regional Championships (Stillwater, Okla.) Oklahoma State AIAW National Championships (Mount Pleasant, Mich.) Clarion State	118 110 105 85 121 147
132.00 132.15 132.10 138.40 118.75 134.25	W W Ist W W W Ist Ist L L	jacksonville State Miss. Univ. for Women Texas A&M Invitational Amarillo College Southwest Texas State Texas A&M Southern Mississippi AIAW Regional Championships (Stillwater, Okla.) Oklahoma State AIAW Rational Championships (Mount Pleasant, Mich.) Clarion State Cal State Fullerton	118 110 111 106 105 85 121 121 147 146
132.00 132.15 132.10 138.40 118.75 134.25	W W Ist W W U Ist W 14th L L L	Jacksonville State Miss. Univ. for Women Texas A&M Invitational Amarillo College Southwest Texas State Texas A&M Southern Mississippi AIAW Regional Championships (Stillwater, Okla.) Oklahoma State AIAW National Championships (Mount Pleasant, Mich.) Clarion State Cal State Fullerton Penn State	118 110 117 106 105 85 127 147 146 146
132.00 132.15 132.10 138.40 118.75 134.25	W W Ist W W W Ist Ist L L	Jacksonville State Miss. Univ. for Women Texas A&M Invitational Amarillo College Southwest Texas State Texas A&M Southern Mississippi AIAW Regional Championships (Stillwater, Okla.) Oklahoma State AIAW National Championships (Mount Pleasant, Mich.) Clarion State Cal State Fullerton Penn State Massachusetts	118 110 111 106 105 85 121 147 146 146 144
132.00 132.15 132.10 138.40 118.75 134.25	W W Ist W W W W S S S S S S S S S S S S S S S	Jacksonville State Miss. Univ. for Women Texas A&M Invitational Amarillo College Southwest Texas State Texas A&M Southern Mississippi AIAW Regional Championships (Stillwater, Okla.) Oklahoma State AIAW National Championships (Mount Pleasant, Mich.) Clarion State Cal State Fullerton Penn State	118 110 1111 106 105 85 121 147 146 146 144 142
132.00 132.15 132.10 138.40 118.75 134.25	W W 1st W W W 1st W 1st L L L L L L L	jacksonville State Miss. Univ. for Women Texas A&M Invitational Amarillo College Southwest Texas State Texas A&M Southern Mississippi AIAW Regional Championships (Stillwater, Okla.) Oklahoma State AIAW National Championships (Mount Pleasant, Mich.) Clarion State Cal State Fullerton Penn State Massachusetts USC	118 110 1111 106 105 85 121 147 146 144 144 142 141
132.00 132.15 132.10 138.40 118.75 134.25	W W Ist W W W W U St L L L L L L L L L L L L L L L L L L L L L L L L	jacksonville State Miss. Univ. for Women Texas A&M Invitational Amarillo College Southwest Texas State Texas A&M Southern Mississippi AIAW Regional Championships (Stillwater, Okla.) Oklahoma State AIAW National Championships (Mount Pleasant, Mich.) Clarion State Cal State Fullerton Penn State Massachusetts USC Southwest Missouri State Arizona State Indiana State	118 110 1111 106 105 85 121 147 146 144 142 141 138
132.00 132.15 132.10 138.40 118.75 134.25	W W 1st W W Ist W Ist W L L L L L L L L L L L L L L L L L L L L L L L L L L L L L	Jacksonville State Miss. Univ. for Women Texas A&M Invitational Amarillo College Southwest Texas State Texas A&M Southern Mississippi AIAW Regional Championships (Stillwater, Okla.) Oklahoma State AIAW National Championships (Mount Pleasant, Mich.) Clarion State Cal State Fullerton Penn State Massachusetts USC Southwest Missouri State Arizona State Indiana State Utah	118 110 111 106 105 85 121 147 146 144 142 141 138 138 138
132.00 132.15 132.10 138.40 118.75 134.25	W W 1st W W Tst W Ist L L L L L L L L L L L L L L L L L L L L L L L L L L L L L L L L L L L L L L L L	jacksonville State Miss. Univ. for Women Texas A&M Invitational Amarillo College Southwest Texas State Texas A&M Southern Mississippi AIAW Regional Championships (Stillwater, Okla.) Oklahoma State AIAW National Championships (Mount Pleasant, Mich.) Cal State Fullerton Penn State Massachusetts USC Southwest Missouri State Arizona State Indiana State Utah Southern Illinois	118 110 1111 106 105 85 121 147 146 144 142 141 138 138 138 138
132.00 132.15 132.10 138.40 118.75 134.25	W W 1st W W Tst W Ist U L L L L L L L L L L L L L L L L L L L L L L L L L L L L L L L L L L L L L L L L L L L L L </td <td>jacksonville State Miss. Univ. for Women Texas A&M Invitational Amarillo College Southwest Texas State Texas A&M Southern Mississippi AIAW Regional Championships (Stillwater, Okla.) Oklahoma State AIAW National Championships (Mount Pleasant, Mich.) Clarion State Cal State Fullerton Penn State Massachusetts USC Southwest Missouri State Arizona State Indiana State Utah Southern Illinois UCLA</td> <td>118 110 111 106 105 85 121 147 146 144 142 141 138 138 138 138</td>	jacksonville State Miss. Univ. for Women Texas A&M Invitational Amarillo College Southwest Texas State Texas A&M Southern Mississippi AIAW Regional Championships (Stillwater, Okla.) Oklahoma State AIAW National Championships (Mount Pleasant, Mich.) Clarion State Cal State Fullerton Penn State Massachusetts USC Southwest Missouri State Arizona State Indiana State Utah Southern Illinois UCLA	118 110 111 106 105 85 121 147 146 144 142 141 138 138 138 138
132.00 132.15 132.10 138.40 118.75 134.25	W W 1st W W Ist W Ist L L L L L L L L L L L L L L L L L L L L L L L L L L L L L L L L L L L L L L L L L L L L L L </td <td>jacksonville State Miss. Univ. for Women Texas A&M Invitational Amarillo College Southwest Texas State Texas A&M Southern Mississippi AIAW Regional Championships (Stillwater, Okla.) Oklahoma State AIAW National Championships (Mount Pleasant, Mich.) Clarion State Cal State Fullerton Penn State Massachusetts USC Southwest Missouri State Indiana State Indiana State Utah Southern Illinois UCLA Michigan State</td> <td>118 110 110 105 85 12 147 146 144 142 141 138 138 138 138 138 136 136</td>	jacksonville State Miss. Univ. for Women Texas A&M Invitational Amarillo College Southwest Texas State Texas A&M Southern Mississippi AIAW Regional Championships (Stillwater, Okla.) Oklahoma State AIAW National Championships (Mount Pleasant, Mich.) Clarion State Cal State Fullerton Penn State Massachusetts USC Southwest Missouri State Indiana State Indiana State Utah Southern Illinois UCLA Michigan State	118 110 110 105 85 12 147 146 144 142 141 138 138 138 138 138 136 136
132.00 132.15 132.10 138.40 118.75 134.25	W W 1st W W Tst W 14th L L L L L L L L L L L L L L L L L L L L L L L L L L L L L L L L L L L L L L L L	jacksonville State Miss. Univ. for Women Texas A&M Invitational Amarillo College Southwest Texas State Texas A&M Southern Mississippi AlAW Regional Championships (Stillwater, Okla.) Oklahoma State AlAW Netional Championships (Mount Pleasant, Mich.) Clai State Fullerton Penn State Massachusetts USC Southwest Missouri State Arizona State Indiana State Utah Southern Illinois UCLA Michigan State	118 110 111 106 105 85 121 147 146 144 142 141 138 138 138 138 136 136 136 136
132.00 132.15 132.10 138.40 118.75 134.25	W W 1st W W Ist W Ist L L L L L L L L L L L L L L L L L L L L L L L L L L L L L L L L L L L L L L L L L L L L L L </td <td>jacksonville State Miss. Univ. for Women Texas A&M Invitational Amarillo College Southwest Texas State Texas A&M Southern Mississippi AIAW Regional Championships (Stillwater, Okla.) Oklahoma State AIAW National Championships (Mount Pleasant, Mich.) Clarion State Cal State Fullerton Penn State Massachusetts USC Southwest Missouri State Indiana State Indiana State Utah Southern Illinois UCLA Michigan State</td> <td>118 110 111 106 105 85 121 147 146 144 142 141 138 138 138 138 136 136 136 136 136</td>	jacksonville State Miss. Univ. for Women Texas A&M Invitational Amarillo College Southwest Texas State Texas A&M Southern Mississippi AIAW Regional Championships (Stillwater, Okla.) Oklahoma State AIAW National Championships (Mount Pleasant, Mich.) Clarion State Cal State Fullerton Penn State Massachusetts USC Southwest Missouri State Indiana State Indiana State Utah Southern Illinois UCLA Michigan State	118 110 111 106 105 85 121 147 146 144 142 141 138 138 138 138 136 136 136 136 136
132.00 132.15 132.10 138.40 118.75 134.25	W W 1st W W Ist U Ist L L L L L L L L L L L L L L U U U U U U U U U U W	jacksonville State Miss. Univ. for Women Texas A&M Invitational Amarillo College Southwest Texas State Texas A&M Southern Mississippi AIAW Regional Championships (Stillwater, Okla.) Oklahoma State AIAW National Championships (Mount Pleasant, Mich.) Clarion State Cal State Fullerton Penn State Massachusetts USC Southwest Missouri State Arizona State Indiana State Utah Southern Illinois UCLA Michigan State Nevada Washington	118 110 111 106 105 85 121 147 146 144 142 141 138 138 138 138 136 136 136 136 136
132.00 132.15 132.10 138.40 118.75 134.25 136.05 19778 19-9 OVE	W W 1st W W W W W 1st L L L L L L L L L L L L L L L L L L L	jacksonville State Miss. Univ. for Women Texas A&M Invitational Amarillo College Southwest Texas State Texas A&M Southern Mississippi AIAW Regional Championships (Stillwater, Okla.) Oklahoma State AIAW National Championships (Mount Pleasant, Mich.) Clarion State Cal State Fullerton Penn State Massachusetts USC Southwest Missouri State Arizona State Indiana State Utah Southern Illinois UCLA Michigan State Nevada Washington Louisville	118 110 105 85 121 147 146 146 146 144 142 141 138 138 138 136 136 133 133
132.00 132.15 132.10 138.40 118.75 134.25 136.05 136.05 19.605 19.90VE 19.90VE 19.90VE 19.90VE 19.90VE	W W 1st W W W W 1st U U 1st U U U U U U U U U U U U U U U U U U U	jacksonville State Miss. Univ. for Women Texas A&M Invitational Amarillo College Southwest Texas State Texas A&M Southern Mississippi AlAW Regional Championships (Stillwater, Okla.) Oklahoma State AlAW National Championships (Mount Pleasant, Mich.) Clarion State Cal State Fullerton Penn State Fullerton Penn State Massachusetts USC Southwest Missouri State Arizona State Indiana State Utah Southern Illinois UCLA Michigan State Nevada Washington Louisville	118 110 105 85 121 147 146 146 146 144 141 138 138 138 138 136 136 136 133 135
132.00 132.15 132.10 138.40 118.75 134.25 136.05 136.05 136.05 136.05 135.00	W W Star St W W W 1st W U 14th L L L L L L L L L L L L U U W W W W	Jacksonville State Miss. Univ. for Women Texas A&M Invitational Amarillo College Southwest Texas State Texas A&M Southern Mississippi AlAW Regional Championships (Stillwater, Okla.) Oklahoma State AlAW National Championships (Mount Pleasant, Mich.) Clarion State Cal State Fullerton Penn State Massachusetts USC Southwest Missouri State Arizona State Indiana State Utah Southern Illinois UICLA Michigan State Nevada Washington Louisville	121 147 146 146 144 138 138 138 136 136 136 133 133 133
132.00 132.15 132.10 138.40 118.75 134.25 136.05 136.05 19 978 19 990 VE LSU SCORE 135.56 135.55	W W 1st W W W W 1st U U 14th L L L L L L L L L L U U U U W W W W W W	jacksonville State Miss. Univ. for Women Texas A&M Invitational Amarillo College Southwest Texas State Texas A&M Southern Mississippi AIAW Regional Championships (Stillwater, Okla.) Oklahoma State AIAW National Championships (Mount Pleasant, Mich.) Class State Cal State Fullerton Penn State Massachusetts USC Southwest Missouri State Arizona State Indiana State Utah Southern Illinois UCLA Michigan State Nevada Washington Louisville	118 110 111 106 105 85 121 147 146 146 144 144 142 141 138 138 136 133 133 133 133 133 133 133
132.00 132.15 132.10 138.40 118.75 134.25 136.05 136.05 19-9 OVE LSU SCORE 135.55 136.45	W W 1st W W W W Tst Ist L L L L L L L L L L L L U U U W W W W W	jacksonville State Miss. Univ. for Women Texas A&M Invitational Amarillo College Southwest Texas State Texas A&M Southern Mississippi AIAW Regional Championships (Stillwater, Okla.) Oklahoma State AIAW National Championships (Mount Pleasant, Mich.) Clarion State Cal State Fullerton Penn State Massachusetts USC Southwest Missouri State Arizona State Indiana State Utah Southern Illinois UCLA Michigan State Nevada Washington Louisville	118 110 1111 106 105 85 121 147 146 146 146 144 142 138 138 138 136 136 136 136 133 133 133 133
132.00 132.15 132.10 138.40 118.75 134.25 136.05 136.05 19788 19-9 OVE LSU SCORE 135.60 135.55 136.45	W W 1st W W W W 1st U U U U U U U U U U U U U U U U U U U	jacksonville State Miss. Univ. for Women Texas A&M Invitational Amarillo College Southwest Texas State Texas A&M Southern Mississippi AlAW Regional Championships (Stillwater, Okla.) Oklahoma State AlAW National Championships (Mount Pleasant, Mich.) Clarion State Cal State Fullerton Penn State Massachusetts USC Southwest Missouri State Arizona State Indiana State Utah Southern Illinois UCLA Michigan State Nevada Washington Louisville	118 110 1111 106 105 85 121 147 146 144 142 141 138 138 136 133 133 133 133 133 133
132.00 132.15 132.10 138.40 118.75 134.25 136.05 136.05 136.05 136.05 136.55 136.55 136.55 136.55 136.55	W W Ist W Ist W Ist W Ist W Ist W Ist U L L L L L L L W W W W W W W W W W W W W W W W W W W	jacksonville State Miss. Univ. for Women Texas A&M Invitational Amarillo College Southwest Texas State Texas A&M Southern Mississippi AIAW Regional Championships (Stillwater, Okla.) Oklahoma State AIAW National Championships (Mount Pleasant, Mich.) Clarion State AIAW National Championships (Mount Pleasant, Mich.) Clarion State Massachusetts USC Southwest Missouri State Arizona State Indiana State Utah Southern Illinois UCLA Michigan State Nevada Washington Louisville -8 POSTSEASON OPPONENT OP Illinois-Chicago Auburn at Jacksonville State Texas A&M	118 110 1111 106 105 85 121 147 146 144 144 144 144 138 138 136 133 133 133 133 133 133
132.00 132.15 132.10 138.40 118.75 134.25 136.05 136.05 19788 19-9 OVE LSU SCORE 135.60 135.55 136.45	W W 1st W W W W 1st U U U U U U U U U U U U U U U U U U U	jacksonville State Miss. Univ. for Women Texas A&M Invitational Amarillo College Southwest Texas State Texas A&M Southern Mississippi AlAW Regional Championships (Stillwater, Okla.) Oklahoma State AlAW National Championships (Mount Pleasant, Mich.) Clarion State Cal State Fullerton Penn State Massachusetts USC Southwest Missouri State Arizona State Indiana State Utah Southern Illinois UCLA Michigan State Nevada Washington Louisville	118 110 1111 106 105 85 121 147 146 146 146 144 142 138 138 138 136 136 136 136 133 133 133 133

135.95			
	W	at Colorado	132.75
133.05 140.60	W 1st	at Air Force AIAW Regional Championsh	113.95
140.00	151	(Baton Rouge, La.)	lihz
	W	Texas A&M	124.50
	Ŵ	Oklahoma State	123.25
	W	Oral Roberts	112.95
137.70	9th	AIAW National Championsh (Seattle, Wash.)	
	L	Penn State	147.70
	L	Cal State Fullerton	147.55
	L	Southwest Missouri State Clarion State	145.05 142.05
	L	USC	142.05
	L	Utah	141.10
	L	Arizona State	140.875
	L	Massachusetts	138.70
	W	Louisville	136.30
	W	Michigan State	136.15
	W	Southern Illinois	135.90
	W	San Diego State	134.30
	W	Georgia	133.30
	W	New Hampshire	131.35
	vv	Kent State	129.90
1979 17-11-1 0	/ERALL, 9	9-10 POSTSEASON	
LSU SCORE	W/L		OPP. SCORE
128.60	w	Illinois-Chicago	123.75
	W	Indiana State	121.2
	W	Nebraska	117.60
142.65	W	at Auburn	137.20
136.10	W	Northern Colorado	133.85
	W	Colorado	126.55
121.40	W	Florida	118.00
131.40	T	Utah at Nebraska	133.90
132.25 135.35	W	at Nebraska Southwest Missouri State	132.25
135.35	vv 1st	AIAW Regional Championsh	
		(Baton Rouge, La.)	
	W	Oklahoma State	132.45
	W	Oral Roberts	131.00
	W	Texas A&M	120.65
	W	Southwest Texas State	119.55
131.95	11th	AIAW National Championsh	iips
		(State College, Pa.)	
	L	Cal State Fullerton	143.80
	L	Penn State Clarion	143.70 141.75
	L	Utah	141.75
	L	Southwest Missouri State	138.10
	L	Southern California	135.25
	-		134.55
	1		
	L	Oregon State Louisville	133.90
	-	Louisville	133.90 133.85
	Ĺ		
	L L L W	Louisville Pittsburgh	133.85 133.70 131.95
	L L W W	Louisville Pittsburgh Utah State	133.85 133.70 131.95 131.60
	L L W W W	Louisville Pittsburgh Utah State Nebraska Georgia UCLA	133.85 133.70 131.95 131.60 130.95
	L L W W	Louisville Pittsburgh Utah State Nebraska Georgia	133.85 133.70 131.95 131.60
1920	L L W W W W	Louïsville Pittsburgh Utah State Nebraska Georgia UCLA Eastern Kentucky	133.85 133.70 131.95 131.60 130.95 130.45
	L L W W W W W W	Louïsville Pittsburgh Utah State Nebraska Georgia UCLA Eastern Kentucky	133.85 133.70 131.95 131.60 130.95 130.45
LSU SCORE	L L W W W W	Louisville Pittsburgh Utah State Nebraska Georgia UCLA Eastern Kentucky Kent State	133.85 133.70 131.95 131.60 130.95 130.45
28-8 OVE	L L W W W W W W	Louisville Pittsburgh Utah State Nebraska Georgia UCLA Eastern Kentucky Kent State -5 POSTSEASON OPPONENT Texas Invitational	133.85 133.70 131.95 131.60 130.95 130.45 129.80
28-8 OVE	L L W W W W W W W	Louisville Pittsburgh Utah State Nebraska Georgia UCLA Eastern Kentucky Kent State -5 POSTSEASON OPPONENT Texas Invitational (Austin, Texas)	133.85 133.70 131.95 131.60 130.95 130.45 129.80 OPP. SCORE
28-8 OVE	L L W W W W W W F RALL, 18 W/L	Loufiville Pittsburgh Utah State Nebraska Georgia UCLA Eastern Kentucky Kent State -5 POSTSEASON OPPONENT Texas Invitational (Austin, Texas) Southwest Texas State	133.85 133.70 131.95 131.60 130.95 130.45 129.80 OPP. SCORE 116.55
28-8 OVE LSU SCORE 127.75	L L W W W W W W W W W W W W	Louisville Pittsburgh Utah State Nebraska Georgia UCLA Eastern Kentucky Kent State -5 POSTSEASON OPPONENT Texas Invitational (Austin, Texas) Southwest Texas State Texas	133.85 133.70 131.95 131.60 130.95 130.45 129.80 OPP. SCORE 116.55 92.45
28-8 OVE LSU SCORE 127.75	L L W W W W W W W W W W W W W W	Louisville Pittsburgh Utah State Nebraska Georgia UCLA Eastern Kentucky Kent State -5 POSTSEASON OPPONENT Texas Invitational (Austin, Texas) Southwest Texas State Texas Georgia	133.85 133.70 131.95 131.60 130.95 130.45 129.80 OPP. SCORE 116.55 92.45 132.00
28-8 OVE LSU SCORE 127.75 140.40 142.30	L L W W W W W W W W W W W W W W W	Loufsville Pittsburgh Utah State Nebraska Georgia UCLA Eastern Kentucky Kent State -5 POSTSEASON OPPONENT Texas Invitational (Austin, Texas) Southwest Texas State Texas Georgia Texas AGM	133.85 133.70 131.95 131.60 130.95 130.45 129.80 OPP. SCORE 116.55 92.45 132.00 130.00
28-8 OVE LSU SCORE 127.75 140.40 142.30 136.30	L L W W W W W W W W W W W W W W	Louisville Pittsburgh Utah State Nebraska Georgia UCLA Eastern Kentucky Kent State -5 POSTSEASON OPPONENT Texas Invitational (Austin, Texas) Southwest Texas State Texas Georgia Texas A&M at Penn State	133.85 133.70 131.95 131.60 130.95 130.45 129.80 OPP. SCORE 116.55 92.45 132.00 130.00 144.10
28-8 OVE LSU SCORE 127.75 140.40 142.30 136.30 141.35	L L W W W W W W W W W L	Loufsville Pittsburgh Utah State Nebraska Georgia UCLA Eastern Kentucky Kent State -5 POSTSEASON OPPONENT Texas Invitational (Austin, Texas) Southwest Texas State Texas Georgia Texas AGM	133.85 133.70 131.95 131.60 130.95 130.45 129.80 OPP. SCORE 116.55 92.45 132.00 130.00
28-8 OVE LSU SCORE 127.75 140.40 142.30 136.30 141.35	L L W W W W W W W W W L	Louisville Pittsburgh Utah State Nebraska Georgia UCLA Eastern Kentucky Kent State -5 POSTSEASON OPPONENT Texas Invitational (Austin, Texas) Southwest Texas State Texas AGM at Penn State Louisville	133.85 133.70 131.95 131.60 130.95 130.45 129.80 OPP. SCORE 116.55 92.45 132.00 130.00 144.10
28-8 OVE LSU SCORE 127.75 140.40 142.30 136.30 141.35	L L W W W W W W W W W L	Louisville Pittsburgh Utah State Nebraska Georgia UCLA Eastern Kentucky Kent State -5 POSTSEASON OPPONENT Texas Invitational (Austin, Texas) Southwest Texas State Texas Georgia Texas AGM at Penn State Louisville Wolf's Cup	133.85 133.70 131.95 131.60 130.95 130.45 129.80 OPP. SCORE 116.55 92.45 132.00 130.00 144.10
28-8 OVE LSU SCORE 127.75 140.40 142.30 136.30 141.35 133.95	L L W W W W W W W W L L L L	Louisville Pittsburgh Utah State Nebraska Georgia UCLA Eastern Kentucky Kent State -5 POSTSEASON OPPONENT Texas Invitational (Austin, Texas) Southwest Texas State Texas Georgia Texas A&M at Penn State Louisville Wolf's Cup (Salt Lake City, Utah) Utah Arizona State	133.85 133.70 131.95 131.60 130.95 130.45 129.80 OPP. SCORE 116.55 92.45 132.00 130.00 144.10 139.80
28-8 OVE LSU SCORE 127.75 140.40 142.30 142.30 141.35 133.95 140.50	L L W W W W W W W W U L L L W	Louisville Pittsburgh Utah State Nebraska Georgia UCLA Eastern Kentucky Kent State -5 POSTSEASON OPPONENT Texas Invitational (Austin, Texas) Southwest Texas State Texas Georgia Texas A&M at Penn State Louisville Wolf's Cup (Salt Lake City, Utah) Utah Arizona State at Colorado	133.85 133.70 131.95 130.45 129.80 OPP. SCORE 116.55 92.45 132.00 130.00 130.00 139.80 144.15 139.80
28-8 OVE LSU SCORE 127.75 140.40 142.30 136.30 141.35 133.95 140.50 140.50	L L W W W W W W W W U L L L L W W W	Louisville Pittsburgh Utah State Nebraska Georgia UCLA Eastern Kentucky Kent State -5 POSTSEASON OPPONENT Texas Invitational (Austin, Texas) Southwest Texas State Texas Georgia Texas A&M at Penn State Louisville Wolf's Cup (Salt Lake City, Utah) Utah Arizona State at Colorado	133.85 133.70 131.95 130.45 130.45 129.80 OPP. SCORE 116.55 92.45 132.00 144.10 139.80 144.55 139.75 132.00 144.55 139.75
28-8 OVE LSU SCORE 127.75 140.40 142.30 136.30 141.35 133.95 140.50 140.50 140.50 138.30	L L W W W W W W W W U L L L L W W W W W	Louisville Pittsburgh Utah State Nebraska Georgia UCLA Eastern Kentucky Kent State -5 POSTSEASON OPPONENT Texas Invitational (Austin, Texas) Southwest Texas State Texas Georgia Texas A&M at Penn State Louisville Wolf's Cup (Salt Lake City, Utah) Utah Arizona State at Colorado at Colorado State at Colorado State	133.85 133.70 131.95 131.60 130.95 130.45 129.80 OPP. SCORE 116.55 92.45 132.00 130.00 144.10 139.80 144.55 139.75 132.60 132.30
28-8 OVE LSU SCORE 127.75 140.40 142.30 136.30 141.35 133.95 140.50 140.50 140.50 142.70	L L W W W W W W W W W U L L L L W W W W	Louisville Pittsburgh Utah State Nebraska Georgia UCLA Eastern Kentucky Kent State -5 POSTSEASON OPPONENT Texas Invitational (Austin, Texas) Southwest Texas State Texas Georgia Texas A&M at Penn State Louisville Wolf's Cup (Salt Lake City, Utah) Utah Arizona State at Colorado at Colorado at Colorado State at Northern Colorado	133.85 133.70 131.95 130.45 129.80 OPP. SCORE 116.55 92.45 132.00 130.00 139.80 144.10 139.80 144.55 139.75 132.60 122.30 134.90
28-8 OVE LSU SCORE 127.75 140.40 142.30 136.30 141.35 133.95 140.50 140.50 140.50 140.50 142.70 141.20	L L W W W W W W W W W U L L L L L U W W W W	Louisville Pittsburgh Utah State Nebraska Georgia UCLA Eastern Kentucky Kent State -5 POSTSEASON OPPONENT Texas Invitational (Austin, Texas) Southwest Texas State Texas Georgia Texas AGM at Penn State Louisville Wolf's Cup (Salt Lake City, Utah) Utah Arizona State at Colorado at Colorado State Anorthern Colorado Jacksonville State	133.85 133.70 131.95 131.60 130.95 130.45 129.80 OPP. SCORE 116.55 92.45 132.00 130.00 144.10 139.80 144.55 139.75 132.60 122.30 134.90 133.55
28-8 OVE LSU SCORE 127.75 140.40 142.30 136.30 141.35 133.95 140.50 140.50 140.50 140.50 142.70 141.20	L L W W W W W W W W W W U L L L L W W W W	LouiSville Pittsburgh Utah State Nebraska Georgia UCLA Eastern Kentucky Kent State -5 POSTSEASON OPPONENT Texas Invitational (Austin, Texas) Southwest Texas State Texas Georgia Texas A&M at Penn State Louisville Wolf's Cup (Salt Lake City, Utah) Utah Arizona State at Colorado State at Olorado State at Northern Colorado Jacksonville State Nebraska AlAW Regional Championsh	133.85 133.70 131.95 131.60 130.95 130.45 129.80 OPP. SCORE 116.55 92.45 132.00 130.00 144.10 139.80 144.55 139.75 132.60 122.30 134.90 133.55
28-8 OVE LSU SCORE 127.75 140.40 142.30 136.30 141.35 133.95 140.50 140.50 140.50 140.50 142.70 141.20	L L L W W W W W W W W W U L L L L L L L	Louisville Pittsburgh Utah State Nebraska Georgia ULLA Eastern Kentucky Kent State -5 POSTSEASON OPPONENT Texas Invitational (Austin, Texas) Southwest Texas State Texas Georgia Texas A&M at Penn State Louisville Wolf's Cup (Salt Lake City, Utah) Utah Arizona State at Colorado at Colorado at Colorado at Colorado Jacksonville State Northern Colorado Jacksonville State Nebraska AIAW Regional Championsh (Baton Rouge, La.)	133.85 133.70 131.95 130.45 129.80 OPP. SCORE 116.55 92.45 129.80 130.00 130.00 130.00 139.80 144.10 139.80 144.55 139.75 132.60 122.30 134.90 124.30 133.55
28-8 OVE LSU SCORE 127.75 140.40 142.30 136.30 141.35 133.95 140.50 140.50 140.50 140.50 142.70 141.20	L L W W W W W W W W W U L L L L L U W W W W	LouiSville Pittsburgh Utah State Nebraska Georgia UCLA Eastern Kentucky Kent State -5 POSTSEASON OPPONENT Texas Invitational (Austin, Texas) Southwest Texas State Texas Georgia Texas A&M at Penn State Louisville Wolf's Cup (Salt Lake City, Utah) Utah Arizona State at Colorado State at Olorado State at Northern Colorado Jacksonville State Nebraska AlAW Regional Championsh	133.85 133.70 131.95 131.60 130.95 130.45 129.80 OPP. SCORE 116.55 92.45 132.00 144.10 139.80 144.15 139.75 132.60 122.30 134.90 133.55 139.75 132.60 122.30
28-8 OVE LSU SCORE 127.75 140.40 142.30 136.30 141.35 133.95 140.50 140.50 138.30 142.70 141.20	L L W W W W W W W W U C L L L L L L L L L L L L L L L L W W W W W W W W W W W W W W W W W W W W	Louisville Pittsburgh Utah State Nebraska Georgia UCLA Eastern Kentucky Kent State -S POSTSEASON OPPONENT Texas Invitational (Austin, Texas) Southwest Texas State Texas Georgia Texas AGM at Penn State Louisville Wolf's Cup (Salt Lake City, Utah) Utah Arizona State at Colorado State at Colorado State at Colorado State at Northern Colorado Jacksonville State Nebraska AIAW Regional Championsh (Baton Rouge, La.) Oklahoma State	133.85 133.70 131.95 130.45 129.80 OPP. SCORE 116.55 92.45 129.80 130.00 130.00 130.00 139.80 144.10 139.80 144.55 139.75 132.60 122.30 134.90 124.30 133.55
28-8 OVE LSU SCORE 127.75 140.40 142.30 136.30 141.35 133.95 140.50 140.50 138.30 142.70 141.20 147.65	L L W W W W W W W W U L L L L L U W W W W	Louisville Pittsburgh Utah State Nebraska Georgia UCLA Eastern Kentucky Kent State -5 POSTSEASON OPPONENT Texas Invitational (Austin, Texas) Southwest Texas State Texas Georgia Texas A&M at Penn State Louisville Wolf's Cup (Salt Lake City, Utah) Utah Arizona State at Colorado at Colorado at Colorado State Akase Negoinal Championsf (Baton Rouge, La.) Oklahoma State Oral Roberts	133.85 133.70 131.95 131.60 130.95 130.45 129.80 OPP. SCORE 116.55 92.45 132.00 130.00 130.00 130.00 139.80 144.15 139.75 132.60 122.30 132.60 122.30 132.60 140.05 133.55 140.10 136.90
28-8 OVE LSU SCORE 127.75 140.40 142.30 136.30 141.35 133.95 140.50 140.50 138.30 142.70 141.20 147.65	L L L W W W W W W W W W U L L L L L L L	Loui-Eville Pittsburgh Utah State Nebraska Georgia UCLA Eastern Kentucky Kent State -5 POSTSEASON OPPONENT Texas Invitational (Austin, Texas) Southwest Texas State Texas Georgia Texas A&M at Penn State Louisville Wolf's Cup (Salt Lake City, Utah) Utah Arizona State at Colorado at Colorado at Colorado at Colorado State Nebraska AIAW Regional Championsh (Baton Rouge, La.) Oklahoma State Oral Roberts Texas A&M	133.85 133.70 131.95 131.60 130.95 130.45 129.80 OPP. SCORE 116.55 92.45 132.00 144.10 139.80 144.55 139.75 132.60 122.30 134.90 132.49 133.55 195
28-8 OVE LSU SCORE 127.75 140.40 142.30 136.30 141.35 133.95 140.50 138.30 140.50 138.30 142.70 141.20 147.65	L L W W W W W W W W W W W W W W W W W W	Louisville Pittsburgh Utah State Nebraska Georgia UCLA Eastern Kentucky Kent State -5 POSTSEASON OPPONENT Texas Invitational (Austin, Texas) Southwest Texas State Texas Georgia Texas A&M at Penn State Louisville Wolf's Cup (Salt Lake City, Utah) Utah Arizona State at Colorado state at Colorado state ALW Regional Championsh (Baton Rouge, La.)	133.85 133.70 131.95 131.60 130.45 129.80 OPP. SCORE 116.55 92.45 132.00 144.10 139.80 144.55 139.75 132.60 122.30 134.90 134.90 134.90 134.90 134.90 134.90 134.90 134.90 134.90 134.90 134.90 134.90 134.90 132.90 132.90 132.90 132.90 132.90 132.90 132.90
28-8 OVE LSU SCORE 127.75 140.40 142.30 136.30 141.35 133.95 140.50 138.30 140.50 138.30 142.70 141.20 147.65	L L L W W W W W W W C L L L L U W W W U U U U U U U U U U U U	Louisville Pittsburgh Utah State Nebraska Georgia UCLA Eastern Kentucky Kent State -5 POSTSEASON OPPONENT Texas Invitational (Austin, Texas) Southwest Texas State Texas Georgia Texas AGM at Penn State Louisville Wolf's Cup (Salt Lake City, Utah) Utah Arizona State at Colorado State at Colorado State at Northern Colorado Jacksonville State Nebraska AIAW Regional Championsh (Baton Rouge, La.) Oklahoma State Oral Roberts Texas AIAW National Championsh (Baton Rouge, La.) Penn State	133.85 133.70 131.95 131.60 130.95 130.45 129.80 OPP. SCORE 116.55 92.45 132.00 130.00 144.10 139.80 144.55 139.75 132.60 134.90 133.55 133.55 133.55 136.90 136.90 121.40
28-8 OVE LSU SCORE 127.75 140.40 142.30 136.30 141.35 133.95 140.50 140.50 138.30 142.70 141.20 147.65	L L W W W W W W W W W W W U L L L L U W W W W	Louisville Pittsburgh Utah State Nebraska Georgia UCLA Eastern Kentucky Kent State -5 POSTSEASON OPPONENT Texas Invitational (Austin, Texas) Southwest Texas State Texas Georgia Texas A&M at Penn State Louisville Wolf's Cup (Salt Lake City, Utah) Utah Arizona State at Colorado at Colorado at Colorado at Colorado at Colorado State Northern Colorado Jacksonville State Nebraska AIAW Regional Championsh (Baton Rouge, La.) Penn State Utah	133.85 133.70 131.95 130.45 129.80 OPP. SCORE 116.55 92.45 132.00 130.00 139.00 144.10 139.80 144.55 132.60 122.30 134.90 132.55 133.55 133.55 133.55 133.55 133.55 133.55 133.55 133.55 133.55 133.55 133.55 133.55 133.55 133.55 133.55 133.55 133.55 133.55 133.55 133.55 133.55 133.55 133.55 133.55 133.55 133.55 133.55 134.15 134.55 134.55 144.15
28-8 OVE LSU SCORE 127.75 140.40 142.30 136.30 141.35 133.95 140.50 140.50 138.30 142.70 141.20 147.65	L L U W W W W W W W W W W U L L U W W W W W U L L U W W W U L L L L L L L L L L L L L	Louisville Pittsburgh Utah State Nebraska Georgia UCLA Eastern Kentucky Kent State Southwest Texas Southwest Texas Southwest Texas Georgia Texas A&M at Penn State Louisville Wolf's Cup (Salt Lake City, Utah) Utah Arizona State at Colorado Jacksonville State Nebraska AlAW Regional Championsh (Baton Rouge, La.) Penn State Fexas AIAW National Championsh (Baton Rouge, La.) Penn State Utah Cal State Fullerton	133.85 133.70 131.95 131.60 130.95 130.45 129.80 OPP. SCORE 116.55 92.45 132.00 144.10 139.80 144.10 139.80 144.05 132.50 134.90 132.90 122.30 134.90 122.30 134.90 122.30 134.90 122.30 134.90 122.30 134.90 122.30 134.90 122.30 134.90 122.30 134.90 122.30 134.90 122.30 134.90 122.30 134.90 122.30 134.90 122.90 121.40 125.50 121.40 125.50 144.15 143.55 144.15 143.55
28-8 OVE LSU SCORE 127.75 140.40 142.30 136.30 141.35 133.95 140.50 138.30 140.50 138.30 142.70 141.20 147.65	L L L W W W W W W W C L C L L L L L L L	Louisville Pittsburgh Utah State Nebraska Georgia UCLA Eastern Kentucky Kent State -5 POSTSEASON OPPONENT Texas Invitational (Austin, Texas) Southwest Texas State Texas Georgia Texas A&M at Penn State Louisville Wolf's Cup (Salt Lake City, Utah) Utah Arizona State at Colorado at Colorado at Colorado at Colorado at Colorado State Nebraska AlAW Regional Championsh (Baton Rouge, La.) Oklahoma State Oral Roberts Texas AlAW National Championsh (Baton Rouge, La.) Oklahoma State Ural Roberts Texas AlAW National Championsh (Baton Rouge, La.) Penn State Utah Cal State Fullerton Oregon State	133.85 133.70 131.95 131.60 130.95 130.45 129.80 OPP. SCORE 116.55 92.45 132.00 130.00 130.00 130.00 130.00 134.90 134.90 123.90 144.15 133.55 133.55 132.50 133.55 134.90 136.90 132.90 121.40 136.90 132.90 121.40 136.90 132.90 121.40
28-8 OVE LSU SCORE 127.75 140.40 142.30 136.30 141.35 133.95 140.50 140.50 138.30 142.70 141.20 147.65	L L L W W W W W W W W W W W W W	Loui-Fville Pittsburgh Utah State Nebraska Georgia UCLA Eastern Kentucky Kent State -5 POSTSEASON OPPONENT Texas Invitational (Austin, Texas) Southwest Texas State Texas Georgia Texas AGM at Penn State Louisville Wolf's Cup (Salt Lake City, Utah) Utah Arizona State at Colorado at Colorado at Colorado at Colorado at Colorado at Colorado State Northern Colorado Jacksonville State Nebraska AIAW Regional Championsh (Baton Rouge, La.) Penn State Utah Cal State Fullerton Oregon State Utah	133.85 133.70 131.95 131.60 130.45 130.45 130.45 130.45 130.45 130.45 132.00 144.10 139.80 144.55 132.00 144.10 139.80 144.55 132.60 134.90 133.55 132.60 133.55 132.60 133.55 132.60 133.55 132.60 132.90 122.10 134.05 132.55 144.15 143.55 143.65 143.55 143.55 143.55 143.55 143.55 143.55 143.55 143.55 143.55 143.55 143.55 143.55 143.55 143.55 143.55 143.55 143.55 143.55 143.55 143.55 143.55 143.55 143.55 143.55 143.55 143.55 143.55 143.55 143.55 143.55 143.55 143.55 143.55 143.55 143.55 143.55 143.55 143.55 143.55 143.55 143.55 143.55 143.55 143.55 143.55 143.55 143.55 143.55 143.55 143.55 143.55 143.55 143.55 143.55 143.55 143.55 143.55 143.55 143.55 143.55 143.55 143.55 143.55 143.55 143.55 143.55 143.55 143.55 143.55 143.55 143.55 143.55 143.55 143.55 143.55 143.55 143.55 143.55 143.55 143.55 143.55 143.55 143.55 143.55 143.55 143.55 143.55 143.55 143.55 143.55 143.55 143.55 143.55 143.55 143.55 143.55 143.55 143.55 143.55 143.55 143.55 143.55 143.55 143.55 143.55 143.55 143.55 143.55 143.55 143.55 143.55 143.55 143.55 143.55 143.55 143.55 143.55 143.55 143.55 143.55 143.55 143.55 143.55 143.55 143.55 143.55 143.55 143.55 143.55 143.55 143.55 143.55 143.55 143.55 143.55 143.55 143.55 143.55 143.55 143.55 143.55 143.55 143.55 143.55 143.55 143.55 143.55 143.55 143.55 143.55 143.55 143.55 143.55 143.55 143.55 143.55 143.55 143.55 143.55 143.55 143.55 143.55 143.55 143.55 143.55 143.55 143.55 143.55 143.55 143.55 143.55 143.55 143.55 143.55 143.55 143.55 143.55 143.55 143.55 143.55 143.55 143.55 143.55 143.55 143.55 143.55 143.55 143.55 143.55 143.55 143.55 143.55 143.55 143.55 143.55 143.55 143.55 143.55 143.55 143.55 143.55 143.55 143.55 143.55 143.55 143.55 143.55 143.55 143.55 143.55 143.55 143.55 143.55 143.55 143.55 143.55 143.55 143.55 143.55 143.55 143.55 143.55 143.55 143.55 143.55 143.55 143.55 143.55 143.55 143.55 143.55 143.55 143.55 143.55 143.55 143.55 143.55 143.55 143.55 143.55 143.55 143.55 143.55 143.55 143.55 143.55 143.55 143.55 143.55 143.55 143.55 143.55 143.55 145.55 145.55 145.55 145.55 14
28-8 OVE LSU SCORE 127.75 140.40 142.30 136.30 141.35 133.95 140.50 138.30 140.50 138.30 142.70 141.20 147.65	L L U W W W W W W W U U U U U U U U U U	Louisville Pittsburgh Utah State Nebraska Georgia UCLA Eastern Kentucky Kent State -5 POSTSEASON OPPONENT Texas Invitational (Austin, Texas) Southwest Texas State Texas Georgia Texas AGM Texas AGM at Penn State Louisville Wolf's Cup (Salt Lake City, Utah) Utah Arizona State at Colorado State at Colorado State at Colorado State Nebraska AIAW Regional Championsh (Baton Rouge, La.) Penn State Utah Cals State Fullerton Oregon State Utah Cals State Fullerton Oregon State Utah Cal State Fullerton Oregon State UCLA Brigham Young	133.85 133.70 131.95 131.60 130.95 130.45 129.80 0PP. SCORE 116.55 92.45 132.00 144.10 144.10 139.80 144.55 139.75 132.00 144.00 122.30 134.90 132.90 134.90 132.90 132.90 132.90 132.90 132.90 132.90 132.90 132.90 132.90 132.90 132.90 132.90 122.45 133.55
28-8 OVE LSU SCORE 127.75 140.40 142.30 136.30 141.35 133.95 140.50 138.30 140.50 138.30 142.70 141.20 147.65	L L W W W W W W W W W W U L L L L L L L	LouiSville Pittsburgh Utah State Nebraska Georgia UCLA Eastern Kentucky Kent State -5 POSTSEASON OPPONENT Texas Invitational (Austin, Texas) Southwest Texas State Texas Georgia Texas A&M at Penn State Louisville Wolf's Cup (Salt Lake City, Utah) Utah Arizona State at Colorado at Northern Colorado Jacksonville State Nebraska AIAW Regional Championsh (Baton Rouge, La.) Oklahoma State Utah Cal State Fulleton Oregon State UCLA Brigham Young Louisville	133.85 133.70 131.95 131.60 130.95 130.45 129.80 OPP. SCORE 116.55 92.45 132.00 130.00 130.00 130.00 130.00 132.00 144.10 139.80 144.55 132.50 140.10 136.90 132.90 121.40 136.90 132.90 121.40 136.90 132.90 121.40 136.90 132.90 121.40 136.90 132.90 121.40 136.90 132.90 121.40 136.90 132.90 121.40 136.90 132.90 121.40 136.90 132.90 121.40 136.90 137.40 138.85 138.85 138.85 137.50
28-8 OVE	L L L W W W W W W W W W W W W W	Loui-Fville Pittsburgh Utah State Nebraska Georgia UCLA Eastern Kentucky Kent State -5 POSTSEASON OPPONENT Texas Invitational (Austin, Texas) Southwest Texas State Texas Georgia Texas A&M at Penn State Louisville Wolf's Cup (Salt Lake City, Utah) Utah Arizona State at Colorado at Colorado State at Colorado State Nebraska AIAW Regional Championsh (Baton Rouge, La.) Penn State Utah Texas A&M Texas AIAW National Championsh (Baton Rouge, La.) Penn State Utah Cal State Fullerton Oregon State Utah Cal State Fullerton Oregon State UCLA	133.85 133.70 131.95 131.60 130.45 129.80 0PP. SCORE 116.55 92.45 132.00 144.10 139.80 144.55 139.75 132.60 122.30 134.90 134.90 134.90 134.90 134.90 122.30 134.90 122.30 134.90 122.30 134.90 122.30 134.90 122.30 134.90 122.30 134.90 122.30 134.90 122.30 134.90 122.90 122.90 123.90 124.05 123.95 123.95 123.95 123.95 123.95 123.95 123.95 123.95 123.95 123.95 123.95 123.95 123.95 123.95 123.95 123.95 123.95 123.95 123.95 123.95 123.95 123.95 123.95 123.95 123.95 123.95 123.95 123.95 123.95 123.95 123.95 123.95 123.95 123.95 123.95 123.95 123.95 123.95 123.95 123.95 123.95 123.95 123.95 123.95 123.95 123.95 123.95 123.95 123.95 123.95 123.95 123.95 123.95 123.95 123.95 123.95 123.95 123.95 123.95 123.95 123.95 123.95 123.95 123.95 123.95 123.95 123.95 123.95 123.95 123.95 123.95 123.95 123.95 123.95 123.95 123.95 123.95 123.95 123.95 123.95 123.95 123.95 123.95 123.95 123.95 123.95 123.95 123.95 123.95 123.95 123.95 123.95 123.95 123.95 123.95 123.95 123.95 123.95 123.95 123.95 123.95 123.95 123.95 123.95 123.95 123.95 123.95 123.95 123.95 123.95 123.95 123.95 123.95 123.95 123.95 123.95 123.95 123.95 123.95 123.95 123.95 123.95 123.95 123.95 123.95 123.95 123.95 123.95 123.95 123.95 123.95 123.95 123.95 123.95 123.95 123.95 123.95 123.95 123.95 123.95 123.95 123.95 123.95 123.95 123.95 123.95 123.95 123.95 123.95 123.95 123.95 123.95 123.95 123.95 123.95 123.95 123.95 123.95 123.95 123.95 123.95 123.95 123.95 123.95 123.95 123.95 123.95 123.95 123.95 123.95 123.95 123.95 123.95 123.95 123.95 123.95 123.95 123.95 123.95 123.95 123.95 123.95 123.95 123.95 123.95 123.95 123.95 123.95 123.95 123.95 123.95 123.95 123.95 123.95 123.95 123.95 123.95 123.95 123.95 123.95 123.95 123.95 123.95 123.95 123.95 123.95 123.95 123.95 123.95 123.95 123.95 123.95 123.95 123.95 123.95 123.95 123.95 123.95 123.95 123.95 123.95 123.95 123.95 123.95 123.95 123.95 123.95 123.95 123.95 123.95 123.95 123.95 123.95 123.95 123.95 123.95 123.95 123.95 123.95 123.95 123.95 123.95 123.95 123.95 123.95 123.95 123.95 123.95 123.95 123.95 123.95
28-8 OVE LSU SCORE 127.75 140.40 142.30 136.30 141.35 133.95 140.50 138.30 140.50 138.30 142.70 141.20 147.65	L L W W W W W W W W W W U L L L L L L L	LouiSville Pittsburgh Utah State Nebraska Georgia UCLA Eastern Kentucky Kent State -5 POSTSEASON OPPONENT Texas Invitational (Austin, Texas) Southwest Texas State Texas Georgia Texas AGM at Penn State Louisville Wolf's Cup (Salt Lake City, Utah) Utah Arizona State at Colorado State Cral Roberts Texas AIAW Regional Championsh (Baton Rouge, La.) Oklahoma State Oral Roberts Texas AIAW National Championsh (Baton Rouge, La.) Penn State Utah Cal State Fullerton Oregon State UCLA Brigham Young Louisville State	133.85 133.70 131.95 131.60 130.95 130.45 129.80 0PP. SCORE 116.55 92.45 132.00 144.10 144.10 139.80 144.55 139.75 132.260 122.30 134.90 122.30 133.55 140.05 133.55 140.15 136.90 136.90 122.46 133.55 140.15 136.90 136.90 122.46 136.90 136.90 122.46 136.90 136.90 121.40 136.90 122.40 136.90 136.95 144.55 144.55 144.55 144.55 144.55 144.55 146.50 144.55 144.55 144.55 144.55 144.55 144.55 144.55 144.55 144.55 144.55 144.55 144.55 144.55 144.55 144.55 145.50 144.55 144.55 144.55 144.55 144.55 144.55 144.55 144.55 144.55 144.55 144.55 144.55 144.55 144.55 144.55 144.55 144.55 145.50 144.55 144.55 144.55 144.55 145.50 144.55 144.55 145.50 144.55 144.55 145.50 144.55 145.50 144.55 144.55 145.50 144.55 145.50 144.55 145.50 144.55 145.50 144.55 145.50 144.55 145.50 144.55 145.50 144.55 145.50 144.55 145.50 144.55 145.50 144.55 145.50 144.55 145.50 144.55 145.50 144.55 145.50 144.55 145.50 144.55 145.50 144.55 145.50 144.55 145.50 144.55 145.50 144.55 145.50 144.55 145.50 144.55 145.50 144.55 145.50 144.55 145.50 145.50 144.55 145.50 144.55 145.50 145.50 145.50 145.50 145.50 145.50 145.50 145.50 145.50 145.50 145.50 145.50 145.50 145.50 145.50 145.50 145.50 145.50 145.50 145.50 145.50 145.50 145.50 145.50 145.50 145.50 145.50 145.50 145.50 145.50 145.50 145.50 145.50 145.50 145.50 145.50 145.50 145.50 145.50 145.50 145.50 145.50 145.50 145.50 145.50 145.50 145.50 145.50 145.50 145.50 145.50 145.50 145.50 145.50 145.50 145.50 145.50 145.50 145.50 145.50 145.50 145.50 145.50 145.50 145.50 145.50 145.50 145.50 145.50 145.50 145.50 145.50 145.50 145.50 145.50 145.50 145.50 145.50 145.50 145.50 145.50 145.50 145.50 145.50 145.50 145.50 145.50 145.50 145.50 145.50 145.50 145.50 145.50 145.50 145.50 145.50 145.50 145.50 145.50 145.50 145.50 145.50 145.50 145.50 145.50 145.50 145.50 145.50 145.50 145.50 145.50 145.50 145.50 145.50 145.50 145.50 145.50 145.50 145.50 145.50 145.50 145.50 145.50 145.50 145.50 145.50 145.50 145.50 145.50 145.50 145.50 145.50 145.50 145.50 145.50 145.50 145.50 145.50 145.50 145.50 145.50 145.50 145.5
28-8 OVE LSU SCORE 127.75 140.40 142.30 136.30 141.35 133.95 140.50 140.50 138.30 142.70 141.20 147.65	L L U W W W W W W W W W U L L L U W W W W W W W W W W W W W	Loui-Fville Pittsburgh Utah State Nebraska Georgia UCLA Eastern Kentucky Kent State -5 POSTSEASON OPPONENT Texas Invitational (Austin, Texas) Southwest Texas State Texas Georgia Texas A&M at Penn State Louisville Wolf's Cup (Salt Lake City, Utah) Utah Arizona State at Colorado at Colorado at Colorado at Colorado State Nebraska AIAW Regional Championsh (Baton Rouge, La.) Penn State Utah Texas A&M Texas AIAW National Championsh (Baton Rouge, La.) Penn State Utah Cal State Fullerton Oregon State Utah Cal State Fullerton Oregon State UCLA	133.85 133.70 131.95 130.45 130.45 129.80 0PP. SCORE 116.55 92.45 132.00 144.10 139.80 144.55 132.00 122.30 134.97 132.60 132.55 132.00 133.55 135.55 138.85 137.40
28-8 OVE LSU SCORE 127.75 140.40 142.30 136.30 141.35 133.95 140.50 138.30 140.50 138.30 142.70 141.20 147.65	L L U W W W W W W W W W W W U L L L W W W W W W W W W W W W W	Louisville Pittsburgh Utah State Nebraska Georgia UCLA Eastern Kentucky Kent State -5 POSTSEASON OPPONENT Texas Invitational (Austin, Texas) Southwest Texas State Texas Georgia Texas A&M at Penn State Louisville Wolf's Cup (Salt Lake City, Utah) Utah Arizona State at Colorado at Colorado at Colorado at Colorado at Colorado at Colorado at Colorado State Nebraska AIAW Regional Championsh (Baton Rouge, La.) Penn State Utah Cal State Fulletron Oregon State UCLA Brigham Young Louisville	133.85 133.70 131.95 131.60 130.95 130.45 129.80 0PP. SCORE 116.55 92.45 132.00 144.10 144.10 139.80 144.55 139.75 132.260 122.30 134.90 122.30 133.55 140.05 133.55 140.15 136.90 136.90 122.46 133.55 140.15 136.90 136.90 122.46 136.90 136.90 122.46 136.90 136.90 121.40 136.90 122.40 136.90 136.95 144.55 144.55 144.55 144.55 144.55 144.55 146.50 144.55 144.55 144.55 144.55 144.55 144.55 144.55 144.55 144.55 144.55 144.55 144.55 144.55 144.55 144.55 145.50 144.55 144.55 144.55 144.55 144.55 144.55 144.55 144.55 144.55 144.55 144.55 144.55 144.55 144.55 144.55 144.55 144.55 145.50 144.55 144.55 144.55 144.55 145.50 144.55 144.55 145.50 144.55 144.55 145.50 144.55 145.50 144.55 144.55 145.50 144.55 145.50 144.55 145.50 144.55 145.50 144.55 145.50 144.55 145.50 144.55 145.50 144.55 145.50 144.55 145.50 144.55 145.50 144.55 145.50 144.55 145.50 144.55 145.50 144.55 145.50 144.55 145.50 144.55 145.50 144.55 145.50 144.55 145.50 144.55 145.50 144.55 145.50 144.55 145.50 144.55 145.50 144.55 145.50 144.55 145.50 145.50 144.55 145.50 144.55 145.50 145.50 145.50 145.50 145.50 145.50 145.50 145.50 145.50 145.50 145.50 145.50 145.50 145.50 145.50 145.50 145.50 145.50 145.50 145.50 145.50 145.50 145.50 145.50 145.50 145.50 145.50 145.50 145.50 145.50 145.50 145.50 145.50 145.50 145.50 145.50 145.50 145.50 145.50 145.50 145.50 145.50 145.50 145.50 145.50 145.50 145.50 145.50 145.50 145.50 145.50 145.50 145.50 145.50 145.50 145.50 145.50 145.50 145.50 145.50 145.50 145.50 145.50 145.50 145.50 145.50 145.50 145.50 145.50 145.50 145.50 145.50 145.50 145.50 145.50 145.50 145.50 145.50 145.50 145.50 145.50 145.50 145.50 145.50 145.50 145.50 145.50 145.50 145.50 145.50 145.50 145.50 145.50 145.50 145.50 145.50 145.50 145.50 145.50 145.50 145.50 145.50 145.50 145.50 145.50 145.50 145.50 145.50 145.50 145.50 145.50 145.50 145.50 145.50 145.50 145.50 145.50 145.50 145.50 145.50 145.50 145.50 145.50 145.50 145.50 145.50 145.50 145.50 145.50 145.50 145.50 145.50 145.50 145.50 145.50 145.50 145.50 145.50 145.50 145.50 145.50 145.50 145.5
28-8 OVE LSU SCORE 127.75 140.40 142.30 136.30 141.35 133.95 140.50 138.30 140.50 138.30 142.70 141.20 147.65	L L L W W W W W W W W W W W W U L L W W W W W W W W W W W W W	Louisville Pittsburgh Utah State Nebraska Georgia UCLA Eastern Kentucky Kent State -5 POSTSEASON OPPONENT Texas Invitational (Austin, Texas) Southwest Texas State Texas Georgia Texas A&M at Penn State Louisville Wolf's Cup (Salt Lake City, Utah) Utah Arizona State at Colorado at Colorado Jacksonville State Nebraska AIAW Regional Championsh (Baton Rouge, La.) Oklahoma State Oral Roberts Texas A&M Texas AIAW National Championsh (Baton Rouge, La.) Penn State Utah Cal State Fullerton Oregon State UCLA Brigham Young Louisville State Southern Illinois	133.85 133.70 131.95 131.60 130.45 129.80 0PP. SCORE 116.55 92.45 132.00 144.10 139.80 144.10 139.80 144.10 139.80 144.05 132.50 134.90 133.55 132.60 122.30 134.90 134.90 122.30 134.90 122.30 134.90 122.30 134.90 122.30 134.90 122.30 134.90 122.30 134.90 122.95 132.55 132.65 137.50 137.50 137.50 137.50 137.50 137.50 135.15 132.85 132.65
28-8 OVE LSU SCORE 127.75 140.40 142.30 136.30 141.35 133.95 140.50 138.30 140.50 138.30 142.70 141.20 147.65	L L U W W W W W W W W W U L L L L L L L L L L L L L	Louisville Pittsburgh Utah State Nebraska Georgia UCLA Eastern Kentucky Kent State -5 POSTSEASON OPPONENT Texas Invitational (Austin, Texas) Southwest Texas State Texas Georgia Texas A&M at Penn State Louisville Wolf's Cup (Salt Lake City, Utah) Utah Arizona State at Colorado at Colorado at Colorado at Colorado at Colorado State Nebraska AlAW Negional Championsh (Baton Rouge, La.) Oklahoma State Oral Roberts Texas AlAW National Championsh (Baton Rouge, La.) Oklahoma State Utah Cal State Fullerton Oregon State UCLA Brigham Young Louisville Southern Illinois Florida Utah State	133.85 133.70 131.95 131.60 130.95 130.45 129.80 0PP. SCORE 116.55 92.45 132.00 130.00 144.10 139.80 144.55 139.75 132.60 134.90 133.55 133.55 133.55 135.50 136.90 133.55 140.10 136.90 121.40 136.90 122.90 121.40 136.90 122.90 121.40 136.90 122.90 121.40 136.90 123.55 140.15 143.65 140.15 143.65 143.55 140.15 143.65 143.55 143.55 143.55 143.55 143.55 143.55 143.55 143.55 143.55 143.55 143.55 143.55 143.55 143.55 143.55 143.55 143.55 143.55 143.55 143.55 143.55 143.55 143.55 143.55 143.55 143.55 143.55 143.55 143.55 143.55 143.55 143.55 143.55 143.55 143.55 143.55 143.55 143.55 143.55 143.55 143.55 143.55 143.55 143.55 143.55 143.55 143.55 143.55 143.55 143.55 143.55 143.55 143.55 143.55 143.55 143.55 143.55 143.55 143.55 143.55 143.55 143.55 143.55 143.55 143.55 143.55 143.55 143.55 143.55 143.55 143.55 143.55 143.55 143.55 143.55 143.55 143.55 143.55 143.55 143.55 143.55 143.55 143.55 143.55 143.55 143.55 143.55 143.55 143.55 143.55 143.55 143.55 143.55 143.55 143.55 143.55 143.55 143.55 143.55 143.55 143.55 143.55 143.55 143.55 143.55 143.55 143.55 143.55 143.55 143.55 143.55 143.55 143.55 143.55 143.55 143.55 143.55 143.55 143.55 143.55 143.55 143.55 143.55 143.55 143.55 143.55 143.55 143.55 143.55 143.55 143.55 143.55 143.55 143.55 143.55 143.55 143.55 143.55 143.55 143.55 143.55 143.55 143.55 143.55 143.55 143.55 143.55 143.55 143.55 143.55 143.55 143.55 143.55 143.55 143.55 143.55 143.55 143.55 143.55 143.55 143.55 143.55 143.55 143.55 143.55 143.55 143.55 143.55 143.55 143.55 143.55 143.55 143.55 143.55 143.55 143.55 143.55 143.55 143.55 143.55 143.55 143.55 143.55 143.55 143.55 143.55 143.55 143.55 143.55 143.55 143.55 143.55 143.55 143.55 143.55 143.55 143.55 143.55 143.55 143.55 143.55 143.55 143.55 143.55 143.55 143.55 143.55 143.55 143.55 143.55 143.55 143.55 143.55 143.55 143.55 143.55 143.55 143.55 143.55 143.55 143.55 143.55 143.55 143.55 143.55 143.55 143.55 143.55 143.55 143.55 143.55 143.55 143.55 143.55 143.55 145.55 145.55 145.55 145.55 145.55 145.55 145.55 145.55 145.55 145.55 145.55 145.55




Jeanie Beadle

4004			
1981	DALI 7-11	POSTSEASON	
LSU SCORE	W/L		P.SCORE
136.35		Sun Bowl Classic	PISCORE
150.55		(El Paso, Texas)	
	W	Denver	126.70
	W	UTEP	119.05
143.20		Cat Classic	
		(Columbia, Mo.)	
	L	Penn State	144.30
	W	Missouri	140.15
	W	Pittsburgh	139.55
	W	Brigham Young	136.70
	W	Montana State	117.25
142.90	L	at Florida	147.15
142.67	W	Utah State	138.61
141.10	1st	SEC Championships	
		(Baton Rouge, La.)	
	W	Florida	139.90
	W	Georgia	135.05
	W	Alabama	134.15
	W	Auburn	125.45
141.65	W	Kentucky Shanico Invitational	125.25
141.65		(Corvallis, Ore.)	
	L	Oregon State	145.90
	L	UCLA	143.30
	W	Washington	142.25
	W	Brigham Young	137.35
	Ŵ	Nebraska	135.50
	Ŵ	Portland State	121.20
	Ŵ	Oregon	86.95
143.05	L	Penn State	144.70
143.30	W	Texas	131.40
144.15	2nd	AIAW Regional Championships	
		(Austin, Texas)	
	L	Oklahoma State	144.50
	W	Oral Roberts	140.00
	W	Texas	131.05
135.45	11th	AIAW National Championships	
		(Salt Lake City, Utah)	
	L	Utah	145.65
	L	UCLA	144.10
	L	Cal State Fullerton	141.95
	L	Penn State	141.80
	L	Arizona State	141.60
	L	Florida	141.35
	L	Oregon State	141.15
	L	Oklahoma State	138.45
	L	USC	137.00
	L	BYU	136.00
	W	Pittsburgh Louisville	135.40 134.00
	W	Utah State	134.00
	W	Ohio State	132.75
	W	Missouri	132.30
	••		.50.00



Sandra Smith



Lisa Benn


1982

LSU SCORE	W/L	OPPONENT OP	P. SCORE
141.35	W	Oral Roberts	131.90
145.35	W	Alabama	140.75
142.70	W	Missouri	138.80
142.05		Cat Classic	
		(Columbia, Mo.)	
	L	Penn State	143.25
	W	Missouri	139.65
	W	Pittsburgh	136.60
	W	Arizona	136.10
	W	Brigham Young	135.15
141.70	W	Florida	138.80
141.30	L	at Penn State	143.70
139.95	L	at Louisville	142.60
144.15	3rd	SEC Championships	
		(Tuscaloosa, Ala.)	
	L	Florida	145.60
	L	Alabama	144.55
	W	Georgia	142.05
	W	Kentucky	135.00
	W	Auburn	134.95
144.50	W	Georgia	140.10
142.05	Зrd	NCAA Regional Championships	
		(Gainesville, Fla.)	
	L	Florida	145.45
	L	Alabama	142.80
	W	North Carolina	137.40

LSU SCORE	W/L	OPPONENT OP	P. SCORE
177.20	w	at Georgia	174.00
175.25	L	at Alabama	180.25
	W	Minnesota	174.70
	W	Auburn	167.10
183.75	W	Texas Woman's	160.30
176.65	L	at Florida	182.90
176.55		Cat Classic	
		(Columbia, Mo.)	
	L	Penn State	178.70
	L	Missouri	178.35
	W	Arizona	173.60
	W	Pittsburgh	172.65
	W	Kentucky	169.55
176.70	3rd	SEC Championships	
		(Gainesville, Fla.)	
	L	Florida	181.95
	L	Alabama	181.75
	W	Georgia	175.10
	W	Kentucky	170.50
174.75	W	Centenary	169.60
183.20	W	Penn State	178.75
182.65	3rd	NCAA Regional Championships	
		(Gainesville, Fla.)	
	L	Alabama	184.75
	L	Florida	184.65
	W	Georgia	179.25
	W	Oklahoma	178.80
	W	Oklahoma State	174.95
177.80	t6th	NCAA Championships	
		(Salt Lake City, Utah)	
	L	Utah	184.65
	L	Arizona State	183.30
	L	Cal State Fullerton	179.25
	L	Alabama	179.05
	L	Florida	177.85
	Т	UCLA	177.80
	W	Ohio State	176.65
	W	Oregon State	173.55
	W	Nebraska	165.55

1984 8-10 OVERALL DATE LSU SCORE W/L OPPONENT OPP. SCORE 1/6 1/20 175.80 New Mexico 172.30 W at Arizona State Oklahoma State 186.90 173.30 176.90 w 2/1 169 95 at Centenary Illinois 173 50 171.50 2/3 172 80 Cat Classic (Columbia, Mo.) 178.75 L Penn State Arizona Missouri L 178.60 178.20 Brigham Young Memphis State w 172 65 169.35 w 175.00 2/8 W Kentucky 166.30 2/22 2/27 3/4 178.25 176.05 174.25 177.85 W , Michigan at Penn State 173.20 -4th SEC Championships (Gainesville, Fla.) 184.15 L Florida Georgia Alabama 177.05 175.90 L w Kentucky 165.35 Auburn W 161.55 1985 16-14 OVERALL, 4-1 POSTSEASON **DATE LSU SCORE W/L** 12/27 176.00 OPPONENT Aloha Gymfest OPP. SCORE (Kailua, Hawaii) New Mexico 177.30 L L Oregon State Oklahoma 176.70 175.50 w W W UCLA 174.10 Maryland 172.05 Brigham Young Montana UC Santa Barbara W 168.85 w 165.10 w 159.25 1/18 178.30 Alabama 183.30 L Purina Cat Classic 1/25 177.40 (Columbia, Mo.) 181.90 L Penn State Arizona 180.65 180.40 L Missouri w Kentucky 177.05 W New Hampshire 176.25 2/7 180 55 Arizona State 180.80 174.80 2/8 Florida 188.75 2/22 180.50 4th SEC Championships (Gainesville, Fla.) Florida 185.65 L T. Alahama 183 65 Georgia 181.80 L W Kentucky 173.45 Auburn 158.90 W Jacksonville State 3/1 184.60 w 178.60 3/2 182.25 at New Mexico 185 55 3/6 3/16 3/30 187.65 W Penn State 185.70 183.85 181.50 Florida 189.00 NCAA Central Regional Championships 189.00 2nd (Tuscaloosa, Ala.) 186.35 L Alabama w Michigan State 178 35 177.80 W Illinois Illinois State w 177.25 W Missouri 173.85 1986 13-17 OVERALL, 6-8 POSTSEASON **DATE LSU SCORE W/L** 1/10 180.70 W OPPONENT Missouri OPP. SCORE 176.50 1/17 1/30 at Houston Baptist Centenary 153.60 153.25 180.65 w/ 182.45 w 2/3 2/9 178.25 at Utah 187 70 at Georgia 107.02 SEC Championships (Gainesville, Fla.) 185.15 184.60 -4th 2/22 176 60 185.15 Georgia L Florida 184.10 Alabama 183.75 w Kentucky 175.95 171.40 182.65 w Auburn 180.65 2/28 Alabama 3/7 3/15 186.15 w Kentucky 176.65 181.25 Alabama 184.60 at Florida 184 10 3/22 184.05 at Alabama 188.55 North Carolina State 179.55 NCAA Central Regional Championships \٨/ 179.55 4/5 185.25 1st (Baton Rouge, La.) Alabama Michigan State W 185.05 W 183.45 w Indiana State 177.95 W Missouri 177.65 w Southern Illinois 175.55 4/18 180.55 NCAA Championships 9th (Gainesville, Fla.) L 186.95 Utah Arizona State Alabama 186.70 186.35 ī. L Georgia Cal State Fullerton T. 185 45 185.00 L L Penn State 182.70 UCLA 181.70 Т Florida 181 30 w Ohio State 177.80

Year-by-Year Results



Angie Topham

1987

23-11 OVERALL, 10-7 POSTSEASON

DATE	LSU SCORE	W/L	OPPONENT	OPP. SCORE
1/16	179.35	L	at Alabama	180.15
		W	Auburn	174.65
1/22	183.90	W	Auburn	175.35
1/30	183.65	W	Houston Baptist	175.60
		W	at Centenary	142.25
2/6	187.15	W	Georgia	186.35
2/20	181.20	W	at Penn State	179.75
2/27	186.50	W	Alabama	184.75
3/7	185.60	W	at Kentucky	182.80
3/11	186.05	W	West Virginia	175.60
		W	Rhode Island	174.25
3/16	188.55	W	Florida	186.10
3/27	184.45	4th	SEC Championships	
			(Athens, Ga.)	
		L	Georgia	189.40
		L	Florida	185.65
		L	Alabama	185.30
		W	Auburn	181.40
		W	Kentucky	180.95
4/11	186.80	2nd	NCAA Central Regional C (Tuscaloosa, Ala.)	hampionships
		L	Alabama	189.05
		Ŵ	Michigan State	183.60
		Ŵ	Illinois-Chicago	183.30
		Ŵ	Minnesota	180.20
		Ŵ	Auburn	178.60
		Ŵ	Illinois State	178.00
4/24	181.50	7th	NCAA Championships	1/0.00
.,	101150	,	(Salt Lake City, Utah)	
		L	Georgia	187.90
		L	Utah	187.55
		ī.	UCLA	187.00
		L	Alabama	186.60
		L	Arizona State	184.00
		L	Florida	183.80
		Ŵ	Ohio State	180.20
		W	Washington	179.85
		Ŵ	Nebraska	179.50
		W	Arizona	179.45
		W	Oregon State	175.45
		vv	olegonistate	1/4.50
198		1 12-	4 POSTSEASON	
DATE	LSU SCORE	W/L	OPPONENT	OPP. SCORE
1/16	182.65	W	at Centenary	174.75
1/24	184.65	W	at Auburn	182.30
1/24	187.10	T	Alabama	187.10
1/20	107.10	w	Houston Baptist	181.55
2/4	183.50	L	at Georgia	184.00
2/4 2/13	184.20	W	lowa State	177.55
2/13	184.20	W	Minnesota	177.55
2/19	184.45	W	Florida	1/9.55
2/24	190.90	٧V	Maryland Invitational	105.90
2/2/	130.30			
		14/	(College Park, Md.)	100.45
		W	Georgia	189.45
		W	Maryland	185.85
2/4	400.05	W	North Carolina State	178.65
3/4	189.85	W	Kentucky	184.45
		W	Penn State	182.45

		W	Georgia	189.45
		W	Maryland	185.85
		W	North Carolina State	178.65
3/4	189.85	W	Kentucky	184.45
		W	Penn State	182.45
3/12	187.45	L	at Florida	189.00
		W	Rhode Island	177.60
3/26	187.40	4th	SEC Championships	
			(Tuscaloosa, Ala.)	
		L	Alabama	190.15
		L	Georgia	189.20
		L	Florida	188.85
		W	Auburn	183.40
		W	Kentucky	183.20
3/30	188.85	W	at Houston Baptist	186.60

LSU INTRO THIS IS LSU PREVIEW TIGERS COACHES REVIEW

HISTORY

RECORDS

Year-by-Year Results

.SU INTRO THIS IS LSU PREVIEW TIGERS COACHES REVIEW HISTORY RECORDS

4/9	190.05	2nd	NCAA Central Regional Cl	nampionships
			(Baton Rouge, La.)	
		L	Alabama	191.75
		W	Michigan State Auburn	187.15 186.10
		Ŵ	Illinois	181.70
		W	Missouri	181.70
		W	Minnesota	181.60
4/22	187.90	4th	NCAA Championships (Salt Lake City, Utah)	
		L	Alabama	190.05
		L	Utah	189.50
		L	UCLA	188.80
		W	Georgia	186.80
		W	Florida Oranan State	186.65
		W	Oregon State Arizona State	186.65 185.10
		Ŵ	Arizona	184.00
		W	Nebraska	183.55
		W	Penn State	179.70
		W	Michigan State	178.80
198	9			
		5-1 PC	DSTSEASON	
DATE	LSU SCORE	W/L	OPPONENT	OPP. SCORE
1/14	186.20	W	at Centenary	177.25
1/19 1/27	187.50 183.75	W	Auburn Purina Cat Classic	182.50
1/2/	101.12		(Columbia, Mo.)	
		L	Arizona	188.60
		L	Penn State	185.95
		W	Missouri	181.55
2/3	188.90	W	Brigham Young	181.45
2/3	188.90	W	Georgia Houston Baptist	189.20
2/11	186.05	W	at Maryland	183.70
		W	Indiana of Penn.	181.70
2/17	191.25	W	Kentucky	188.90
2/23	188.65	W	Florida	188.00
2/28	190.10 189.45	W	Penn State at Kentucky	173.75
3/3 3/12	189.45	W	Maryland	184.25
5/ 12	105.05	Ŵ	West Virginia	185.35
		W	North Carolina State	183.05
3/18	187.90	4th	SEC Championships	
			(Gainesville, Fla.)	101 50
		L	Florida Alabama	191.50 191.05
		L	Georgia	190.40
		Ŵ	Auburn	185.05
		W	Kentucky	182.65
3/22	186.65	W	at Houston Baptist	185.35
4/1	187.55	2nd	NCAA Central Regional CI	hampionships
		L	(Tuscaloosa, Ala.) Alabama	192.75
		Ŵ	Michigan State	186.70
		W	Minnesota	186.10
		W	Auburn	185.65
		W	Wisconsin	182.40
		W	Illinois	181.85
199	0			
			POSTSEASON	
DATE 1/19	LSU SCORE 186.55	W/L W	OPPONENT Michigan	OPP. SCORE 175.95
	100.77		Denver	182.80
1/28	189.40	W		
1/28 2/3	189.40 186.45	L	at Alabama	189.85
2/3 2/11		L W		189.85
2/3 2/11 2/18	186.45 190.15 189.60	L W L	at Alabama Kentucky at Georgia	184.75 191.15
2/3 2/11 2/18 2/24	186.45 190.15 189.60 193.05	L W L W	at Alabama Kentucky at Georgia Missouri	184.75 191.15 189.20
2/3 2/11 2/18	186.45 190.15 189.60	L L W W	at Alabama Kentucky at Georgia Missouri at Arizona State	184.75 191.15 189.20 188.75
2/3 2/11 2/18 2/24	186.45 190.15 189.60 193.05	L W L W	at Alabama Kentucky at Georgia Missouri	184.75 191.15 189.20
2/3 2/11 2/18 2/24 3/2	186.45 190.15 189.60 193.05 190.15	L U W W W W	at Alabama Kentucky at Georgia Missouri at Arizona State Florida	184.75 191.15 189.20 188.75 187.25
2/3 2/11 2/18 2/24 3/2	186.45 190.15 189.60 193.05 190.15	L W W W W W W W W	at Alabama Kentucky at Georgia Missouri at Arizona State Florida at Florida Ohio State Minnesota	184.75 191.15 189.20 188.75 187.25 190.15 185.60 185.55
2/3 2/11 2/18 2/24 3/2	186.45 190.15 189.60 193.05 190.15	L W W W W W W W W W	at Alabama Kentucky at Georgia Missouri at Arizona State Florida at Florida Ohio State Minnesota Wisconsin	184.75 191.15 189.20 188.75 187.25 190.15 185.60 185.55 183.15
2/3 2/11 2/18 2/24 3/2	186.45 190.15 189.60 193.05 190.15	L W W W W W W W W	at Alabama Kentucky at Georgia Missouri at Arizona State Florida at Florida Ohio State Minnesota	184.75 191.15 189.20 188.75 187.25 190.15 185.60 185.55
2/3 2/11 2/18 2/24 3/2	186.45 190.15 189.60 193.05 190.15	L W W W W W W W W W	at Alabama Kentucky at Georgia Missouri at Arizona State Florida at Florida Ohio State Minnesota Wisconsin	184.75 191.15 189.20 188.75 187.25 190.15 185.60 185.55 183.15
2/3 2/11 2/18 2/24 3/2	186.45 190.15 189.60 193.05 190.15	L W W W W W W W W W	at Alabama Kentucky at Georgia Missouri at Arizona State Florida at Florida Ohio State Minnesota Wisconsin	184.75 191.15 189.20 188.75 187.25 190.15 185.60 185.55 183.15
2/3 2/11 2/18 2/24 3/2	186.45 190.15 189.60 193.05 190.15	L W W W W W W W W W	at Alabama Kentucky at Georgia Missouri at Arizona State Florida at Florida Ohio State Minnesota Wisconsin	184.75 191.15 189.20 188.75 187.25 190.15 185.60 185.55 183.15
2/3 2/11 2/18 2/24 3/2	186.45 190.15 189.60 193.05 190.15	L W W W W W W W W W	at Alabama Kentucky at Georgia Missouri at Arizona State Florida at Florida Ohio State Minnesota Wisconsin	184.75 191.15 189.20 188.75 187.25 190.15 185.60 185.55 183.15
2/3 2/11 2/18 2/24 3/2	186.45 190.15 189.60 193.05 190.15	L W W W W W W W W W	at Alabama Kentucky at Georgia Missouri at Arizona State Florida at Florida Ohio State Minnesota Wisconsin	184.75 191.15 189.20 188.75 187.25 190.15 185.60 185.55 183.15
2/3 2/11 2/18 2/24 3/2	186.45 190.15 189.60 193.05 190.15	L W W W W W W W W W	at Alabama Kentucky at Georgia Missouri at Arizona State Florida at Florida Ohio State Minnesota Wisconsin	184.75 191.15 189.20 188.75 187.25 190.15 185.60 185.55 183.15
2/3 2/11 2/18 2/24 3/2	186.45 190.15 189.60 193.05 190.15	L W W W W W W W W W	at Alabama Kentucky at Georgia Missouri at Arizona State Florida at Florida Ohio State Minnesota Wisconsin	184.75 191.15 189.20 188.75 187.25 190.15 185.60 185.55 183.15

3/16 3/23				
3/23	192.10	W	Houston Baptist	187.50
	192.05	2nd	SEC Championships	
			(Athens, Ga.)	400
		L W	Alabama	193.55
		w	Georgia Auburn	191.85 188.15
		Ŵ	Florida	188.00
		Ŵ	Kentucky	186.30
4/9	190.850	2nd	NCAA Central Regional	
			Championships (Minneapolis, Minn.)	
		L	Alabama	194.150
		w	Minnesota	188.650
		W	Auburn	187.125
		W	Illinois	186.525
		W	Southeast Missouri State	185.400
4/20	102 100	W	Missouri	185.075
4/20	192.100	6th	NCAA Championships (Corvallis, Ore.)	
		L	Utah	194.900
		L	Alabama	194.575
		L	Georgia	193.225
		L	UCLA	193.100
		L W	Nebraska Oregon State	192.225
		W	Oregon State Cal State Fullerton	189.950 189.700
		Ŵ	Towson State	187.975
		Ŵ	Florida	187.175
		W	Arizona	187.175
		W	Ohio State	183.650
199	1			
			POSTSEASON	
DATE	LSU SCORE	W/L	OPPONENT	OPP. SCORE
/19 /25	187.85 188.30	W L	at Houston Baptist Arizona State	186.35
2/2	190.10	L	Alabama	192.75
		L	at Georgia	191.80
2/8	190.35	W	Kentucky	182.35
2/15	192.10	L	Georgia	192.55
2/24	189.80	L W	at Auburn Georgia College	189.85 185.25
3/1	193.75	W	Michigan	185.25
3/8	188.60	W	Southeast Missouri State	186.90
		W	at Kentucky	185.55
3/15	189.85	L	Florida	190.10
3/23	192.40	Зrd	SEC Championships (Lexington, Ky.)	
		L	Georgia	194.10
		L	Alabama	194.05
		W	Florida	191.30
		W	Auburn	189.25
4/6	191.75	W 3rd	Kentucky NCAA Central Regional	186.00
., 5		510	Championships	
			(Auburn, Ala.)	
		L	Alabama	195.575
		L	Auburn	192.150
		W	Southeast Missouri State Northern Illinois	189.025 186.925
		w	Northern Illinois Missouri	186.925
		W	lowa	186.425
4/19	188.60	7th	NCAA Championships	
			(Tuscaloosa, Ala.)	
		L	Alabama	195.125
		L	Utah Georgia	194.375
		L	Georgia Oregon State	193.375
		L	Uregon State Penn State	192.350 190.950
		L	Florida	189.700
		W	Brigham Young	187.700
		W	Auburn	187.650
		W	Arizona State	187.650
		W	Arizona Utah State	187.475 185.950
100	2			
		0-6 5		
8-20 DATE	OVERALL.	0-6 F W/L	OPPONENT	OPP. SCORE
B-20 DATE	OVERALL, LSU SCORE 184.65	W/L L	OPPONENT at Georgia	193.35
B-20 DATE 1/19 1/24	OVERALL, LSU SCORE 184.65 186.80	W/L L	OPPONENT at Georgia Arizona	193.35 189.30
B-20 DATE /19 /24 /31	OVERALL, LSU SCORE 184.65 186.80 185.45	W/L L L	OPPONENT at Georgia Arizona UCLA	193.35 189.30 188.90
B-20 DATE /19 /24 /31 2/7	OVERALL, LSU SCORE 184.65 186.80 185.45 188.55	W/L L L L	OPPONENT at Georgia Arizona UCLA Alabama	193.35 189.30 188.90 192.10
B-20 DATE 1/19 1/24 1/31 2/7	OVERALL, LSU SCORE 184.65 186.80 185.45	W/L L L L L W	OPPONENT at Georgia Arizona UCLA	193.35 189.30 188.90 192.10 189.25
B-20 DATE 1/19 1/24 1/31 2/7 2/14	OVERALL, LSU SCORE 184.65 186.80 185.45 188.55 186.25	W/L L L L L W W W	OPPONENT at Georgia Arizona UCLA Alabama at Michigan Northern Illinois Indiana of Penn.	193.35 189.30 188.90 192.10 189.25 185.20 182.40
B-20 DATE 1/19 1/24 1/31 2/7 2/14	OVERALL, LSU SCORE 184.65 186.80 185.45 188.55	W/L L L L W W W L	OPPONENT at Georgia Arizona UCLA Alabama at Michigan Northern Illinois Indiana of Penn. at Michigan	193.35 189.30 188.90 192.10 189.25 185.20 182.40 189.40
B-20 DATE //19 //24 //31 2/7 2/14 2/16	OVERALL, LSU SCORE 184.65 186.80 185.45 188.55 186.25 185.25	W/L L L L W W W L L	OPPONENT at Georgia Arizona UCLA Alabama at Michigan Northern Illinois Indiana of Penn. at Michigan Missouri	193.35 189.30 188.90 192.10 189.25 185.20 182.40 189.40 188.20
B-20 DATE //19 //24 //31 2/7 2/14 2/16	OVERALL, LSU SCORE 184.65 186.80 185.45 188.55 186.25 185.25	W/L L L L W W W L L W	OPPONENT at Georgia Arizona UCLA Alabama at Michigan Northern Illinois Indiana of Penn. at Michigan Missouri Kentucky	193.35 189.30 188.90 192.10 189.25 185.20 182.40 189.40 189.40 188.20 187.75
B-20 DATE 1/19 1/24 1/31 2/7 2/14 2/16 2/28	OVERALL, LSU SCORE 184.65 186.80 185.45 188.55 186.25 185.25	W/L L L L W W U L L W W W	OPPONENT at Georgia Arizona UCLA Alabama at Michigan Northern Illinois Indiana of Penn. at Michigan Missouri Kentucky Centenary	193.35 189.30 188.90 192.10 189.25 185.20 182.40 189.40 188.20 188.20 187.75 179.45
B-20 DATE 1/19 1/24 1/31 2/7 2/14 2/16 2/28 3/6	OVERALL, LSU SCORE 184.65 186.80 185.45 185.45 186.25 186.25 185.25 189.10	W/L L L L W W L W W W L W	DPPONENT at Georgia Arizona UCLA Alabama at Michigan Northern Illinois Indiana of Penn. at Michigan Missouri Kentucky Centenary Auburn Southeast Missouri State	193.35 189.30 188.90 192.10 189.25 185.20 182.40 189.40 188.20 187.75 179.45 190.70
B-20 DATE 1/19 1/24 1/31 2/7 2/14 2/16 2/28 3/6	OVERALL, LSU SCORE 184.65 186.80 185.45 185.45 186.25 186.25 185.25 189.10	W/L L L U W W L W W W L W L L	OPPONENT at Georgia Arizona UCLA Alabama at Michigan Northern Illinois Indiana of Penn. at Michigan Missouri Kentucky Centenary Auburn Southeast Missouri State at Florida	193.35 189.30 188.90 192.10 189.25 185.20 182.40 189.40 188.20 187.75 179.45 190.70 186.55 191.45
DATE 1/19 1/24 1/31	OVERALL, LSU SCORE 184.65 186.80 185.45 185.45 186.25 186.25 185.25 189.10 189.95	W/L L L V W V L L W W V L W W W L W W	OPPONENT at Georgia Arizona UCLA Alabama at Michigan Northern Illinois Indiana of Penn. at Michigan Missouri Kentucky Centenary Auburn Southeast Missouri State at Florida Kentucky	193.35 189.30 188.90 182.55 185.20 182.40 188.20 188.20 187.75 179.45 190.70 186.55 191.45 188.05
B-20 DATE 1/19 1/24 1/31 2/7 2/14 2/16 2/28 3/6 3/14	OVERALL, LSU SCORE 184.65 185.45 185.45 188.55 186.25 185.25 189.10 189.95 188.65	W/L L L L W W L W W L W W W V W W	DPPONENT at Georgia Arizona UCLA Alabama at Michigan Northern Illinois Indiana of Penn. at Michigan Missouri Kentucky Centenary Auburn Southeast Missouri State at Florida Kentucky George Washington	193.35 189.30 189.20 192.10 189.25 185.20 182.40 189.40 189.40 189.40 189.40 189.55 179.45 190.70 186.55 191.45 188.05 188.05 187.95
3-20 JATE //19 //24 //31 2/7 2/14 2/16 2/28 3/6 3/14 3/20	OVERALL, LSU SCORE 184.65 186.80 185.45 185.45 186.25 186.25 185.25 189.10 189.95	W/L L L V W V L L W W V L W W W L W W	OPPONENT at Georgia Arizona UCLA Alabama at Michigan Northern Illinois Indiana of Penn. at Michigan Missouri Kentucky Centenary Auburn Southeast Missouri State at Florida Kentucky	193.35 189.30 189.20 192.10 189.25 185.20 182.40 189.40 189.40 189.40 189.40 189.55 179.45 190.70 186.55 191.45 188.05 188.05 187.95
B-20 DATE 1/19 1/24 1/31 2/7 2/14 2/16 2/28 3/6 3/14 3/20	OVERALL, LSU SCORE 184.65 186.80 185.45 188.55 186.25 185.25 189.10 189.95 188.65 188.45	W/L L L L W W U U W W U U W W U U W W L Sth	OPPONENT at Georgia Arizona UCLA Alabama at Michigan Northern Illinois Indiana of Penn. at Michigan Missouri Kentucky Centenary Auburn Southeast Missouri State at Florida Kentucky George Washington at Arizona SEC Championships (Baton Rouge, La.)	191.45 188.05 187.95 195.05
B-20 DATE 1/19 1/24 1/31 2/7 2/14 2/16 2/28 3/6 3/14 3/20	OVERALL, LSU SCORE 184.65 186.80 185.45 188.55 186.25 185.25 189.10 189.95 188.65 188.45	W/L L L U U U U U U U U U U U U U U U U U U U U U U U U U U U U U U U Stth	OPPONENT at Georgia Arizona UCLA Alabama at Michigan Northern Illinois Indiana of Penn. at Michigan Missouri Kentucky Centenary Auburn Southeast Missouri State at Florida Kentucky George Washington at Arizona SEC Championships (Baton Rouge, La.) Georgia	193.35 183.30 182.90 192.10 189.25 185.20 182.40 183.40 188.40 187.75 179.45 190.70 186.55 191.45 188.05 191.45 187.55 195.05
B-20 DATE 1/19 1/24 1/31 2/7 2/14 2/16 2/28 3/6 3/14 3/20	OVERALL, LSU SCORE 184.65 186.80 185.45 188.55 186.25 185.25 189.10 189.95 188.65 188.45	W/L L L L W W U L W W U L W W U L Sth L L	OPPONENT at Georgia Arizona UCLA Alabama at Michigan Northern Illinois Indiana of Penn. at Michigan Missouri Kentucky Centenary Auburn Southeast Missouri State at Florida Kentucky George Washington at Arizona SEC Championships (Baton Rouge, La.) Georgia Alabama	193.35 189.30 192.10 189.25 185.20 182.40 183.40 188.40 188.20 187.75 179.45 190.70 186.55 191.45 190.70 186.55 191.45 187.95 195.05
8-20 DATE 1/19 1/24 1/31 2/7 2/14 2/16 2/28 3/6 3/14	OVERALL, LSU SCORE 184.65 186.80 185.45 188.55 186.25 185.25 189.10 189.95 188.65 188.45	W/L L L U V V V V V V V V V V V V V V V V V V V V V L Stth	OPPONENT at Georgia Arizona UCLA Alabama at Michigan Northern Illinois Indiana of Penn. at Michigan Missouri Kentucky Centenary Auburn Southeast Missouri State at Florida Kentucky George Washington at Arizona SEC Championships (Baton Rouge, La.) Georgia	193.35 183.30 182.90 192.10 189.25 185.20 182.40 183.40 188.40 187.75 179.45 190.70 186.55 191.45 188.05 191.45 187.55 195.05

		Jen	nifer Wood	
4/11	184.85	7th L L L L L	NCAA Central Regional Charr (Columbia, Mo.) Alabama Michigan Aubum Missouri Iowa Southeast Missouri State	193.125 189.775 188.525 188.325 188.325 187.350 185.525
		L	Southeast Missouri State	185.525
199				
17-16 DATE	-1 OVER/ LSU SCOR		7-1 POSTSEASON OPPONENT	PP. SCORE
1/15	188.10		at Penn State	190.60
		W	Michigan State	186.55
1/22 1/29	187.35 190.80	L	at Centenary Georgia	184.20 194.90
2/5	192.25	W	Washington	190.30
2/12	192.50	L	at Alabama	196.10
2/19	192.10	L	Florida	192.30
2/27	192.50	L	at Auburn	193.75
3/5 3/14	193.80 191.95	L W	at Kentucky George Washington	194.30
J/ 14	101.00	Ŵ	Rhode Island	188.05
		W	Missouri	186.60
3/20	192.90	4th	SEC Championships	
		L	(Tuscaloosa, Ala.) Georgia	197.05
		Ĺ	Alabama	196.05
		L	Auburn	193.20
		W	Florida	192.10
4/3	194.70	W 2nd	Kentucky NCAA Central Regional Championships (Baton Rouge, La.)	189.35
		L	Alabama	196.075
		W	Auburn	194.200
			Michigan	193.000
		W	Michigan State	192.175 189 825
				192.175 189.825 189.000
4/15	193.425	W	Michigan State Missouri SE Missouri St. NCAA Championships	189.825
4/15	193.425	W W W t7th	Michigan State Missouri SE Missouri St. NCAA Championships (Corvallis, Ore.)	189.825 189.000
4/15	193.425	W W t7th	Michigan State Missouri SE Missouri St. NCAA Championships (Corvallis, Ore.) Georgia (196.400)	189.825 189.000 198.000
4/15	193.425	W W W t7th	Michigan State Missouri SE Missouri St. NCAA Championships (Corvallis, Ore.) Georgia (196.400) Alabama (195.275)	189.825 189.000 198.000 196.825
4/15	193.425	W W t7th L L	Michigan State Missouri SE Missouri St. NCAA Championships (Corvallis, Ore.) Georgia (196.400)	189.825 189.000 198.000
4/15	193.425	W W t7th L L L L L	Michigan State Missouri SE Missouri St. NCAA Championships (Corvallis, Ore.) Georgia (196.400) Alabama (195.275) Utah (196.325) UCLA (194.125) Auburn (193.775)	189.825 189.000 198.000 196.825 195.825 194.925 193.725
4/15	193.425	W W t7th L L L L L L	Michigan State Missouri SE Missouri St. NCAA Championships (Corvallis, Ore.) Georgia (196.400) Alabama (195.275) Utah (196.325) UCLA (194.125) Aubum (193.775) Arizona (194.025)	189.825 189.000 198.000 196.825 195.825 194.925 194.925 193.725 194.075
4/15	193.425	W W t7th L L L L L L T	Michigan State Missouri SE Missouri St. NCAA Championships (Corvallis, Ore.) Georgia (196.400) Alabama (195.275) Utah (196.325) UtLA (194.125) Aubum (193.775) Arizona (194.025) Oregon State	189.825 189.000 196.825 195.825 194.925 193.725 194.075 193.425
4/15	193.425	W W t7th L L L L L L T W	Michigan State Missouri SE Missouri St. NCAA Championships (Corvallis, Ore.) Georgia (196.400) Alabama (195.275) Utah (196.325) UCLA (194.125) Aubum (193.775) Arizona (194.025)	189.825 189.000 196.825 195.825 194.925 193.725 193.425 193.125
4/15	193.425	W W t7th L L L L L L T	Michigan State Missouri SE Missouri St. NCAA Championships (Corvallis, Ore.) Georgia (196.400) Alabama (195.275) Utah (196.325) UtCLA (194.125) Auburn (193.775) Arizona (194.025) Oregon State Michigan	189.825 189.000 196.825 195.825 194.925 193.725 194.075 193.425
4/15	193.425	W W t7th L L L L L L T W W	Michigan State Missouri SE Missouri St. NCAA Championships (Corvallis, Ore.) Georgia (196.400) Alabama (195.275) UCLA (194.25) UCLA (194.125) Aubum (193.775) Arizona (194.025) Oregon State Michigan Florida	189.825 189.000 196.825 195.825 194.925 193.725 193.725 193.425 193.425 193.425 193.425

1994 19-9-1 OVERALL, 6-5 POSTSEASON

	IOVENAL	-, 0 5	LO212EV2014	
DATE	LSU SCORE	W/L	OPPONENT	OPP. SCORE
1/16	190.10		Shakespeare's Festival	
			(Columbia, Mo.)	
		W	Missouri	185.750
		W	lowa	185.450
		W	Ball State	181.650
		W	Northern Illinois	181.000
1/21	190.70	W	Auburn	189.900
1/28	191.975	L	at Georgia	195.350
2/4	191.200	W	at Florida	191.125
		W	Centenary	180.250
2/11	192.250	W	at Kentucky	191.425
2/18	194.925	Т	Alabama	194.925
2/25	194.325	W	North Carolina State	189.350

Elizabeth Wilson

Year-by-Year Results

LSU

INTRO THIS IS LSU PREVIEW TIGERS COACHES REVIEW HISTORY RECORDS



Amy McClosky

3/4	195.325	w	Kentucky	190.500
3/18	195.550	L	at Alabama	196.250
3/26	194.150	3rd	SEC Championships (Aub	
		L	Georgia	196.700
		L	Alabama	195.175
		W	Florida	194.125
		W	Auburn	192.700
. (8		W	Kentucky	189.750
4/9	194.400	2nd	NCAA Central Regional Cha	mpionships
		L	(Tuscaloosa, Ala.) Alabama	196.900
		Ŵ	Michigan	193.600
		Ŵ	Auburn	191.475
		Ŵ	Minnesota	187.300
		W	Missouri	185.075
		W	Iowa State	184.225
4/21	193.225	8th	NCAA Championships	
			(Salt Lake City, Utah)	
		L	Utah (194.925)	196.400
		L	Alabama (196.300)	196.350
		-	Georgia (195.050)	195.850
		-	Michigan (193.475)	195.150
		-	UCLA (193.700)	194.975 194.850
		L	Florida (194.250) Oregon State	194.850
		-	Brigham Young	193.625
		w	Arizona State	190.825
		-	Washington	190.525
		-	New Hampshire	188.450
			•	
199	15			
		6-5 F	POSTSEASON	
DATE	LSU SCORE		OPPONENT	OPP. SCORE
1/15	192.025		Shakespeare's Invitationa	I
			(Columbia, Mo.)	
		W	Illinois-Chicago	187.825
		W	Illinois State	186.800
		W	Missouri	185.875
1/21	193.950	W	at Auburn	189.525
1/27	194.300	W	Centenary	182.125
2/3 2/10	195.550	W	at Alabama at Kentucky	196.700 192.475
2/10	196.175	L	Georgia	197.050
2/24	195.475	W	Arizona	194.075
3/3	195.550	L	Florida	195.650
3/12	196.400	W	Oklahoma	193.000
		W	West Virginia	191.750
		W	Centenary	187.700
3/25	196.125	2nd	SEC Championships (Gain	
		L	Alabama	196.175
		W	Georgia	195.875
		W	Florida	195.650
		W	Kentucky Auburn	191.975 190.675
4/7	195.075	3rd	NCAA Central Regional Cha	
+//	133.0/3	SIU	(Ann Arbor, Mich.)	mpionsnips
		L	Alabama	196.675
		L	Michigan	195.725
		W	Illinois State	189.875
		W	Illinois-Chicago	189.600
		W	Norhern Illinois	189.450
		W	Southeast Missouri State	188.900
4/19	193.025	9th	NCAA Championships (At	
		L	Utah (195.325)	196.650
		-	Alabama (195.600)	196.425
		L	Michigan (195.700)	196.425
		-	UCLA (196.375)	196.150
		L -	Georgia (196.825) Oregon St. (195.500)	196.075 194.850
		-	Florida	194.850
		-	Penn State	195.425
		-	Brigham Young	191.975
		W	Nebraska	191.750
		W	West Virginia	189.650
		W	West Virginia	189.650

DATE	LSU SCORE		POSTSEASON OPPONENT	OPP. SCORE
1/20	189.025		Sunshine Fest Invitationa	al
		L	(Nassau, Bahamas) Georgia	195.400
		w	West Virginia	188.600
		W	Kentucky	188.525
1/27	161.925	L	at Georgia	195.875
2/2	192.725	L	Kentucky	193.075
2/9	193.250	L	at Florida	194.850
2/23	193.275	L	Alabama	196.500
3/1	193.250	W	Auburn	193.150
3/8	192.275		Invite '96 (Tucson, Ariz.)	
		L	Arizona	195.300
		L W	Illinois-Chicago New Hampshire	192.800
		W	Southeast Missouri State	189.675 188.725
3/15	195.550	W	New Hampshire	191.325
5/15	155.550	Ŵ	Missouri	190.875
		w	Centenary	188.650
3/29	193.325	5th	SEC Championships	
			(Lexington, Ky.)	
		L	Georgia	197.450
		L	Alabama	195.950
		L	Florida	195.650
		L	Kentucky	195.250
		W	Auburn	191.150
4/13	194.525	Зrd	NCAA Central Regional Ch	
			(Baton Rouge, La.)	
		L	Alabama	198.075
		L	Michigan	196.275
		W	Michigan State	193.850
		W	Auburn	193.100
		W	Minnesota	192.625
		W	lowa State	190.350
	_			
199				
			7 POSTSEASON	
DATE	LSU SCORE	W/L	OPPONENT	OPP. SCORE
1/12	191.075	L	at Oklahoma	191.225
1/17	193.900	W	Michigan State	193.050
1/24	196.425	T	Georgia	196.425
2/1	192.725	L	at UCLA	195.150
		W	California Berkeley	190.800
1/7	105 000	W	UC Santa Barbara	186.725
2/7	195.000	L W	Florida	195.475
2/14	195.300 195.650		Centenary at Alabama	182.625
2/21 3/1		L	at Alabama Tiger Invitational	197.325
a/ 1	196.350		Tiger Invitational (Auburn, Ala.)	
		w	(Auburn, Ala.) West Virginia	193.775
		W	Auburn	193.775
		W	Auburn Michigan State	191.875
3/7	197.150	W	Illinois-Chicago	191.625
s/ / 3/15		W		194.075
3/15 3/22	196.400 196.025	VV 3rd	at Kentucky SEC Championships	194.800
.1 66	120.023	JIU	(Athens, Ga.)	
		L	Georgia	198.375
		L	Florida	196.050
		Ŵ	Alabama	195.775
		w	Kentucky	195.075
		Ŵ	Auburn	192.550
1/5	196.175	3rd	NCAA Central Regional Ch	
			(Ann Arbor, Mich.)	
		L	Michigan	197.700
		L	Alabama	196.250
		W	Minnesota	195.125
		W	Michigan State	194.700
		W	lowa State	194.475
		W	Southeast Missouri State	
4/17	193.825	12th	NCAA Championships	
			(Gainesville, Fla.)	
		L	UCLA (196.425)	197.150
		-	Arizona St. (196.275)	196.850
		L	Georgia (197.075)	196.600
		-	Michigan (196.200)	196.500
		-	Florida (196.075)	196.425
		L	Nebraska (196.025)	195.250
		L	Utah	196.025
		-	Washington	195.97
		-	Alabama	195.600
		-	Minnesota	194.775
		L	Penn State	194.300
100	0			
199				
			POSTSEASON	
DATE	LSU SCORE	W/L	OPPONENT	OPP. SCORE
/10	189.000		MSU Invitational	
			(East Lansing, Mich.)	
		L	Michigan State	189.475
		W	Iowa State	188.875
		W	Ball State	185.350
	100 07-	W	Illinois State	184.47
	189.050		Shakespeare's Festival	
/18	105.050		(Columbia, Mo.)	
/18	165.050		Michigan State	190.950
/18	185.050	L		
/18	165.050	W	Missouri	
/18	105.000	W W	Illinois State	185.875
I/18		W W W	Illinois State Western Michigan	185.875 182.850
1/18	194.975	W W W	Illinois State	185.875 182.850 192.775
/23	194.975 194.825	W W W W	Illinois State Western Michigan Kentucky Auburn	185.875 182.850 192.775 191.300
/23	194.975	W W W W L	Illinois State Western Michigan Kentucky	185.875 182.850 192.775 191.300 196.600
/23	194.975 194.825	W W W W	Illinois State Western Michigan Kentucky Auburn	187.675 185.875 182.850 192.775 191.300 196.600 190.250

2/27	194.025	L	at Florida	196.625
3/6	195.475	L	Alabama	195.975
3/14	195.450	W	Penn State Missouri	194.175 193.300
3/21	196.450	3rd	SEC Championships	1551500
			(Baton Rouge, La.)	
		L	Georgia Florida	197.600 196.725
		Ŵ	Alabama	195.400
		W	Kentucky	193.525
		W	Auburn	192.425
4/4	195.250	3rd	NCAA Central Regional Cha	ampionships
		L	(Tuscaloosa, Ala.) Alabama	196.550
		Ĺ	Michigan	196.000
		W	Iowa State	193.400
		W	Minnesota	192.800
		W	Illinois Michigan State	191.575 190.000
4/16	195.300	9th	NCAA Championships	150.000
			(Los Angeles, Calif.)	
		-	Georgia (197.825)	197.725
		L -	Florida (196.750) Alabama (196.475)	196.350 196.300
		i.	Utah (196.200)	196.025
		Ĺ	UCLA (196.925)	195.750
		-	Arizona St. (195.450)	195.450
		L	Washington	195.450
		w	Michigan Penn State	195.425 194.625
		-	North Carolina State	194.125
		-	Brigham Young	193.400
400	~			
199			000000	
17-10 DATE	OVERALI LSU SCORE	., 6-4 I w/∟	POSTSEASON OPPONENT	OPP. SCORE
1/15	194.150	W	at Auburn	191.750
1/22	194.400	W	at Kentucky	192.625
1/29	195.825	L	Georgia	196.100
2/12	196.275	W	Texas Woman's	185.475
2/19	195.150	L	Centenary at Utah	184.000 196.375
2/26	196.950	W	Florida	194.975
3/6	196.475	L	at Alabama	197.825
3/12	196.050	W	Illinois-Chicago	195.075
		W	Illinois Michigan State	194.350 190.900
3/19	194.500	W	Southeast Missouri State	
3/27	195.325	4th	SEC Championships	
			(Tuscaloosa, Ala.)	
		L	Georgia Alabama	197.475 196.775
		L	Florida	195.875
		Ŵ	Kentucky	194.875
		W	Auburn	194.000
4/10	194.600	2nd	NCAA Region IV Champio	nships
		L	(Baton Rouge, La.) Stanford	194.675
		W	Central Michigan	193.350
		W	Ball State	193.375
		W	Auburn	193.300
4/22	194.475	9th	Kentucky NCAA Championships	191.825
., ==			(Salt Lake City, Utah)	
		-	Georgia (197.025)	196.850
		-	Michigan (196.575)	196.550
		L	Alabama (194.950) Arizona St. (194.525)	194.950 194.525
		L	UCLA (196.425)	196.425
		-	Nebraska (196.225)	194.800
		-	Utah Donn State	195.475
		- W	Penn State Stanford	194.775 194.000
		-	Florida	194.000
		W	West Virginia	191.850
200	0			
			DOCTOPACON	
	LSU SCORE		POSTSEASON OPPONENT	OPP. SCORE
1/8	192.600	-,-	MSU Invitational	
			(East Lansing, Mich.)	
		W	Oregon State Ohio State	191.100 190.650
		W	Michigan State	190.650
1/14	194.625	W	Kentucky	192.250
1/23	196.225	L	at Georgia	196.375
1/28	195.125	W	Utah	194.800
2/4 2/12	196.325 195.775	W	Alabama at Texas Woman's	196.250
-, 12			(Denton, Texas)	
		L	Oklahoma	195.800
		W	Texas Woman's	193.275
2/18	196.800	W	Illinois-Chicago Centenary	192.400 189.100
2/18	195.075	L	at Florida	195.400
2		W	Iowa State	194.400
D / -	10.6	W	North Carolina State	194.250
	196.950	W +2nd	Auburn	194.375
3/18	196.825	t2nd	SEC Championships (Gainesville, Fla.)	
		L	Alabama	197.200
		Т	Georgia	196.825
		W	Florida	195.775
		W	Kentucky Auburn	194.650 192.500
		••		.52.500

_SU INTRO THIS IS LSU PREVIEW TIGERS COACHES REVIEW HISTORY RECORDS

Year-by-Year Results



Nicki Arnstad

4/1	195.650	2nd	NCAA Region III Champior	iships
			(Tucson, Ariz.)	
		L	Nebraska	196.875
		W	Arizona State	195.500
		W	Arizona	194.100
		W	Illinois-Chicago	193.650
		W	Missouri	190.975
4/13	194.950	9th	NCAA Championships	
			(Boise, Idaho)	
		-	UCLA (197.250)	197.300
		L	Utah (196.125)	196.875
		L	Georgia (196.775)	196.800
		-	Nebraska (196.000)	196.725
		L	Alabama (196.075)	196.500
		-	Michigan (195.925)	195.725
		-	Penn State	195.350
		-	Iowa State	195.325
		W	Oregon State	194.750
		W	Brigham Young	194.500
		-	West Virginia	194.175
			-	

2001

14-7	ÖVERALL,	3-2 P	OSTSEASON	
DATE	LSU SCORE	W/L	OPPONENT	OPP. SCORE
1/12	194.000	W	at Kentucky	193.000
1/19	193.875	L	Georgia	196.100
1/26	195.450	W	Denver	194.275
2/2	194.700	L	at Alabama	197.350
2/9	195.850	W	Towson State	193.850
		W	Texas Woman's	190.625
		W	Centenary	187.275
2/16	196.475	W	Florida	195.625
3/2	195.675	W	at Auburn	194.450
3/9	196.950	W	Michigan State	194.125
		W	New Hampshire	194.125
3/23	196.300	4th	SEC Championships (Birmingham, Ala.)	
		L	Georgia	198.000
		L	Alabama	197.475
		Ĺ	Florida	196.375
		Ŵ	Kentucky	195.850
		Ŵ	Auburn	194.500
4/7	196.300	3rd	NCAA Northeast Regio	
-,,	150.500	Jiu	Championships	
			(Ann Arbor, Mich.)	
		L	Michigan	197,225
		L	Stanford	196,725
		Ŵ	New Hampshire	194.225
		Ŵ	Rhode Island	189.075
		Ŵ	Massachusetts	188.525
			Hassachasetts	1001525
200				
			POSTSEASON	
DATE	LSU SCORE	W/L	OPPONENT	OPP. SCORE
1/11	193.825	5th	Super Six Challenge (Gainesville, Fla.)	
		L	Georgia	196.525
		L	Alabama	195.725
		L	UCLA	195.650
		L	Florida	194.600
		W	Penn State	193.375
1/18	196.200	W	Auburn	194.775
1/25	194.750	L	at Florida	194.950
2/1	196.125	W	Utah	196.100
2/8	196.925	W	Alabama	196.575
2/16	195.825	L	at Denver	196.050
2/22	196.725	W	lowa	194.825
3/1	197.500	W	Kentucky	194.750
3/8	196.675	L	at Georgia	197.450
	197.675	W	Rhode Island	191.700
		W		189.450
3/15	197.675		Rhode Island Centenary	

3/23	196.225	4th	SEC Championships	
			(Birmingham, Ala.)	107.035
		L	Georgia Alabama	197.025 196.925
		L	Florida	196.425
		W	Kentucky	194.325
		W	Auburn	194.325
4/6	196.450	1st	NCAA Central Regional Cl	hampionships
		w	(Baton Rouge, La.) Florida	195.900
		Ŵ	lowa State	195.400
		W	Central Michigan	193.675
		W	New Hampshire	193.075
4/18	195.850	W 8th	Illinois State NCAA Championships	189.975
4/10	122.020	ouii	(Tuscaloosa, Ala.)	
		-	Alabama (197.300)	197.575
		L	Georgia (196.650)	197.250
		-	UCLA (197.100)	197.150
		L	Utah (196.775) Nebraska (196.575)	196.950 196.425
		-	Stanford (196.050)	196.025
		L	Michigan	196.175
		-	Minnesota	195.700
		-	Florida	195.675
		W	Arizona Oregon State	194.975 192.925
			oregon state	152.525
200	בו			
		5-6-5	OSTSEASON	
DATE	LSU SCORE		OPPONENT	OPP. SCORE
1/10	194.600		Bahama Breeze Invitatio	
			(Nassau, Bahamas)	
		W	Maryland Towcon State	190.450
		w	Towson State Illinois	190.225 190.125
1/17	195.825	W	at Kentucky	190.125
		Ŵ	Centenary	189.400
1/24	194.275	L	at Auburn	194.500
1/31 2/7	196.625 196.500	W	Denver Florida	194.275 196.950
2/7 2/14	196.500	L	at Alabama	196.950
2/23	196.025	-	Masters Classic	157.400
			(Lincoln, Neb.)	
		L	Nebraska	198.025
		L W	Washington	196.725
2/28	196.700	W	Kent State Arkansas	192.900
3/7	196.350	L	Georgia	196.475
3/14	196.575	L	at Utah	197.475
3/21	197.225	W	at Centenary	194.600
2/20	105 650	W 4th	Texas Woman's	194.575
3/29	195.650	4th	SEC Championships (Birmingham, Ala.)	
		L	(Birmingnam, Ala.) Alabama	197.575
		Ĺ	Georgia	197.525
		L	Florida	195.950
		W	Auburn	195.025
		W W	Arkansas Kentucky	194.875 194.875
4/12	195.700	2nd	NCAA West Regional	134.073
			Championships	
			(Seattle, Wash.)	
		L W	Nebraska	196.650
		w	Washington Cal State Fullerton	195.675 193.175
		Ŵ	Boise State	192.875
		W	San Jose State	192.875
4/24	194.000	10th	NCAA Championships	
		L	(Lincoln, Neb.)	107 005
		L	UCLA (196.950) Alabama (196.775)	197.825 197.275
		-	Georgia (196.625)	197.150
		-	Nebraska (197.325)	197.125
		L	Michigan (196.125)	196.050
		2	Utah (196.850) Florida	195.300
		-	Stanford	196.325 196.200
		L	Arizona State	194.225
				193.825
		W	lowa	
		- -	lowa Auburn	193.525
201	м	-		
200		-	Auburn	
22-9	OVERALL,	- 7-3 P(Auburn DSTSEASON	
		- 7-3 P(Auburn	193.525
22-9 DATE	OVERALL,	- 7-3 P(W/L	Auburn DSTSEASON OPPONENT MSU Invitational (East Lansing, Mich.)	193.525 OPP. SCORE
22-9 DATE	OVERALL,	- 7-3 P(W/L 2nd L	Auburn DSTSEASON OPPONENT MSU Invitational (East Lansing, Mich.) Arizona	193.525 OPP. SCORE 195.425
22-9 DATE	OVERALL,	- 7-3 P(W/L 2nd L W	Auburn DSTSEASON OPPONENT MSU Invitational (East Lansing, Mich.) Arizona Michigan State	193.525 OPP. SCORE 195.425 193.250
22-9 DATE 1/9	OVERALL, LSU SCORE 194.875	- 7-3 P(W/L 2nd L W W	Auburn DSTSEASON OPPONENT MSU Invitational (East Lansing, Mich.) Arizona Michigan State Western Michigan	193.525 OPP. SCORE 195.425 193.250 192.125
22-9 DATE	OVERALL,	- 7-3 P(W/L 2nd L W	Auburn DSTSEASON OPPONENT MSU Invitational (East Lansing, Mich.) Arizona Michigan State	193.525 OPP. SCORE 195.425 193.250
22-9 DATE 1/9	OVERALL, LSU SCORE 194.875	- 7-3 P W/L 2nd L W W L L W	Aubum DSTSEASON OPPONENT MSU Invitational (East Lansing, Mich.) Arizona Michigan State Western Michigan at Florida Alabama Centenary	193.525 OPP. SCORE 195.425 193.250 192.125 197.100 197.600 190.100
22-9 DATE 1/9 1/16 1/23 1/30	OVERALL, LSU SCORE 194.875 195.300 196.750 196.500	- 7-3 P W/L 2nd U W W L L W W W	Auburn DSTSEASON OPPONENT MSU Invitational (East Lansing, Mich.) Arizona Michigan State Western Michigan at Florida Alabama Centenary Texas Woman's	193.525 OPP. SCORE 195.425 193.250 192.125 197.100 197.600 190.100 188.275
22-9 DATE 1/9 1/16 1/23 1/30 2/6	OVERALL, LSU SCORE 194.875 195.300 196.750 196.500 196.775	- 7-3 P(W/L 2nd L W W L L W W W W	Auburn DSTSEASON OPPONENT MSU Invitational (East Lansing, Mich.) Arizona Michigan State Western Michigan at Florida Alabama Centenany Texas Woman's at Arkansas	193.525 OPP. SCORE 195.425 193.250 192.125 197.100 197.600 190.100 188.275 196.450
22-9 DATE 1/9 1/16 1/23 1/30 2/6 2/13	OVERALL, LSU SCORE 194.875 195.300 196.750 196.500 196.775 197.300	- 7-3 P(W/L 2nd L W W L L W W W L L	Aubum DSTSEASON OPPONENT MSU Invitational (East Lansing, Mich.) Arizona Michigan State Western Michigan at Florida Alabama Centenary Texas Woman's at Arkansas at Georgia	193.525 OPP. SCORE 195.425 193.250 192.125 197.600 190.100 188.275 196.450 198.650
22-9 DATE 1/9 1/16 1/23 1/30 2/6 2/13 2/20	OVERALL, LSU SCORE 194.875 195.300 196.750 196.500 196.775	- 7-3 P(W/L 2nd L W W L L W W W W	Auburn DSTSEASON OPPONENT MSU Invitational (East Lansing, Mich.) Arizona Michigan State Western Michigan at Florida Alabama Centenany Texas Woman's at Arkansas	193.525 OPP. SCORE 195.425 193.250 192.125 197.100 197.600 190.100 188.275 196.450
22-9 DATE 1/9 1/16 1/23 1/30 2/6 2/13 2/20 2/23	OVERALL, LSU SCORE 194.875 195.300 196.750 196.500 196.775 197.300 197.375 197.100	- 7-3 P(W/L 2nd L W W L L W W W W W W W W W	Aubum DSTSEASON OPPONENT MSU Invitational (East Lansing, Mich.) Arizona Michigan State Western Michigan at Florida Alabama Centenary Texas Woman's at Arkansas at Georgia Kentucky Arizona at Texas Woman's	193.525 OPP. SCORE 195.425 193.250 192.125 197.100 190.100 188.275 196.450 194.875 194.875 197.050 193.475
22-9 DATE 1/9 1/16 1/23 1/30 2/6 2/13 2/20 2/23 2/27	95.300 195.300 196.750 196.750 196.750 196.775 197.300 197.375 197.100	- 7-3 P(W/L 2nd L W W L L W W W W W W W W W	Auburn DSTSEASON OPPONENT MSU Invitational (East Lansing, Mich.) Arizona Michigan State Western Michigan at Florida Alabama Centenary Texas Woman's at Arkansas at Georgia Kentucky Arizona at Texas Woman's Auburn	193.525 OPP. SCORE 195.425 193.250 192.125 197.100 197.600 190.100 188.275 196.450 198.855 194.875 193.475 193.475 193.475
22-9 DATE 1/9 1/16 1/23 1/30 2/6 2/13 2/20 2/23 2/27 3/5	OVERALL, LSU SCORE 194.875 195.300 196.750 196.500 196.500 197.300 197.375 197.100 197.525 197.525	- 7-3 P(W/L 2nd L W W L L W W W W W W W W W W W W W	Aubum DSTSEASON OPPONENT MSU Invitational (East Lansing, Mich.) Arizona Michigan State Western Michigan at Florida Alabama Centenary Texas Woman's at Arkansas at Georgia Kentucky Arizona at Texas Woman's Aubum Ohio State	193.525 OPP. SCORE 195.425 193.250 192.125 197.100 197.600 190.100 188.275 196.450 198.050 194.875 195.450 193.475 195.600
22-9 DATE 1/9 1/16 1/23 1/30 2/6 2/13 2/20 2/23 2/27 3/5 3/12	UVERALL, LSU SCORE 194.875 196.750 196.750 196.701 195.300 196.775 197.300 197.525 197.525 197.525 197.525	- 7-3 P(W/L 2nd L W W W W W W W W W W W W W	Aubum DSTSEASON OPPONENT MSU Invitational (East Lansing, Mich.) Arizona Michigan State Western Michigan at Florida Alabama Centenary Texas Woman's at Arkansas at Arkansas at Ceorgia Kentucky Arizona at Texas Woman's Aubum Ohio State at Centenary	193.525 OPP. SCORE 195.425 193.250 192.125 197.100 197.600 190.100 188.275 196.450 198.855 194.875 193.475 193.475 193.475
22-9 DATE 1/9 1/16 1/23 1/30 2/6 2/13 2/20 2/23 2/27 3/5	OVERALL, LSU SCORE 194.875 195.300 196.750 196.500 196.500 197.300 197.375 197.100 197.525 197.525	- 7-3 P(W/L 2nd L W W L L W W W W W W W W W W W W W	Auburn DSTSEASON OPPONENT MSU Invitational (East Lansing, Mich.) Arizona Michigan State Western Michigan at Florida Alabama Centenary Texas Woman's at Arkansas at Ceorgia Kentucky Arizona at Texas Woman's Atizona at Texas Woman's at Arkansas at Ceorgia Kentucky Arizona at Texas Woman's at Championships	193.525 OPP. SCORE 195.425 193.250 192.125 197.100 197.600 190.100 188.275 196.450 198.050 194.875 195.450 193.475 195.600
22-9 DATE 1/9 1/16 1/23 1/30 2/6 2/13 2/20 2/23 2/27 3/5 3/12	UVERALL, LSU SCORE 194.875 196.750 196.750 196.701 195.300 196.775 197.300 197.525 197.525 197.525 197.525	- 7-3 P(W/L 2nd L W W W W W W W W W W W W W	Aubum DSTSEASON OPPONENT MSU Invitational (East Lansing, Mich.) Arizona Michigan State Western Michigan at Florida Alabama Centenary Texas Woman's at Arkansas at Arkansas at Ceorgia Kentucky Arizona at Texas Woman's Aubum Ohio State at Centenary	193.525 OPP. SCORE 195.425 193.250 192.125 197.100 197.600 190.100 188.275 196.450 198.050 194.875 195.450 193.475 195.600

		L	Alabama	197.950
		W	Florida	197.225
		W	Auburn	195.925
		W	Arkansas	194.825
4/2	107 500	W	Kentucky	193.850
4/2	197.500	1st	NCAA Central Regional	
			Championships (Pater Dougo La)	
		W	(Baton Rouge, La.) Arizona State	196.500
		W	BYU	196.175
		Ŵ	Auburn	195.750
		Ŵ	Michigan State	195.025
		w	Kent State	194.850
4/15	196.650	7th	NCAA Championships	
, .			(Los Angeles, Calif.)	
		L	UCLA (197.675)	198.125
		-	Georgia (196.775)	197.200
		L	Alabama (197.325)	197.125
		-	Stanford (196.850)	197.125
		-	Florida (196.850)	196.800
		L	Utah (196.925)	195.775
		W	Michigan	196.500
		W	Arizona State	196.325
		W	Nebraska	196.150
		W	Oklahoma	195.750
		W	lowa	194.775
200	15			
		7-3 P	OSTSEASON	
DATE	LSU SCORE		OPPONENT	OPP. SCORE
1/7	193.725	3rd	MSU Invitational	0
., ,	1350/25	514	(East Lansing, Mich.)	
		L	Michigan State	195.475
		L	Denver	193.875
		W	Ball State	190.025
1/14	195.625	W	Florida	195.550
1/21	197.050	L	at Alabama	197.175
1/28	197.250	W	Michigan State	191.425
2/4	196.925	W	Arkansas	195.725
2/11	196.375	W	Georgia	195.525
2/18	196.925	W	at Kentucky	195.550
2/20	195.600	W	at Ohio State	194.075
2/25	196.025	W	at Auburn	195.025
3/4	196.175	W	Illinois-Chicago	192.950
		W	New Hampshire	192.375
		W	Western Michigan	189.975
3/11	197.850	W	at Oklahoma	195.750
3/13	196.800	W	at Texas Woman's	191.425
3/18	196.900	W	Centenary	190.375
3/26	196.975	2nd	SEC Championships (Dul	
		L	Georgia	197.250
		W	Alabama Florida	196.700
		W	Arkansas	196.150 195.325
		W	Auburn	195.325
		W	Kentucky	195.125
4/9	197.500	1st	NCAA Northeast Regional	000.601
כ וד	000.101	136	Championships	
			(Durham, N.H)	
		W	Oklahoma	195.550
		Ŵ	New Hampshire	194,700
		Ŵ	Arkansas	193.950
		Ŵ	Pittsburgh	193.100
		w	Rutgers	191.350
4/21	195.800	9th	NCAA Championships (A	
		-	Georgia (197.350)	197.825
		-	Alabama (197.000)	197.400
		L	Utah (196.850)	197.275
		-	UCLA (197.025)	197.150
		L	Michigan (196.575)	196.575
		L	Nebraska (195.875)	196.425
		-	Florida	196.225
		-	Iowa State	195.975
		W	Penn State	194.975
		-	BYU	194.625
		W	Oklahoma	194.425
and the second se				



April Burkholder

2010 LSU GYMNASTICS MEDIA GUIDE

Alabama

Oklahoma

Arkansas

Georgia

Stanford

Florida

Alabama

(Cancun, Mexico)

Boise State Michigan

at lowa

Georgia

Florida

at Kentucky at Auburn

at Alabama North Carolina

Illinois-Chicago

at Centenary

SEC Championships (Nashville, Tenn.)

Arkansas North Carolina State

Alahama

North Carolina

Southeast Missouri St.

Utah

Oregon State

NCAA Super Six (Athens, Ga.)

L W

W

w

5th T.

L L

L W

 Z4-12
 OVERALL, 8-7
 POSTSEASON

 DATE
 LSU SCORE
 W/L
 OPPONENT

 1/2
 194.900
 1st
 Cancun Classic

1st

w

ŵ

w

W W

w

W

w

w w

w

W

W

4th ī.

194.175

195.950

196.575 195.300

196.800

196.625 197.400

196.150

197.150

196.650

196.550

4/25 196.350

2009

1/9

1/16 1/23 1/30

2/6 2/13 2/20

2/27 3/7 3/13

3/21

						Ye
		3/31	196.250	4th	SEC Championships	
POSTSEASON					(North Little Rock, Ark.)	
OPPONENT	OPP. SCORE			L	Florida	197.325
Super Six Challenge	OFF. SCORE			L	Georgia	197.175
(Baton Rouge, La.)				L W	Alabama Arkansas	197.000 194.550
Alabama	194.250			Ŵ	Auburn	194.475
Nebraska	194.100			Ŵ	Kentucky	194.000
lowa State	194.050	4/14	195.950	2nd	NCAA Southeast Regional	
Auburn Missouri	193.675				Championships	
at TWU Quad Meet (De	192.700 nton Texas)				(Morgantown, W. Va.)	
Utah State	192.875			L	UCLA	195.975
Texas Woman's	190.475			W W	West Virginia Auburn	194.775 193.950
Centenary	188.125			w	N.C. State	193.950
lowa	191.100			w	North Carolina	193.875
at Arkansas	193.100	4/26	196.275	7th	NCAA Championships	
at Georgia	197.150 194.675				(Salt Lake City, Utah)	
Kentucky Auburn	194.675			-	Georgia (197.700)	197.850
Oklahoma	196.950			L	Utah (197.325)	197.250
at Centenary	190.425			-	Florida (197.400)	197.225
Alabama	196.425			L	UCLA (196.475) Stanford (197.200)	196.925 196.825
at Florida	196.150			-	Nebraska (196.625)	196.625
Penn State	193.200			-	Oklahoma	196.250
UCLA	195.975			-	Alabama	196.125
SEC Championships				W	Denver	195.575
(Birmingham, Ala.)	197.275			W	Michigan	195.100
Georgia Alabama	197.275			-	Oregon State	195.100
Florida	196.275					
Auburn	194.975	200				
Arkansas	194.650				POSTSEASON	
Kentucky	191.150	DATE	LSU SCORE			OPP. SCORE
NCAA Central Regional		1/4	195.725	1st	Cancun Classic (Cancun, Mexico)	
Championships				w	Denver	193.200
(Baton Rouge, La.) Oklahoma	196.375			Ŵ	Minnesota	192.725
Penn State	194.900			W	Texas Woman's	190.900
Kentucky	194.075	1/11	195.550	W	lowa	191.525
Michigan State	193.575	1/18	195.900	W	at Arkansas	195.300
Ohio State	193.000	1/26	195.925	L	at Georgia	197.550
NCAA Championships (2/1	195.075	W	Kentucky	191.200
Georgia (197.275)	197.750	2/8	197.050	W	Auburn West Virginia	195.475 192.750
Utah (196.175)	196.800	2/15	196.325	L	at Florida	197.925
Alabama (196.250) Florida (196.225)	196.725 196.275	2/22	196.125	L	Alabama	196.300
Nebraska (196.325)	196.275	2/29	197.775	W	Michigan St.	196.200
lowa State (196.250)	194.725	3/2	197.050	W	at Centenary	193.125
Michigan	196.000	3/7	196.550	W	Washington	195.175
Arizona State	195.575	3/14	196.500	W	at N.C. State	194.850
Oklahoma	195.525				North Carolina	193.500
Oklahoma Oregon State	195.525 195.150	-	105 500		GWU	193.500
Oklahoma	195.525	3/29	196.500	4th	GWU SEC Championships	
Oklahoma Oregon State	195.525 195.150	3/29	196.500		GWU SEC Championships (Duluth, Ga.)	192.550
Oklahoma Oregon State	195.525 195.150	3/29	196.500	4th L	GWU SEC Championships (Duluth, Ga.) Georgia	192.550
Oklahoma Oregon State Arkansas	195.525 195.150	3/29	196.500	L	GWU SEC Championships (Duluth, Ga.)	192.550
Oklahoma Oregon State Arkansas POSTSEASON	195.525 195.150 194.375	3/29	196.500	L	GWU SEC Championships (Duluth, Ga.) Georgia Florida	192.550 197.350 197.325
Oklahoma Oregon State Arkansas POSTSEASON OPPONENT	195.525 195.150	3/29	196.500	L L W W	GWU SEC Championships (Duluth, Ga.) Georgia Florida Alabama Auburn Arkansas	192.550 197.350 197.325 197.325
Oklahoma Oregon State Arkansas POSTSEASON OPPONENT Super Six Challenge	195.525 195.150 194.375			L L W W W	GWU SEC Championships (Duluth, Ga.) Georgia Florida Alabama Auburn Arkansas Kentucky	192.550 197.350 197.325 197.325 196.100 194.650 194.025
Oklahoma Oregon State Arkansas POSTSEASON OPPONENT	195.525 195.150 194.375 OPP. SCORE	3/29	196.500	L L W W	GWU SEC Championships (Duluth, Ga.) Georgia Florida Alabama Auburn Arkansas Kentucky NCAA Central Regional Cha	192.550 197.350 197.325 197.325 196.100 194.650 194.025
Oklahoma Oregon State Arkansas POSTSEASON OPPONENT Super Six Challenge (Fayetteville, Ark.)	195.525 195.150 194.375 OPP. SCORE 196.550			L L W W W 1st	CWU SEC Championships (Duluth, Ga.) Georgia Florida Alabama Auburn Arkansas Kentucky NCAA Central Regional Cha (Baton Rouge, La.)	192.550 197.350 197.325 196.100 194.650 194.025 mpionships
Oklahoma Oregon State Arkansas POSTSEASON OPPONENT Super Six Challenge (Fayetteville, Ark.) Florida	195.525 195.150 194.375 OPP. SCORE			L L W W W 1st	CWU SEC Championships (Duluth, Ga.) Georgia Florida Alabama Auburn Arkansas Kentucky NCAA Central Regional Cha (Baton Rouge, La.) Stanford	192.550 197.350 197.325 196.100 194.650 194.025 mpionships 197.525
Oklahoma Oregon State Arkansas POSTSEASON OPPONENT Super Six Challenge (Fayetteville, Ark.) Florida Nebraska	195.525 195.150 194.375 OPP. SCORE 196.550 195.200			L L W W W 1st	GWU SEC Championships (Duluth, Ga.) Georgia Florida Alabama Auburn Arkansas Kentucky NCAA central Regional Cha (Baton Rouge, La.) Stanford Ohio State	192.550 197.350 197.325 197.325 196.100 194.650 194.025 mpionships 197.525 195.125
Oklahoma Oregon State Arkansas POSTSEASON OPPONENT Super Six Challenge (Fayetteville, Ark.) Florida Nebraska Penn State Denver Arkansas	195.525 195.150 194.375 OPP. SCORE 196.550 195.200 194.575 192.975 192.975			L L W W W Ist W W W W	GWU SEC Championships (Duluth, Ga.) Georgia Florida Alabama Auburn Arkansas Kentucky NCAA Central Regional Cha (Baton Rouge, La.) Stanford Ohio State Missouri	192.550 197.350 197.325 196.100 194.650 194.025 mpionships 197.525
Oklahoma Oregon State Arkansas POSTSEASON OPPONENT Super Six Challenge (Fayetteville, Ark.) Florida Nebraska Penn State Denver Arkansas at Iowa	195.525 195.150 194.375 OPP. SCORE 196.550 195.200 194.575 192.975 192.800 192.825			L L W W W 1st	GWU SEC Championships (Duluth, Ga.) Georgia Florida Alabama Auburn Arkansas Kentucky NCAA central Regional Cha (Baton Rouge, La.) Stanford Ohio State	192.550 197.350 197.325 196.100 194.650 194.025 mpionships 197.525 195.125 195.120
Oklahoma Oregon State Arkansas POSTSEASON OPPONENT Super Six Challenge (Fayetteville, Ark.) Florida Nebraska Penn State Denver Arkansas at Iowa Illinois	195.525 195.150 194.375 OPP. SCORE 196.550 195.200 194.575 192.975 192.525 193.300			L L W W W 1st W W W W W W	CWU SEC Championships (Duluth, Ga.) Ceorgia Florida Alabama Auburn Arkansas Kentucky NCAA Central Regional Cha (Baton Rouge, La.) Stanford Ohio State Missouri Kentucky	192.550 197.350 197.325 196.100 194.650 194.025 mpionships 197.525 195.125 195.125 195.120 194.950 193.700
Oklahoma Oregon State Arkansas POSTSEASON OPPONENT Super Six Challenge (Fayetteville, Ark.) Florida Nebraska Penn State Denver Arkansas at Iowa	195.525 195.150 194.375 OPP. SCORE 196.550 195.200 194.575 192.975 192.800 192.825	4/12	197.625	L L W W W 1st W W W W W W W W	GWU SEC Championships (Duluth, Ga.) Georgia Florida Alabama Auburn Arkansas Kentucky NCAA Central Regional Cha (Baton Rouge, La.) Stanford Ohio State Missouri Kent Loky Kent State	192.550 197.350 197.325 196.100 194.650 194.025 mpionships 197.525 195.125 195.125 195.120 194.950 193.700

			(Baton Rouge, La.)	
		L	Oklahoma	196.375
		W	Penn State	194.900
		W	Kentucky	194.075
		W	Michigan State	193.575
		W	Ohio State	193.000
4/20	195.650	8th	NCAA Championships (
.,==		-	Georgia (197.275)	197.750
		L	Utah (196.175)	196.800
		Ē.	Alabama (196.250)	196.725
		-	Florida (196.225)	196.275
		L	Nebraska (196.325)	196.175
		-	lowa State (196.250)	194.725
		L	Michigan	196.000
		-	Arizona State	195.575
		w	Oklahoma	195.525
		vv		
		-	Oregon State	195.150
		-	Arkansas	194.375
200	77			
			POSTSEASON	
DATE	LSU SCORE	W/L	OPPONENT	OPP. SCORE
1/5	194.075	4th	Super Six Challenge	
			(Fayetteville, Ark.)	
		L	Florida	196.550
		L	Nebraska	195.200
		L	Penn State	194.575
		W	Denver	192.975
		W	Arkansas	192.800
1/12	194.875	W	at lowa	192.525
1/19	193.850	W	Illinois	193.300
1/26	196.500	W	Arkansas	195.575
2/2	197.425	L	Georgia	196.450
2/9	195.575	W	at Kentucky	194.325
2/16	195.750	W	at Auburn	194,775
2/23	197.200	L	Florida	197.050
3/2	197.250	L	at Alabama	196.875
3/9	197.175	W	Penn State	196.275
3/16	197.025	W	Nebraska	143,750
3/23	196.800	W	at Centenary	191.400
-,				
			112	
			- Ch	
		6		
		1	and the second s	
		-	1	
		10	00	
		1	4	-
	and the second	100	212	
	1			
			and the second	and the second second
				The state of the s
6				-

2006 19-16 OVERALL, 5-5 POSTSEASON

4th

L

w

W

W

۱۸/

W

W

W

W

W

L

\٨/

W

L

W

W

w

2nd

4th

DATE LSU SCORE W/L

193.900

194.050

195.025

194.725

196.100

195.875

196.550 196.575 196.525

195.850

195.275

196.825

195.900

195.825

1/6

1/15

1/20

1/27

2/4

2/10

2/17 2/24 2/26

3/3 3/10

3/17

3/25

4/7

A P P P

Kelly Phelan

Year-by-Year Results

196.650

196.075

195.825

195.475

197 450 197.125

196.750

196.700

196,125

OPP. SCORE

193,700

192.700

190.325

191.675

191.375

196.850

195.225 196.575

195.825


195.750 194.775

192.875 195.800

195 725

192.400

197 300



Ashleigh Clare-Kearney

		L	Georgia	196.925
		L	Florida	196.750
		W	Auburn	196.350
		W	Arkansas	195.650
		W	Kentucky	195.000
4/4	196.875	1st	NCAA Central Regional	
			Championships	
			(Columbus, Ohio)	
		W	Oregon State	196.800
		W	Ohio State	195.950
		W	Michigan State	194.825
		W	Kent State	194.650
		W	Kentucky	193.700
4/16	196.300	3rd	NCAA Championships Prel	ims
			(Lincoln, Neb.)	
		L	Georgia	197.450
		L	Florida	196.375
		W	Stanford	196.225
		W	Penn State	196.100
		W	Oklahoma	195.825
4/17	196.375	6th	NCAA Super Six	
			(Lincoln, Neb.)	
		L	Georgia	197.825
		L	Alabama	197.575
		L	Utah	197.425
		L	Florida	196.725
		L	Arkansas	196.475

From 1993 on, NCAA Championship scores listed in parentheses reflect preliminary round scores for teams advancing to the "Super Six" finals.

INTRO
THIS IS LSU
PREVIEW
TIGERS
COACHES
REVIEW
HISTORY

RECORDS

LSU

LSSU INTRO THIS IS LSU PREVIEW TIGERS COACHES REVIEW HISTORY RECORDS

All-Time Opponent Records

OPPONENT W-L-T	OVERALL W-L-T	HOME W-L-T	AWAY W-L-T	NEUTRAL W-L-T	REGULAR SEASON W-L-T	POSTSEASON W-L-T	LAST MEETING
Air Force	1-0-0	0-0-0	1-0-0	0-0-0	1-0-0	0-0-0	1978
Alabama	14-80-2	9-14-2	2-23-0	3-43-0	12-49-2	2-31-0	2009
Amarillo College	1-0-0	0-0-0	0-0-0	1-0-0	1-0-0	0-0-0	1977
Arizona	10-8-0	1-2-0	1-2-0	8-4-0	4-7-0	6-1-0	2004
Arizona State	9-9-0	2-2-0	2-1-0	5-6-0	1-4-0	8-5-0	2004
Arkansas	17-1-0	4-0-0	4-0-0	9-1-0	15-0-0	2-1-0	2009
Arkansas-Little Rock	1-0-0	1-0-0	0-0-0	0-0-0	1-0-0	0-0-0	1976
Auburn	60-11-0	18-4-0	10-4-0	32-3-0	49-8-0	11-3-0	2009
Ball State	4-0-0	1-0-0	0-0-0	3-0-0	3-0-0	1-0-0	2005
Boise State	2-0-0	0-0-0	0-0-0	2-0-0	1-0-0	1-0-0	2009
BYU	10-0-0	2-0-0	0-0-0	8-0-0	6-0-0	4-0-0	2004
Cal State Fullerton	2-4-0	0-1-0	0-0-0	2-3-0	0-0-0	2-4-0	2003
California Berkeley	1-0-0	0-0-0	0-0-0	1-0-0	1-0-0	0-0-0	1997
Centenary	27-1-0	14-0-0	10-1-0	3-0-0	27-1-0	0-0-0	2009
Central Michigan	2-0-0	2-0-0	0-0-0	0-0-0	0-0-0	2-0-0	2002
Clarion	0-1-0	0-0-0	0-0-0	0-1-0	0-0-0	0-1-0	1979
Colorado	3-0-0	1-0-0	2-0-0	0-0-0	3-0-0	0-0-0	1980
Colorado State	2-0-0	0-0-0	2-0-0	0-0-0	2-0-0	0-0-0	1980
Denver	8-2-0	3-0-0	0-1-0	5-1-0	7-2-0	1-0-0	2008
Eastern Kentucky	1-0-0	0-0-0	0-0-0	1-0-0	0-0-0	1-0-0	1979
Florida	29-54-0	13-9-0	6-22-0	10-23-0	24-42-0	5-12-0	2009
Furman	1-0-0	1-0-0	0-0-0	0-0-0	1-0-0	0-0-0	1976
George Washington	4-0-0	1-0-0	0-0-0	3-0-0	4-0-0	0-0-0	2008
Georgia	15-61-2	5-11-1	3-17-0	7-33-1	12-47-2	3-14-0	2009
Georgia College	1-0-0	0-0-0	0-0-0	1-0-0	1-0-0	0-0-0	1991
Houston Baptist	8-0-0	3-0-0	4-0-0	1-0-0	8-0-0	0-0-0	1991
Illinois	8-1-0	2-0-0	0-0-0	6-1-0	3-1-0	5-0-0	2007
Illinois-Chicago	11-1-0	6-0-0	0-0-0	5-1-0	8-1-0	3-0-0	2009
Illinois State	7-0-0	1-0-0	0-0-0	6-0-0	3-0-0	4-0-0	2002
Indiana of Pennsylvania	2-0-0	0-0-0	0-0-0	2-0-0	2-0-0	0-0-0	1992
Indiana State	2-0-0	2-0-0	0-0-0	0-0-0	1-0-0	1-0-0	1986
lowa	8-1-0	3-0-0	2-0-0	3-1-0	7-0-0	1-1-0	2009
lowa State	8-1-0	3-1-0	0-0-0	5-0-0	3-1-0	5-0-0	2006
Jacksonville State	5-0-0	4-0-0	1-0-0	0-0-0	4-0-0	1-0-0	1985
Kent State	5-0-0	2-0-0	0-0-0	5-0-0	1-0-0	4-0-0	2009
Kentucky	62-3-0	19-1-0	13-2-0	30-0-0	58-3-0	4-0-0	2009
Louisville	2-2-0	1-0-0	0-1-0	1-1-0	1-1-0	1-1-0	1982
Maryland	5-0-0	1-0-0	2-0-0	2-0-0	5-0-0	0-0-0	2003
Massachusetts	1-0-0	0-0-0	0-0-0	1-0-0	0-0-0	1-0-0	2001
Memphis State	4-1-0	3-0-0	1-1-0	0-0-0	4-1-0	0-0-0	1984
Michigan	10-13-0	4-1-0	0-5-0	6-7-0	5-2-0	5-11-0	2009
Michigan State	22-3-0	11-0-0	1-1-0	10-1-0	9-3-0	13-0-0	2009
Minnesota	13-0-0	4-0-0	1-0-0	8-0-0	5-0-0	8-0-0	2008
Miss. Univ. for Women	1-0-0	1-0-0	0-0-0	0-0-0	1-0-0	0-0-0	1977
Missouri	22-5-0	11-0-0	6-4-0	5-1-0	13-4-0	9-1-0	2008
Montana	1-0-0	0-0-0	0-0-0	1-0-0	1-0-0	0-0-0	1985
Montana State	1-0-0	0-0-0	0-0-0	1-0-0	1-0-0	0-0-0	1981
Nebraska	10-10-1	4-1-0	0-1-1	6-8-0	4-3-1	6-7-0	2007
New Hampshire	8-0-0	4-0-0	1-0-0	3-0-0	5-0-0	3-0-0	2005
New Mexico	1-2-0	1-0-0	0-1-0	0-1-0	1-2-0	0-0-0	1985
North Carolina	5-0-0	1-0-0	0-0-0	4-0-0	3-0-0	2-0-0	2009
North Carolina State	8-0-0	3-0-0	1-0-0	4-0-0	7-0-0	1-0-0	2009
North Carolina State	2-0-0	3-0-0	1-0-0	4-0-0 0-0-0	2-0-0	0-0-0	1980
Northern Illinois	4-0-0	0-0-0	0-0-0	4-0-0	2-0-0	2-0-0	1994
Ohio State	11-0-0	3-0-0	2-0-0	6-0-0 0 1 0	4-0-0	7-0-0	2009
Oklahoma	9-4-0	1-2-0	0-1-0	8-1-0	3-3-0	6-1-0	2009

All-Time Opponent Records

OPPONENT	OVERALL	HOME	AWAY	NEUTRAL	REGULAR SEASON	POSTSEASON	LAST MEETING
OPPONENT	W-L-T	W-L-T	W-L-T	W-L-T	W-L-T	W-L-T	LAST MEETING
Oklahoma State	5-0-0	4-0-0	0-0-0	1-0-0	1-0-0	4-0-0	1984
Oral Roberts	3-0-0	3-0-0	0-0-0	0-0-0	0-0-0	3-0-0	1982
Oregon	1-0-0	0-0-0	0-0-0	1-0-0	1-0-0	0-0-0	1981
Oregon State	9-6-1	1-1-0	1-1-1	7-4-0	1-2-0	8-4-1	2009
Penn State	15-17-0	7-2-0	1-5-0	7-10-0	9-12-0	6-5-0	2009
Pittsburgh	4-1-0	0-0-0	0-0-0	4-1-0	3-0-0	1-1-0	2005
Portland State	1-0-0	0-0-0	0-0-0	1-0-0	1-0-0	0-0-0	1981
Rhode Island	5-0-0	3-0-0	0-0-0	2-0-0	4-0-0	1-0-0	2002
Rutgers	1-0-0	0-0-0	0-0-0	1-0-0	0-0-0	1-0-0	2005
Southeast Missouri State	9-1-0	3-0-0	0-0-0	6-1-0	5-0-0	4-1-0	2009
Southern California	0-1-0	0-0-0	0-0-0	0-1-0	0-0-0	0-1-0	1979
Southern Illinois	2-0-0	2-0-0	0-0-0	0-0-0	0-0-0	2-0-0	1986
Southern Mississippi	2-0-0	2-0-0	0-0-0	0-0-0	2-0-0	0-0-0	1977
UL-Lafayette	1-0-0	1-0-0	0-0-0	0-0-0	1-0-0	0-0-0	1975
Southwest Missouri State	1-1-0	1-0-0	0-0-0	0-1-0	1-0-0	0-1-0	1979
Southwest Texas State	3-0-0	1-0-0	0-0-0	2-0-0	2-0-0	1-0-0	1980
Stanford	2-4-0	1-1-0	0-0-0	1-3-0	0-0-0	2-4-0	2009
Tennessee	1-0-0	0-0-0	1-0-0	0-0-0	1-0-0	0-0-0	1976
Texas	5-0-0	3-0-0	2-0-0	0-0-0	4-0-0	1-0-0	1981
Texas A&M	5-0-0	4-0-0	1-0-0	0-0-0	3-0-0	2-0-0	1980
Texas Woman's	10-0-0	4-0-0	4-0-0	2-0-0	10-0-0	0-0-0	2008
Towson State	2-0-0	0-0-0	0-0-0	2-0-0	1-0-0	1-0-0	2003
UTEP	1-0-0	0-0-0	0-0-0	1-0-0	1-0-0	0-0-0	1981
UCLA	3-17-1	1-1-0	0-4-0	2-12-1	2-4-0	1-13-1	2007
UC Santa Barbara	2-0-0	0-0-0	0-0-0	2-0-0	2-0-0	0-0-0	1997
Utah	2-26-0	2-2-0	0-9-0	0-15-0	2-5-0	0-21-0	2009
Utah State	4-1-0	2-0-0	0-0-0	2-1-0	2-0-0	2-1-0	2006
Washington	5-2-0	2-0-0	1-0-0	2-2-0	3-1-0	2-1-0	2008
West Virginia	9-0-0	4-0-0	1-0-0	4-0-0	6-0-0	3-0-0	2008
Western Michigan	3-0-0	1-0-0	0-0-0	2-0-0	3-0-0	0-0-0	2006
Wisconsin	2-0-0	0-0-0	0-0-0	2-0-0	1-0-0	1-0-0	1990
		230-50-3	91-107-2	291-192-2	422-209-5	187-147-2	

2010 opponents in **bold**



LSU

INTRO THIS IS LSU PREVIEW TIGERS COACHES REVIEW HISTORY RECORDS

All-Time Postseason Results

RECORDS

1975 AIAW Regional	Baton Rouge, La.	1st	79.74
	baton Rouge, La.	150	75.74
1976			
AIAW Regional AIAW Championships	Baton Rouge, La. Boone, N.C.	1st 23rd	99.90 96.40
AIAW championships	boone, N.C.	2510	50.40
1977			
AIAW Regional	Stillwater, Okla.	1st	134.25
AIAW Championships	Mt. Pleasant, Mich	14th	136.05
1978			
AIAW Regional	Baton Rouge, La.	1st	140.60
AIAW Championships	Seattle, Wash.	9th	137.70
1979			
AIAW Regional	Baton Rouge, La.	1st	137.55
AIAW Championships	State College, Pa.	11th	131.95
1980			
AIAW Regional	Baton Rouge, La.	1st	147.65
AIAW Championships	Baton Rouge, La.	6th	137.90
1981			
SEC Championships	Baton Rouge, La.	1st	141.10
SWAIAW Regional	Austin, Texas	2nd	144.15
AIAW Championships	Salt Lake City, Utah	11th	135.45
1982			
SEC Championships	Tuscaloosa, Ala.	Зrd	144.15
NCAA Regional	Gainesville, Fla.	Зrd	142.05
1983			
SEC Championships	Gainesville, Fla.	Зrd	176.70
NCAA Central Regional	Gainesville, Fla.	Зrd	182.65
NCAA Championships	Salt Lake City, Utah	6th	177.80
1984			
SEC Championships	Gainesville, Fla.	4th	173.20
1985 SEC Championships	Gainesville, Fla.	4th	180.50
NCAA Central Regional	Tuscaloosa, Ala.	2nd	181.50
-			
1986	Coinecville, Ela	4+b	176.60
SEC Championships NCAA Central Regional	Gainesville, Fla. Baton Rouge, La.	4th 1st	185.25
NCAA Championships	Gainesville, Fla.	9th	180.55
1007			
1987 SEC Championships	Athens, Ga.	4th	184.45
NCAA Central Regional	Tuscaloosa, Ala.	2nd	186.80
NCAA Championships	Salt Lake City, Utah	7th	181.50
1988			
SEC Championships	Tuscaloosa, Ala.	4th	187.40
NCAA Central Regional	Baton Rouge, La.	2nd	190.05
NCAA Championships	Salt Lake City, Utah	4th	187.90
1989			
SEC Championships	Gainesville, Fla.	4th	187.90
NCAA Central Regional	Tuscaloosa, Ala.	2nd	187.55
1990			
SEC Championships	Athens, Ga.	2nd	192.05
NCAA Central Regional	Minneapolis, Minn.	2nd	190.85
NCAA Championships	Corvallis, Ore.	6th	192.10
1991			
SEC Championships	Lexington, Ky.	Зrd	192.40
NCAA Central Regional	Auburn, Ala.	3rd	191.75
NCAA Championships	Tuscaloosa, Ala.	7th	188.60
1992			
SEC Championships	Baton Rouge, La.	5th	188.65
NCAA Central Regional	Columbia, Mo.	7th	184.85
1993			
SEC Championships	Tuscaloosa, Ala.	4th	192.900
NCAA Central Regional	Baton Rouge, La.	2nd	194.700
NCAA Championships	Corvallis, Ore.	7th(t)	193.425

1994			
SEC Championships	Auburn, Ala.	3rd	194.150
NCAA Central Regional	Tuscaloosa, Ala.	2nd	194.400
NCAA Championships	Salt Lake City, Utah	8th	193.225
1995			
SEC Championships	Gainesville, Fla.	2nd	196.125
NCAA Central Regional	Ann Arbor, Mich.	3rd	195.075
NCAA Championships	Athens, Ga.	9th	193.025
1996			
SEC Championships	Lexington, Ky.	5th	193.325
NCAA Central Regional	Baton Rouge, La.	3rd	194.525
NCAA central Regional	Daton Rouge, La.	Jiu	104.020
1997			
SEC Championships	Athens. Ga.	3rd	196.025
NCAA Central Regional	Ann Arbor, Mich.	3rd	196.175
NCAA Championships	Gainesville, Fla.	12th	193.825
1998			
SEC Championships	Baton Rouge, La.	Зrd	196.450
NCAA Central Regional	Tuscaloosa, Ala.	Зrd	195.250
NCAA Championships	Los Angeles, Calif.	9th	195.300
1999	T	411	105 335
SEC Championships	Tuscaloosa, Ala.	4th	195.325
NCAA Central Regional	Baton Rouge, La.	2nd	194.600
NCAA Championships	Salt Lake City, Utah	9th	194.475
2000			
SEC Championships	Gainesville. Fla.	2nd(t)	196.825
NCAA Central Regional	Tucson, Ariz.	2nd(t) 2nd	195.650
NCAA Championships	Boise, Idaho	9th	194.950
ne vi enampionsmps	Bolse, Idallo	500	131.330
2001			
SEC Championships	Birmingham, Ala.	4th	196.300
NCAA Northeast Regional	Ann Arbor, Mich.	Зrd	196.300
2			
2002			
SEC Championships	Birmingham, Ala.	4th	196.225
		401	
NCAA Central Regional	Baton Rouge, La.	1st	196.450
NCAA Central Regional NCAA Championships	Baton Rouge, La.	1st	196.450
NCAA Central Regional NCAA Championships 2003	Baton Rouge, La. Tuscaloosa, Ala.	1st 8th	196.450 195.850
NCAA Central Regional NCAA Championships 2003 SEC Championships	Baton Rouge, La. Tuscaloosa, Ala. Birmingham, Ala.	1st 8th 4th	196.450 195.850 195.650
NCAA Central Regional NCAA Championships 2003 SEC Championships NCAA West Regional	Baton Rouge, La. Tuscaloosa, Ala. Birmingham, Ala. Seattle, Wash.	1st 8th 4th 2nd	196.450 195.850 195.650 195.700
NCAA Central Regional NCAA Championships 2003 SEC Championships	Baton Rouge, La. Tuscaloosa, Ala. Birmingham, Ala.	1st 8th 4th	196.450 195.850 195.650
NCAA Central Regional NCAA Championships 2003 SEC Championships NCAA West Regional NCAA Championships	Baton Rouge, La. Tuscaloosa, Ala. Birmingham, Ala. Seattle, Wash.	1st 8th 4th 2nd	196.450 195.850 195.650 195.700
NCAA Central Regional NCAA Championships 2003 SEC Championships NCAA West Regional NCAA Championships 2004	Baton Rouge, La. Tuscaloosa, Ala. Birmingham, Ala. Seattle, Wash. Lincoln, Neb.	1st 8th 4th 2nd 10th	196.450 195.850 195.650 195.700 194.000
NCAA Central Regional NCAA Championships 2003 SEC Championships NCAA West Regional NCAA Championships 2004 SEC Championships	Baton Rouge, La. Tuscaloosa, Ala. Birmingham, Ala. Seattle, Wash. Lincoln, Neb. Duluth, Ga.	1st 8th 2nd 10th 3rd	196.450 195.850 195.650 195.700 194.000 197.275
NCAA Central Regional NCAA Championships 2003 SEC Championships NCAA West Regional NCAA Championships 2004	Baton Rouge, La. Tuscaloosa, Ala. Birmingham, Ala. Seattle, Wash. Lincoln, Neb. Duluth, Ga. Baton Rouge, La.	1st 8th 4th 2nd 10th	196.450 195.850 195.650 195.700 194.000
NCAA Central Regional NCAA Championships 2003 SEC Championships NCAA West Regional NCAA Championships 2004 SEC Championships NCAA Central Regional	Baton Rouge, La. Tuscaloosa, Ala. Birmingham, Ala. Seattle, Wash. Lincoln, Neb. Duluth, Ga.	1st 8th 4th 2nd 10th 3rd 1st	195.450 195.850 195.50 195.700 194.000 197.275 197.500
NCAA Central Regional NCAA Championships 2003 SEC Championships NCAA West Regional NCAA Championships 2004 SEC Championships NCAA Central Regional	Baton Rouge, La. Tuscaloosa, Ala. Birmingham, Ala. Seattle, Wash. Lincoln, Neb. Duluth, Ga. Baton Rouge, La.	1st 8th 4th 2nd 10th 3rd 1st	195.450 195.850 195.50 195.700 194.000 197.275 197.500
NCAA Central Regional NCAA Championships 2003 SEC Championships NCAA West Regional NCAA Championships 2004 SEC Championships NCAA Central Regional NCAA Championships	Baton Rouge, La. Tuscaloosa, Ala. Birmingham, Ala. Seattle, Wash. Lincoln, Neb. Duluth, Ga. Baton Rouge, La.	1st 8th 4th 2nd 10th 3rd 1st	195.450 195.850 195.50 195.700 194.000 197.275 197.500
NCAA Central Regional NCAA Championships 2003 SEC Championships NCAA West Regional NCAA Championships 2004 SEC Championships NCAA Central Regional NCAA Championships 2005	Baton Rouge, La. Tuscaloosa, Ala. Birmingham, Ala. Seattle, Wash. Lincoln, Neb. Duluth, Ga. Baton Rouge, La. Los Angeles, Calif.	1st 8th 2nd 10th 3rd 1st 7th	196.450 195.850 195.700 195.700 194.000 197.275 197.500 196.650
NCAA Central Regional NCAA Championships 2003 SEC Championships NCAA West Regional NCAA Championships 2004 SEC Championships NCAA Central Regional NCAA Championships 2005 SEC Championships	Baton Rouge, La. Tuscaloosa, Ala. Birmingham, Ala. Seattle, Wash. Lincoln, Neb. Duluth, Ga. Baton Rouge, La. Los Angeles, Calif. Duluth, Ga.	1st 8th 4th 2nd 10th 3rd 1st 7th 2nd	196.450 195.850 195.700 194.000 197.275 197.500 196.650
NCAA Central Regional NCAA Championships 2003 SEC Championships NCAA West Regional NCAA Championships 2004 SEC Championships NCAA Central Regional NCAA Championships SEC Championships SEC Championships NCAA Northeast Regional NCAA Championships	Baton Rouge, La. Tuscaloosa, Ala. Birmingham, Ala. Seattle, Wash. Lincoln, Neb. Duluth, Ga. Baton Rouge, La. Los Angeles, Calif. Duluth, Ga. Duluth, Ga.	1st 8th 4th 2nd 10th 3rd 1st 7th 2nd 1st	196.450 195.850 195.700 194.000 197.275 197.500 196.650 196.975 197.125
NCAA Central Regional NCAA Championships 2003 SEC Championships NCAA West Regional NCAA Championships 2004 SEC Championships NCAA Central Regional NCAA Championships 2005 SEC Championships NCAA Northeast Regional NCAA Championships 2006	Baton Rouge, La. Tuscaloosa, Ala. Birmingham, Ala. Seattle, Wash. Lincoln, Neb. Duluth, Ga. Baton Rouge, La. Los Angeles, Calif. Duluth, Ga. Durham, N.H. Auburn, Ala.	1st8th4th2nd10th3rd1st7th2nd1st9th	196.450 195.850 195.50 195.700 194.000 194.000 197.275 197.500 196.650 196.650 196.975 197.125 195.800
NCAA Central Regional NCAA Championships 2003 SEC Championships NCAA West Regional NCAA Championships 2004 SEC Championships NCAA Central Regional NCAA Championships 2005 SEC Championships NCAA Northeast Regional NCAA Championships 2006 SEC Championships	Baton Rouge, La. Tuscaloosa, Ala. Birmingham, Ala. Seattle, Wash. Lincoln, Neb. Duluth, Ga. Baton Rouge, La. Los Angeles, Calif. Duluth, Ga. Durham, N.H. Auburn, Ala.	1st 8th 4th 2nd 10th 3rd 1st 7th 2nd 1st 9th 4th	196.450 195.850 195.700 194.000 194.000 197.275 197.500 196.650 196.975 197.125 195.800
NCAA Central Regional NCAA Championships 2003 SEC Championships NCAA West Regional NCAA Championships 2004 SEC Championships NCAA Central Regional NCAA Championships 2005 SEC Championships NCAA Northeast Regional NCAA Championships 2006 SEC Championships NCAA Central Regional	Baton Rouge, La. Tuscaloosa, Ala. Birmingham, Ala. Seattle, Wash. Lincoln, Neb. Duluth, Ga. Baton Rouge, La. Los Angeles, Calif. Duluth, Ga. Durham, N.H. Auburn, Ala. Birmingham, Ala. Baton Rouge, La.	1st 8th 4th 2nd 10th 3rd 1st 7th 2nd 1st 9th 4th 2nd	196.450 195.850 195.700 194.000 197.275 197.500 196.650 196.975 197.125 195.800 195.825
NCAA Central Regional NCAA Championships 2003 SEC Championships NCAA West Regional NCAA Championships 2004 SEC Championships NCAA Central Regional NCAA Championships 2005 SEC Championships NCAA Northeast Regional NCAA Championships 2006 SEC Championships	Baton Rouge, La. Tuscaloosa, Ala. Birmingham, Ala. Seattle, Wash. Lincoln, Neb. Duluth, Ga. Baton Rouge, La. Los Angeles, Calif. Duluth, Ga. Durham, N.H. Auburn, Ala.	1st 8th 4th 2nd 10th 3rd 1st 7th 2nd 1st 9th 4th	196.450 195.850 195.700 194.000 194.000 197.275 197.500 196.650 196.975 197.125 195.800
NCAA Central Regional NCAA Championships 2003 SEC Championships NCAA West Regional NCAA Championships 2004 SEC Championships NCAA Central Regional NCAA Championships SEC Championships NCAA Championships 2005 SEC Championships NCAA Championships 2006 SEC Championships NCAA Central Regional NCAA Championships NCAA Central Regional NCAA Championships	Baton Rouge, La. Tuscaloosa, Ala. Birmingham, Ala. Seattle, Wash. Lincoln, Neb. Duluth, Ga. Baton Rouge, La. Los Angeles, Calif. Duluth, Ga. Durham, N.H. Auburn, Ala. Birmingham, Ala. Baton Rouge, La.	1st 8th 4th 2nd 10th 3rd 1st 7th 2nd 1st 9th 4th 2nd	196.450 195.850 195.700 194.000 197.275 197.500 196.650 196.975 197.125 195.800 195.825
NCAA Central Regional NCAA Championships 2003 SEC Championships NCAA West Regional NCAA Championships 2004 SEC Championships NCAA Central Regional NCAA Championships SEC Championships NCAA Championships NCAA Championships 2006 SEC Championships NCAA Central Regional NCAA Central Regional NCAA Championships 2006 SEC Championships NCAA Central Regional NCAA Championships 2007	Baton Rouge, La. Tuscaloosa, Ala. Birmingham, Ala. Seattle, Wash. Lincoln, Neb. Duluth, Ga. Baton Rouge, La. Los Angeles, Calif. Duluth, Ga. Durham, N.H. Auburn, Ala. Birmingham, Ala. Baton Rouge, La. Corvallis, Ore.	1st8th4th2nd10th3rd1st7th2nd1st9th4th2nd8th	196.450 195.850 195.50 195.700 194.000 194.000 197.275 197.500 196.650 196.650 195.800 195.800 195.825 195.650
NCAA Central Regional NCAA Championships 2003 SEC Championships NCAA West Regional NCAA Championships 2004 SEC Championships NCAA Central Regional NCAA Championships 2005 SEC Championships NCAA Northeast Regional NCAA Championships 2006 SEC Championships NCAA Central Regional NCAA Central Regional NCAA Championships 2007 SEC Championships	Baton Rouge, La. Tuscaloosa, Ala. Birmingham, Ala. Seattle, Wash. Lincoln, Neb. Duluth, Ga. Baton Rouge, La. Los Angeles, Calif. Duluth, Ga. Durham, N.H. Auburn, Ala. Birmingham, Ala. Baton Rouge, La. Corvallis, Ore. North Little Rock, Ark.	1st 8th 4th 2nd 10th 3rd 1st 7th 2nd 1st 9th 4th 2nd 8th 4th 2nd 8th	196.450 195.850 195.700 194.000 194.000 197.275 197.500 196.650 196.975 197.125 195.800 195.825 195.650
NCAA Central Regional NCAA Championships 2003 SEC Championships NCAA West Regional NCAA Championships 2004 SEC Championships NCAA Central Regional NCAA Championships 2005 SEC Championships NCAA Northeast Regional NCAA Championships 2006 SEC Championships NCAA Central Regional NCAA Championships 2006 SEC Championships NCAA Central Regional NCAA Championships 2007 SEC Championships NCAA Southeast Regional	Baton Rouge, La. Tuscaloosa, Ala. Birmingham, Ala. Seattle, Wash. Lincoln, Neb. Duluth, Ga. Baton Rouge, La. Los Angeles, Calif. Duluth, Ga. Durham, N.H. Auburn, Ala. Birmingham, Ala. Baton Rouge, La. Corvallis, Ore. North Little Rock, Ark. Morgantown, W. Va.	1st 8th 4th 2nd 10th 3rd 1st 7th 2nd 1st 9th 4th 2nd 8th 4th 2nd 2nd	196.450 195.850 195.700 194.000 194.000 197.275 197.500 196.650 196.975 197.125 195.800 195.825 195.550
NCAA Central Regional NCAA Championships 2003 SEC Championships NCAA West Regional NCAA Championships 2004 SEC Championships NCAA Central Regional NCAA Championships 2005 SEC Championships NCAA Northeast Regional NCAA Championships 2006 SEC Championships NCAA Central Regional NCAA Central Regional NCAA Championships 2007 SEC Championships	Baton Rouge, La. Tuscaloosa, Ala. Birmingham, Ala. Seattle, Wash. Lincoln, Neb. Duluth, Ga. Baton Rouge, La. Los Angeles, Calif. Duluth, Ga. Durham, N.H. Auburn, Ala. Birmingham, Ala. Baton Rouge, La. Corvallis, Ore. North Little Rock, Ark.	1st 8th 4th 2nd 10th 3rd 1st 7th 2nd 1st 9th 4th 2nd 8th 4th 2nd 8th	196.450 195.850 195.700 194.000 194.000 197.275 197.500 196.650 196.975 197.125 195.800 195.825 195.650
NCAA Central Regional NCAA Championships 2003 SEC Championships NCAA West Regional NCAA Championships 2004 SEC Championships NCAA Central Regional NCAA Championships 2005 SEC Championships NCAA Northeast Regional NCAA Championships 2006 SEC Championships NCAA Central Regional NCAA Championships 2006 SEC Championships NCAA Central Regional NCAA Championships 2007 SEC Championships NCAA Southeast Regional	Baton Rouge, La. Tuscaloosa, Ala. Birmingham, Ala. Seattle, Wash. Lincoln, Neb. Duluth, Ga. Baton Rouge, La. Los Angeles, Calif. Duluth, Ga. Durham, N.H. Auburn, Ala. Birmingham, Ala. Baton Rouge, La. Corvallis, Ore. North Little Rock, Ark. Morgantown, W. Va.	1st 8th 4th 2nd 10th 3rd 1st 7th 2nd 1st 9th 4th 2nd 8th 4th 2nd 2nd	196.450 195.850 195.700 194.000 194.000 197.275 197.500 196.650 196.975 197.125 195.800 195.825 195.550
NCAA Central Regional NCAA Championships 2003 SEC Championships NCAA West Regional NCAA Championships 2004 SEC Championships NCAA Central Regional NCAA Championships SEC Championships NCAA Northeast Regional NCAA Championships 2006 SEC Championships NCAA Central Regional NCAA Central Regional NCAA Championships 2007 SEC Championships NCAA Southeast Regional NCAA Southeast Regional NCAA Championships	Baton Rouge, La. Tuscaloosa, Ala. Birmingham, Ala. Seattle, Wash. Lincoln, Neb. Duluth, Ga. Baton Rouge, La. Los Angeles, Calif. Duluth, Ga. Durham, N.H. Auburn, Ala. Birmingham, Ala. Baton Rouge, La. Corvallis, Ore. North Little Rock, Ark. Morgantown, W. Va.	1st 8th 4th 2nd 10th 3rd 1st 7th 2nd 1st 9th 4th 2nd 8th 4th 2nd 2nd	196.450 195.850 195.700 194.000 194.000 197.275 197.500 196.650 196.975 197.125 195.800 195.825 195.550
NCAA Central Regional NCAA Championships 2003 SEC Championships NCAA West Regional NCAA Championships 2004 SEC Championships NCAA Central Regional NCAA Championships 2005 SEC Championships NCAA Championships 2006 SEC Championships NCAA Central Regional NCAA Championships 2007 SEC Championships 2007 SEC Championships NCAA Southeast Regional NCAA Southeast Regional NCAA Championships	Baton Rouge, La. Tuscaloosa, Ala. Birmingham, Ala. Seattle, Wash. Lincoln, Neb. Duluth, Ga. Baton Rouge, La. Los Angeles, Calif. Duluth, Ga. Durham, N.H. Auburn, Ala. Birmingham, Ala. Baton Rouge, La. Corvallis, Ore. North Little Rock, Ark. Morgantown, W. Va. Salt Lake City, Utah	1st8th4th2nd10th3rd1st7th2nd1st9th4th2nd8th4th2nd7th	196.450 195.850 195.50 195.700 194.000 194.000 197.275 197.500 196.650 196.650 195.825 195.800 195.825 195.650 195.650
NCAA Central Regional NCAA Championships 2003 SEC Championships NCAA West Regional NCAA Championships 2004 SEC Championships NCAA Central Regional NCAA Championships 2005 SEC Championships NCAA Championships NCAA Championships 2006 SEC Championships NCAA Championships 2007 SEC Championships NCAA Championships NCAA Championships 2007 SEC Championships NCAA Southeast Regional NCAA Southeast Regional NCAA Championships 2007 SEC Championships 2008 SEC Championships	Baton Rouge, La. Tuscaloosa, Ala. Birmingham, Ala. Seattle, Wash. Lincoln, Neb. Duluth, Ga. Baton Rouge, La. Los Angeles, Calif. Duluth, Ga. Durham, N.H. Auburn, Ala. Birmingham, Ala. Birmingham, Ala. Corvallis, Ore. North Little Rock, Ark. Morgantown, W. Va. Salt Lake City, Utah Duluth, Ga.	1st 8th 4th 2nd 10th 3rd 1st 7th 2nd 1st 9th 4th 2nd 8th 4th 2nd 7th 4th 2nd 7th	196.450 195.850 195.700 194.000 194.000 197.275 197.500 196.650 196.575 197.125 195.800 195.825 195.650 195.250 196.250 196.275
NCAA Central Regional NCAA Championships 2003 SEC Championships NCAA West Regional NCAA Championships 2004 SEC Championships NCAA Central Regional NCAA Championships 2005 SEC Championships NCAA Championships 2006 SEC Championships NCAA Central Regional NCAA Championships 2006 SEC Championships NCAA Central Regional NCAA Championships 2007 SEC Championships NCAA Southeast Regional NCAA Championships 2007 SEC Championships NCAA Championships 2008 SEC Championships 2008 SEC Championships	Baton Rouge, La. Tuscaloosa, Ala. Birmingham, Ala. Seattle, Wash. Lincoln, Neb. Duluth, Ga. Baton Rouge, La. Los Angeles, Calif. Duluth, Ga. Durham, N.H. Auburn, Ala. Birmingham, Ala. Baton Rouge, La. Corvallis, Ore. North Little Rock, Ark. Morgantown, W. Va. Salt Lake City, Utah Duluth, Ga. Baton Rouge, La.	1st8th4th2nd10th3rd1st7th2nd1st9th4th2nd8th4th2nd7th	196.450 195.850 195.700 194.000 194.000 197.275 197.500 196.650 196.550 195.800 195.825 195.650 195.550 196.250 196.275
NCAA Central Regional NCAA Championships 2003 SEC Championships NCAA West Regional NCAA Championships 2004 SEC Championships NCAA Central Regional NCAA Championships 2005 SEC Championships NCAA Championships 2006 SEC Championships NCAA Central Regional NCAA Central Regional NCAA Championships 2007 SEC Championships NCAA Southeast Regional NCAA Championships 2007 SEC Championships NCAA Championships NCAA Championships 2008 SEC Championships NCAA Championships NCAA Central Regional NCAA Championships	Baton Rouge, La. Tuscaloosa, Ala. Birmingham, Ala. Seattle, Wash. Lincoln, Neb. Duluth, Ga. Baton Rouge, La. Los Angeles, Calif. Duluth, Ga. Durham, N.H. Auburn, Ala. Birmingham, Ala. Baton Rouge, La. Corvallis, Ore. North Little Rock, Ark. Morgantown, W. Va. Salt Lake City, Utah Duluth, Ga. Baton Rouge, La. Athens, Ga.	1st 8th 4th 2nd 10th 3rd 1st 7th 2nd 1st 9th 4th 2nd 8th 4th 2nd 8th 4th 1st 3rd	196.450 195.850 195.700 194.000 194.000 197.275 197.500 196.650 196.975 197.125 195.800 195.825 195.650 195.950 196.255 196.255 196.255
NCAA Central Regional NCAA Championships 2003 SEC Championships NCAA West Regional NCAA Championships 2004 SEC Championships NCAA Central Regional NCAA Championships 2005 SEC Championships NCAA Northeast Regional NCAA Championships 2006 SEC Championships NCAA Central Regional NCAA Championships 2007 SEC Championships NCAA Southeast Regional NCAA Championships 2007 SEC Championships NCAA Southeast Regional NCAA Championships 2008 SEC Championships NCAA Central Regional NCAA Championships NCAA Championships NCAA Championships NCAA Central Regional NCAA Champ. Prelims NCAA Super Six 2009	Baton Rouge, La. Tuscaloosa, Ala. Birmingham, Ala. Seattle, Wash. Lincoln, Neb. Duluth, Ga. Baton Rouge, La. Los Angeles, Calif. Duluth, Ga. Durham, N.H. Auburn, Ala. Birmingham, Ala. Baton Rouge, La. Corvallis, Ore. North Little Rock, Ark. Morgantown, W. Va. Salt Lake City, Utah Duluth, Ga. Baton Rouge, La. Athens, Ga.	1st 8th 4th 2nd 10th 3rd 1st 7th 2nd 1st 9th 4th 2nd 8th 4th 2nd 8th 4th 1st 3rd	196.450 195.850 195.700 194.000 194.000 197.275 197.500 196.650 196.975 197.125 195.800 195.825 195.650 195.950 196.255 196.255 196.255
NCAA Central Regional NCAA Championships 2003 SEC Championships NCAA West Regional NCAA Championships 2004 SEC Championships NCAA Central Regional NCAA Championships 2005 SEC Championships NCAA Championships NCAA Championships 2006 SEC Championships NCAA Championships 2007 SEC Championships NCAA Championships 2007 SEC Championships NCAA Championships 2007 SEC Championships NCAA Championships 2008 SEC Championships NCAA Championships	Baton Rouge, La. Tuscaloosa, Ala. Birmingham, Ala. Seattle, Wash. Lincoln, Neb. Duluth, Ga. Baton Rouge, La. Los Angeles, Calif. Duluth, Ga. Durham, N.H. Auburn, Ala. Birmingham, Ala. Birmingham, Ala. Birmingham, Ala. Corvallis, Ore. North Little Rock, Ark. Morgantown, W. Va. Salt Lake City, Utah Duluth, Ga. Baton Rouge, La. Athens, Ga. Athens, Ga.	1st8th4th2nd10th3rd1st7th2nd9th4th2nd8th4th2nd7th4th1st3rd5th4th	196.450 195.850 195.700 194.000 194.000 194.000 196.550 196.550 195.800 195.825 195.650 195.250 196.250 196.275 196.575 196.350
NCAA Central Regional NCAA Championships 2003 SEC Championships NCAA West Regional NCAA Championships 2004 SEC Championships NCAA Central Regional NCAA Championships 2005 SEC Championships NCAA Championships NCAA Championships 2006 SEC Championships NCAA Central Regional NCAA Championships 2007 SEC Championships NCAA Contral Regional NCAA Championships 2007 SEC Championships NCAA Championships NCAA Championships 2008 SEC Championships NCAA Championships NCAA Championships NCAA Championships NCAA Championships NCAA Central Regional NCAA Champ. Prelims NCAA Super Six 2009 SEC Championships NCAA Central Regional	Baton Rouge, La. Tuscaloosa, Ala. Birmingham, Ala. Seattle, Wash. Lincoln, Neb. Duluth, Ga. Baton Rouge, La. Los Angeles, Calif. Duluth, Ga. Durham, N.H. Auburn, Ala. Birmingham, Ala. Baton Rouge, La. Corvallis, Ore. North Little Rock, Ark. Morgantown, W. Va. Salt Lake City, Utah Duluth, Ga. Baton Rouge, La. Athens, Ga. Athens, Ga. Nashville, Tenn. Columbus, Ohio	1st 8th 4th 2nd 10th 3rd 1st 7th 2nd 1st 9th 4th 2nd 1st 9th 4th 2nd 7th 9th 4th 2nd 5th 4th 1st 3rd 5th 4th 1st	196.450 195.850 195.700 194.000 194.000 194.000 196.650 196.650 196.650 195.800 195.825 195.650 195.550 196.275 196.275 196.575 196.350 196.350
NCAA Central Regional NCAA Championships 2003 SEC Championships NCAA West Regional NCAA Championships 2004 SEC Championships NCAA Central Regional NCAA Championships 2005 SEC Championships NCAA Championships 2006 SEC Championships NCAA Championships NCAA Championships 2007 SEC Championships NCAA Championships NCAA Championships 2007 SEC Championships NCAA Championships NCAA Championships NCAA Championships NCAA Championships NCAA Championships NCAA Championships NCAA Championships NCAA Champ. Prelims NCAA Super Six 2009 SEC Championships NCAA Central Regional NCAA Champ. Prelims NCAA Champ. Prelims	Baton Rouge, La. Tuscaloosa, Ala. Birmingham, Ala. Seattle, Wash. Lincoln, Neb. Duluth, Ga. Baton Rouge, La. Los Angeles, Calif. Duluth, Ga. Durham, N.H. Auburn, Ala. Birmingham, Ala. Birmingham, Ala. Baton Rouge, La. Corvallis, Ore. North Little Rock, Ark. Morgantown, W. Va. Salt Lake City, Utah Duluth, Ga. Baton Rouge, La. Athens, Ga. Athens, Ga. Nashville, Tenn. Columbus, Ohio Lincoln, Neb.	1st8th4th2nd10th3rd1st7th2nd1st9th4th2nd8th4th2nd7th5th4th1st3rd5th4th	196.450 195.850 195.700 194.000 194.000 197.275 197.500 196.650 196.975 195.800 195.825 195.500 195.950 196.255 196.255 196.350 196.350 196.355 196.350
NCAA Central Regional NCAA Championships 2003 SEC Championships NCAA West Regional NCAA Championships 2004 SEC Championships NCAA Central Regional NCAA Championships 2005 SEC Championships NCAA Championships NCAA Championships 2006 SEC Championships NCAA Central Regional NCAA Championships 2007 SEC Championships NCAA Contral Regional NCAA Championships 2007 SEC Championships NCAA Championships NCAA Championships 2008 SEC Championships NCAA Championships NCAA Championships NCAA Championships NCAA Championships NCAA Central Regional NCAA Champ. Prelims NCAA Super Six 2009 SEC Championships NCAA Central Regional	Baton Rouge, La. Tuscaloosa, Ala. Birmingham, Ala. Seattle, Wash. Lincoln, Neb. Duluth, Ga. Baton Rouge, La. Los Angeles, Calif. Duluth, Ga. Durham, N.H. Auburn, Ala. Birmingham, Ala. Baton Rouge, La. Corvallis, Ore. North Little Rock, Ark. Morgantown, W. Va. Salt Lake City, Utah Duluth, Ga. Baton Rouge, La. Athens, Ga. Athens, Ga. Nashville, Tenn. Columbus, Ohio	1st 8th 4th 2nd 10th 3rd 1st 7th 2nd 1st 9th 4th 2nd 1st 9th 4th 2nd 7th 9th 4th 2nd 5th 4th 1st 3rd 5th 4th 1st	196.450 195.850 195.700 194.000 194.000 194.000 196.650 196.650 196.650 195.800 195.825 195.650 195.550 196.275 196.275 196.575 196.350 196.350

LSU GYMNASTICS' FIRST TWO-TIME NATIONAL CHAMPION 2009 NCAA VAULT AND FLOOR EXERCISE CHAMPION LSU'S FIRST NCAA WOMAN OF THE YEAR FINALIST – 2009 FIVE-TIME NCAA FIRST-TEAM ALL-AMERICAN TWO-TIME SCHOLASTIC ALL-AMERICAN 2009 CENTRAL REGION GYMNAST OF THE YEAR 2008 SEC GYMNAST OF THE YEAR 2008 SEC ALL-AROUND CHAMPION 2008 AND 2009 SEC FLOOR CHAMPION THREE-TIME FIRST-TEAM ALL-SEC – 2007, 2008, 2009 SIX-TIME SEC GYMNAST OF THE WEEK TWO-TIME SEC COMMUNITY SERVICE TEAM MEMBER 114 CAREER INDIVIDUAL TITLES – MOST IN LSU HISTORY FIVE CAREER PERFECT 10.00 SCORES 2009 GYMNASTICS HONDA SPORTS AWARD FINALIST



NO.L

Gymnastics 2010 SCHEDULE

JANUARY MARYLAND 8 Baton Rouge, La. 7 p.m. LADY LUCK INVITATIONAL 15 Kentucky * at Las Vegas, Nev. 9 p.m. Arizona St. Missouri **AUBURN** * 22 Baton Rouge, La. 7 p.m. 29 Gainesville, Fla. Florida * 6 p.m. **FEBRUARY** ALABAMA * 5 Baton Rouge, La. 7 p.m. **7 p.m.** 7 p.m. **TEXAS WOMAN'S** 12 Baton Rouge, La. Fayetteville, Ark. 19 Arkansas * 6:30 p.m. 26 Georgia * Athens, Ga.

MARCH

24

ETTA	JAMES MEMORIAL MEET		
5	OREGON ST.	Baton Rouge, La.	7 p.m.
12 19	IOWA Centenary	Baton Rouge, La. Shreveport, La.	7 p.m. 6 p.m.
27 AP	SEC Championship	Jacksonville, Fla.	3 p.m.
		TND	TDA
10 22	NCAA Regional NCAA Champ Prelims	TBD Gainesville, Fla.	TBA TBA
23	NCAA Super Six Finals	Gainesville, Fla.	TBA

Gainesville, Fla.

* - Denotes a Conference Meet BOLD - Denotes a Home Meet

NCAA Event Finals

LSUsports.net/promotions

TBA

NCAA Super Six Appearances



