TABLE OF CONTENTS

2 Media Services

2003 PREVIEW

- 4 Season Preview
- 6 2002 Opponents
- 10 Scoring Guide

COACHING STAFF

12 D-D Breaux, Head Coach

- 14 Bob Moore, Assistant
- 15 Philip Ogletree, Assistant
- 16 Administration/Support Staff

THE 2002 LSUTIGERS

- 18 Brooke Cazeaux
- 19 Lindsay Beddow
- 20 Chelsea Richard
- 21 Kristin Uransky
- 22 Lauren Companioni
- 23 Rachel Franzella
- 24 Annie Gagnon
- 25 Jade Jenkins
- 26 Brittany Brown/April Burkholder
- 27 Megan Durning/Katherine Hilton
- 28 Kelly Lea/Rikki L'Heureux
- 29 Terin Martinjak/Lindsey Thompson
- 30 2002 Season In Review
- 32 2002 Final Team Stats

HISTORY

33 2002 Individual Meet-by-Meet Results

35

- 36 Athletic Honors
- 37 Academic Honors
- 38 Letterwinners
- 39 Record Book
- 40 Yearly Results
- 44 All-Time Opponent Records

45 THIS IS LSU

46 LSU Gymnastics

- 48 Pete Maravich Assembly Center
- 50 Campus Life
- 52 Academic Success
- 54 The City of Baton Rouge
- 56 Louisiana
- 58 LSU Greats
- 60 Prominent LSU Alumni
- 62 Athletic Facilities
- 64 www.LSUsports.net

UNIVERSITY

Location: Baton Rouge, La. Enrollment: 31,582 President: Dr. William L. Jenkins Chancellor: Dr. Mark A. Emmert Faculty Representative: Dr. Pat Culbertson Director of Athletics: Stanley "Skip" Bertman Senior Women's Administrator: Judy Southard Home Arena (capacity):

Pete Maravich Assembly Center (14,164) Nickname: Fighting Tigers Colors: Purple and Gold Conference: Southeastern

ATHLETIC DEPARTMENT

Sr. Assoc. Dir. of Athletics: Dan Radakovich Assoc. AD/Sr. Women's Admin.: Judy Southard Assoc. AD/Student Services: Bo Bahnsen Assoc. AD/Facilities: Jerry Blanchard Assoc. AD/Internal Operations: Verge Ausberry Assoc. AD/External Operations: Herb Vincent Assoc. AD/Business Affairs: Mark Ewing

SPORTS INFORMATION

Sports Information Director: Michael Bonnette Senior Associate SID: C. Kent Lowe Associate SID: Laurie Cannon Associate SID: Bill Franques Associate SID: Brian Miller Associate SID: Melissa Reynaud Publications Coordinator: Jason Feirman Graphic Artist: Marie Brewer Publication Student Assistants: David Hurd, Marco Piedy, Keith Robin

2003 LSU GYMNASTICS

Quick Facts

Photographer: Steve Franz Secretary: Pat Fredericks Student Assistants: Scott Dean, Michelle Fakier, Bill Martin, Jared Mathews, Patrick Meehan, Zac Schrieber, Jeff Schneider

GYMNASTICS STAFF

Head Coach: "D-D" Breaux (LSU,'76) Year at LSU: 26th Career/LSU Reg. Season Record: 289-159-5 (.645) Career/LSU Postseason Record: 121-96-2 (.558) Assistant Coaches: Bob Moore (Samford, '76) Phillip Ogletree (Georgia,'82) Gymnastics Secretary: Jennie Murphy Gymnastics SID: Laurie Cannon Manager: Roxanne Voorhies Student Trainer: Greg Penczek

ATHLETIC PHONE DIRECTORY

(area code 225) LSU Athletic Department: 578-8001 Sports Information: 578-8226 Sports Information Fax: 578-1861

Editor Laurie Cannon Layout & Design Marie Brewer Photography Steve Franz

Printing EBSCO Media - Birmingham, Ala.

The 2003 LSU Gymnastics Media Guide was produced by the LSU Sports Information Office on Power Macintosh G4 using QuarkXpress 5.0 and Adobe Photoshop 7.0.

1



The LSU Gymnastics team celebrates after winning the 2002 NCAA Central Regional Championship.

Media Services

MEDIA INFORMATION

The 2003 LSU gymnastics media guide is a source of information for the news media. Additional information, photographs and news releases are available upon request from the SID to accredited news media members. The Sports Information Office is located on the fifth floor of the LSU Athletic Administration Building.

MEDIA CREDENTIALS

Media credentials for all gymnastics meets should be requested at least 24 hours in advance by contacting Laurie Cannon at (225) 578-8226. Credentials may be picked up at the press will call located in the Southwest Corridor of the Pete Maravich Assembly Center or in advance at the LSU Sports Information Office located on the fifth floor of the LSU Athletic Administration Building.

MEDIA SERVICES

Media services include weekly press releases that include updated individual and team statistics. During the meets the Sports Information Office will provide programs including updated statistics, media guides and opponent information. Complete books, including final box scores, will be provided at least 15 minutes after the conclusion of the meet. For fax requests, please contact Laurie Cannon prior to the meet.

PRACTICES

Practices are held from 1:30-4:30 p.m. Monday through Friday. Interviews may be held following practice. All interviews involving coaches and student-athletes should be requested beforehand by contacting Laurie Cannon.

http://media.lsusports.net

Media can now access images for all LSU athletic teams, including action shots, heads shots, logos, etc. To gain access to the high-resolution pictures, e-mail Laurie Cannon. You will be assigned a login and password that will enable you to retrieve pictures. This service is for the media use only. Resale of these pictures is strictly prohibited.

INTERNET LSUsports.net

Mailing Address


LSU Sports Information P.O. Box 25095 Baton Rouge, LA 70894 Phone:(225) 578-8226 Fax:(225) 578-1861

Overnight Mailing Address

LSU Sports Information LSU Athletic Admin. Building North Stadium Dr. at Nicholson Dr. Baton Rouge, LA 70894 Phone:(225) 578-8226

SID CONTACT INFPRMATION

Gymnastics Contact: Laurie Cannon Work Phone:(225) 578-8226 Home Phone: (225) 924-3364 Email Address:lcannon1@lsu.edu Fax:(225) 578-1861



MEDIA LIST Newspapers

BATON ROUGE The Advocate P.O. Box 588 Baton Rouge, LA 70821 Exec. Sports Editor: Butch Muir Asst. Sports Editor: Matt Randolph Phone:(225) 383-1111 Fax:(225) 388-0318 E-mail:sports@theadvocate.com

LSU Daily Reveille Room 39, Hodges Hall,LSU Baton Rouge, LA 70803 Sports Editor: Jeff Powdrill Phone:(225) 578-8676 Fax:(225) 578-1698 E-mail:sports@reveille.stumedia.lsu.edu

NEW ORLEANS

Times-Picayune 3800 Howard Avenue New Orleans, LA 70140 Sports Editor: Steve Rocca Phone:(504) 826-3405 Fax:(504) 826-3401 E-mail:sports@timespicayune.com

OTHER NEWSPAPERS

The Shreveport Times 222 Lake Street Shreveport, LA 71130 Sports Editor: John McCloskey Phone:(318) 459-3300 Fax:(318) 459-3301 E-mail:sports@shreveporttimes.com

Lake Charles American Press P.O. Box 2893 Lake Charles, LA 70602 Sports Editor: Scooter Hobbs Phone:(337) 494-4040 Fax:(337) 439-4036 E-mail:sports@americanpress.com

Alexandria Daily Town Talk P.O. Box 7558 Alexandria, LA 71301 Sports Editor: John Marcase Phone:(318) 487-6351 Fax:(318) 487-6315 E-mail:sports@thetowntalk.com

Monroe News-Star 411 No. Fourth Street Monroe, LA 71201 Sports Editor: Barry Johnson Phone:(318) 362-0267 Fax:(318) 362-0273 E-mail:sports@gannett.com

Lafayette Daily Advertiser P.O. Box 3268 Lafayette, LA 70502 Sports Editor: Bruce Brown Phone:(337) 289-6303 Fax:(337) 289-6443 E-mail:bbrown@theadvertiser.com

Opelousas Daily World P.O. Box 1179 Opelousas, LA 70570 Sports Editor: Tom Dodge Phone:(318) 942-4971 Fax:(318) 948-6572 E-mail: tomdodge@dailyworld.com

Television Stations

BATON ROUGE WAFB-TV (CBS Affiliate - Channel 9) 844 Government Street Baton Rouge, LA 70802 Sports Director: Steve Schneider Reporter: Jacques Doucet Phone:(225) 336-8891 Fax:(225) 379-7880 E-mail: wafbsports@raycommedia.com

WBRZ-TV (ABC Affiliate - Channel 33) P.O. Box 2906 Baton Rouge, LA 70821 Sports Director: Joe Aiello Reporters: Nick Foley, Michael Cauble Phone:(225) 336-2361 Fax:(225) 336-2347 E-mail: Jaiello@wbrz.com

Tiger Television (LSU Campus Station) Hodges Hall,LSU Baton Rouge, LA 70894 Phone:(225) 578-8687 Fax:(225) 578-1698

Specialty Media

Tiger Rag P.O. Box 496 Baton Rouge, LA 70821-0496 Editor: Greg LaRose Phone:(225) 383-5271 Fax:(225) 343-4785 E-mail:glarose@I-55.com

Purple & Gold 4919 Jamestown Avenue, Suite 203 Baton Rouge, LA 70808 Editor: Scott McKay Phone:(225) 926-6300 Fax:(225) 231-1879 E-mail:scott@purpleandgold.com


LSU Communications

RADIO LSU Radio Network P.O. Box 25095 Baton Rouge, LA 70894 Director: Jim Hawthorne Phone:(225) 578-1882 Fax:(225) 578-1861


TELEVISION

LSU Electronic Media P.O. Box 25095 Baton Rouge, LA 70894 Director: Kevin Wagner Asst. Director: John Schiebe Phone:(225) 578-1797 Fax:(225) 578-1861

2003 LSU GYMNASTICS



Season Preview



Building



Jade Jenkins

Building confidence and finding consistency are LSU head coach D-D Breaux's first two goals for her 2003 team. Even though LSU is coming off one of the finest seasons in Tiger history, one that saw the team claim their first NCAA Regional title in 16 years and finish the year ranked eighth in the nation,LSU will be without the services of the sixmember senior class that anchored the Tigers lineup a year ago. However, what LSU lacks in experience this season it makes up in youthful enthusiasm as the Tigers welcome eight fresh faces to a team that already includes one senior, three juniors and four sophomores. "We are going to have to be patient with this young team," said Breaux."We aren't necessarily going to put all our difficulty in every time we hit the floor. We intend to start slow and work on building confidence, which I believe will lead to consistency. If we can do that I believe this team has the potential to be very good late in the season when it really counts."

The Returning Squad

With just four upperclassmen dotting the LSU roster the Tiger gymnastics team will look to lone senior, Brooke Cazeaux, to lead its youthful squad. A co-captain, Cazeaux returns for her final season as one of the Tigers' most consistent bar and floor performers from a year ago.

A trio of juniors will add experience to the LSU lineup as Kristin Uransky, Lindsay Beddow and Chelsea Richard all return for their third season.

Earning All-America accolades on the bars in 2002, Uransky should again be a weapon on that event, as well as the vault, where she averaged an impressive 9.802 last season.

Beddow, a solid two-event competitor for the Tigers last season, should again see action on both the bars and beam.

A floor specialist in 2002, Richard will likely snag a starting spot in the lineup again after averaging a 9.793 on the event a year ago.

All-American and co-captain Lauren Companioni will headline the group of returning underclassmen that also includes Rachel Franzella, Jade Jenkins and Annie Gagnon.

Companioni earned All-America honors after finishing ninth on the floor at the NCAA Championships. Companioni's accolades were not limited to the floor, as she was also a staple in the Tigers' vault and beam lineups. After an impressive fall training session Companioni is expected to add the bars to her repertoire this year which should make her one of the top all-around threats in the SEC.

Countless hours in the gym during the off-season have paid off for Jenkins and Gagnon,who should also be factors in the all-around this season. Jenkins saw action on the vault and beam last year, while Gagnon served in a backup role on the floor.

The Newcomers

Breaux welcomes eight newcomers to the team in freshmen Brittany Brown, April Burkholder,



Megan Durning, Kelly Lea, Rikki L'Heureux, Terin Martinjak, Lindsey Thompson and sophomore Katherine Hilton.

Expected to be an immediate contributor in the all-around, Burkholder comes to Baton Rouge as a three-time Junior Olympic national champion. Brown, Martinjak and Thompson could also figure into the all-around picture, while Durning will be a factor in the vault, beam and floor lineups.

Lea has been hampered by nagging injuries since arriving on campus, but should also be a contender in the allaround when healthy. L'Heureux will be a major part of the Tigers' vault lineup with her 10.0 start value on that event and should also contribute on the other three events. Hilton, the lone sophomore in the group, will most likely see action on the bars and beam for the Tigers.

The Schedule

LSU will be challenged with one of the most difficult schedules in the country in 2003, as the Lady Tigers are slated to go head-to-head with four teams that finished among the top-five at the NCAA Championships a year ago, and two additional teams that finished in the nation's top-15.

"We have a great schedule," said Breaux."We are bombarded with top-10 teams. I believe that by going against the best teams in the nation week in and week out it will make us one of the best teams by the end of the season."

On the road for the first three meets of the season,LSU will open up competition Jan.10 at the Bahamas Breeze Invitational, before traveling to Kentucky Jan.16 and Auburn Jan.24.

The Lady Tigers then begin their home schedule with two straight meets at the Pete Maravich Assembly Center as the Tigers host Denver on Jan.31 and Florida on Feb. 7.

Following the Florida contest LSU begins the toughest part of its regular season schedule as it takes on defending national champion, Alabama, and twotime Big 12 Conference champion, Nebraska, on the road in consecutive weeks.

LSU then returns to the friendly confines of the PMAC for its final two home meets of the season as the Tigers welcome first-year team Arkansas and 2002 NCAA runner-up Georgia on Feb. 28 and March 7, respectively.


The Tigers will conclude the regular



season with two road trips, the first to perennial powerhouse Utah on March 14 and the second to in-state foe Centenary on March 21.

For the third straight year Bartow Arena in Birmingham, Ala.will play host to the SEC Championships. This year's conference meet is scheduled for March 29 and will, for the first-time in SEC history, feature seven teams as the Lady Razorbacks join the conference this season.

The NCAA Regionals are set for April 12 and the gymnastics season will conclude April 24-26 in Lincoln, Neb., as the Cornhuskers host the NCAA Championships at the Bob Devaney Sports Center.



Opponents

ILLINOIS

PREVIEW

Jan. 10 at Bahamas Breeze Invitational, Nassau, Bahamas

QUICK FACTS Location: Urbana-Champaign, III.

Enrollment:36,000

Nickname: Fighting Illini



Colors: Orange and Blue Conference: Big Ten Athletic Director: Ron Guenther Home Arena (capacity): Huff Hall (4,500) Head Coach: Bob Starkell Record at School:16-39 (three years) Career Record:16-39 (three years) Assistant Coaches: Kim Mazza, Becky Ashton 2002 Record:6-16 2002 Conference Finish:6th 2002 Regional/National Finish:N/A Letterwinners Retuning/Lost:9/3 Gymnastics SID: Derek Neal Office Phone:(217) 244-4982 Fax:(217) 333-5540 Website:www.fightingillini.com Series vs. LSU:LSU leads 7-1

SCHEDULE

Dec. 13 Jan.11 Jan.17 Jan.26 Feb. 1	Mixed Pairs Meet at Bahamas Breeze Invitational Auburn, Ball State, Northern Illinois at Illinois State Ohio State
Feb. 8 Feb. 15 Feb. 22 March 1 March 8 March 16 March 16 March 29 April 12 April 12	at SE Missouri State Minnesota,UIC, Illinois State at Michigan State Invitational at Denver Iowa at Illinois State Meet Big Ten Championships NCAA Regional Championships NCAA Championships
7101112120	No. V Onampionampa

CLASS

Sr.

So.

So.

Jr.

Fr.

Sr.

Sr.

Jr.

Sr.

Fr.

So.

So.

So.

Fr.

Jr.

So.

Fr. So. HOMETOWN

Oshkosh, Wisc.

Knoxville, Tenn.

Champaign, Ill.

Clearwater, Fla.

Lafayette, Colo.

Westchester, III.

Long Grove, III.

Glen Ellyn, Ill.

Evansville, Ind

Libertyville, III.

Wheaton, III.

Northport, Ala.

Fantontown,N.J.

Maple Grove, Minn.

Worthington, Ohio

Mendota Hts., Minn.

St. Petersburg, Fla.

St. Petersburg, Fla.

ROSTER

NAME
Michelle Buranich
Jessica Cole
Margaret Dann
Sara Dumich
Emily Earle
Jana Gallagher
Karen Hawley
Kara Kapernekas
Amanda Kaufman
Kim Kirzow
Katie Kopren
Kim Moradi
Lauren Newcomb
Lauren Petric
Lindsay Ransom
Laura Ruffalo
Katie Wild
Ashley Williams

MARYLAND

Jan. 10 at Bahamas Breeze Invitational, Nassau, Bahamas

OLIICK FACTS

Location: College Park, Md. Enrollment:33,006 Nickname: Terrapins, Terps Colors: Red, White, Black and Gold Conference: East Atlantic Gymnastics League Athletic Director: Deborah A. Yow Home Arena (capacity): Comcast Center (17,900) Head Coach: Bob Nelligan Record at School:392-334-2 (24 years) Career Record: 392-334-2 (24 years) Assistant Coaches: Wendy Marshall 2002 Record:16-7 2002 Conference Finish:3rd 2002 Regional/National Finish:N/A Letterwinners Retuning/Lost:9/5 Gymnastics SID: Shaili Shah Office Phone:(301) 314-1483 Fax:(301) 314-9094 Website:www.umterps.com Series vs. LSU:LSU leads 4-0

SCHEDULE

Jan.10	at Bahamas Breeze Invitational
Jan.17	at North Carolina State, Ohio State
Jan.25	Temple
Jan.31	at Georgia
Feb. 8	at Governor's Cup
Feb. 14	West Virginia
Feb. 22	Texas Woman's, James Madison, Temple
March 1	George Washington
March 8	George Washington, Pennsylvania
March 12	at George Washington
March 15	Rutgers
March 22	at Towson
April 12	NCAA Regionals
April 24-26	NCAA Championships

ROSTER

IAME	CLASS	HOMETOWN
eah Brill	Fr.	Lancaster, Pa.
Stacey Celenski	Jr.	Farmingdale, N.Y.
Gillian Cote	Sr.	Fredericksburg, Va.
Catherine Gardner	Jr.	Chelmsford, Mass.
Sarah Hoenig	So.	Seaford, N.Y.
(it Johnson	Sr.	Virginia Beach, Va.
Alyssa Mealey	Sr.	Bensalem, Pa.
isa Mealey	Sr.	Bensalem, Pa.
Ashley Oberdorff	Fr.	York, Pa.
Mandy Pascual	Fr.	Aiea, Hawaii
Christina Samwell	Sr.	Gaithersburg, Md.
atherine Schroeder	So.	Carrollton, Texas
Rachel Sibert	So.	Austin, Texas
equita Williams	Fr.	Philadelphia, Pa.

KENTUCKY

Jan.17 at Lexington, Ky.

Enrollment:34,182

Location: Lexington, Ky.

QUICK FACTS



Nickname: Wildcats Colors: Blue and White Conference: Southeastern Athletic Director: Mitch Barnhart Home Arena (capacity): Memorial Coliseum (8,700) Head Coach: Leah Little Record at School:186-335-1 (27 years) Career Record:186-335-1 (27 years) Assistant Coaches: Hajile "Mo" Muhammad, Robin Ewing 2002 Record:9-14-1 2002 Conference Finish: T-5th 2002 Regional/National Finish:5th/23rd Letterwinners Retuning/Lost:11/3 Gymnastics SID: Chris Weinman Office Phone:(859) 257-3638 Fax:(859) 323-4310 Website:www.ukathletics.com Series vs. LSU:LSU leads 44-3

SCHEDULE 12

1 10	Constant March in stand
Jan.10	George Washington
Jan.17	LSU, Centenary
Jan.24	at Florida, Minnesota, Bowling Green
Jan.31	Brigham Young
Feb. 7	Arkansas, UIC, Texas Woman's
Feb. 14	Georgia
Feb. 21	at Auburn
Feb. 28	at BYU
March 8	at Alabama
March 14	Denver, SE Missouri State
March 22	at Arizona State
March 29	SEC Championships
April 12	NCAA Regionals
April 24-26	NCAA Championships

ROSTER NAME Kar

NAME	CLASS	HOMETOWN
Karla Adelt	Sr.	Englewood, Colo.
Lindsay Cameron	So.	Cookeville, Tenn.
Michelle Gales	So.	Atlanta, Ga.
Julia Gore	Sr.	Pflugerville, Texas
Julie Joy	Jr.	Villa Park, Ill.
Stacy O'Keefe	Fr.	Littleton, Colo.
Kara Prestigiacomo	So.	Atlanta, Ga.
Krista Prestigiacomo	So.	Atlanta, Ga.
Aronda Primault	So.	Canton, Ohio
Krista Roemerman	Fr.	Middletown, Ohio
Jennifer Simmons	Sr.	Pasadena, Texas
Mindy Smith	Sr.	Borden, Ind.
Bethany Strauch	Fr.	Lawrenceville, Ga.
Melanie Zaharias	Jr.	Lakewood, Colo.

AUBURN

Jan.24 at Auburn, Ala.

Enrollment:21,775

QUICK FACTS Location: Auburn, Ala.



Nickname: Tigers Colors: Burnt Orange and Navy Blue Conference: Southeastern Athletic Director: David Housel Home Arena (capacity): Beard-Eaves Memorial Coliseum (10,500) Head Coach: Jeff Thompson Record at School:14-26 (three years) Career Record:14-26 (three years) Assistant Coaches: Jay Ronayne, Rachelle Fruge' Thompson 2002 Record:8-9 2002 Conference Finish: T-5th 2002 Regional/National Finish:N/A Letterwinners Retuning/Lost:8/7 Gymnastics SID: Alisa Brydson Office Phone:(334) 844-9807 Fax:(334) 844-9182 Website:www.auburntigers.com Series vs. LSU:LSU leads 45-8

SCHEDULE

Jan.10-12	at Michigan State Invitational
Jan.17	at Illinois
Jan.19	at Illinois-Chicago
Jan.24	LSU
Jan.31	NC State
Feb. 8	at Georgia
Feb. 14	Arkansas, Missouri, Centenary
Feb. 21	Kentucky
Feb. 28	at Alabama
March 7	at Florida
March 21	at Alabama
March 29	SEC Championships
April 12	NCAA Regionals
April 24-26	NCAA Championships

ROSTER

NAME	CLASS	HOMETOWN
Kristi Boyte	Jr.	Monroe, La.
Lisa Clark	So.	Philadelphia, Pa.
Danielle Holtz	Fr.	Bradenton, Fla.
Annie Jenkins	So.	Virginia Beach, Va.
Natica Johnson	Fr.	Vicksburg, Miss.
Cheryl Lancaster	Sr.	Houston, Texas
Hannah Littrell	Jr.	Decatur, Ala.
Olivia McDaniel	Fr.	Landrum,S.C.
Robin O'Rear	So.	Montgomery, Ala.
Mary Nell Pate	Sr.	Columbus, Ga.
Courtney Puckett	So.	Lilburn, Ga.
Kayce Stein	So.	Loganville, Ga.
Kristin Thorne	So.	Sugar Land, Texas

DENVER

Jan.31 at Baton Rouge

QUICK FACTS

Location: Denver, Colo. Enrollment:9,385 Nickname: Pioneers Colors: Crimson and Gold Conference: Independent Athletic Director: Dr. M. Dianne Murphy Home Arena (capacity): Hamilton Gymnasium (2,500), Magness Arena (7,000) Head Coach: Melissa Kutcher Record at School:78-27 (four years) Career Record:78-27 (four years) Assistant Coaches: John Figueroa, Carl Leland 2002 Record:19-5 2002 Conference Finish:N/A 2002 Regional/National Finish:3rd/N/A Letterwinners Retuning/Lost:11/13 Gymnastics SID: Derek Nagy Office Phone: (303) 871-3800 Fax:(303) 871-3890 Website:www.DenverPioneers.com Series vs. LSU:LSU leads 4-1

SCHEDULE

Jan.10	at Arkansas
Jan.18	Stanford
Jan.25	Penn State, Iowa State
Jan.31	at LSU
Feb. 8	Alabama, Air Force
Feb. 15	at Florida, Iowa State
⁻ eb. 22	Michigan
Feb. 24	at Air Force
March 1	Western Michigan, Illinois, Air Force
March 7	at Oregon State, Seattle Pacific
March 15	at Kentucky
March 22	West Virginia, Arizona
April 12	NCAA Regional
April 24-26	NCAA Championships

ROSTER N

A

VAME	CLASS	HOMETOWN
Karyssa Ancellotti	So.	Sugarland, Texas
Emily Blankhead	Jr.	Houston, Texas
_indsay Fitzgerald	Jr.	Spring, Texas
Vichelle Kasuga	Sr.	Defiance, Ohio
Jessica Kennedy	So.	West Chester, Pa.
Rose Kiernan	Jr.	Aspen, Colo.
Stephanie Lorber	So.	San Carlos, Calif.
Jamie Martini	Sr.	Houston, Texas
Velanie Schiff	Jr.	Highland Park,N.J.
Ashley Shible	Jr.	Palm Harbor, Fla.
Cassidy Willingham	Fr.	South Bend, Ind.
Courtney Young	So.	Colorado Springs, Colo.
Jacquelin Young	Sr.	Colorado Springs, Colo.

FLORIDA

Feb. 7 at Baton Rouge

QUICK FACTS

Location: Gainesville, Fla. Enrollment:45,937 Nickname: Gators Colors: Orange and Blue Conference: Southeastern Athletic Director: Jeremy Foley Home Arena (capacity): O'Connell Center (11,120) Head Coach: Rhonda Faehn Record at School: First season Career Record: First Season Assistant Coaches: Randy Lane, Paul Colombo 2002 Record:14-11 2002 Conference Finish: Southeastern 2002 Regional/National Finish:2nd/10th Letterwinners Retuning/Lost:10/2 Gymnastics SID: Mary Howard Office Phone:(352) 375-4683, ext. 6100 Fax:(352) 375-4809 Website:www.GatorZone.com Series vs. LSU: Florida leads 39-22

SCHEDULE

OTTEDOLL	
lan.11	at Super Six Challenge
lan.17	at Arkansas
lan.24	Kentucky, Bowling Green, Minnesota
lan.31	Rhode Island, George Washington, Washington
eb. 7	at LSU
eb. 14	Denver, Iowa State
-eb. 21	Alabama
-eb. 28	at Georgia
March 7	Auburn
March 14	at Penn State, Temple, Yale
March 16	at West Virginia, New Hampshire, Cornell
March 21	Utah
March 29	SEC Championships
April 12	NCAA Regionals
April 24-26	NCAA Championships

ROSTER NAMF

NAME	CLASS	HOMETOWN
Jenny Carow	Sr.	New Berlin, Wisc.
Erinn Dooley	RS-So.	Gaithersburg, Md.
Becki Hatter	Fr.	Konawa, Okla.
Kelly Hesbeens	Sr.	Palm Coast, Fla.
Alecia Ingram	RS-So.	Knoxville, Tenn.
Beth Kleiman	Fr.	Evanston, III.
Linsey Minor	Sr.	Englewood, Colo.
Erin Pendleton	Jr.	Chesapeake, Va.
Erin Riley	Fr.	Port Reading, N.J.
Kimberly Schatz	So.	Lutz, Fla.
Amanda Stroud	Fr.	Blue Springs, Mo.
Kristen Stucky	Jr.	Menomonee Falls, Wisc.
Orley Szmuch	So.	Los Angeles, Calif.
Kara Waterhouse	Jr.	Duluth, Minn.
Jacqui Williams	Sr.	Gainesville, Fla.



GY MNASTICS 2003 LSU

Opponents

ALABAMA

Feb. 14 at Tuscaloosa, Ala.

Enrollment:18,700

Nickname: Crimson Tide

QUICK FACTS Location: Tuscaloosa, Ala.



Colors: Crimson and White Conference: Southeastern Athletic Director: Mal Moore Home Arena (capacity): Coleman Coliseum (15,043) Head Coach: Sarah Patterson Record at School:311-64-4 (24 years) Career Record:311-64-4 (24 years) Assistant Coaches: David Patterson, Bryan Raschilla 2002 Record:31-3 2002 Conference Finish:2nd 2002 Regional/National Finish:1st/1st Letterwinners Retuning/Lost:7/9 Gymnastics SID: Roots Woodruff Office Phone:(205) 348-2088 Fax:(205) 348-8841 Website:www.rolltide.com Series vs. LSU: Alabama leads 8-62-2

SCHEDULE

Jan.11	at Super Six Challenge
Jan.18	at Georgia
Jan.24	at Arkansas
Jan.26	at Nebraska
Jan.31	Michigan
Feb. 8	at Denver
Feb. 14	LSU
Feb. 21	at Florida
March 1	Auburn
March 8	Kentucky
March 15	Georgia
March 21	at Auburn
March 29	SEC Championships
April 12	NCAA Regionals
April 24-25	NCAA Championships

CLASS

ROSTER

8

NAME	CLASS
Mari Bayer	Fr.
Alexis Brion	So.
Rachel Delahoussaye	Fr.
Dana Filetti	Fr.
Lauren Holdefer	Jr.
Shannon Hrozek	So.
Stephanie Kite	Jr.
Ashley Miles	Fr.
Dana Pierce	Fr.
Lauren Pruitt	Fr.
Michelle Reeser	So.
Jeana Rice	Jr.
Kristin Sterner	Sr.
Larissa Stewart	Fr.

HOMFTOWN San Jose, Calif. Virginia Beach, Va. Mandeville, La. Chesapeake, Va Northport, Ala. The Woodlands, Texas Austin, Texas San Antonio, Texas Advance, Ind. Decatur, Ala. Monroe, La. Longwood, Fla.

Ionia, Mich. Healdton, Okla

NEBRASKA

Feb. 23 at Masters Classic, Lincoln, Neb.

QUICK FACTS

Location: Lincoln, Neb. Enrollment:25,000 Nickname: Cornhuskers, Huskers Colors:Scarlet and Cream Conference: Big 12 Athletic Director: Bill Byrne Home Arena (capacity): Devaney Center (13,500) Head Coach: Dan Kendig Record at School:222-78-1 (10 years) Career Record:335-190-2 (20 years) Assistant Coaches: Danna Durante, Adrian Burde 2002 Record:23-8 2002 Conference Finish:1st 2002 Regional/National Finish:1st/5th Letterwinners Retuning/Lost:10/2 Gymnastics SID: Josh Maxson Office Phone:(402) 472-0229 Fax:(402) 472-2005 Website:www.huskers.com Series vs. LSU:LSU leads 8-4-1

SCHEDULE

CONFEDER	
Jan. 4	Georgia
Jan.11	at Super Six Challenge
Jan.18	at Iowa
Jan.24	at Missouri
Jan.26	Alabama
Feb. 1	Oklahoma
Feb. 7	at Iowa State
Feb. 14	Ohio State
Feb. 23	Masters Classic
March 1	at Penn State
March 14	at Michigan
March 23	Iowa State
March 29	Big 12 Championships
April 12	NCAA Regionals
April 24-26	NCAA Championships

ROSTER

NAME	CLASS	HOMETOWN
Gina Bruce	Jr.	Champlin, Minn.
Tiffany Byrd	Jr.	Orlando, Fla.
Jen French	Sr.	Greensboro, N.C.
Carrie Gloudemans	Fr.	Neenah, Wisc.
Brandy Goodman	So.	Norwood, Ohio
Tami Harris	Jr.	Virginia Beach, Va.
Julie Houk	Sr.	Hamilton, Ohio
A.J. Lamb	Sr.	Lincoln, Neb.
Libby Landgraf	Jr.	Ft. Collins, Colo.
Jamie Saas	So.	Aurora, III.
Richelle Simpson	Jr.	Toronto, Ontario
Jess Wertz	Sr.	Lebanon, Ohio

ARKANSAS

Feb. 28 at Baton Rouge

QUICK FACTS

Location: Fayetteville, Ark. Enrollment:16,035 Nickname: Lady Razorbacks Colors: Cardinal and White Conference: Southeastern Athletic Director: Bev Lewis Home Arena (capacity): Barnhill Arena (9,000) Co-Head Coaches: Mark and Renee Cook Record at School: First Season Career Record:56-25-2 Assistant Coaches: Todd Henry 2002 Record: First season 2002 Conference Finish:N/A 2002 Regional/National Finish:N/A Letterwinners Retuning/Lost:N/A Gymnastics SID: Dr. Bill Smith Office Phone:(479) 575-3618 Fax:(479) 575-7410 Website:www.ladybacks.com Series vs. LSU: First meeting

SCHEDULE Ja

COLLEDOLL	
Jan.10	Denver
Jan.17	Florida
Jan.24	Alabama
Feb. 2	at UCLA, Washington, CS-Fullerton
Feb. 7	at Kentucky
Feb. 14	at Auburn
Feb. 21	Georgia
Feb. 28	at LSU
March 8	at West Virginia
March 14	Missouri
March 29	SEC Championships
April 12	NCAA Regionals
April 24-26	NCAA Championships

ROSTER N

NAME	CLASS	HOMETOWN
Tiffany Berry	Fr.	Ocoee, Fla.
Whitney Cashwell	Fr.	Virginia Beach, Va.
Valerie Conroy	Fr.	Plano, Texas
Katie Hardman	Fr.	Buda, Texas
Kim Harris	Fr.	Potomac, Mo.
Brooke Lawrence	Fr.	Odessa, Texas
Melissa Leigh	Fr.	Orlando, Fla.
Audra Loveless	Fr.	Bridge Creek, Okla.
Hannah Mcleod	Fr.	Orlando, Fla.
Dana McQuillin	Fr.	West Orange, N.J.
Kylee Small	Fr.	Gainesville, Fla.



GEORGIA

March 7 at Baton Rouge

Enrollment:32,400

QUICK FACTS Location: Athens, Ga.



Nickname: Gym Dogs Colors: Red and Black Conference: Southeastern Athletic Director: Vince Dooley Home Arena (capacity): Stegeman Coliseum (9,951) Head Coach: Suzanne Yoculan Record at School:605-82-6 (19 years) Career Record:605-82-6 (19 years) Assistant Coaches: Doug McAvinn, Jay Clark, Julie Ballard-Clark 2002 Record:34-4-1 2002 Conference Finish:1st 2002 Regional/National Finish: T-1st/2nd Letterwinners Retuning/Lost:8/3 Gymnastics SID: Tyler Sabo Office Phone:(706) 542-1621 Fax:(706) 542-9339 Website:www.georgiadogs.com Series vs. LSU: Georgia leads 43-12-2

JUILDOLL	
Jan. 5	at Nebraska
Jan.11	Super Six Challenge
Jan.12	lowa
Jan.18	Alabama
Jan.24	Michigan
Jan.31	Maryland
Feb. 8	Auburn
Feb. 14	at Kentucky
Feb. 21	at Arkansas
Feb. 28	Florida
March 7	at LSU
March 15	at Alabama
March 29	SEC Championships
April 12	NCAA Regionals
April 24-26	NCAA Championships

HOMETOWN Nashua, N.H.

Evans, Ga.

Little Rock, Ark.

Houston, Texas

Virginia Beach, Va.

Brodheadsville, Pa.

Henderson, Ky.

Houston, Texas

Cincinnati, Ohio

Alpharetta, Ga.

Houston, Texas

Houston, Texas

Dallas, Texas

ROSTER

MME	aass
Jamie Ackerman	Fr.
Cassie Bair	Sr.
Chelsa Byrd	Jr.
Michelle Emmons	So.
Marie Fjordholm	Fr.
Cory Fritzinger	Jr.
Ashley Miller	Fr.
Breasha Pruitt	Fr.
Kinsey Rowe	RS-So.
Sierra, Sapunar	Jr.
Loren Simpson	Jr.
Drittage Casith	Cr.
Loren Simpson	Jr.
Brittany Smith	Fr.
Marline Stephens	Jr.

UTAH

March 14 at Salt Lake City, Utah

OLIICK FACTS

Location: Salt Lake City, Utah Enrollment:25,391 Nickname: Utes Colors: Crimson and White Conference:N/A Athletic Director: Dr. Chris Hill Home Arena (capacity): Huntsman Center (15,000) Head Coach: Greg Marsden Record at School:764-118-5 (27 years) Career Record:764-188-5 (27 years) Assistant Coaches: Megan Marsden, Aki Hummel 2002 Record:21-5 2002 Conference Finish:N/A 2002 Regional/National Finish:1st/4th Letterwinners Retuning/Lost:6/4 Gymnastics SID: Liz Abel Office Phone:(801) 581-3511 Fax:(801) 581-4358 Website:www.utahutes.com Series vs. LSU: Utah leads 17-2

SCHEDULE

lan.10	UCLA
lan.17	BYU
lan.24	Arizona State
Feb. 1	at Minnesota
eb. 7	at Utah State
⁻ eb. 14	at Arizona
⁻ eb. 21	at Oregon State
⁻ eb. 28	Michigan
March 7	Washington
March 14	LSU
March 21	at Florida
March 28	at BYU
April 12	NCAA Regionals
April 24-26	NCAA Championships

ROSTER NAME

Kim Allan Dominique D'Oliverira Annabeth Eberle Crystal Gilmore Gritt Hofmann Theresa Kulikowski Veronique Leclerc Natalie Nicoloff Kristen Riffanacht Melissa Vituj Kylee Wagner

CLASS HOMETOWN Port Coquitlam, B.C. Sr. Fr. Johannesburg, South Africa So. Reno, Nev. Cambridge, Ontario Fr. Berlin, Germany Fr. Sr Colorado Springs, Colo. Jr. St. Hubert, Quebec Hermitage, Pa. Fr. Cheshire, Conn Fr. Ada, Mich. Jr.

Sr Salem, Ore. CENTENARY

Jan. 17 at Lexington, Ky., March 21 at Shreveport, La.

QUICK FACTS

Location: Shreveport, La. Enrollment:850 Nickname: Ladies Colors: Maroon and White Conference: Independent Athletic Director: Dr. David Bedard Home Arena (capacity): Gold Dome (3,000) Head Coach: Bill Hardy Record at School:16-34 (three years) Career Record:16-34 (three years) Assistant Coaches:N/A 2002 Record:13-18 2002 Conference Finish:N/A 2002 USAG National Finish:5th Letterwinners Retuning/Lost:10/2 Gymnastics SID: David Pratt Office Phone:(318) 869-5092 Fax:(318) 869-5128 Website:www.centenary.edu/ath Series vs.LSU:LSU leads 17-1

CLASS

Fr.

Fr.

So. So.

Sr.

So.

So. Sr. Sr.

Fr.

Fr

Sr.





NAME Sarah Ball Kim Faulkner Jessica Hayes Jennifer Jackson Bonnie Kulosa Kaela Meinert Tara Mitchell Melanie Moeck Christen Moulden Sarah Racioppi Carmen Reid Tasha Rogers Janelle Thibault

ROSTER

Alpharetta, Ga. Irving, Texas Lake Charles, La. Lawrenceville, Ga. Chicago, III. Dallas, Texas Overland Park, Kan. Snellville, Ga. Fairfield, Texas Lawrenceville, Ga. Kennesaw, Ga. Pearland, Texas Lakewood, Colo.

PIONEERS

HOMFTOWN

TEXAS WOMAN'S

March 21 at Baton Rouge

QUICK FACTS Location: Denton, Texas

Enrollment:8,531 Nickname: Pioneers Colors: Maroon and White Conference: Midwest Independent Athletic Director: Chalese Connors Home Arena (capacity): Kitty Magee Arena (1,800) Head Coach: Frank Kudlac Record at School:353-360-1 (24 years) Career Record:353-360-1 (24 years) Assistant Coaches: Kim Koenig Assistant Coaches, Min Koenig 2002 Record: 16-12 2002 Conference Finish:N/A 2002 Regional/USAG National Finish:9th/2nd Letterwinners, Retuning/Lost:13/3 Gymnastics SID: Vince Thompson Office Phone:(940) 898-2373 Fax:(940) 898-2400 Website:www.twu.edu/athletics Series vs. LSU:LSU leads 4-0

ROSTER

NAME Stephanie Arnold Jennifer Bolli Jessica Brozovich Lindsey Clowers Kristin Frogge Dana Giametta Rachal Goddard Carry Hansen Michelle Hepner Kim Holland Lauren Kondikoff Stephanie Loudat Erin MacNabb Luci Romberg Jonica Scott Brandi Smith Kelly Treece

Katy, Texas Rockwall, Texas Broomfield, Colo. Garland, Texas Cypress, Texas Brookshire, Texas Scarborough, Ontario The Woodlands, Texas West Chester, Pa McKinney, Texas Mesquite, Texas Houston, Texas Glennwood Md Foxfield, Colo.

HOMETOWN

CLASS

So.

Fr.

Fr.

Jr.

So

Fr.

Fr.

Sr

Jr.

Fr.

lr Fr.

Jr.

Sr

Grand Prairie, Texas Smithville, Texas

Jr. Fr. Alma, Ark.

Scoring Guide

In collegiate team competition,six gymnasts perform on each of the four apparatus: vault, uneven bars, balance beam, and floor exercise. The cumulative team total is a combination of the five highest scores per event.

At least two judges are required to evaluate and score the performances of athletes in collegiate competition, the final mark given is an average of the two. A perfect score in team competition is 200, with top collegiate scores being 190 and above.

The number and difficulty of elements required to rate a performance on a 10-point scale has increased in recent years, thus athletes must insert more difficulty in routines to have a opportunity for a perfect score in 2003.

COMMON VAULTS IN COLLEGIATE COMPETITION

- Handspring front somersault pike position 1/2 twist 10.0
 - 1/2 on or 1/2 off front pike or layout 10.0
 - Tsukahara layout position with full twist 10.0
 - Tsukahara tuck position with full twist 9.90
 - Handspring double twist 9.90
 - Handspring front somersault pike position 9.90
- Handspring front somersault tuck position 1/2 twist 9.90
 - 1/2 on 1/2 off front tuck 9.90
 - Handspring front somersault tuck position 9.80
 - Tsukahara layout position 9.80

BARS, BEAM, AND FLOOR

Judges use a rating system to evaluate each element on the following scale: A - easy

- B partial difficulty
- C medium difficulty
- D high difficulty
- E highest difficulty

Routines are required to contain the following to start from a 9.50 value

- 3 A elements
- 3 B elements
- 2 C elements

To score a 10.0,a gymnast can earn the remaining .5 points in three ways: 1.one tenth from a D or E element

2.one tenth from a combination

3. remaining three tenths from additional D or E elements or additional combination

VAULT

Vaults in women's gymnastics are grouped in to four categories, with the various body positions and movements performed defining each category. Depending on the type of vault selected by the gymnast, she must meet the requirements specified in the Code of Points, the official text giving the relevant value of each skill performed. A successful vault begins with a strong, accelerated run. The best vaulters explode off the board, raising their feet up over their head with tremendous quickness during the preflight phase of the vault from the spring-board to contact with the horse. During the support phase (when the gymnast pushes off the horse) the judges are looking for proper body, shoulder and hand position and an instanta neous repulsion.

The second flight phase and the landing are critical areas. Watch for the height and distance traveled, as well as the number of saltos and twists. In addition, gymnasts must "stick" their landing, by taking no extra steps. Usually the more saltos and twists, the higher the difficulty value of the vault

The vaulting horse stands 120 cm tall and is 35 cm wide by 160 cm long. The runway is 1 m wide and a maximum of 25 m long. All mats surrounding the women's apparatus are 12 cm thick

UNEVEN BARS

The most spectacular of the women's events, the uneven bars, demands strength as well as concentration, courage, coordination, precision and split-second timing. Watch for the big swings that begin in handstands on the high bar, incorporating multiple hand changes, pirouettes and release elements.

The routine must move from the low bar to the high bar, incorporating many grip changes, releases and regrasps, flight elements, changes of direction, saltos and circle swings through the handstand position.

The entire routine should flow from one movement to the next without pauses, extra swings or additional supports. Each routine must have two release elements.

The low bar can be adjusted to between 148 plus or minus 3 cm tall while the high bar must be between 228 plus or minus 3 cm tall. The bars can be adjusted to a maximum of 150 cm apart from each other.

BALANCE BEAM

The beam routine must last bet ween 70 and 90 seconds and cover the entire length of the beam. The gymnast must use acrobatic, gymnastics and dance movements to create high points, or peaks in the exercise, consisting of two or more elements performed in a series. An example of an acrobatic series is a cartwheel into a back handspring in to a back salto. A gymnastics series might consist of a turn, followed by a split jump.

There are a few special requirements on the balance beam:one acrobatic series including at least two flight elements;a turn on one leg of at least 360 degrees;a gymnastics leap or jump with great amplitude;one gymnastics/acrobatics series;one gymnastics series;and an element close to the beam.

The overall execution should give the impression that the gymnast is performing on a floor, not on a strip four inches wide. Watch for variations in rhythm, changes in level (from sitting on the beam to sailing high above it), and the harmonious blend of gymnastics and acrobatic elements

The balance beam stands 120 cm high. It is 10 cm wide and 500 cm long

FLOOR EXERCISE

The floor routine must be choreographed to music, lasting between 70 and 90 seconds and covering the entire floor area. The gymnast must use acrobatic and gymnastics elements to create high points in the exercise. These include two acrobatic series, one with at least two or more saltos in different directions;an acrobatic-gymnastics series;and a gymnastics series. Throughout, the gymnast must harmoniously blend these elements while making versatile use of floor space changing both the direction and level of movement.

The quality of grace may be disguised by movements of playful theatrics, but look for a dancer-like command of music, rhythm and space. The gymnastics elements should flow freely into each other while the leaps c over impressive distances and the pirouettes and turns add excitement to the music. The area of the floor exercise is 40 feet by 40 feet.

SPECIAL COMPOSITION REQUIREMENTS

UNEVEN BARS

- 10 elements
- Two bar changes (high to low)
- · Two release elements with at least a B value
- One direction change
- Minimum B-level dismount

BALANCE BEAM

- · Acrobatic series with two or more flight elements
- Acrobatic/dance combination
- Full turn
- · Large leap or jump
- · Element close to beam
- · Dance series
- Minimum B-level dismount

FLOOR EXERCISE

- · Dance series with three elements
- · Acrobatic/dance combination series with three elements
- Two tumbling series with one having at least two saltos
- Minimum B-level dismount

SPECIAL DEDUCTIONS


- 1 Out of bounds
- Bent arms or knees in execution (up to) .2
 - Overtime in balance beam routine in excess of 1:30 2 Fall with support on hands .3
 - .3 Movements to maintain balance on beam
 - Fall to knees or seat .5
 - 5
 - Fall off apparatus

2003 LSU GYMNASTICS



Head Coach

COACHES





26th season Regular season 289-159-5 (.645) **Postseason** 121-96-2 (.558)

Sara "D-D" Breaux

n 1977,the LSU athletic department took a chance on a young, up-and-coming coach just two years removed from college. More than a quarter century later, the gamble has more than paid off.

As the "Dean of Coaches" at LSU, gymnastics head coach D-D Breaux has represented the University at the highest level both in the gym and, most importantly, in the classroom for 25 years. Her dedication to the studentathlete on an individual basis has transcended into academic success, community involvement, Coach of the Year honors, SEC Championships and Top-10 national rankings throughout her tenure at LSU.

Now entering her 26th season as the mastermind of the LSU gymnastics program, the fire in Breaux's eyes burns as bright today as it did on her first day on the job.

Breaux has been recognized by her peers time and time again, having won SEC Coach of the Year honors four of the past 10 years (1993, 1994, 1995, 2000) while also claiming

2003 LSU GYMNASTICS



the 1999 and 2002 NCAA Central Regional Coach of the Year award. She was a finalist for National Coach of the Year honors after guiding the 1988 Tigers to a fourth-place national finish.

Most recently, Breaux led her Tiger squad to its first NCAA Regional Championship in 16 years as LSU won the team title in 2002. Continuing their success that season at the NCAA Championships, the Tigers concluded the season with their best national finish in the past five years, finishing eighth overall. In addition, Breaux guided Nicki Arnstad to LSU's first NCAA National Championship in modern history, as Arnstad won the floor exercise in dramatic fashion with a stunning 9.950 performance.

Aside from athletic honors, Breaux excels in recruiting quality student-athletes from Louisiana as well as across the continent, having recruited some of the top Canadian athletes of all time. A Louisianan through and through, Breaux concentrates on recruiting right here in her native state, as well as at the national level.

Outside of the gym, Breaux has taken an active role in the academic success her program has achieved in her 25 seasons at LSU. By making academic success her team's No.1 priority, Breaux's teams have reached the highest scholastic goals she has established over the past decade. Throughout the country, she is acknowledged as having one of the finest academic teams year in and year out. LSU gymnasts have been named Academic All-Americans 62 times and SEC A cademic Honor Roll members on 68 occasions since 1991. During the 2000 season, an SEC-record 12 of Breaux's student-athletes were named to the SEC Academic Honor Roll,an honor reserved for sophomores, juniors and seniors. In 1999, the Tigers posted the third-highest GPA in the nation and the highest of any team in the NCAA Championship field.

Inside the gym, Breaux's Tigers have placed among the nation's Top 12 teams 18 times in her 25 seasons, including a fourth-place showing in 1988,sixth-place finishes in '80,'83,and '90,seventh-place in '87,'91, and '93,eighth in '94 and '02,ninth in '78,'86,'95,'98,'99 and '00,11th in '79 and '81,and a 12th place finish in 1997.

LSU has placed among the top three in regional competition 18 times, winning regional titles in 1979,1980,1986 and 2002. Her teams have included 28 All-Americans and 24 All-SEC gymnasts.

Breaux's Tigers earned the SEC Championship title in 1981, finished second in '90, '95 and 2000, and third in '82, '83, '97 and '98.

It is this delicate balance between exceptional academics and athletic excellence that has allowed Breaux to keep her team at the top of the national scene year in and year out.



1978 9-1 9th* 1st* 6-1-1 11th* 1st* 1979 _ 1980 10-3 6th* 1st* 1981 18-5 11th* 2nd* 12-5 3rd 1982 1-2 -1983 11-6 6-7-1 6th 3rd 1984 8-10 1985 12-13 4-1 2nd 7-9 1986 6-8 9th 1st 1987 13-4 10-7 7th 2nd 1988 15-5-1 13-4 4th 2nd 1989 17-6 5-1 2nd Jewel,D-D and Sara Breaux 🔻 1990 16-3 11-6 6th 2nd 9-8 9-8 7th 3rd 1991 1992 8-14 0-6 7th 2nd 1993 8-9 9-7-1 7th(t) 1994 13-4-1 6-5 8th 2nd 1995 14-4 6-5 9th 3rd

5-2

4-7

5-6

6-4

6-4

3-2

6-4

12th

9th

9th

9th

18th

8th

REGULAR SEASON

YEAR

1996

1997

1998

1999

2000

2001

2002

9-11

15-7

11-6

11-5

10-10


15-4-1

12-6-1

25 Years 289-159-5 (.645),121-96-2 (.558) * AIAW finish

Regular season records include SEC Tournament





BREAUX'S YEAR-BY-YEAR RECORDS

NATIONAL FINISH

REGIONAL FINISH

SEC FINISH

1st

3rd

3rd

4th

4th

4th

4th

4th

4th

2nd

3rd

5th

4th

3rd

2nd

5th

3rd

3rd

4th

2nd

4th

4th

3rd

3rd

3rd

2nd

2nd


3rd

1st

POSTSEASON

Assistant Coaches

COACHES





4th season

tant Bob Moore begins his fourth season with the LSU gymnastics program. In just three short seasons, Moore's presence has

been felt as he has helped the Tigers maintain their status as one of the nation's premier programs. Moore joined the LSU coaching staff in 2000 after a six-year stint at the University of Florida where he was the program's top assis-

ong-time Southeastern Conference assis-


2000 after a six-year stint at the University of Florida where he was the program's top assistant. To his credit, Moore coached two national champions on the vault while at Florida, in addition to numerous All-Americans and SEC champions.

"Bob provides us with experience at the highest level, not only within the SEC, but the NCAA," said Breaux. "He knows exactly how tough this conference is and what it will take to take a program like ours that is an established Top-10 team and bring it to the next level."


LSU is Moore's third stop within the SEC, as the 2003 season will be his 15th within the league. Prior to his tenure at Florida,the Birmingham, Ala.,native spent five seasons as an assistant at Auburn.

LSU GYMNASTICS

In addition to strengthening the Tigers on the vault and with their uneven bar routines, Moore plays a significant role with LSU's Bengal Gymnastics program, a highly successful youth age group program that practices in the Lady Tigers' gymnastics training facility.



14





3rd season

Philip Ogletree

Philip Ogletree begins his third year with the LSU gymnastics program after two already highly successful seasons at the collegiate level. In just two seasons, Ogletree has proved to be a tremendous asset to the LSU gymnastics program, working with the athletes on the uneven bars and helping Sharene Mamby to a rare 10.0 in 2001.

"Philip has come in and done a tremendous job for us," said Breaux. "He has been a great addition to our staff, both as a coach and as an administrator. Our team and staff have blended very well with Philip in the mix."

Ogletree came to LSU after spending the previous season at the Georgia Gymnastics Academy.

Ogletree arrived at LSU with 18 years of coaching experience, including 11 with Level 10 gymnasts in Georgia. While his stop at LSU was his first collegiate stop, he was no stranger to LSU athletics. During his time, he tutored future LSU greats Abbey Burns, Kim and Kerry Descalopoulis, all natives of Georgia, during a stint with the Atlanta School of Gymnastics.

During his time in the state of Georgia, he coached six Level 10 national champions on the floor exercise and helped place five ath-

LSU GYMNASTICS

letes on the national team. Ogletree has also coached at the American Classic and U.S. Classic national meets.

From 1980-82, Ogletree was a gymnast at the University of Georgia. He later graduated from Georgia State with a bachelor's of science degree in education in 1992.

Ogletree is married to the former Jill Hickok, a descendent of "Wild Bill" Hickok. The couple has two children, Bridget, 9, and Jake, 7.



Support Staff

COACHES



Mary Boudreaux Academic Advisor



Laurie Cannon Sports Information



Scott Cochran
Strength and Conditioning



Carrie McAngus Student Assistant



Mandy Mueller Head Manager



Jennie Murphy Secretary



Greg Penczek Athletic Trainer



Jessica Thompson Student Worker



Roxanne Voorhies Manager










Gymnasts



Senior 3L UB, BB, FL Kennesaw, Ga. Major: Mass Communications Birthday: Jan.27,1981

CAZEAUX'S CAREER HIGHS

Bars 9.900 twice

Beam 9.850 twice

Floor 9.925 vs. Rhode Island/Centenary 3.14.02

INDIVIDUAL TITLES

Floor: 1 Total: 1

Brooke Cazeaux

LSU

2002: Competed mainly on the bars and floor for the Tigers, but also saw limited action on the beam ... Recorded a career high on the floor with an impressive 9.925 performance in the tri-meet with Rhode Island and Centenary... Scored a 9.875 on the floor three times during the season, first at the Super Six Challenge and then against Kentucky and at Georgia ... Posted marks of 9.800 or better on nine of her 11 floor routines ... Turned in a season-high 9.875 on the bars three times in 2002, first against Auburn and later against Kentucky and at the SEC Championships ... Owned the team's second-best season average on the bars, averaging a 9.785 over the course of the year ... Matched her career high on the beam at Georgia scoring a 9.850. 2001: Scored a 9.900 in two of the three events, while picking up the first individual title of her career ... Came up with a breakout performance against Denver, sharing the floor title with Nicki Arnstad, while posting a 9.900 on bars, the first score of 9.900 in her career ... Her best performance of the year came at the SEC Championships where Cazeaux went 9.900 on bars, 9.850 on floor and 9.825 on beam to help the



Tigers to a solid 196.300 ... Posted a 9.900 on floor in the Tigers' victory over Michigan State and Centenary... Top score on beam during the 2001 season was a 9.850 against Florida. **2000**: Opened her freshman campaign with a solid 9.775 on beam in the Tigers' win over Kentucky ... Came up with a season-best 9.850 on the event against Centenary ... Experienced most of her success on the bars in 2000, posting a season-best 9.850 at the SEC Championships, helping the Tigers to a second-place team finish ... Went 9.825 or better on three occasions on bars - 9.825 in her return to her native Georgia,a 9.825 at Florida and then at the SEC Championships ... Best outing of the year on the floor was a 9.625 at Florida.

CLUB/HIGH SCHOOL

North Cobb High School in Kennesaw, Ga....1999 state and regional champion ... Three-time national team member.

PERSONAL

Nickname "Brookie" ... Daughter of Don and Marsha Cazeaux ... One brother, Kyle.

GYMNASTICS

Nickname: Brookie, Brooklynn Favorite Food: Pizza Favorite Color: Black Favorite TV Show: Friends I can't believe I watch: The Bachelor Favorite Movie: Love and Basketball Favorite Actress: Julia Roberts Favorite Subject in School: Mass communication classes Favorite Book: Little Women Favorite Professional Athlete: Derek Jeter One word that best describes me: Fun Hove... candy. Favorite Quote: "If you let the bad moments get you down, the good ones will pass you by." Something most people don't know about me is... I was on a billboard (YKK) in Atlanta.

LSU

In my spare time I like to... hang out with friends, watch TV and relax.

My dream job is... to be on television in sports or entertainment.

My most prized possessions are... my pictures.

Before a meet I ... visualize my routines.

Any superstitions you have on a meet day... I triple check everything!!

My most memorable moment at LSU... was winning regionals in 2002.

If I won a million dollars, I would... go shopping. The most influential person in my life to this point is... my former coach Bill Kokinos. He is the most positive and strongest man I have ever met.

The things I like most about LSU are... the people I have met and the friendships I have made.

GYMNASTS



Junior 2L **All-Around** Tampa, Fla. Major: Kinesiology Birthday: May 2,1982

BEDDOW'S CAREER HIGHS

Vault 9.675 vs. Auburn 3.2.01

> Bars 9.850 three times

> Beam 9.875 three times

Floor 9.825 vs. Michigan State/New Hampshire 3.9.01

> All-Around 39.050 twice

INDIVIDUAL TITLES

Beam: 1 Total: 1

Lindsay Beddow

LSU

2002: Specialized on the bars and beam for the Tigers in 2002 ... Tied her career-high on the beam against Iowa, scoring a 9.875... Did not score below a 9.700 on the beam in her final eight routines of the season ... Posted a solid 9.825 on the beam three times dur-

ing the year, at Denver, at Georgia and against Kentucky ... Scored a trio of 9.800s on the bars, racking up the marks against Alabama, Denver and in the tri-meet with Rhode Island and Centenary ... Turned in season averages of 9.683 on the bars and 9.642 on the beam. 2001: Became a strong, consistent scorer for the Tigers with the ability to compete in all four events ... Went 9.825 or better in three of four events

... Won the first individual title of her career against Auburn when she scored a 9.875 on beam, matching her top mark of the season ... Remarkably consistent on bars, never scoring lower than 9.750, while scoring either 9.825 or 9.850 in six of seven outings ... Posted identical 39.050s in her two all-around efforts, in consecutive weeks against Auburn and in the Tigers' trimeet with Michigan State and New Hampshire Posted identical 9.850s on bars and beam at the SEC Championships.

CLUB/HIGH SCHOOL

on on the bars and in the all-around ... Won regional titles on the bars, beam and in the all-around ... National runner-up on the bars while placing sixth in the all-around ... Attended Sickles High School in Tampa, Fla.

PERSONAL

Parents are John and Sarah Beddow ... Has an older brother, Mike, and a younger brother, Kevin ... Also earned three letters in diving.

Nickname: Betty

Favorite Food: Hawaiian pizza Favorite Color: Anything bright Favorite TV Show: Law & Order, Behind the Music I can't believe I watch: The Anna Nicole Show, Elimidate Favorite Movie: Dumb and Dumber, Big Daddy Favorite Actor: Adam Sandler Favorite Musical Artist or Group: Celine Dion, John Mayer Favorite CD: John Mayer Nobody can believe I listen to: Classic rock Favorite Subject in School: History Favorite Book: Valley of the Dolls Favorite Professional Athlete: Mike Bibby, Chris Webber One word that best describes me is: Open-minded

Hove... being happy.

Favorite quote: "Do what you can with what you have where you are."

My dream job is... to be a contract negotiator for professional athletes or to be a pilot.


My most prized possession is... my yellow t-shirt from a garage sale.

Before a meet I... wait until the last minute to get read y. If I won a million dollars I would... travel around the world. I would most like to visit... Africa, so I could go on a safari and see the wild animals.

If I could meet one person, living or dead, it would be... Jesus Christ.

The thing I like most about LSU is... my roommates.

The Level 10 state champion (Fla.) in 1998 and 2000 ... A four-time national qualifier ... 2000 state champi-



Gymnasts



Junior 2L FL Mandeville, La. Major: Apparel Merchandising Birthday: July 8,1982

RICHARD'S CAREER HIGHS

Floor 9.850 five times

Chelsea Richard

LSU

2002: Competed only on the floor for the Tigers in 2002 ... Turned in a trio of 9.850 performances in meets against Auburn, Iowa and Kentucky ... Opened the season with a 9.725 performance at the Super Six Challenge ... Scored a 9.750 two weeks straight against top-ranked Utah and No. 4 Alabama

... Followed with a 9.775 on the floor at Denver ... Averaged a 9.793 on the floor during the season. **2001:** Posted a season-high score of 9.850 on two occasions – in victories over Denver and Florida ... In all,she recorded scores of 9.700 or better on the floor in six of her eight outings ... Added a pair of 9.775's in the Tigers' quad-meet victory on Feb. 9 and in their tri-meet victory on March 9 ... Registered a 9.725 on floor in her first SEC Championship performance.



CLUB/HIGH SCHOOL

A product of St. Scholastica in Covington, La. ... The 1999 Louisiana state champion on bars and floor ...

Helped her team to the state title that same year ... Won the state titles on the beam and floor in 2001 ... Placed second on bars at the regional championships that same year.

PERSONAL

The daughter of Mitch and Susan Richard ... Has an older brother, Justin ... Fulfilling a lifetime dream of being an LSU gymnast after growing up around LSU athletics and being from Louisiana.

Nickname: Cellc Favorite Food: Mangos Favorite Color: Black Favorite TV Show: Trading Spaces, Entertainment Tonight I can't believe I watch: All the dating shows Favorite Movie: Legally Blond Favorite Actor: Paul Walker Favorite Musical Artist or Group: Dave Matthews Band, John Mayer I can't believe I listen to: Country music Favorite CD: Global Hits 2002 Favorite Subject in School: Art Favorite Book: Don't Sweat the Small Stuff Favorite Professional Athlete: Tiger Woods One word that best describes me: Creative I love... anything to do with shopping Favorite Quote: "Everything happens for a reason." Something most people don't know about me is... that I love the outdoors.

GYMNASTICS

LSU

In my spare time I like to... paint.

My dream job is... to become a whitewater rafting guide in Colorado.

My most prized possession is... my black rocketdog flipflops.

Before a meet I... listen to relaxing music. Any superstitions you have before a meet... I brush my teeth

three times.

My most memorable moment at LSU... was getting a 96 on a really hard test.

If I won a million dollars, I would... travel or open up a clothing store and sell clothes that fit short people. I would most like to visit: Africa and Australia

If I could meet any person, living or dead, it would be... my future husband, just to see who the lucky guy will be.

The most influential people in my life to this point have been... my parents.

The things I like most about LSU are... the LSU lakes and trees.



ALL-AMERICAN Junior 2L All-Around Norfolk, Va. Major: Kinesiology Birthday: Aug. 22,1982

URANSKY'S CAREER HIGHS

Vault 9.950 vs. Kentucky 3.1.02

> Bars 9.900 three times

INDIVIDUAL TITLES

Vault: 3 Bars: 2 Total: 5

Kristin Uransky

LSU

2002: Proved to be one of the Tigers' most consistent vault and bars performers in 2002 ... Earned All-America honors on the bars scoring a 9.800 at the NCAA Championships... Won four individual titles during her sophomore campaign, earning two each on the vault and bars ... Scored a career-high 9.950 on the vault to win the event against Kentucky ... Twice posted a 9.925 on the vault, first at the Super Six Challenge and then in the tri-meet featuring Rhode Island and Centenary ... Won her second vault title against Auburn, recording a 9.850 ... Did not score below a 9.750 on the vault throughout the entire season to record the Tigers' second-best season average on the event (9.802) ... Turned in a career-high 9.900 on the bars to win the event title against Utah ... Matched that score two other times during the season, receiving the mark against both Alabama and Kentucky ... Captured her second bar title of the season with a 9.875 showing at Denver ... Averaged a score of 9.743 on the bars during her 2002 campaign. 2001: Competed in all but one meet during her freshman season, picking up one individual title ... Earned the first individual title of her career at Auburn when she scored a season-best 9.925 in the Tigers' victory ... Posted five scores of 9.800 or better and began to heat up as the season progressed ... After scoring a 9.925 against Auburn, she followed that performance



with back-to-back 9.875's against Michigan State and New Hampshire on March 9 and then at the SEC Championships on March 23 ... Ended the season with a 9.800 at the NCAA Northeast Regional in Ann Arbor, Mich.

CLUB/HIGH SCHOOL

An elite level gymnast ... Qualified for the American Classic and United States Classic each of her last four years ... Finished 24th in the all-around at the 1998 USA Gymnastics Championships.

PERSONAL

Daughter of Dennis and Juanita Uransky ... The youngest of five children; Michael, Kimberley, Jonathan, Dianna ... Older brother Jonathan was a Class I gymnast.

MNASTICS

Nickname: Midget

Favorite Food: Ice Cream and Vanilla TCBY Yogurt Favorite Color: Blue Favorite TV Show: Buffy the Vampire Slayer, Whose Line is it Anyway? Favorite Movie: Remember the Titans Favorite Actress: Sarah Michelle Gellar Favorite CD: City of Angels Soundtrack Favorite Subject in School: German
One word that best describes me: Outgoing
My dream job is... to be a massage therapist.
The most influential person in my life to this point is... my
brother Jon.I looked up to him when he did gymnastics and he always knew what I was capable of.
He has pushed me and inspired me to get where I am today at LSU.

Gymnasts

GYMNASTS



ALL-AMERICAN Sophomore 1L All-Around Tampa, Fla. Major: Psychology Birthday: March 25, 1983

COMPANIONI'S CAREER HIGHS

Vault 9.800 NCAA Central Regionals 4.6.02

Beam 9.875 vs. lowa 2.22.02

Floor 9.950 at Georgia 3.8.02

> INDIVIDUAL TITLES Beam: 2 Floor: 3 Total: 5

Lauren Companioni

LSU

2002: Earned All-America accolades as a freshman, finishing ninth on the floor at the NCAA Championships with a score of 9.875 ... Won five individual titles for the Tigers, earning three on the floor and two on the beam ... Shared the floor title with teammate Rachel Franzella against Alabama, posting a 9.925, to claim her first collegiate individual title ... Turned in solid marks of 9.875 and 9.850 on the floor and beam, respectively, to share the event titles in the dual meet at Denver ... Turned in a repeat performance the next week against Iowa, again sharing the beam (9.875) and floor (9.925) titles ... Recorded a career-best 9.950 performance on the floor at Georgia to secure a second-place finish ... Her 9.800 on the vault at the NCAA Regional Championships marked a career best ... Had the Tigers' second-best vault mark at the NCAA Championships, scoring a 9.775 ... Posted season averages of 9.831 on the floor, 9.700 on the beam and 9.675 on the vault.

CLUB/HIGH SCHOOL

Attended H.B. Plant High School in Tampa, Fla. ... Helped her team win the Florida state titles in 1998 and 2001 ... Member of the Junior Olympic National Team in 1998 ... The 2000 national champion on the balance beam.

PERSONAL

In high school was a member of the National Honor Society and Spanish National Honor Society ... Board Member of the Kiwanis Club ... Daughter of George and Pat Companioni ... Has an older sister, Lisa.

Nickname: LC Favorite Food: Sushi Favorite Color: Purple Favorite TV Show: The Cosby Show and Sponge Bob Square Pants I can't believe I watch: The Anna Nicole Show and The Bachelor Favorite Movie: Moulin Rouge Favorite Actor and Actress: Robin Williams and Ashley Judd Favorite Musical Artist or Group: Allman Brothers, Dave Matthews Band and Shakira Favorite CD: A random mix I made I can't believe I listen to: C & C Music Factory Favorite Subjects in School: Psychology and math Favorite Book: The Secret History Favorite Professional Athletes: Warrick Dunn, Alex Rodriquez, Grant Hill and Josh Reed One word that best describes me: Bubbly Hove... my family, dancing, singing and laughing. Favorite Quote: "Everything happens for a reason."

LSU

Something most people don't know about me is... I have two screws in my ankle. In my spare time I like to... relax. My dream job is... to be a famous singer. My most prized possession is... the love in my family. Before a meet I ... pray. My most memorable moment at LSU... was becoming a firstteam All-American last year. If I won a million dollars, I would... give some to charity and put some away.

I would most like to visit: Cuba, Sicily and the Carribean Islands

If I could meet any person, living or dead, it would be... my father's father and my mother's mother because they passed away before I was born.

The most influential people in my life to this point have been... my parents, they mean everything to me and I wouldn't be where I am today without them. The thing I like most about LSU is... the beautiful campus

and friendly people.

GYMNASTICS



Sophomore 1L FL Mandeville, La. Major: Kinesiology Birthday: March 19, 1983

FRANZELLA'S CAREER HIGHS

Floor 9.925 vs. Alabama 2.8.02

INDIVIDUAL TITLES Floor: 1 Total: 1

Rachel Franzella

LSU

2002: Scored a 9.850 on the floor in her collegiate debut to clinch LSU's upset win over No. 1 ranked Utah ... Followed that performance with careerhigh 9.925 on the floor against Alabama the next week ... Her mark of 9.925 earned her the first individual title of her collegiate career as she shared the title with teammate Lauren Companioni ... Put together a string of three straight 9.875s on the floor against Kentucky, Georgia and at a tri-meet with Rhode Island and Centenary ... One of the Tigers most consistent floor workers, she did not score below a 9.800 in any of her 10 outings, averaging a score of 9.858 during the 2002 season ... Competed once in exhibition on the vault, scoring a 9.700.

CLUB/HIGH SCHOOL

Starred at St. Scholastica Academy in Covington, La.... National qualifier in 1998 and 2000 ...1998 national champion on the floor exercise ...A sixtime regional qualifier ...A three-time state champion (La.).

PERSONAL

Distinguished member of Mu Alpha Theta ... Honor roll inductee ... Graduated with honors ... Daughter of Carl and Denise Franzella ... One of five children - Carl, Rebecca, Catherine, and Andrew.

Nickname: Ray Ray Favorite Food: Pancakes Favorite Color: Purple Favorite TV Show: Friends I can't believe I watch: Mary Kate and Ashley Olsen movies Favorite Movie: Father of the Bride Part II Favorite Actor: Freddie Prinze, Jr. Favorite Musical Artist or Group: Anything country I can't believe I listen to: Oldies Favorite CD: Garth Brooks' Greatest Hits Favorite Subject in School: Math Favorite Book: The Giver Favorite Professional Athlete: Tiger Woods One word that best describes me: Creative Hove... pictures. Favorite Quote: And we all know that what happens to

MNASTICS

us is working for our good if we love God and are fitting to his plans. – Romans 8:28

Something most people don't know about me is... that I have been to Europe.

In my spare time I like to... go on the internet or watch TV.

My dream job is... to be a hollywood actress. My most prized possessions are... my photo albums. Before a meet I... listen to my favorite CD's. My most memorable moment at LSU... was winning the 2002 NCAA Regional Championships. If I won a million dollars, I would... travel all over the world. I would most like to visit... Australia. The most influential people in my life to this point have been...

my family and friends. The thing I like most about LSU is... being on the gymnastics team.

Gymnasts



Sophomore 1L All-Around Montreal, Quebec, Canada Major: Business Birthday: Nov. 3, 1982

GAGNON'S CAREER HIGHS

Floor 9.750 vs. Iowa 2.22.02

Annie Gagnon

LSU

2002: Saw limited action on the floor for the Tigers ... Scored a season-best 9.750 against lowa ... Turned in a 9.650 on the floor in LSU's win over top-ranked Utah ... Competed in exhibition on the beam and bars, recording top marks of 9.775 and 9.650, respectively.

CLUB/HIGH SCHOOL

Competed at Antoine de St. Exupery High School in Montreal, Quebec, Canada ... Placed second on bars and fifth in the all-around at the 1999 Canada Games, helping her team to a first-place finish.

PERSONAL

Daughter of Yves Gagnon and Murielle Aubin ... Has an older brother, Louis Gagnon.



Nickname: Nini Favorite Food: My mom's food Favorite Color: Pink Favorite TV Show: Friends I can't believe I watch: The Bold and the Beautiful

Favorite Movie: Life or Something Like I t Favorite Actor and Actress: Ben Affleck and Angelina Jolie Favorite Musical Artist or Group: Shakira Favorite CD: Celine Dion Favorite Subject in School: Math Favorite Book: Harry Potter Favorite Professional Athletes: Pete Sampras One word that best describes me: Pride Hove... dancing. Favorite Quote: "Make your life a dream and your dream a reality."

Something most people don't know about me is... I'm shy. In my spare time I like to... do nothing. My dream job is... to work on a cruise ship. My most prized possessions are... my gold and silver medals from the 1999 Canada Games. Before a meet I... relax. If I won a million dollars, I would... go on a cruise with my

family and friends.

I would most like to visit: Hawaii

The most influential person in my life to this point is... my mom. The thing I like most about LSU is... the team spirit.



Sophomore 1L All-Around Germantown, Tenn. Major: Mass Communications Birthday: July 15,1983

JENKINS' CAREER HIGHS

Vault 9.800 at Denver 2.16.02

Beam 9.875 vs. Iowa 2.22.02

INDIVIDUAL TITLES

Beam: 1 Total: 1

Jade Jenkins

LSU

2002: Competed on the vault and beam for the Tigers during her freshman campaign ... Won the first individual title of her career scoring a personal-best 9.875 on the beam against Iowa ... Turned in a 9.700 on the beam at the NCAA Championships ... Recorded a career-high 9.800 on the vault at Denver ... Scored a 9.750 on the vault against Rhode Island and Centenary ... Posted season averages of 9.738 on the vault and 9.635 on the beam.

CLUB/HIGH SCHOOL

Starred at Germantown High School in Germantown, Tenn....A six-time Junior Olympic national qualifier (1996-2001) ... Finished ninth on the floor exercise at the 2000 nationals ... The 2001 Region VIII all-around champion ...A three-time Tennessee state champion in the all-around, winning consecutive titles between 1998-2000 ... Helped her team to state titles in 1998, 2000 and 2001.

PERSONAL


Distinguished member of National Honor Society, Beta Club, Fellowship of Christian Athletes, Better Business Club, and DECA ... Daughter of Jim and Barbara Jenkins ... Has an older brother, Jesse.

Favorite Food: Pasta

Favorite Color: Blue Favorite TV Show: Friends I can't believe I watch: Blind Date Favorite Movie: Ferris Bueller's Day Off Favorite Actor: Paul Walker and Ryan Phillippe Favorite Musical Artist or Group: Pink Favorite CD: Pink's "Mizunderstood" Favorite Subject in School: Health Favorite Book: Dr. Seuss' Green Eggs and Ham Favorite Professional Athletes: Andy Roddick One word that best describes me: Cheery Hove... massages, weekends and hanging out with friends. Favorite Quote: "If you like the rainbow you've got to put up with the rain." - Dolly Parton Something most people don't know about me is... I talk in my sleep

In my spare time I like to... shop, relax and spend time with friends.

MNASTICS



My dream job is... to be a real estate agent that sells mansions to famous people.

My most prized possessions are... my camera and my photo albums.

Before a meet I... get Annie (Gagnon) to curl my hair and Lauren (Companioni) to do my e yes.

Any superstitions you have on meet day... I carry Snuffles, my bear, in my gym bag.

My most memorable moment at LSU... was winning regionals at home last year.

If I won a million dollars, I would... buy a mansion and travel the world.

I would most like to visit... Greece, to watch the 2004 Olympics.

The most influential people in my life to this point have been... my parents.

The thing I like most about LSU is... my teammates.

Gymnasts Brittany Brown



Freshman HS All-Around Wheaton, Md. Major: Pre-Med Birthday: June 26,1984

CLUB/HIGH SCHOOL

Attended Our Lady of the Good Counsel High School in Wheaton, Md.... Trained at Fairland Gymnastics under Robert Hartley and Ping Wang.

PERSONAL

Daughter of Errol and Harriet Brown ... Has a younger sister, Lynsey ... Born June 26,1984, in Washington, D.C.... A pre-med major.

Nickname: BB, B-Brown, Bri-Bri Favorite Food: Any pasta, bread or rice Favorite Color: Purple Favorite TV Show: Bernie Mac I can't believe I watch: The Disney Channel Favorite Movie: Love and Basketball Favorite Actor: Denzel Washington Favorite Musical Artist or Group: Nelly, Aaliyah and Biggie I can't believe I listen to: The Go-Go's Favorite CD: Country Grammer and Nellyville Favorite Subject in School: Science Favorite Professional Athlete: Florence Griffith-Joyner One word that best describes me: Loving I love... Nelly. Favorite Quote: "Slow and steady wins the race." Something most people don't know about me is... I'm marrying Nelly, he just doesn't know it yet! My most prized possession is... my family. If I won a million dollars, I would... give half to my family and spend the other half on a shopping spree. I would most like to visit... St. Louis, so I could meet Nelly and tell him we are getting married.

The most influential person in my life to this point is... my mom, she embodies everything I want to be in a woman.

The thing I like most about LSU is... the support and help I get from my teammates.

April Burkholder



Freshman HS All-Around Houston, Texas Major: Kinesiology Birthday: July 2,1983

CLUB/HIGH SCHOOL

Attended Carver High School in Houston, Texas ... Trained at Excel Gymnastics under David Worley ... A three-time Junior O lympic All-Around National Champion (1997,1999,2001) ... Member of the 1997 Region III team that finished first at the USAG National Championships.

PERSONAL

2003 LSU GYMNASTICS

Daughter of Joe Burkholder and Debbie Starnes ... Has an older sister, Ashley, and a younger brother, Joel ... Sister Ashley was a gymnast at Kentucky ... Born July 2,1983, in Harlingen, Texas ... Plans to major in kinesiology and dance.

Nickname: Zae Favorite Food: Chicken Favorite Colors: Blue and purple Favorite TV Show: Martin and The Cosby Show I can't believe I watch: Jerry Springer Favorite Movie: Friday Favorite Actor: Denzel Washington Favorite Musical Artist or Group: Tupac, Aaliyah and Left Eye I can't believe I listen to: Marvin Gaye and The Isley Brothers Favorite CD: Me Against the World Favorite Subject in School: English Favorite Book: Little Girls In Pretty Boxes Favorite Professional Athlete: Muhammad Ali, Michael Jordan One word that best describes me: Determined I love... dancing. Favorite Quote: "No task ahead of us is greater than the power within us." My dream job is... to be a dance choreographer. My most prized possessions are... my pictures. Before a meet I... get rest, eat well and get focused. If I won a million dollars, I would... buy my family a new house and a new car, give some money to the homeless and spend the rest on myself. I would most like to visit... Africa, Jamaica, Australia and Harlingen, Texas If I could meet any person, living or dead, it would be... Tupac. The most influential person in my life to this point is... my daddy. The thing I like most about LSU is... that they make you feel like you're part of a family.

Megan Durning



Freshman HS V, BB, FX Roswell, Ga. Major: Kinesiology Birthday: Aug. 9,1984

CLUB/HIGH SCHOOL

Attended Roswell High School in Roswell, Ga. ... Was on the school's honor roll ... Competed for Susan Durning and Igor Shumilla at Roswell Gymnastics ... A three-time Georgia state champion in the all-around, winning consecutive titles between 2000-02 ... A six-time regional qualifier ... Competed at the national championships as a senior in 2002.

PERSONAL

Daughter of Ken and Susan Durning ... Has one sister, Sarah ... Born Aug. 9,1984, in Miami, Fla.... Majoring in kinesiology.

Nickname: Meg Favorite Food: French fries Favorite Color: Purple Favorite TV Show: Friends Favorite Movie: Father of the Bride Favorite Actor and Actress: Josh Harnett and Julia Roberts Favorite Musical Artist or Group: Tim McGraw Favorite Subject in School: History Favorite Book: Poisonwood Bible I love... hanging out with my friends. In my spare time I like to... go shopping. My most memorable moment at LSU... was moving in. If I won a million dollars, I would... buy a new car and go on a shopping spree. I would most like to visit: Hawaii If I could meet any person, living or dead, it would be... my grandfather because I never got a chance to meet him.

The most influential person in my life to this point is... my mom because she has taught me so much and helped guide me in the right direction.

Katherine Hilton



Sophomore HS UB, BB New Orleans, La. Major: Photography Birthday: March 6,1983

CLUB/HIGH SCHOOL

Attended Crescent City Baptist High School in New Orleans, La... Was a member of the National Honors Society ... Recipient of the Tidewater Scholarship ... Also earned letters in basketball,track and swimming ... Trained at the Northshore Center for Artistic Gymnastics under coach Brian Neal ... Qualified for the regional championships on 1998,1999 and 2000.

PERSONAL

Daughter of Cameron Hilton and Nancy Duiyer ... Has a younger brother, Daniel, and a younger sister, Elizabeth ... Born March 6,1983, in Wyoming ... Majoring in phot ography.

Nickname: Kat

Favorite Food: Spinach and artichoke dip, my mom's chicken and dumplings and McDonald's egg McMuffin Favorite Color: Light blue, pink and lime green Favorite TV Show: I Love Lucy, The Cosby Show I can't believe I watch: Mary Kate and Ashley Olsen movies with Rachel Favorite Movie: Remember the Titans Favorite Actor: Denzel Washington Favorite Class in School: Art class... no lectures. Favorite Book: The "Left Behind" series One word that best describes me: Radiant I love... dancing, music, playing sports, sleeping in,goofing off and being barefoot. Favorite Quote: "The distance between your problem and the solution is your knees and the floor, those that fall to their knees before Jesus will have the strength to stand up to anything."

Something most people don't know about me is... I was born in Wyoming and lived there for two years.

My dream job is... to be a movie star.

LSU GYMNASTICS


My most memorable moment at LSU... was playing capture the flag at 1 a.m. in the quad with my friends.

If I won a million dollars, I would... tithe first, buy a sports scooter and a much need car and pig out at Ruth's Chris Steak House. I would most like to visit... New York and Italy.

The most influential person in my life to this point is... my mom, I know I wouldn't be who I am today without her.

The thing I like most about LSU is... everything, but especially the friends I've made and the experiences we've shared.

Gymnasts Kelly Lea



Freshman HS All-Around Bethlehem, Pa. Major: Forensics Birthday: Dec. 30,1983

CLUB/HIGH SCHOOL

Attended Liberty High School in Bethlehem, Pa... Graduated with a 4.3 GPA ... A member of the school's honor roll ... Coached by Bill and Donna Strauss at the Parkette National Gymnastics Training Center ... A four-time Junior Olympic national qualifier ... Placed fifth on the vault at the 1999 national championships ... 2001 regional champion ... Two-time state champion, winning titles in 2000 and 2001 ... Member of the 1999 and 2001 Pennsylvania state championship teams.

PERSONAL

Daughter of Kevin and Janet Lea ... Has a younger brother Chris ... Her uncle, Mike Carroll, played football at Missouri and later with the Minnesota Vikings ... Born Dec. 30, 1983, in St. Louis, Mo. ... Majoring in forensics.

Favorite Food: Spaghetti Favorite Color: Blue Favorite TV Show: Friends I can't believe I watch: Survivor Favorite Movie: Save the Last Dance Favorite Actress: Jennifer Aniston Favorite CD: Usher Favorite Subject in School: Science Favorite Book: Tuesdays With Morrie Favorite Professional Athlete: Ozzie Smith I love... my family. Something most people don't know about me is... I've been on The Cosby Show. In my spare time I like to... go shopping. My dream job is... to be a forensic scientist. My most prized possessions are... my pictures of my family and friends. Before a meet I ... pray My most memorable moment at LSU... was being offered a scholarship. If I won a million dollars, I would... spend a little and invest the rest. I would most like to visit: Australia If I could meet any person, living or dead, it would be... God. The most influential people in my life to this point have been... my parents because they have given me the opportunity/courage to do what I do.

The thing I like most about LSU is... my teammates.

RikkiL'Heureux



Freshman HS All-Around Crawfordville, Fla. Major: Kinesiology Birthday: Jan.29,1984

CLUB/HIGH SCHOOL

Attended Wakulla High School in Crawfordville, Fla. ... Trained at the Tallahassee Gymnastics Center under Mike Body ... A four-time Junior Olympic national qualifier.

PERSONAL

Daughter of Ron and Karen L'Heureux ... Born Jan.29,1984,in Tallahassee, Fla... Majoring in kinesiology.

Favorite Food: Hot winas Favorite Color: Purple Favorite TV Show: Friends. The Real World I can't believe I watch: The Anna Nicole Show Favorite Movie: The Skulls Favorite Actor and Actress: Paul Walker and Julia Roberts Favorite Musical Artist or Group: Britney Spears I can't believe I listen to: Country music Favorite Professional Athletes: Peter Warrick One word that best describes me: Crazy Hove... my family, Matt and my pets. In my spare time I like to... fish and shop. My dream job is... to be a neonatal or plastic surgeon. Before a meet I... kiss my lucky monkey and my lucky plaque my dad gave me. My most memorable moment at LSU... was moving into East Campus Apartments. If I won a million dollars, I would... go on a vacation, go shopping and buy my dream beach house. I would most like to visit... anywhere that has nice beaches.

The most influential person in my life to this point is... my mom, because she's perfect and knows everything.

Terin Martinjak



Freshman HS All-Around Largo, Fla. Major: Undecided Birthday: June 4,1984

CLUB/HIGH SCHOOL

Attended Clearwater High School in Clear water, Fla.... Was a member of the National Honor Society, the Spanish National Honor Society and the Math National Honor Society ... Trained at Tampa Bay Turners under coaches Brad Harris and Mary Linneme yer ... Threetime national qualifier (2000-02) ... Runner-up on the vault and beam at the 2002 national championships ... Regional champion on the vault and floor in 2002 ... Won the vault and beam at the 2001 regional championships ... Level 9 East National Vault Champion in 2000 ... Won the vault, bars and all-around regional titles that same year ... Was also the state champion on the vault, bars and in the allaround in 2000 ... Helped her team to the Level 9 state championship in 2000 and the Level 10 state title in 2001.

PERSONAL

Daughter of Robert Martinjak and Karen Howard ... Has a younger brother, Tony ... Born June 4, 1984, in Seoul, Korea... Undecided on major.

Nickname: T, T-Jak Favorite Food: Vegetarian lasagna Favorite Color: Purple Favorite TV Show: Friends I can't believe I watch: Jackass Favorite Movie: Top Gun and Shrek Favorite Actor: Brad Pitt Favorite Musical Group: Dave Matthews Band I can't believe I listen to: Alazae Favorite CD: My random mixes Favorite Book: The Little Engine That Could One word that best describes me: Unique Hove... to laugh. Favorite Quote: "Dance like nobody is watching!" Something most people don't know about me is... I was born in Seoul, South Korea. In my spare time I like to... dance and shop. Before a meet I ... pray. If I won a million dollars, I would... invest it. If I could meet any person, living or dead, it would be... God. The most influential person in my life to this point is... my aunt because she has always been there for me. The thing I like most about LSU is... the independence.

2003 LSU

GYMNASTICS

Lindsey Thompson



Freshman HS All-Around Denham Springs, La. Major: Pre-Med Birthday: Aug. 11,1983

CLUB/HIGH SCHOOL

Attended Denham Springs High School in Denham Springs, La.... Was a member of the honor roll ... Trained at Gymnasiana under coach Richard Badeaux ... A six-time regional qualifier and a threetime state champion.

PERSONAL

Daughter of Jay and Sandy Thompson ... Is the fourth of six children ... Her brother Charlie Thompson plays basketball at LSU... Born Aug. 11,1983,in Baton Rouge ... A pre-med major.

Nickname: |T Favorite Food: Ice cream Favorite Color: Hot Pink Favorite TV Show: Friends I can't believe I watch: American Idol Favorite Movie: Sweet Home Alabama Favorite Actor: Josh Harnett Favorite Musical Artist: Avril Lavigne Favorite Subject in School: Biology Favorite Book: The Rescue Favorite Professional Athletes: Chipper Jones One word that best describes me: Crazy Hove... to go shopping. Favorite Quote: "When you hug someone, don't be the first to let go." Something most people don't know about me is... I am one of five girls. In my spare time I like to... shop. My dream job is... to be a pediatrician. My most prized possessions are... my pictures. Before a meet I... get myself focused. If I won a million dollars, I would... put some away in savings, give some to my family and then go to the mall. I would most like to visit: Australia If I could meet any person, living or dead, it would be... Reese Witherspoon. The thing I like most about LSU is... the people.

Season in Review

Super Six Challenge

Jan.11,2002 Gainesville, Fla.

Final Team Scores:

Georgia – 196.525 Alabama – 195.725 UCLA – 195.650 Florida – 194.600 LSU – 193.825 Penn State – 193.375

TIGERS OPEN 2002 WITH FIFTH-PLACE FINISH AT SUPER SIX CHALLENGE

It was a tale of two meets for the LSU gymnastics team on Jan.11 at the Super Six Challenge. The first half of the meet saw the Tigers struggle having to count a fall on both the bars and beam. The second half of the meet saw the Tigers explode behind a perfect 10.0 on the floor by Nicki Arnstad to record scores above 49.000 on each of the last two events. Add the two halves together and LSU came up with a fifth-place finish at the Super Six Challenge, scoring a respectable 193.825.

Arnstad's 10.0 on the floor was only the second in school history on the event and the first since the 1991 season. Other top performances at the Super Six Challenge included a 9.950 on the floor from Marina Degteva,another 9.950 from Shanyn MacEachern on the vault and a 9.925 from Kristin Uransky, also on the vault.

Meet #2 LSU vs. Auburn

Jan.18,2002 Baton Rouge, La.

Final Team Scores:

LSU – 196.200 Auburn – 194.775

LSU BREAKS OUT IN VICTORY OVER AUBURN

LSU's gymnastics team was at its best on Jan.18, taking a 196.200-194.775 decision over No.22 Auburn. The Tigers delighted the crowd in the home opener scoring a 196 at their earliest point of any season in school history. LSU swept the individual event honors as Nicki Arnstad won the beam,floor and all-around titles, Sharene Mamby claimed the bars title and Kristin Uransky won the vault.

The Tigers improved dramatically on the bars from the prior week posting an eye-popping 49.450. The floor was also a high point for the Tigers as they recorded a 49.150. The win marked the 19th consecutive for LSU against Auburn, a streak that dates back to 1993.

Meet #3 LSU vs. Florida

Jan.25,2002 Gainesville, Fla.

Final Team Scores:

Florida – 194.925 LSU – 194.750

TIGERS FALL SHORT AT FLORIDA

For the second time in three weeks a slow start cost the Tigers in Gainesville, as No. 5 LSU fell to 16thranked Florida,194.925-194.750. The Tigers dug themselves into a hole in the first rotation,scoring just a 47.875 on the bars. Despite following with marks of 48.975 on the vault and 49.000 on the floor the Tigers still trailed entering the final rotation.LSU's solid 48.900 on the beam narrowed the gap but it wouldn't prove to be enough to overcome the Gators who finished less then two-tenths of a point ahead of LSU in the final standings.

Individually, Nicki Arnstad won the floor title for the third time in as many weeks, posting her second straight 9.900.

Meet #4 LSU vs. Utah

Feb. 1,2002 Baton Rouge, La.

Final Team Scores:

LSU – 196.100 Utah – 196.125

TIGERS UPSET TOP RANKED UTAH

For the second time in three years the Utah gymnastics team came to Baton Rouge with the No. 1 ranking, and for the second time in three years they left on the short end of an LSU upset. The Tigers used an improbable finish to stun No. 1 Utah by the narrowest of margins, 196.125-196.100.

With the Tiger's top floor competitor, Nicki Arnstad, on the sidelines with a mid-foot sprain,true freshman Rachel Franzella subbed for the All-American in the No. 6 spot. Needing a 9.825 to tie and a 9.85 to win, Franzella coolly delivered a 9.85 in her first competitive collegiate routine to knock off top-ranked Utah.LSU's win marked only the third time ever in school history that a Tiger gymnastics team had defeated a No. 1 ranked opponent.

LSU vs. Alabama

Feb. 8,2002 Baton Rouge, La.

Final Team Scores:

LSU – 196.925 Alabama – 196.575

TIGERS ROLL PAST No. 4 TIDE

For the second straight week the LSU gymnastics team shocked a top-five opponent in Baton Rouge as the Tigers rolled over No. 4 Alabama 196.925-196.575.

Beth Boudreaux earned SEC Gymnast of the Week honors after scoring season-high marks on three events, including a 9.950 on the bars to help the Tigers post a school record tying 49.550 score.

LSU held a slight lead heading into the final rotation and put a punctuation mark on the win with a season-high 49.400 on the floor. The Tigers' floor score was highlighted by a pair of 9.925's from event co-champions Rachel Franzella and Lauren Companioni.

LSU vs. Denver

Feb. 16,2002 Denver, Colo.

Final Team Scores:

Denver – 196.050 LSU – 195.825

TIGERS FALL JUST SHORT IN DENVER

The Tigers came up with their best road effort of the season to date against Denver, but unfortunately had to count a fall on the beam in the final rotation leaving the doors open for the 15th-ranked Pioneers to upend LSU,196.050-195.825.

The Tigers held a commanding lead at the midway point having posted scores of 49.225 on the bars and 49.175 on the vault. However a season low 48.875 on the floor followed by a 48.550 effort on the beam allowed Denver to climb its way back to the top in the final two rotations.

Despite not taking home the team title, LSU swept the individual event honors as Marina Degteva won the vault (9.900), Kristin Uransky and Sharene Mamby shared the bars title (9.875),and Lauren Companioni won the floor (9.875) while sharing the beam title with Beth Boudreaux (9.850).

Meet #7 LSU vs. Iowa

Feb. 22,2002 Baton Rouge, La.

Final Team Scores:

LSU – 196.725 Iowa – 194.825

TIGERS REBOUND AGAINST IOWA

LSU rebounded from its loss to Denver with a convincing 196.725-194.825 win over No. 18 Iowa. Lauren Companioni shared the floor and beam titles with scores of 9.925 and 9.875, respectively, to help pace the Tiger squad.

As a team,LSU won each of the four events and posted scores above 49.000 on three of the four events. Of particular note was a season-best score of 49.375 on the beam as the Tigers counted five identical scores of 9.875.

Individual highlights for LSU came in Shanyn MacEachern's meet-winning 9.900 performance on the vault and Marina Degteva and Sharene Mamby's pair of 9.900's on the bars that earned them top honors on the event.

Meet #8 LSU vs. Kentucky

March 1,2002 Baton Rouge, La.

Final Team Scores:

LSU – 197.500 Kentucky – 194.750

BREAUX GETS CAREER WIN NO. 400 IN CON-VINCING VICTORY OVER GYMKATS

The LSU Tigers shattered the school record with a final team score of 197.500 to coast to victory over conference foe Kentucky (194.750). The Tigers broke the

2003 LSU GYMNASTICS

school record on the bars as well, posting an impressive 49.650 mark behind a 9.975 from Beth Boudreaux and a pair of 9.950's from Sharene Mamby and Marina Degteva.

Boudreaux later added the beam title to her credits, matching her career-best on the event with a mark of 9.925. Kristin Uransky posted a career-high score of her own, recording a 9.950 on the vault to win the event.

Scoring above a 49.000 on all four events for the first time since the 2000 season,the Tigers improved upon the previous school record mark of 197.150 set in 1997. With the win,the Tigers improved to 43-3 all-time against Kentucky and head coach D-D Breaux recorded her 400th career victory – 285 regular season wins, 115 postseason victories.

Meet #9 LSU vs. Georgia

March 8,2002 Athens, Ga.

Final Team Scores:

Georgia – 197.450 LSU – 196.675

SEASON HIGH ROAD SCORE NOT ENOUGH FOR TIGERS AT GEORGIA

Despite posting its best road score of the season LSU was unable to overcome top-ranked Georgia,as the GymDogs won the 197.450-196.675 decision in Athens. The Tigers nearly scored better then 49.000 across the board for the second straight week,but came up just short, turning in a 48.950 on the vault. LSU posted scores of 49.225 on the bars, 49.075 on the beam and a then season-high of 49.425 on the floor.

A trio of LSU athletes earned runner-up honors for their performances, as Lauren Companioni scored a career-best 9.950 on the floor, Shanyn MacEachern posted a 9.900 on the vault and Beth Boudreaux tied with Georgia's Chelsa Byrd on the bars recording a 9.900.

LSU vs. Centenary/Rhode Island

March 15,2002 Baton Rouge, La.

Final Team Scores:

LSU – 197.675 Rhode Island – 191.700 Centenary – 189.450

TIGERS SHATTER SCHOOL RECORD IN TRI-MEET VICTORY

For the second time in three weeks the LSU gymnastics team shattered the school record, posting an impressive 197.675 in a tri-meet victory over Rhode Island (191.700) and Centenary (189.450). The senior class stole the show on "senior night" as Marina Degteva won the vault and floor, Beth Boudreaux won the bars and beam and Nicki Arnstad claimed the all-around title. Degteva took home the vault crown with a careerbest mark of 9.975 and later added a pair of 9.950s on the bars and floor. Boudreaux had a career night winning the bars with a 9.975, the beam with a 9.950 and then tying for third on the floor with a 9.900. Arnstad capped off the individual honors for the Tigers winning the all-around title with a career-best score of 39.450. As a team, the Tigers posted season highs of 49.350 on the vault and 49.550 on the floor, while also turning in solid performances on the bars and beam recording marks of 49.500 and 49.275, respectively.

SEC Championships

March 23,2002 Birmingham, Ala.

Final Team Scores:

Georgia – 197.025 Alabama – 196.925 Florida – 196.425 LSU – 196.225 Kentucky – 194.325 Auburn – 194.325

LSU FOURTH AT SEC CHAMPIONSHIPS

Even LSU's second-best road score of the season wouldn't be enough at the 2002 SEC Championships as the Tigers finished fourth in the meet for the second straight year, posting a score of 196.225. Host Georgia took home the team title (197.025),while Alabama (196.925) and Florida (196.425) rounded out the field's top-three.

Two Tigers earned all-SEC honors as Nicki Arnstad finished second in the all-around and third on the vault with scores of 39.325 and 9.900, respectively. Rebecca Lightsey also earned runner-up honors for her 9.900 performance on the balance beam. Arnstad and Marina Degteva were the only other Tigers to secure top-five finishes as Arnstad placed fourth on the beam (9.875) and Degteva tied for fifth on the vault (9.875).

NCAA Central Regional Championships

April 4,2002 Baton Rouge, La.

Final Team Scores:

LSU – 196.450 Florida – 195.900 Iowa State – 195.400 Central Michigan – 193.675 New Hampshire – 193.075 Illinois State – 189.975

TIGERS WIN FIRST REGIONAL TITLE IN 16 YEARS

Nicki Arnstad won the floor and all-around titles while pacing the Tiger gymnastics team to its first NCAA Regional title in 16 years. LSU turned in an impressive 196.450 to outdistance runner-up and fellow NCAA qualifier Florida (195.900). Iowa State finished in third and was followed by Central Michigan, New Hampshire and Illinois State in the team standings.

LSU took three of the four event titles, coming up with winning marks of 49.525 on the floor, 49.250 on the vault and 48.975 on the bars.

Arnstad turned in her second perfect 10.0 of the season to capture the floor title and secure the individual all-around crown, tying her career-best mark of 39.450.

2003 LSU GYMNASTICS

NCAA Championships

April 18,2002 Tuscaloosa, Ala.

Final Team Scores – Session I:

Utah – 196.775 Georgia – 196.650 Nebraska – 196.575 Michigan – 196.175 LSU – 195.850 Arizona – 194.975

ARNSTAD WINS NATIONAL CHAMPIONSHIP, TIGERS FINISH EIGHTH

Nicki Arnstad capped off an amazing career with a dazzling 9.950 performance in the finals of the floor exercise to win LSU's first national championship in modern gymnastics history at the 2002 NCAA Championships. Arnstad also earned All-America hon-ors in the all-around for the second straight year, finishing 13th overall with a score of 39.275.

Arnstad's score anchored an LSU team that finished fifth in its session and eighth overall in the final team standings with a score of 195.850. The Tigers broke the 49.000 barrier on just one event, scoring a 49.375 on the floor behind a 9.925 by Arnstad and a 9.900 by Lauren Companioni. Companioni's mark advanced her to the event finals where she also earned All-America accolades, scoring a 9.875.



Nicki Arnstad accepts the national title trophy for the floor exercise at the 2002 NCAA Championships.

Final Team Statistics

2002 LSU Meet-by-Meet Results

(16-14 Overall, 3-5 SEC, 6-4 Postseason)

G Y M N A S T S

<i>DATE</i> Jan.11	<i>site</i> Gainesville, Fla.	<i>opponent</i> Georgia	<i>vault</i> 49.150	bars 48.725	<i>BEAM</i> 49.325	<i>FLOOR</i> 49.325	<i>теам</i> 196.525	<i>attendanci</i> 6,185
		Alabama	48.850	49.050	48.350	49.475	195.725	-,
		UCLA	49.400	49.100	48.225	48.925	195.650	
		Florida	48.825	47.850	48.775	49.150	194.600	
		LSU	49.175	48.125	47.150	49.375	193.825	
		Penn State	48.100	47.925	48.600	48.750	193.375	
Jan.18	Baton Rouge, La.	LSU	48.725	49.450	48.875	49.150	196.200	1,448
		Auburn	48.875	48.650	48.500	48.750	194.775	
Jan.25	Gainesville, Fla.	Florida	48.975	48.425	48.650	48.875	194.925	2,389
		LSU	48.975	47.875	48.900	49.000	194.750	
Feb. 1	Baton Rouge, La.	LSU	49.100	49.175	48.900	48.950	196.125	1,899
		Utah	48.900	48.600	49.350	49.250	196.100	
Feb. 8	Baton Rouge, La.	LSU	48.875	49.550	49.100	49.400	196.925	2,009
		Alabama	49.200	49.025	49.100	49.250	196.575	
Feb. 16	Denver, Colo.	Denver	48.600	49.175	49.075	49.200	196.050	1,202
		LSU	49.175	49.225	48.550	48.875	195.825	
Feb. 22	Baton Rouge, La.	LSU	49.200	48.850	49.375	49.300	196.725	1,642
		lowa	48.750	48.375	48.475	49.225	194.825	
March 1	Baton Rouge, La.	LSU	49.150	49.650	49.325	49.375	197.500	1,090
		Kentucky	48.650	48.400	48.400	49.300	194.750	
March 8	Athens, Ga.	Georgia	49.325	49.350	49.275	49.500	197.450	9,951
		LSU	48.950	49.225	49.075	49.425	196.675	
March 14	Baton Rouge, La.	LSU	49.350	49.500	49.275	49.550	197.675	2,101
		Rhode Island	47.800	48.375	46.750	48.775	191.700	
		Centenary	47.900	47.800	46.225	47.525	189.450	
March 24	SEC Championships	Georgia	49.225	49.350	48.975	49.475	197.025	7,023
	Birmingham, Ala.	Alabama	49.275	49.425	48.875	49.350	196.925	
		Florida	49.075	49.150	48.925	49.275	196.425	
		LSU	48.900	49.250	48.975	49.100	196.225	
		Auburn Kentucky	49.075 48.700	48.400 49.050	48.400 47.700	48.650 48.875	194.325 194.325	
April 2	NCAA Regionals	LSU	49.250	48.975	48.700	49.525	196.450	1,196
April 2	Baton Rouge, La.	Florida	49.100	48.625	48.825	49.350	195.900	1,170
	Baton Nougo, Eu.	Iowa State	48.900	48.775	48.650	49.075	195.400	
		C. Michigan	48.925	47.375	48.075	49.300	193.675	
		New Hampshire	48.550	48.050	47.950	48.525	193.075	
		Illinois State	48.225	45.850	47.475	48.425	189.975	
April 18	NCAA Championships	Utah	49.100	48.950	49.450	49.275	196.775	5,143
	•	Georgia	49.200	49.000	49.300	49.150	196.650	
		Nebraska	49.300	49.150	49.050	49.075	196.575	
		Michigan	49.225	48.500	49.200	49.250	196.175	
		LSU	48.925	48.750	48.800	49.375	195.850	
		Arizona	48.825	48.700	48.475	48.975	194.975	
		/ IIIZOIIId						
	on Averages t Season Averages		49.059 48.844	49.046 48.573	48.846 48.530	49.243 49.043	196.212 195.023	3,237

2002 Individual Meet-by-Meet Results

Nicki Arnstad

	VAULT	BARS	BEAM	FLOOR	A-A
at Super Six	9.700	9.225	9.250	10.000	38.125
Auburn	9.700	9.900	9.850	9.900	39.350
at Florida	9.750	9.150	9.875	9.850	38.675
Utah	9.775	9.250	9.850		
Alabama	Did Not (Compete			
at Denver	Did Not (Compete			
lowa	9.775	9.850e	9.850		
Kentucky	9.700	9.800	9.850		
at Georgia	9.850	9.825	9.850		
Rhode Island/Centenary	9.850	9.850	9.850	9.900	39.450
SEC Championships	9.900	9.800	9.875	9.750	39.325
NCAA Regionals	9.850	9.775	9.825	10.000	39.450
NCAA Championships	9.800	9.700	9.850	9.925	39.275
Season Average	9.786	9.628	9.800	9.904	39.093

Lindsay Beddow

	VAULT	BARS	BEAM	FLOOR	A-A
at Super Six		9.625	9.500		
Auburn			9.650		
at Florida			9.675		
Utah			8.500		
Alabama		9.800	9.775		
at Denver		9.800	9.825		
lowa		9.250	9.875		
Kentucky		9.775e	9.825		
at Georgia		9.825			
Rhode Island/Centenary		9.800	9.800		
SEC Championships		9.825	9.750		
NCAA Regionals			9.700		
NCAA Championships	Did Not	Compete			
Season Average		9.683	9.642		

Beth Boudreaux

	VAULT	BARS	BEAM	FLOOR	A-A
at Super Six			9.800	9.725	
Auburn		9.850	9.800		
at Florida		9.675	9.825		
Utah		9.800	9.750		
Alabama		9.950	9.850	9.825	
at Denver		9.375	9.850	9.800	
lowa		9.825	9.875	9.900	
Kentucky		9.975	9.925	9.875	
at Georgia		9.900	9.850	9.850	
Rhode Island/Centenary		9.975	9.950	9.900	
SEC Championships		9.350	9.800	9.850	
NCAA Regionals		9.825	9.700	9.900	
NCAA Championships		9.750	9.750	9.875	
Season Average		9.773	9.819	9.864	

Brooke Cazeaux

DI UURE CALEAUN					
	VAULT	BARS	BEAM	FLOOR	A-A
at Super Six		9.725	8.750	9.875	
Auburn		9.875		9.500	
at Florida		9.725	9.675	9.575	
Utah		9.825		9.825	
Alabama		9.825		9.850	
at Denver		9.850			
lowa		9.850			
Kentucky		9.875		9.875	
at Georgia		9.800	9.850	9.875	
Rhode Island/Centenary		9.550		9.925	
SEC Championships		9.875		9.850	
NCAA Regionals		9.700		9.850	
NCAA Championships		9.725	9.700	9.800	
Season Average		9.785	9.494	9.800	

Lauren Companioni					
	VAULT	BARS	BEAM	FLOOR	A-A
at Super Six	9.625		9.625	9.825	
Auburn at Florida	9.650 9.450		9.725 9.725	9.825 9.825	
Utah	9.430 9.725		9.725	9.825	
Alabama	9.700		9.825	9.925	
at Denver	9.575		9.850	9.875	
lowa			9.875	9.925	
Kentucky	9.650		9.850	9.900	
at Georgia	9.725		9.350	9.950	
Rhode Island/Centenary	0.750		9.775	9.850	
SEC Championships	9.750		9.225	9.800	
NCAA Regionals NCAA Championships	9.800 9.775		9.700 9.700	9.875 9.900	
Season Average	9.675		9.700	9.831	
g-					
Adrienne Couret					
at Curran Chu	VAULT	BARS	BEAM	FLOOR	A-A
at Super Six Auburn	9.750 9.700				
at Florida	9.700			9.125	
Utah	9.725			7.125	
Alabama	9.700		8.450		
at Denver	9.775		9.750		
lowa	9.800				
Kentucky	9.775		9.850		
at Georgia	9.700		0.475	0.475	
Rhode Island/Centenary	9.800		9.175e	9.175e	
SEC Championships NCAA Regionals	9.725 9.850				
NCAA Championships	9.830				
Season Average	9.750		9.350	9.150	
C C					
Marina Degteva					
	VAULT	BARS	BEAM	FLOOR	A-A
at Super Six	9.850	8.750		9.950	A-A
	9.850 9.825	8.750 9.900	<i>BEAM</i> 8.700e	9.950 9.750	A-A
at Super Six Auburn	9.850	8.750		9.950	<i>A-A</i>
at Super Six Auburn at Florida	9.850 9.825 9.850	8.750 9.900 9.200		9.950 9.750 9.875	A-A
at Super Six Auburn at Florida Utah	9.850 9.825 9.850 9.925 9.825 9.900	8.750 9.900 9.200 9.850 9.925 9.825		9.950 9.750 9.875	A-A
at Super Six Auburn at Florida Utah Alabama at Denver Iowa	9.850 9.825 9.850 9.925 9.825 9.900 9.850	8.750 9.900 9.200 9.850 9.925 9.825 9.900		9.950 9.750 9.875	A-A
at Super Six Auburn at Florida Utah Alabama at Denver Iowa Kentucky	9.850 9.825 9.850 9.925 9.825 9.900 9.850 9.850	8.750 9.900 9.200 9.850 9.925 9.825 9.900 9.950		9.950 9.750 9.875 9.875	A-A
at Super Six Auburn at Florida Utah Alabama at Denver Iowa Kentucky at Georgia	9.850 9.825 9.850 9.925 9.825 9.900 9.850 9.850 9.725	8.750 9.900 9.200 9.850 9.925 9.825 9.900 9.950 9.825		9.950 9.750 9.875 9.875 9.875	A-A
at Super Six Auburn at Florida Utah Alabama at Denver Iowa Kentucky at Georgia Rhode Island/Centenary	9.850 9.825 9.850 9.925 9.900 9.850 9.850 9.725 9.975	8.750 9.900 9.200 9.850 9.925 9.825 9.900 9.950 9.825 9.950		9.950 9.750 9.875 9.875 9.875 9.875 9.875 9.950	A-A
at Super Six Auburn at Florida Utah Alabama at Denver Iowa Kentucky at Georgia Rhode Island/Centenary SEC Championships	9.850 9.825 9.850 9.925 9.825 9.900 9.850 9.850 9.725 9.975 9.875	8.750 9.900 9.200 9.850 9.925 9.825 9.900 9.950 9.825 9.950 9.875		9.950 9.750 9.875 9.875 9.875 9.875 9.875 9.950 9.700	A-A
at Super Six Auburn at Florida Utah Alabama at Denver Iowa Kentucky at Georgia Rhode Island/Centenary	9.850 9.825 9.850 9.925 9.900 9.850 9.850 9.725 9.975	8.750 9.900 9.200 9.850 9.925 9.825 9.900 9.950 9.825 9.950		9.950 9.750 9.875 9.875 9.875 9.875 9.875 9.950	A-A
at Super Six Auburn at Florida Utah Alabama at Denver Iowa Kentucky at Georgia Rhode Island/Centenary SEC Championships NCAA Regionals	9.850 9.825 9.850 9.925 9.825 9.900 9.850 9.850 9.725 9.975 9.875 9.825	8.750 9.900 9.200 9.850 9.925 9.825 9.900 9.950 9.825 9.950 9.875 9.800		9.950 9.750 9.875 9.875 9.875 9.875 9.875 9.950 9.700 9.900	AA
at Super Six Auburn at Florida Utah Alabama at Denver Iowa Kentucky at Georgia Rhode Island/Centenary SEC Championships NCAA Regionals NCAA Championships Season Average	9.850 9.825 9.850 9.925 9.825 9.900 9.850 9.850 9.725 9.975 9.875 9.825 9.850	8.750 9.900 9.200 9.850 9.925 9.825 9.900 9.950 9.825 9.950 9.875 9.800 9.775		9.950 9.750 9.875 9.875 9.875 9.875 9.875 9.950 9.700 9.900 9.850	A-A
at Super Six Auburn at Florida Utah Alabama at Denver Iowa Kentucky at Georgia Rhode Island/Centenary SEC Championships NCAA Regionals NCAA Championships	9.850 9.825 9.850 9.925 9.825 9.900 9.850 9.725 9.975 9.875 9.875 9.825 9.850	8.750 9.900 9.200 9.850 9.925 9.825 9.900 9.950 9.825 9.950 9.875 9.800 9.775		9.950 9.750 9.875 9.875 9.875 9.875 9.875 9.950 9.700 9.900 9.850	A-A
at Super Six Auburn at Florida Utah Alabama at Denver Iowa Kentucky at Georgia Rhode Island/Centenary SEC Championships NCAA Regionals NCAA Championships Season Average	9.850 9.825 9.850 9.925 9.900 9.850 9.725 9.875 9.875 9.875 9.825 9.850 9.856	8.750 9.900 9.200 9.850 9.925 9.825 9.900 9.950 9.825 9.950 9.875 9.800 9.775 9.733	8.700e	9.950 9.750 9.875 9.875 9.875 9.875 9.950 9.950 9.900 9.850 9.850	
at Super Six Auburn at Florida Utah Alabama at Denver Iowa Kentucky at Georgia Rhode Island/Centenary SEC Championships NCAA Regionals NCAA Championships Season Average Rachel Franzella at Super Six Auburn	9.850 9.825 9.850 9.925 9.900 9.850 9.725 9.875 9.875 9.875 9.825 9.850 9.856	8.750 9.900 9.200 9.850 9.925 9.825 9.900 9.950 9.825 9.950 9.875 9.800 9.775 9.733	8.700e	9.950 9.750 9.875 9.875 9.875 9.875 9.950 9.950 9.900 9.850 9.850	
at Super Six Auburn at Florida Utah Alabama at Denver Iowa Kentucky at Georgia Rhode Island/Centenary SEC Championships NCAA Regionals NCAA Championships Season Average Rachel Franzella at Super Six Auburn at Florida	9.850 9.825 9.850 9.925 9.825 9.900 9.850 9.850 9.725 9.875 9.875 9.875 9.825 9.850 9.856	8.750 9.900 9.200 9.850 9.925 9.825 9.900 9.950 9.825 9.950 9.875 9.800 9.775 9.733	8.700e	9.950 9.750 9.875 9.875 9.875 9.875 9.950 9.700 9.900 9.850 9.850 9.850	
at Super Six Auburn at Florida Utah Alabama at Denver Iowa Kentucky at Georgia Rhode Island/Centenary SEC Championships NCAA Regionals NCAA Championships Season Average Rachel Franzella at Super Six Auburn at Florida Utah	9.850 9.825 9.850 9.925 9.825 9.900 9.850 9.850 9.725 9.875 9.875 9.875 9.825 9.850 9.856	8.750 9.900 9.200 9.850 9.925 9.825 9.900 9.855 9.950 9.875 9.800 9.775 9.733	8.700e	9.950 9.750 9.875 9.875 9.875 9.875 9.950 9.700 9.900 9.850 9.850 FLOOR 9.850	
at Super Six Auburn at Florida Utah Alabama at Denver Iowa Kentucky at Georgia Rhode Island/Centenary SEC Championships NCAA Regionals NCAA Regionals NCAA Championships Season Average Rachel Franzella at Super Six Auburn at Florida Utah Alabama	9.850 9.825 9.850 9.925 9.825 9.900 9.850 9.850 9.725 9.875 9.875 9.875 9.825 9.850 9.856	8.750 9.900 9.200 9.850 9.925 9.825 9.900 9.855 9.950 9.875 9.800 9.775 9.733	8.700e	9.950 9.750 9.875 9.875 9.875 9.875 9.950 9.700 9.900 9.850 9.850 9.850 9.850 9.925	
at Super Six Auburn at Florida Utah Alabama at Denver Iowa Kentucky at Georgia Rhode Island/Centenary SEC Championships NCAA Regionals NCAA Regionals NCAA Championships Season Average Rachel Franzella at Super Six Auburn at Florida Utah Alabama at Denver	9.850 9.825 9.850 9.925 9.825 9.900 9.850 9.850 9.725 9.875 9.875 9.875 9.825 9.850 9.856	8.750 9.900 9.200 9.850 9.925 9.825 9.900 9.855 9.950 9.875 9.800 9.775 9.733	8.700e	9.950 9.750 9.875 9.875 9.875 9.875 9.950 9.700 9.900 9.850 9.850 9.850 9.850 9.850 9.925 9.800	
at Super Six Auburn at Florida Utah Alabama at Denver Iowa Kentucky at Georgia Rhode Island/Centenary SEC Championships NCAA Regionals NCAA Regionals NCAA Regionals NCAA Championships Season Average Rachel Franzella at Super Six Auburn at Florida Utah Alabama at Denver Iowa	9.850 9.825 9.850 9.925 9.825 9.900 9.850 9.850 9.725 9.875 9.875 9.875 9.825 9.850 9.856	8.750 9.900 9.200 9.850 9.925 9.825 9.900 9.855 9.950 9.875 9.800 9.775 9.733	8.700e	9.950 9.750 9.875 9.875 9.875 9.875 9.950 9.700 9.900 9.850 9.850 9.850 9.850 9.850 9.825 9.800 9.850	
at Super Six Auburn at Florida Utah Alabama at Denver Iowa Kentucky at Georgia Rhode Island/Centenary SEC Championships NCAA Regionals NCAA Regionals NCAA Championships Season Average Rachel Franzella at Super Six Auburn at Florida Utah Alabama at Denver Iowa Kentucky	9.850 9.825 9.850 9.925 9.825 9.900 9.850 9.850 9.725 9.875 9.875 9.875 9.825 9.850 9.856	8.750 9.900 9.200 9.850 9.925 9.825 9.900 9.855 9.950 9.875 9.800 9.775 9.733	8.700e	9.950 9.750 9.875 9.875 9.875 9.875 9.950 9.700 9.900 9.850 9.850 9.850 9.850 9.850 9.925 9.800	
at Super Six Auburn at Florida Utah Alabama at Denver Iowa Kentucky at Georgia Rhode Island/Centenary SEC Championships NCAA Regionals NCAA Regionals NCAA Regionals NCAA Championships Season Average Rachel Franzella at Super Six Auburn at Florida Utah Alabama at Denver Iowa	9.850 9.825 9.850 9.925 9.825 9.900 9.850 9.850 9.725 9.875 9.875 9.875 9.825 9.850 9.856	8.750 9.900 9.200 9.850 9.925 9.825 9.900 9.855 9.950 9.875 9.800 9.775 9.733	8.700e	9.950 9.750 9.875 9.875 9.875 9.875 9.950 9.700 9.900 9.850 9.850 9.850 9.850 9.925 9.800 9.850 9.850 9.850 9.850 9.850 9.850	
at Super Six Auburn at Florida Utah Alabama at Denver Iowa Kentucky at Georgia Rhode Island/Centenary SEC Championships NCAA Regionals NCAA Championships Season Average Rachel Franzella at Super Six Auburn at Florida Utah Alabama at Denver Iowa Kentucky at Georgia Rhode Island/Centenary SEC Championships	9.850 9.825 9.850 9.925 9.825 9.900 9.850 9.850 9.725 9.875 9.875 9.875 9.825 9.850 9.856	8.750 9.900 9.200 9.850 9.925 9.825 9.900 9.855 9.950 9.875 9.800 9.775 9.733	8.700e	9.950 9.750 9.875 9.875 9.875 9.875 9.950 9.700 9.900 9.850 9.850 9.850 9.925 9.800 9.850 9.850 9.855 9.875 9.875	
at Super Six Auburn at Florida Utah Alabama at Denver Iowa Kentucky at Georgia Rhode Island/Centenary SEC Championships NCAA Regionals NCAA Regionals NCAA Championships Season Average Rachel Franzella at Super Six Auburn at Florida Utah Alabama at Denver Iowa Kentucky at Georgia Rhode Island/Centenary SEC Championships NCAA Regionals	9.850 9.825 9.850 9.925 9.825 9.900 9.850 9.850 9.725 9.875 9.875 9.875 9.825 9.850 9.856	8.750 9.900 9.200 9.850 9.925 9.825 9.900 9.855 9.950 9.875 9.800 9.775 9.733	8.700e	9.950 9.750 9.875 9.875 9.875 9.875 9.950 9.700 9.900 9.850 9.850 9.850 9.850 9.850 9.850 9.850 9.875 9.875 9.875 9.875 9.875 9.875	
at Super Six Auburn at Florida Utah Alabama at Denver Iowa Kentucky at Georgia Rhode Island/Centenary SEC Championships NCAA Regionals NCAA Championships Season Average Rachel Franzella at Super Six Auburn at Florida Utah Alabama at Denver Iowa Kentucky at Georgia Rhode Island/Centenary SEC Championships	9.850 9.825 9.850 9.925 9.825 9.900 9.850 9.850 9.725 9.875 9.875 9.875 9.825 9.850 9.856	8.750 9.900 9.200 9.850 9.925 9.825 9.900 9.855 9.950 9.875 9.800 9.775 9.733	8.700e	9.950 9.750 9.875 9.875 9.875 9.875 9.950 9.700 9.900 9.850 9.850 9.850 9.850 9.850 9.850 9.855 9.875 9.875 9.875 9.875 9.875	

2002 Individual Meet-by-Meet Results

Annie Gagnon

VAULT	BARS	BEAM	FLOOR	A-A
Did No	t Compete			
	9.650e			
		8.450e		
			9.650	
Did No	t Compete			
		9.775e	9.300	
			9.750	
		9.675e		
Did No	t Compete			
Did No	t Compete			
Did No	t Compete			
Did No	t Compete			
Did No	t Compete			
			9.567	
	Did No Did No Did No Did No Did No Did No	Did Not Compete	Did Not Compete 9.650e 8.450e Did Not Compete 9.775e 9.675e Did Not Compete Did Not Compete Did Not Compete Did Not Compete Did Not Compete	Did Not Compete 9.650e 8.450e 9.650 Did Not Compete 9.775e 9.300 9.750 9.675e Did Not Compete Did Not Compete

Jade Jenkins

	VAULT	BARS	BEAM	FLOOR	A-A
at Super Six	Did No	t Compete			
Auburn	9.100e				
at Florida	9.525e				
Utah	9.575e				
Alabama	9.700		9.500e		
at Denver	9.800		9.275		
lowa	9.700		9.875		
Kentucky			9.725e		
at Georgia	Did No	t Compete			
Rhode Island/Centenary	9.750		9.100e		
SEC Championships			9.650		
NCAA Regionals			9.675		
NCAA Championships			9.700		
Season Average	9.738		9.635		

Rebecca Lightsey

	VAULT	BARS	BEAM	FLOOR	A-A
at Super Six	Did No	t Compete			
Auburn			9.775		
at Florida	Did No	t Compete			
Utah			9.900		
Alabama			9.875		
at Denver			9.275		
lowa			9.875		
Kentucky			9.075		
at Georgia Did Not Compete					
Rhode Island/Centenary			9.900		
SEC Championships			9.900		
NCAA Regionals			9.750		
NCAA Championships			9.800		
Season Average			9.713		

Shanyn MacEachern

JIIallyII WatLatitti					
· · · · ·	VAULT	BARS	BEAM	FLOOR	A-A
at Super Six	9.950		9.025	9.250	
Auburn	9.550	9.700e	9.725	9.825	
at Florida	9.825		9.200	9.800	
Utah	9.850		9.650		
Alabama	9.825		9.775		
at Denver	9.875	9.750e			
lowa	9.900				
Kentucky	9.875				
at Georgia	9.900		9.700		
Rhode Island/Centenary	9.800		9.725		
SEC Championships	9.650				
NCAA Regionals	9.875				
NCAA Championships	9.750				
Season Average	9.817		9.543	9.625	

Sharene Mamby

Sharene wantuy					
	VAULT	BARS	BEAM	FLOOR	A-A
at Super Six		9.750			
Auburn		9.925			
at Florida		9.850			
Utah		9.800		0.075	
Alabama		9.950		9.875	
at Denver		9.875		9.625	
owa		9.900		9.775	
Kentucky		9.950		9.825	
at Georgia		9.850		9.775	
Rhode Island/Centenary		9.925			
SEC Championships		9.875			
NCAA Regionals		9.800			
NCAA Championships		9.350			
Season Average		9.831		9.775	
Chelsea Richard					
	VAULT	BARS	BEAM	FLOOR	A-A
at Super Six				9.725	
Auburn				9.850	
at Florida	Did Not	t Compete			
Utah				9.750	
Alabama				9.750	
at Denver				9.775	
lowa				9.850	
Kentucky	9.500e			9.850	
at Georgia	Did Not	t Compete			
Rhode Island/Centenary	9.475e				
SEC Championships		t Compete			
NCAA Regionals	Did No	t Compete			
NCAA Championships	Did Not	t Compete			
Season Average				9.793	
Kristin Uransky					
	VAULT	BARS	BEAM	FLOOR	A-A
at Super Six	9.925				
Auburn	9.850	9.650			
at Florida	9.825	9.425			
Utah	9.825	9.900			
Alabama	9.825	9.900			
at Denver	9.825	9.875			
lowa	9.875	9.375			
Kentucky	9.950	9.900			
at Georgia	9.750	9.825			
Rhode Island/Centenary	9.925				
SEC Championships	9.250				
NCAA Regionals	9.850	9.775			
NCAA Championships	9.750	9.800			
Season Average	9.802	9.743			

"e" after score indicates exhibition and does not affect a verages



HISTORY


Athletic Honors

NATIONAL CHAMPIONS

2002 Nicki Arnstad (FX)

ALL-AMERICANS

- 2002 Nicki Arnstad (FX,AA)
 Lauren Companioni (FX)
 Kristin Uransky (UB)
 2001 Nicki Arnstad (FX,AA)
 2000 Beth Boudreaux (BB)
 Abbey Burns (UB)
 Kim Descalopoulis (VT)
- Shanyn MacEachern (VT) Stacey Wegener (BB) Colleen Barger (BB) Shanyn MacEachern (VT) Stacey Wegener (BB) 1998 Abbey Burns (AA,UB)



Amy McClosky





2003

LSU

GY

Colleen Barger



- Jamie Middleton
- 1977 Jeanie Beadle

ALL-SEC

- 2002 Nicki Arnstad Rebecca Lightsey
 2000 Nicki Arnstad Shanyn MacEachern Beth Boudreaux Rebecca Lightsey
- 1999 Abbey Burns
- 1998 Colleen Barger Stephanie Hyett Amy McClosky
- 1997 Stephanie Hyett Amy McClosky
- 1996 Jennifer Wood
- 1995 Kristy Savoie Jennifer Wood
- 1994 Jennifer Wood
- 1993 Jennifer Wood
- 1991 Rachelle Fruge' Elizabeth Wilson
- 1990 Rachelle Fruge' Jami Snopek
- 1987 Mary Spence
- 1985 Angie Topham
- 1984 Ellen Donaldson
- 1983 Sandra Smith
- 1982 Sandra Smith Lisa Benn

1981 Sandra Smith Lisa Benn Michelle Camarata Paula Stansbury Jamie Middleton

SEC COACH OF THE YEAR

2000	D-D Breaux (Co-Coach of the Year)
1995	D-D Breaux
1994	D-D Breaux
1993	D-D Breaux
1990	D-D Breaux

SEC CHAMPIONS

1998	Amy McClosky (BB)
1994	Jennifer Wood (UB)
1991	Rachelle Fruge' (BB, AA)
	Elizabeth Wilson (UB)
1990	Jami Snopek (VT)
1988	Jennifer Lyerly (VT)
	Julianne Wilson (VT)
1985	Julianne Wilson (VT) Angie Topham (BB)
1985 1983	()
	Angie Topham (BB)
1983	Angie Topham (BB) Sandra Smith (VT)
1983 1982	Angie Topham (BB) Sandra Smith (VT) Sandra Smith (FX)

SEC TEAM CHAMPIONSHIPS

- 2002 Beam (48.975) 1998 Floor Exercise (49.400) 1995 Floor Exercise (49.175) 1990 Floor Exercise (48.1500) Vault (47.60) 1988 1981 Overall Champions (141.10) Lisa Benn Jamie Middleton Michelle Camarata Sandra Smith **Dionne Estopinal** Paula Stansbury
 - Terri Harris

Nicki Arnstad was honored during halftime of the LSU-South Carolina football game for winning the national title on the floor exercise at the 2002 NCAA Championship.



Sandra Smith-Whitmore



MNASTICS

ACADEMIC ALL-AMERICANS

- 2002 Lindsay Beddow Lauren Companioni Adrienne Couret Marina Degteva Rachel Franzella Jade Jenkins Sharene Mamby
- 2001 Lindsay Beddow Adrienne Couret Marina Degteva Sharene Mamby
- 2000 Colleen Barger Abbey Burns Leah Concannon Adrienne Couret Kerry Descalopoulis Kim Descalopoulis Sharene Mamby Stacey Wegener
- 1999* Colleen Barger Abbey Burns Leah Concannon Jennie Conrad Kerry Descalopoulis Kim Descalopoulis Stacey Wegener
- 1998 Colleen Barger Abbey Burns Leah Concannon Jennie Conrad Kerry Descalopoulis Kim Descalopoulis Robin Evans Cindy Marion Amy McClosky Stacey Wegener
- 1997 Abbey Burns Kerry Descalopoulis Robin Evans Cindy Marion Amy McClosky
- 1996 Robin Evans Jennifer Landry Cindy Marion Kristy Savoie

1995 Kelly Duffy Alysia Furgatch Jennifer Landry Alana Long Cindy Marion Kristy Savoie

- 1994 Kelly Duffy Alysia Furgatch Alana Long Roxanne St. Romain Kristy Savoie
- 1993 Alana Long Kristy Savoie
- 1992 Alana Long
- 1991 Kristine McDonald Christine Wetzel Elizabeth Wilson

SEC ACADEMIC HONOR ROLL

- 2002 Beth Boudreaux Tricia Corbello Adrienne Couret Marina Degteva Sharene Mamby
- 2001 Beth Boudreaux Patricia Corbello Adrienne Couret Marina Degteva Sharene Mamby
- 2000# Colleen Barger Beth Boudreaux Abbey Burns Patricia Corbello Adrienne Couret Marina Degteva Kerry Descalopoulis Kim Descalopoulis Stephanie Hyett Sharene Mamby Kellye Smith Stacey Wegener
- 1999 Colleen Barger Abbey Burns Leah Concannon Jennie Conrad Patricia Corbello Kerry Descalopoulis Kim Descalopoulis Stephanie Hyett Kellye Smith Stacey Wegener
- 1998 Colleen Barger Abbey Burns Kerry Descalopoulis Kim Descalopoulis Robin Evans Stephanie Hyett

2003

- Cindy Marion Amy McClosky Denise Savoie Kellye Smith Stacey Wegener
- 1997 Robin Evans Cindy Marion Amy McClosky Denise Savoie
- 1996 Jennifer Landry Cindy Marion Amy McClosky Kristy Savoie
- 1995 Kelly Duffy Alysia Furgatch Jennifer Landry Alana Long Roxanne St. Romain Kristy Savoie
- 1994 Jennifer Landry Alana Long Kristy Savoie
- 1993 Alana Long Kristy Savoie

LSU GYMNASTICS

1992 Alana Long Elizabeth Wilson



1991	Kristine McDonald Christine Wetzel Elizabeth Wilson
1990	Elizabeth Wilson
1987	Angie Topham
# (sets SE	C record)



Kim Descalopoulis



All-American Kristin Uransky (center) with Laura Leach (left) and LSU Athletics Director Skip Bertman (right).

HISTORY

All-Time Letterwinners

A

Nicki Arnstad (1999-2002)

В

Colleen Barger (1997-2000) Syreeta Barnett (1994-97) Jeanie Beadle (1977-78) **Lindsay Beddow (2001-)** Lisa Benn (1981-84) Beth Boudreaux (1999-2002) Stephanie Buck (1996) Abbey Burns (1997-2000)

C

Michelle Camarata (1981) Aida Canovas (1993-95) **Brooke Cazeaux (2000-)** Allison Christopher (1986) Aimee Churchill (1988-91) **Lauren Companioni (2002-)** Leah Concannon (1998-99) Jennie Conrad (1998-99) Tricia Corbello (1998-2001) Adrienne Couret (1999-2002)

D

Marina Degteva (1999-2002) Tammy DeFries (1986) Tracy Delello (1986) Kerry Descalopoulis (1997-2000) Kim Descalopoulis (1997-2000) Ellen Donaldson (1982-84) Cathy Douglass (1987) Kelly Duffy (1994-95) Amy Duval (1985)

E

Dionne Estpinel (1981) Robin Evans (1996-98)

F

Tricia Fortson (1990) **Rachel Franzella (2002-)** Nancy Frey (1983-84) Rachelle Fruge' (1988-91) Alysia Furgatch (1994-95)

G

Annie Gagnon (2002-) Amber Goforth (1992-93)

Η

Terri Harris (1980) Sherri Hayes (1977-78) Ashley Hopson (2001) Eva Hozman (1989-90) Stephanie Hyett (1997-2000)

J

Jade Jenkins (2002-) Jennifer Jones (1994)

K

Lori Kent (1977-80) Patti Kieckhefer (1986-89)

L

Jennifer Landry (1993-96) Susan Lindblom (1988-90) Rebecca Lightsey (2000-2001) Alana Long (1992-95) Larissa Lowing (1992-95) Jennifer Lyerly (1986-89)

Μ

Shanyn MacEachern (1999-2002) Cindy Marion (1995-98) Sharene Mamby (1998-2000,02) Amy McClosky (1995-98) Kristine McDonald (1990-93) Debbie Menzie (1977-78) Jamie Middleton (1978-81) Jolaine Mighton (1980) Kim Miner (1986) Cecilia Montani (1984-86) Amanda Mueller (2001) Daniela Muzkat (1987)

Ρ

Jennifer Pokrana (1996-97) Kathy Polko (1986-88)

Q

Elizabeth Qualine (1978-79)

R

Aparna Ray (1994-97) Pam Reither (1982-85) **Chelsea Richard (2001-)** Tami Richardson (1985-86) Nina Roffey (1986) Donna Rogers (1984-85) Roxanne St. Romain (1994-95)

S

Denise Savoie (1996-98) Kristy Savoie (1993-96) Kellye Smith (1997-2000)

2003 LSU GYMNASTICS

Sandra Smith (1980-83) Jami Snopek (1988-91) Mary Spence (1985-87) Michelle Spillman (1987) Paula Stansbury (1981-84) Shea Lyn Streeter (1991) Missy Sweeton (1979)

Т

Jessica Thompson (2001) Angie Topham (1985-88) Beth Tostevin (1985-86) Cindy Truman (1986)

U

Kristin Uransky (2001-)

V

Maureen Valentine (1982-85) Stephanie Viado (1996)

W

Marla Walker (1982-85) Stacey Wegener (1997-2000) Elizabeth Wilson (1990-93) Julianne Wilson (1988-90) SuAnna Wells (1992-93) Christine Wetzel (1989-91) Sonja Wojtkun (1992) Jennifer Wood (1993-96)



Jeanie Beadle

Record Book

(192.900) (194.700) (193.425)

(188.65) (184.85)

(192.40) (191.75) (188.60)

(192.05) (190.85) (192.10)

(187.40) (187.55)

(187.40) (190.05) (187.90)

(176.60) (186.50) (181.50)

(176.60) (185.25) (180.55)

(180.50) (181.50) HISTORY

2002				1993		
SEC Championships	Birmingham, Ala.	4th	(196.225)	SEC Championships	Tuscaloosa, Ala.	4th
NCAA Central Regionals	Baton Rouge, La.	1st	(196.450)	NCAA Central Regionals	Baton Rouge, La.	2nd
NCAA Championships	Tuscaloosa, Ala.	8th	(195.850)	NCAA Championships	Corvallis, Ore.	7th(T)
2001				1992		
SEC Championships	Birmingham, Ala.	4th	(196.300)	SEC Championships	Baton Rouge, La.	5th
NCAA Northeast Regionals	Ann Arbor, Mich.	3rd	(196.300)	NCAA Central Regionals	Columbia, Mo.	7th
2000				1991		
SEC Championships	Gainesville, Fla.	2nd(t)	(196.825)	SEC Championships	Lexington, Ky.	3rd
NCAA Central Regionals	Tucson, Ariz.	2nd	(195.650)	NCAA Central Regionals	Auburn, Ala.	3rd
NCAA Championships	Boise, Idaho	9th	(194.950)	NCAA Championships	Tuscaloosa, Ala.	7th
1999				1990		
SEC Championships	Tuscaloosa, Ala.	4th	(195.375)	SEC Championships	Athens, Ga.	2nd
NCAA Central Regionals	Baton Rouge, La.	2nd	(194.600)	NCAA Central Regionals	Minneapolis, Minn.	2nd
NCAA Championships	Salt Lake City, Utah	9th	(194.475)	NCAA Championships	Corvallis, Ore.	6th
1998				1989		
SEC Championships	Baton Rouge, La.	3rd	(196.450)	SEC Championships	Gainesville, Fla.	4th
NCAA Central Regionals	Tuscaloosa, Ala.	3rd	(195.250)	NCAA Central Regionals	Tuscaloosa, Ala.	2nd
NCAA Championships	Los Angeles, Calif.	9th	(195.300)	_		
1997				1988	Turnels and Ale	441-
SEC Championships	Athens, Ga.	3rd	(196.025)	SEC Championships NCAA Central Regionals	Tuscaloosa, Ala. Baton Rouge, La.	4th 2nd
NCAA Central Regionals	Ann Arbor, Mich.	3rd	(196.025)	NCAA Central Regionals	Salt Lake City, Utah	4th
NCAA Championships	Gainesville, Fla.	12th	(193.825)	Norwendinpionships	Suit Luke Oit y, Starr	-111
100/				1987		
1996			(SEC Championships	Gainesville, Fla.	4th
SEC Championships	Lexington, Ky.	5th	(193.325)	NCAA Central Regionals	Tuscaloosa, Ala.	2nd
NCAA Central Regionals	Baton Rouge, La.	3rd	(194.525)	NCAA Championships	Salt Lake City, Utah	7th
1995				1986		
SEC Championships	Gainesville, Fla.	2nd	(196.125)	SEC Championships	Gainesville, Fla.	4th
NCAA Central Regionals	Ann Arbor, Mich.	3rd	(195.075)	NCAA Central Regionals	Baton Rouge, La.	1st
NCAA Championships	Athens, Ga.	9th	(193.025)	NCAA Championships	Gainesville, Fla.	9th
1994				1985		
SEC Championships	Auburn, Ala.	3rd	(194.150)	SEC Championships	Gainesville, Fla.	4th
NCAA Central Regionals	Tuscaloosa, Ala.	2nd	(194.400)	NCAA Central Regionals	Tuscaloosa, Ala.	2nd
NCAA Championships	Salt Lake City, Utah	8th	(193.225)			

1984 SEC Championships	Gainesville, Fla.	4th	(173.20)
1983 SEC Championships NCAA Central Regionals NCAA Championships	Gainesville, Fla. Gainesville, Fla. Salt Lake City, Utah	3rd 3rd 6th	(176.70) (182.65) (177.80)
1982 SEC Championships NCAA Regionals	Tuscaloosa, Ala. Gainesville, Fla.	3rd 3rd	(144.15) (142.05)
1981 SEC Championships SWAIAW Regionals AIAW Championships	Baton Rouge, La. Austin, Texas Salt Lake City, Utah	1st 2nd 11th	(141.10) (144.15) (135.45)
1980 AIAW Regionals AIAW Championships	Baton Rouge, La. Baton Rouge, La.	1st 6th	(147.65) (137.90)
1979 AIAW Regionals AIAW Championships	Baton Rouge, La. State College, Pa.	1st 11th	(137.55) (131.95)
1978 AIAW Championships	Seattle, Wash.	9th	(137.70)
1977 AIAW Regionals AIAW Championships	Stillwater, Okla. Mt. Pleasant, Mich	1st 14th	(134.25) (136.05)
1976 AIAW Regionals AIAW Championships	Baton Rouge, La. Boone, N.C.	1st 23rd	(99.90) (96.40)
1975 AIAW Regionals	Baton Rouge, La.	1st	(79.74)

LSU TEAM RECORDS Abbey Burns Stacey Wegener Beth Boudreaux VAULT Shanyn MacEachern 9.925 (twice) 1998-99 9.950 1998 9,900 1999 Beth Boudreaux 9.950 (twice) 1999,2002 Abbey Burns 9.900 (four times) 2000 9.925 (twice) 1999,2001 Jennifer Wood 10.0 (nine times) 1994-96 Sharene Mamby 9.950 (three times) 2001-02 Kim Descalopoulis 9.900 2000 Shanyn MacEachern 9.925 (three times) 1999-2000 Stephanie Hyett 10.0 1997 Jennifer Wood 9.975 (five times) 1994-96 Marina Degteva 9.950 (twice) 2002 Rebecca Lightsey 9.900 (four times) 2000,02 Nicki Arnstad 9.925 (twice) 2001-02 2. 1994 9.925 (three times) 2001 Jennifer Wood 9.925 (twice) Nicki Arnstad 9,900 2001 Marina Degteva Kerry Descalopoulis 9.975 1997 4 Syreeta Barnett 9.925 1997 Beth Boudreaux 9.900 (three times) 2001 Brooke Cazeaux 9.925 2002 Marina Degteva 9.975 2002 Abbey Burns 9.950 1997 Stephanie Hyett 9 9 2 5 1997 Lauren Companioni 9.925 (twice) 2002 3 Stacey Wegener Shanyn MacEachern Kerry Descalopoulis 9.950 1997 9.925 1998 FLOOR EXERCISE Rachel Franzella 9.925 2002 9.925 1999 Shanyn MacEachern 9.950 2002 Rachelle Fruge 1991 10.0 Sharene Mamby 9.925 (three times) 1999,2002 ALL-AROUND Kristin Uransky 9,950 2002 Nicki Arnstad 10.0 (twice) 2002 Abbey Burns Beth Boudreaux 4. Jennifer Wood 9.925 (three times) 1994,96 9,925 1000 39,750 2 Jennifer Wood 9.975 1995 Jennifer Wood 1995 9.925 Kristy Savoie 9.925 1995 2000 9.975 39.675 1997 Nicki Arnstad 2001 Abbey Burns 9.925 (four times) 2001-02 Marina Degteva Kerry Descalopoulis Stephanie Hyett 9 9 2 5 1007 Jennifer Wood 9.950 (twice) 1993,96 Jennifer Wood 39.625 1996 9.925 1997 Abbey Burns 9.950 1997 Shanyn MacEachern 39.600 1999 Kellye Smith 9.925 1997 BALANCE BEAM Amy McClosky 9.950 (twice) 1998 Jennifer Wood 39.575 1994 Shanyn MacEachern 9 9 2 5 1999 Stacey Wegener 1998 Jennifer Wood 39.525 10.0 1996 9.950 1995 Amy McClosky 6. 9.925 2001 Kristin Uransky Jennifer Wood 9.975 1995 9.950 1999 Amy McClosky 39.525 1998 Abbey Burns 9.925 Marina Degteva 2002 Amy McClosky Amy McClosky 9.975 1996 Nicki Arnstad 9.950 (twice) 2000-02 Abbey Burns 39.525 1999 Kristin Uransky 9.925 (twice) 2002 9.950 (four times) Lauren Companioni 9.950 1996-97 2002 9.950 9.950 (twice) 2002 Aida Canovas 1994 Marina Degteva TEAM RECORDS **UNEVEN BARS** Stephanie Hyett 9.950 1998 4. Kristy Savoie 9.925 (twice) 1996 Vault:49.475 (Illinois-Chicago) Uneven Bars:49.650 (Kentucky) Balance Beam:49.475 (Alabama) 1997 10.0 1997 Stacey Wegener 9.950 (twice) 1000 Jennifer Wood 9,925 1006 Syreeta Barnett 2002 Abbey Burns 9.950 (twice) Amy McClosky 9.925 (five times) 1997-98 1999 Sharene Mamby 10.0 2001 1999 Beth Boudreaux 9.950 2002 Kim Descalopoulis 9.925 1997,1999 2. Jennifer Wood 9.975 1994 Floor Exercise:49.575 (Missouri) 1998 Beth Boudreaux 9.925 (twice) 1999 2002 Abbey Burns 9 9 2 5 1998 Beth Boudreaux 9.975 (twice) 2002 Team Total: 197.675 (Rhode Island/Centenary) 2002 9.900 (four times) 1999-2000 Kellye Smith 1998 3. Jennifer Wood 9.950 (twice) 1994-95 5 Stacey Wegener 9.925

.

2

Year-by-Year Results

HISTORY

DATE	2 RESU	-15	16-14 OVERALL, 6-4 POSTSEASON	
	LSU SCORE	W/L	OPPONENT	OPP. SCO
1/11	193.825	5th	Super Six Challenge	
		L	Georgia	196.52
		L	Alabama	195.72
		L	UCLA	195.65
		L	Florida	194.60
		W	Penn State	193.37
1/18	196.200	Ŵ	Auburn	194.77
1/25	194.750	L	Florida	194.95
2/1	196.125	W	Utah	196.10
2/8	196.925	W	Alabama	196.57
2/16	195.825	L	Denver	196.05
2/22	196.725	W	lowa	194.82
3/1	197.500	W	Kentucky	194.75
3/8	196.675	L	Georgia	197.45
3/15	197.675	W	Rhode Island	191.70
		W	Centenary	189.45
3/23	196.225	4th	SEC Championships	
5/25	170.225	1	Georgia	197.02
		-		
		L	Alabama	196.92
		L	Florida	196.42
		W	Kentucky	194.32
		W	Auburn	194.32
4/6	196.450	1st	NCAA Central Regionals	
		W	Florida	195.90
		W	Iowa State	195.40
		W	Central Michigan	193.40
			0	193.07
		W	New Hampshire	
		W	Illinios State	189.97
4/18	195.850	5th	NCAA Championships	
		L	Utah	196.77
		L	Georgia	196.65
		L	Nebraska	196.57
		L	Michigan	196.17
		W	Arizona	194.97
200	1 RESU	TS	11-5 OVERALL, 3-2 POSTSEASON	
DATE	LSU SCORE	W/L	OPPONENT	OPP. SCO
1/12	194.000	W	Kentucky	193.00
1/19	193.875	L	Georgia	196.10
1/26	195.450	W	Denver	194.27
2/2	194.700	L	Alabama	197.35
2/9	195.850	W	Towson State	193.85
		W	Texas Woman's	190.62
		W	Centenary	187.27
	196.475	W	Florida	195.62
2/1/	190.470			
	405 / 75		Auburn	
3/2	195.675	W		
3/2	195.675 196.950	W	Michigan State	194.12
3/2				194.12
3/2 3/9		W	Michigan State	194.12
3/2 3/9	196.950	W W	Michigan State New Hampshire	194.12 194.12
3/2 3/9	196.950	W W 4th	Michigan State New Hampshire SEC Championships	194.12 194.12 198.00
3/2 3/9	196.950	W W 4th L L	Michigan State New Hampshire SEC Championships Georgia Alabama	194.12 194.12 198.00 197.47
3/2 3/9	196.950	W W 4th L L	Michigan State New Hampshire SEC Championships Georgia Alabama Florida	194.12 194.12 198.00 197.47 196.37
3/2 3/9	196.950	W W 4th L L W	Michigan State New Hampshire SEC Championships Georgia Alabama Florida Kentucky	194.12 194.12 198.00 197.47 196.37 195.85
3/2 3/9 3/23	196.950 196.300	W 4th L L W W	Michigan State New Hampshire SEC Championships Georgia Alabama Florida Kentucky Auburn	194.12 194.12 198.00 197.47 196.37 195.85 194.50
3/2 3/9 3/23	196.950	W 4th L L W W 3rd	Michigan State New Hampshire SEC Championships Georgia Alabama Florida Kentucky Auburn NCAA Northeast Regional Cham	194.12 194.12 198.00 197.47 196.37 195.85 194.50 pionshij
3/2 3/9 3/23	196.950 196.300	W 4th L L W W 3rd L	Michigan State New Hampshire SEC Championships Georgia Alabama Florida Kentucky Auburn NCAA Northeast Regional Cham Michigan	194.12 194.12 198.00 197.47 196.37 195.85 194.50 pionshij 197.22
3/2 3/9 3/23	196.950 196.300	W 4th L L W W 3rd	Michigan State New Hampshire SEC Championships Georgia Alabama Florida Kentucky Auburn NCAA Northeast Regional Cham	194.12 194.12 198.00 197.47 196.37 195.85 194.50 pionshij 197.22
3/2 3/9 3/23	196.950 196.300	W 4th L L W W 3rd L	Michigan State New Hampshire SEC Championships Georgia Alabama Florida Kentucky Auburn NCAA Northeast Regional Cham Michigan	194.12 194.12 198.00 197.47 196.37 195.85 194.50 pionshij 197.22 196.72
3/2 3/9 3/23	196.950 196.300	W 4th L L W W 3rd L L	Michigan State New Hampshire SEC Championships Georgia Alabama Florida Kentucky Auburn NCAA Northeast Regional Cham Michigan Stanford	194.45 194.12 194.12 198.00 197.47 196.37 195.85 194.50 pionshit 197.22 196.72 194.22 189.07
3/2 3/9 3/23	196.950 196.300	W 4th L L W 3rd L W	Michigan State New Hampshire SEC Championships Georgia Alabama Florida Kentucky Auburn NCAA Northeast Regional Cham Michigan Stanford New Hampshire	194.12 194.12 198.00 197.47 196.37 195.85 194.50 pionshil 197.22 196.72 194.22 189.07
3/2 3/9 3/23 4/7	196.950 196.300 196.300	W 4th L L W W 3rd L L W W W W	Michigan State New Hampshire SEC Championships Georgia Alabama Florida Kentucky Auburn NCAA Northeast Regional Cham Michigan Stanford New Hampshire Rhode Island	194.12 194.12 198.00 197.47 196.37 195.85 194.50 pionship 197.22 196.72 194.22
3/2 3/9 3/23 4/7 200	196.950 196.300 196.300 0 RESUI	W 4th L W W 3rd L L W W W W W	Michigan State New Hampshire SEC Championships Georgia Alabama Florida Kentucky Auburn NCAA Northeast Regional Cham Michigan Stanford New Hampshire Rhode Island UMass 15-4-1 OVERALL 6-4 POSTSEASON	194.12 194.12 198.00 197.47 196.37 195.85 194.50 pionshiµ 197.22 196.72 194.22 189.07 188.52
3/2 3/9 3/23 4/7 <u>2000</u> DATE	196.950 196.300 196.300 196.300 <u>O RESUI</u> LSU SCORE	W 4th L L W W 3rd L L W W W W X	Michigan State New Hampshire SEC Championships Georgia Alabama Florida Kentucky Auburn NCAA Northeast Regional Cham Michigan Stanford New Hampshire Rhode Island UMass 15-4.1 OVERALL 6-4 POSTSEASON OPPONENT	194.12 194.12 198.00 197.47 196.37 195.85 194.50 pionshit 197.22 196.72 194.22 194.22 189.07 188.52
3/2 3/9 3/23 4/7 <u>2000</u> DATE	196.950 196.300 196.300 0 RESUI	W W 4th L L W W 3rd L L W W W W W W W	Michigan State New Hampshire SEC Championships Georgia Alabama Florida Kentucky Auburn NCAA Northeast Regional Cham Michigan Stanford New Hampshire Rhode Island UMass 15-4.1 OVERALL,6-4 POSTSEASON OPPONENT Oregon State	194.12 194.12 198.00 197.47 196.37 195.85 194.50 pionshit 197.22 196.72 194.22 194.22 189.07 188.52
3/2 3/9 3/23 4/7 <u>2000</u> DATE	196.950 196.300 196.300 196.300 <u>O RESUI</u> LSU SCORE	W 4th L L W W 3rd L L W W W W X	Michigan State New Hampshire SEC Championships Georgia Alabama Florida Kentucky Auburn NCAA Northeast Regional Cham Michigan Stanford New Hampshire Rhode Island UMass 15-4.1 OVERALL 6-4 POSTSEASON OPPONENT	194.12 194.12 198.00 197.47 196.37 195.85 194.50 pionshit 197.22 196.72 194.22 194.22 189.07 188.52
3/2 3/9 3/23 4/7 <u>2000</u> DATE	196.950 196.300 196.300 196.300 D RESUI LSU SCORE	W W 4th L L W W 3rd L L W W W W W W W	Michigan State New Hampshire SEC Championships Georgia Alabama Florida Kentucky Auburn NCAA Northeast Regional Cham Michigan Stanford New Hampshire Rhode Island UMass 15-4.1 OVERALL,6-4 POSTSEASON OPPONENT Oregon State	194.12 194.12 198.00 197.47 196.37 195.85 194.50 pionshit 197.22 196.72 194.22 194.22 189.07 188.52
3/2 3/9 3/23 4/7 <u>200</u> DATE 1/8	196.950 196.300 196.300 <u>0 RESUI</u> <i>LSU SCORE</i> 192.600	W W 4th L U W W 3rd L L W W W W W W W W W W W W W W	Michigan State New Hampshire SEC Championships Georgia Alabama Florida Kentucky Auburn NCAA Northeast Regional Cham Michigan Stanford New Hampshire Rhode Island UMass 15-4-1 OVERALL-6-4 POSTSEASON OPPORENT Oregon State Michigan State	194.12 194.12 198.00 197.47 196.37 195.85 194.50 pionshiiţ 197.22 196.72 197.22 196.72 198.52 000 \$200 191.10 190.65 190.62
3/2 3/9 3/23 3/23 4/7 <i>200</i> <i>DATE</i> 1/8 1/14	196.950 196.300 196.300 0 RESUI LSU SCORE 192.600 194.625	W W 4th L L W W W W W W W W W W W W W W W W W	Michigan State New Hampshire SEC Championships Georgia Alabama Florida Kentucky Auburn NCAA Northeast Regional Cham Michigan Stanford New Hampshire Rhode Island UMass 15-4.1 0VERALL-6-POSTSEASON 0PPONENT Oregon State Ohio State Michigan State Kentucky	194.12 194.12 198.000 197.47 196.37 194.50 pionshij 197.22 196.72 194.50 194.50 194.50 194.50 194.52
3/2 3/9 3/23 3/23 4/7 <i>200</i> <i>DATE</i> 1/8 1/14 1/23	196.950 196.300 196.300 196.300 D RESUI <i>LSU SCORE</i> 192.600 194.625 196.225	W W 4th L L W W W W W W W W W W U L	Michigan State New Hampshire SEC Championships Georgia Alabama Florida Kentucky Auburn NiCAA Northeast Regional Cham Michigan Stanford New Hampshire Rhode Island UMass 15-4-1 OVERALL, 6-4 POSTSEASON OPPONENT Oregon State Ohio State Michigan State Kentucky Georgia	194.12 194.12 198.000 197.47 196.37 194.50 pionshil 197.22 196.72 194.52 194.50 194.52 194.52 194.52 194.22 199.72 199.02 199.02 199.05 190.62 190.62
3/2 3/9 3/23 4/7 4/7 200 DATE 1/8 1/14 1/23 1/28	196.950 196.300 196.300 196.300 0 RESUI LSU SCORE 192.600 194.625 196.225 195.125	W W 4th L L W W W W W W W W W W W W W W W W W	Michigan State New Hampshire SEC Championships Georgia Alabama Florida Kentucky Auburn NCAA Northeast Regional Cham Michigan Stanford New Hampshire Rhode Island UMass 15-4-1 0VERALL-6-POSTEASON OPPONENT Oregon State Ohio State Michigan State Kentucky Georgia Utah	194.12 194.12 198.00 197.47 196.37 195.85 194.50 pionship 197.22 196.72 194.22 189.07 188.52 000.65 190.65 190.65 192.25 196.37 194.80
3/2 3/9 3/23 3/23 4/7 200 DATE 1/8 1/14 1/23 1/28 2/4	196.950 196.300 196.300 196.300 D RESUI 196.300 196.25 196.25 195.125 196.325	W W 4th L L W W W W W W W W W W W W W W W W W	Michigan State New Hampshire SEC Championships Georgia Alabama Florida Kentucky Auburn NCAA Northeast Regional Cham Michigan Stanford New Hampshire Rhode Island UMass 15-4-1 OVERALL, 6-4 POSTSEASON OPORENT Oregon State Michigan State Kentucky Georgia Utah Alabama	194.12 194.12 198.00 197.47 196.37 195.85 194.50 pionshif 197.22 196.72 196.72 198.52 198.07 188.52 097.500 191.10 190.65 190.65 196.37 196.38
3/2 3/9 3/23 3/23 4/7 200 DATE 1/8 1/14 1/23 1/28 2/4	196.950 196.300 196.300 196.300 0 RESUI LSU SCORE 192.600 194.625 196.225 195.125	W W 4th L L W W 3rd L L W W W W W U U U U U U U U U U U U U	Michigan State New Hampshire SEC Championships Georgia Alabama Florida Kentucky Auburn NCAA Northeast Regional Cham Michigan Stanford New Hampshire Rhode Island UMass 15-4.1 0VERALL,6-4 POSTSEASON OPONUNT Oregon State Ohio State Michigan State Kentucky Georgia Utah Alabama Oklahoma	194.12 194.12 198.00 197.47 196.37 195.85 194.50 pionshiig 197.22 194.22 189.07 188.52 000.65 190.62 192.25 196.37 194.80 194.80 194.80 195.80
3/2 3/9 3/23 3/23 4/7 200 DATE 1/8 1/14 1/23 1/28 2/4	196.950 196.300 196.300 196.300 D RESUI 196.300 196.25 196.25 195.125 196.325	W W 4th L L W W W W W W W W W W W W W W W W W	Michigan State New Hampshire SEC Championships Georgia Alabama Florida Kentucky Auburn NCAA Northeast Regional Cham Michigan Stanford New Hampshire Rhode Island UMass 15-4-1 OVERALL, 6-4 POSTSEASON OPORENT Oregon State Michigan State Kentucky Georgia Utah Alabama	194.12 194.12 198.00 197.47 196.37 195.85 194.50 pionshilt 197.22 196.72 194.22 189.07 188.52 097.500 191.10 190.65 190.62 194.80 194.80 194.80
3/2 3/9 3/23 3/23 4/7 200 DATE 1/8 1/14 1/23 1/28 2/4	196.950 196.300 196.300 196.300 D RESUI 196.300 196.25 196.25 195.125 196.325	W W 4th L L W W 3rd L L W W W W W U U U U U U U U U U U U U	Michigan State New Hampshire SEC Championships Georgia Alabama Florida Kentucky Auburn NCAA Northeast Regional Cham Michigan Stanford New Hampshire Rhode Island UMass 15-4.1 0VERALL,6-4 POSTSEASON OPONUNT Oregon State Ohio State Michigan State Kentucky Georgia Utah Alabama Oklahoma	194.12 194.12 198.00 197.47 196.37 195.85 194.50 pionshiig 197.22 194.22 189.07 188.52 000.65 190.62 192.25 196.37 194.80 194.80 194.80 195.80
3/2 3/9 3/23 4/7 4/7 04/7 1/8 1/14 1/23 1/28 2/4 2/12	196.950 196.300 196.300 196.300 D RESUI <i>LSU SCORE</i> 192.600 194.625 196.225 196.225 196.325 195.775	W W 4th L L W W W W W W W W W W W W W W W U L W W W W	Michigan State New Hampshire SEC Championships Georgia Alabama Florida Kentucky Auburn NCAA Northeast Regional Cham Michigan Stanford New Hampshire Rhode Island UMass 15-4.1 0VERALL, 6-4POSTSEASON OPPONENT Oregon State Ohio State Michigan State Kentucky Georgia Utah Alabama Oklahoma Texas Womans Univ Illinois-Chicago	194.12 194.12 198.00 197.47 196.37 195.85 194.50 pionshif 197.22 196.72 196.72 196.72 197.25 196.72 197.25 190.65 190.65 190.65 190.637 194.80 192.25 196.37 194.80 195.50 195.50 195.80
3/2 3/9 3/23 4/7 2000 DATE 1/8 1/14 1/23 1/28 2/4 2/12 2/18	196.950 196.300 196.300 196.300 0 RESUI 192.600 194.625 195.125 195.25 195.775 196.800	W W 4th L L W W W W W W W W W W W W W W W W W W	Michigan State New Hampshire SEC Championships Georgia Alabama Florida Kentucky Auburn NCAA Northeast Regional Cham Michigan Stanford New Hampshire Rhode Island UMass 15-4-1 OVERALL-6-4 POSTSEASON OPGINUT Oregon State Ohio State Michigan State Kentucky Georgia Utah Alabama Oklahoma Texas Womans Univ	194.12 194.12 198.00 197.47 196.37 195.85 194.50 194.50 194.52 194.52 194.22 194.22 194.22 194.22 199.10 190.65 190.62 199.62 199.80 194.80 194.80 195.80 19
2/16 3/2 3/9 3/23 4/7 4/7 04/7 04/7 1/14 1/23 1/28 2/4 2/12 2/18 2/25	196.950 196.300 196.300 196.300 D RESUI <i>LSU SCORE</i> 192.600 194.625 196.225 196.225 196.325 195.775	W W 4th L L W W W W W W W W W W W W W W W W W	Michigan State New Hampshire SEC Championships Georgia Alabama Florida Kentucky Auburn NCAA Northeast Regional Cham Michigan Stanford New Hampshire Rhode Island UMass 15-4.1 0VERALL, 6-4POSTSEASON OPPONENT Oregon State Ohio State Michigan State Kentucky Georgia Utah Alabama Oklahoma Texas Womans Univ Illinois-Chicago	194.12 194.12 198.00 197.47 196.37 195.85 194.50 pionshif 197.22 196.72 196.72 196.72 197.25 196.72 197.25 190.65 190.65 190.65 190.637 194.80 192.25 196.37 194.80 195.50 195.50 195.80

3/3	196.950	W	Auburn	194.375
3/18	196.825	2nd (tie)	SEC Championships	
		L	Alabama	197.200
		T W	Georgia Florida	196.825 195.775
		W	Kentucky	195.775
		W	Auburn	194.030
4/1	195.650	2nd	NCAA Region III Championsh	
-17 1	175.000	L	Nebraska	196.875
		W	Arizona State	195.500
		W	Arizona	194.100
		W	Illinois-Chicago	193.650
		W	Missouri	190.975
4/13	194.950	9th	NCAA Championships	
		-	UCLA	197.300
		L	Utah	196.875
		L -	Georgia Nebraska	196.800 196.725
		L	Alabama	196.725
		-	Michigan	195.725
		-	Penn State	195.350
		-	Iowa State	195.325
		W	Oregon State	194.750
		W	BYU	194.500
			West Virginia	194.175
199	9 RESU	LTS	11-6 OVERALL, 6-4 POSTSEASON	
DATE	LSU SCORE	W/L	OPPONENT	OPP. SCORE
1/15	194.150	W	Auburn	191.750
1/22	194.400	W	Kentucky	192.625
1/29	195.825	L	Georgia	196.100
2/12	196.275	W	Texas Woman's	185.475
		W	Centenary	184.000
2/19	195.150	L	Utah	196.375
2/26	196.950	W	Florida	194.975
3/6	196.475	L	Alabama	197.825
3/12	196.050	W	Illinois-Chicago Illinois	195.075 194.350
		W	Michigan State	194.330
3/19	194.500	W	Southeast Missouri State	190.900
3/27	195.325	4th	SEC Championships	172.120
		L	Georgia	197.475
		L	Alabama	196.775
		L	Florida	195.875
		W	Kentucky	194.875
		W	Auburn	194.000
4/10	194.600	2nd	NCAA Region IV Championsh	
		L	Stanford	194.675
		W	Central Michigan	193.350
		W	Ball State	193.375
		W	Auburn	193.300
4/22	194.475	9th	Kentucky NCAA Championships	191.825
4/22	174.475	-	Georgia	196.850
		-	Michigan	196.550
		L	UCLA	196.425
		-	Nebraska	196.225
		-	Utah	195.475
		L	Alabama	194.950
				194.775
		-	Penn State	
		L	Arizona State	194.525
			Arizona State Stanford	194.525 194.000
		L W	Arizona State Stanford Florida	194.525 194.000 194.000
		L	Arizona State Stanford	194.525 194.000
199	8 RESU	L W - W	Arizona State Stanford Florida West Virginia	194.525 194.000 194.000
199	8 RESU	L W - W	Arizona State Stanford Florida	194.525 194.000 194.000
-		L W W L TS	Arizona State Stanford Florida West Virginia 15-7 OVERALL, 5-6 POSTSEASON	194.525 194.000 194.000 191.850
DATE	LSU SCORE	L W - W L L L W V V	Arizona State Stanford Florida West Virginia 15-70VERALL.5-6POSTSEASON OPPOMENT Michigan State Iowa State	194.525 194.000 194.000 191.850 <i>OPP. SCORE</i>
DATE	LSU SCORE	L W - W L L L W W W W W W	Arizona State Stanford Florida West Virginia 15-70VERNL15-8-POSTSEASON OPPONENT Michigan State Iowa State Ball State	194.525 194.000 194.000 191.850 <i>OPP.SCORE</i> 189.475 188.875 185.350
DATE 1/10	<i>LSU SCORE</i> 189.000	L W - W L TS U U W W W W W W W W	Arizona State Stanford Florida West Virginia 15-70VERNL,5-8POSTSERSON OPPORUT Michigan State Ball State Ball State Illinois State	194.525 194.000 194.000 191.850 009.500E 189.475 188.875 185.350 184.475
DATE	LSU SCORE	L W - W L TS W Z L W W W W W U L	Arizona State Stanford Fiorida West Virginia 15-70VERALL,5-6POSTSEASON OPPONENT Michigan State Ball State Ball State Michigan State Michigan State	194.525 194.000 194.000 191.850 0PP.SCORE 189.475 188.875 185.350 184.475 190.950
DATE 1/10	<i>LSU SCORE</i> 189.000	L W - W V L L W W W V V V V V V V V V V V V V	Arizona State Stanford Fiorida West Virginia 15-70KRALL5-6POSTSEASON OPPONENT Michigan State Illinois State Michigan State Michigan State Missouri	194.525 194.000 194.000 191.850 0PP.SCORE 189.475 188.875 185.350 184.475 190.950 187.675
DATE 1/10	<i>LSU SCORE</i> 189.000	L W - W V L U V V V V V V V V V V V V V V V V V	Arizona State Stanford Florida West Virginia 15-70VERALL-5-6POSTSEASON OPPONENT Michigan State Iowa State Ball State Ball State Illinois State Missouri Illinois State	194.525 194.000 194.000 191.850 0PP.SCORE 189.475 188.875 185.350 184.475 190.950 187.675 185.875
DATE 1/10 1/18	<i>LSU SCORE</i> 189.000 189.050	L W - W V L U V V V V V V V V V V V V V V V V V	Arizona State Stanford Florida West Virginia 15-70VERALL5-&POSTSEASON OPPOWENT Michigan State Iowa State Ball State Iilinois State Michigan State Missouri Iilinois State Western Michigan	194.525 194.000 194.000 191.850 0PP.SCORE 189.475 188.875 185.350 184.475 185.350 184.475 190.950 187.675 185.875 182.850
DATE 1/10 1/18 1/23	<i>LSU SCORE</i> 189.000 189.050 194.975	L W - W L TS W V V V V V V V V V V V V V V V V V V	Arizona State Stanford Fiorida West Virginia 15-70VERALL5-&POSTSEASON OPPONENT Michigan State Ball State Michigan State Michigan State Michigan State Missouri Illinois State Western Michigan Kentucky	194.525 194.000 194.000 191.850 89.475 185.350 184.475 190.950 187.675 185.875 182.850 192.775
DATE 1/10 1/18 1/23 1/30	LSU SCORE 189.000 189.050 194.975 194.825	L W - W L L W W W V V V V V V V V V V V V V V	Arizona State Stanford Fiorida West Virginia 15-70KRALL,5-4POSTSEASON OPPONENT Michigan State Iowa State Ball State Michigan State Michigan State Missouri Illinois State Western Michigan Kentucky Auburn	194.525 194.000 194.000 191.850 007.5007 189.475 188.875 185.350 184.475 190.950 187.675 185.875 182.850 192.775 191.300
DATE 1/10 1/18 1/23	<i>LSU SCORE</i> 189.000 189.050 194.975	L W - W L TS W V V V V V V V V V V V V V V V V V V	Arizona State Stanford Fiorida West Virginia 15-70VERALL5-&POSTSEASON OPPONENT Michigan State Ball State Michigan State Michigan State Michigan State Missouri Illinois State Western Michigan Kentucky	194.525 194.000 194.000 191.850 OPP. SCORE 189.475 188.875 185.350 184.475 190.950 187.675 185.875 185.875 182.850 192.775 191.300 196.600
DATE 1/10 1/18 1/23 1/30	LSU SCORE 189.000 189.050 194.975 194.825	L W L TS L W W U U W W W W W W W U U U U U U U U	Arizona State Stanford Florida West Virginia 15-70KRALL,5-APOSTSEASON OPPONENT Michigan State Iowa State Ball State Illinois State Michigan State Missouri Illinois State Western Michigan Kentucky Auburn Georgia	194.525 194.000 194.000 191.850 007.5007 189.475 188.875 185.350 184.475 190.950 187.675 185.875 182.850 192.775 191.300

2/13	195.500	W	Centenary	177.325
2/27	194.025	L	Florida	196.625
3/6	195.475	L	Alabama	195.975
3/14	105 450	W	Penn State	194.175
3/14	195.450 196.450	W 3rd	Missouri SEC Championships	193.300
3/21	170.450	L	Georgia	197.600
		L	Florida	196.72
		W	Alabama	195.400
		W	Kentucky	193.525
		W	Auburn	192.42
4/4	195.250	3rd	NCAA Central Regional	10/ 55
		L	Alabama Michigan	196.550 196.000
		W	lowa State	190.000
		Ŵ	Minnesota	192.80
		W	Illinois	191.57
		W	Michigan State	190.000
4/16	195.300	9th	NCAA Championships	
		-	Georgia (197.725)	197.82
		L -	Florida (196.350)	196.75
		L	Alabama (196.300) Utah (196.025)	196.47 196.20
		L	UCLA (195.750)	196.92
		-	Arizona St. (195.450)	195.45
		L	Washington	195.45
		-	Michigan	195.42
		W	Penn State	194.62
		-	North Carolina State	194.12
		-	Brigham Young	193.40
199	7 RESUI	TS	12-6-1 OVERALL, 4-7 POSTSEASON	
DATE	LSU SCORE	W/L	OPPONENT	OPP. SCOR
1/12	191.075	L	Oklahoma	191.22
	100.000	14/	Michigan Ctata	102.05
	193.900	W	Michigan State	
1/24	196.425	Т	Georgia	193.05 196.42
1/24		T L	Georgia UCLA	196.42 195.15
1/24	196.425	T L W	Georgia UCLA California	196.42 195.15 190.80
1/24 2/1	196.425 192.725	T L W W	Georgia UCLA California UC Santa Barbara	196.42 195.15 190.80 186.72
1/24 2/1 2/7	196.425	T L W	Georgia UCLA California	196.42 195.15 190.80 186.72 195.47
1/24 2/1 2/7 2/14	196.425 192.725 195.000	T L W L	Georgia UCLA California UC Santa Barbara Florida	196.42 195.15 190.80 186.72 195.47 182.62
1/24 2/1 2/7 2/14 2/21	196.425 192.725 195.000 195.300	T W W L W L W	Georgia UCLA California UC Santa Barbara Florida Centenary Alabama West Virginia	196.42 195.15 190.80 186.72 195.47 182.62 197.32 193.77
1/24 2/1 2/7 2/14 2/21	196.425 192.725 195.000 195.300 195.650	T W W L W W W	Georgia UCLA California UC Santa Barbara Florida Centenary Alabama West Virginia Auburn	196.42 195.15 190.80 186.72 195.47 182.62 197.32 193.77 191.87
1/24 2/1 2/7 2/14 2/21 3/1	196.425 192.725 195.000 195.300 195.650 196.350	T W W L W W W W	Georgia UCLA California UC Santa Barbara Florida Centenary Alabama West Virginia Auburn Michigan State	196.42 195.15 190.80 186.72 195.47 182.62 197.32 193.77 191.87 191.62
1/24 2/1 2/7 2/14 2/21 3/1 3/7	196.425 192.725 195.000 195.300 195.650 196.350 197.150	T W W L W W W W	Georgia UCLA California UC Santa Barbara Florida Centenary Alabama West Virginia Auburn Michigan State Illinois-Chicago	196.42 195.15 190.80 186.72 195.47 182.62 197.32 193.77 191.87 191.62 194.07
1/24 2/1 2/7 2/14 2/21 3/1 3/7 3/75	196.425 192.725 195.000 195.300 195.650 196.350 197.150 196.400	T W U W W W W W W W	Georgia UCLA California UC Santa Barbara Florida Centenary Alabama West Virginia Auburn Michigan State Illinois-Chicago Kentucky	196.42 195.15 190.80 186.72 195.47 182.62 197.32 193.77 191.87 191.62 194.07
1/24 2/1 2/7 2/14 2/21 3/1 3/7 3/75	196.425 192.725 195.000 195.300 195.650 196.350 197.150	T W W L W W W W	Georgia UCLA California UC Santa Barbara Florida Centenary Alabama West Virginia Auburn Michigan State Illinois-Chicago	196.42 195.15 190.80 186.72 195.47 182.62 197.32 193.77 191.87 191.62 194.07 194.80
1/24 2/1 2/7 2/14 2/21 3/1 3/7 3/75	196.425 192.725 195.000 195.300 195.650 196.350 197.150 196.400	T W W L W W W W W W W W Srd	Georgia UCLA California UC Santa Barbara Florida Centenary Alabama West Virginia Auburn Michigan State Illinois-Chicago Kentucky SEC Championships	196.42 195.15 190.80 186.72 195.47 182.62 197.32 193.77 191.62 194.07 194.80
1/24 2/1 2/7 2/14 2/21 3/1 3/7 3/75	196.425 192.725 195.000 195.300 195.650 196.350 197.150 196.400	T W W L W W W W W W Srd L	Georgia UCLA California UC Santa Barbara Florida Centenary Alabama West Virginia Auburn Michigan State Illinois-Chicago Kentucky SEC Championships Georgia	196.42 195.15 190.80 186.72 195.47 182.62 197.32 193.77 191.87 191.62 194.07 194.80 198.37 196.05
1/24 2/1 2/7 2/14 2/21 3/1 3/7 3/75	196.425 192.725 195.000 195.300 195.650 196.350 197.150 196.400	T W W L W W W W Srd L L W W	Georgia UCLA California UC Santa Barbara Florida Centenary Alabama West Virginia Auburn Michigan State Illinois-Chicago Kentucky SEC Championships Georgia Florida Alabama Kentucky	196.42 195.15 190.80 186.72 195.47 182.62 193.77 191.87 191.62 194.07 194.80 198.37 196.05 195.77 195.07
1/24 2/1 2/7 2/14 2/21 3/1 3/7 3/15 3/22	196.425 192.725 195.000 195.300 195.650 196.350 196.400 196.025	T W W L W W W W Srd L L W W W	Georgia UCLA California UC Santa Barbara Florida Centenary Alabama West Virginia Auburn Michigan State Illinois-Chicago Kentucky SEC Championships Georgia Florida Alabama Kentucky Auburn	196.42 195.15 190.80 186.72 195.47 182.62 193.77 191.87 191.62 194.07 194.80 198.37 196.05 195.77 195.07
1/24 2/1 2/7 2/14 2/21 3/1 3/7 3/15 3/22	196.425 192.725 195.000 195.300 195.650 196.350 197.150 196.400	T W W L W W W W S rd L L W W W S rd	Georgia UCLA California UC Santa Barbara Florida Centenary Alabama West Virginia Auburn Michigan State Illinois-Chicago Kentucky SEC Championships Georgia Florida Alabama Kentucky Auburn NCAA Central Regional	196.42 195.15 190.80 186.72 195.47 182.62 197.32 193.77 191.87 191.62 194.07 194.80 198.37 196.05 195.77 195.07 192.55
1/24 2/1 2/7 2/14 2/21 3/1 3/7 3/15 3/22	196.425 192.725 195.000 195.300 195.650 196.350 196.400 196.025	T L W U W W W W W W W W W U L L W W W S 3rd L	Georgia UCLA California UC Santa Barbara Florida Centenary Alabama West Virginia Auburn Michigan State Illinois-Chicago Kentucky SEC Championships Georgia Florida Alabama Kentucky Auburn NCAA Central Regional Michigan	196.42 195.15 190.80 186.72 195.47 182.62 197.32 193.77 191.62 194.07 194.80 198.37 196.05 195.77 195.07 192.55
1/24 2/1 2/7 2/14 2/21 3/1 3/7 3/15 3/22	196.425 192.725 195.000 195.300 195.650 196.350 196.400 196.025	T W W L W W W W S rd L L W W W S rd	Georgia UCLA California UC Santa Barbara Florida Centenary Alabama West Virginia Auburn Michigan State Illinois-Chicago Kentucky SEC Championships Georgia Florida Alabama Kentucky Auburn NCAA Central Regional Michigan Alabama	196.42 195.15 190.80 186.72 195.47 182.62 197.32 193.77 191.62 194.07 194.80 198.37 196.05 195.77 195.07 192.55 197.70 196.25
1/24 2/1 2/7 2/14 2/21 3/1 3/7 3/15 3/22	196.425 192.725 195.000 195.300 195.650 196.350 196.400 196.025	T L W W U W W W W W 3rd L L W W W 3rd L L	Georgia UCLA California UC Santa Barbara Florida Centenary Alabama West Virginia Auburn Michigan State Illinois-Chicago Kentucky SEC Championships Georgia Florida Alabama Kentucky Auburn NCAA Central Regional Michigan	196.42 195.15 190.80 186.72 195.47 182.62 197.32 193.77 191.87 191.62 194.07 194.80 198.37 196.05 195.77 195.07 192.55 197.70 196.25 195.12
1/24 2/1 2/7 2/14 2/21 3/1 3/7 3/15 3/22	196.425 192.725 195.000 195.300 195.650 196.350 196.400 196.025	T L W W U W W W W W W 3rd L L W W W W W W W W W W W W W W W W W	Georgia UCLA California UC Santa Barbara Florida Centenary Alabama West Virginia Auburn Michigan State Illinois-Chicago Kentucky SEC Championships Georgia Florida Alabama Kentucky Auburn NCAA Central Regional Michigan Alabama Minnesota	196.42 195.15 190.80 186.72 195.47 182.62 197.32 193.77 191.62 194.07 194.80 198.37 196.05 195.77 195.07 192.55 197.70
1/24 2/1 2/7 2/14 2/21 3/1 3/7 3/15 3/22 4/5	196.425 192.725 195.000 195.300 195.650 196.350 196.400 196.025	T L W U U W W W W W W U L L W W W W W W W	Georgia UCLA California UC Santa Barbara Florida Centenary Alabama West Virginia Auburn Michigan State Illinois-Chicago Kentucky SEC Championships Georgia Florida Alabama Kentucky Auburn NCAA Central Regional Michigan Alabama Minnesota Michigan State Iowa State Southeast Missouri State	196.42 195.15 190.80 186.72 195.47 182.62 197.32 193.77 191.62 194.07 194.80 198.37 196.05 195.77 195.07 195.07 195.52 197.70 196.25 195.12 194.70 194.47
1/24 2/1 2/7 2/14 2/21 3/1 3/7 3/15 3/22 4/5	196.425 192.725 195.000 195.300 195.650 196.350 196.400 196.025	T L W W U W W W W W W W W W W W W W W W W	Georgia UCLA California UC Santa Barbara Florida Centenary Alabama West Virginia Auburn Michigan State Illinois-Chicago Kentucky SEC Championships Georgia Florida Alabama Kentucky Auburn NCAA Central Regional Michigan Alabama Minnesota Michigan State Iowa State Southeast Missouri State NCAA Championships	196.42 195.15 190.80 186.72 195.47 182.62 197.32 193.77 191.62 194.07 194.80 198.37 196.05 195.77 195.07 192.55 197.70 196.25 195.12 194.70 194.47 193.45
1/24 2/1 2/7 2/14 2/21 3/1 3/7 3/15 3/22 4/5	196.425 192.725 195.000 195.300 195.650 196.350 196.400 196.025	T L W W L W W W W W W M U L W W W W W W W W U L L W W W U L L W W W L L L L	Georgia UCLA California UC Santa Barbara Florida Centenary Alabama West Virginia Auburn Michigan State Illinois-Chicago Kentucky SEC Championships Georgia Florida Alabama Kentucky Auburn NCAA Central Regional Michigan Alabama Minnesota Minchigan State Iowa State Southeast Missouri State NCAA Championships UCLA	196.42 195.15 190.80 186.72 195.47 182.62 197.32 193.77 191.62 194.07 194.80 198.37 196.05 195.77 195.57 195.57 197.70 195.25 197.70 194.25 197.70 194.47 193.45
1/17 1/24 2/1 2/7 2/14 2/21 3/1 3/7 3/15 3/22 4/5	196.425 192.725 195.000 195.300 195.650 196.350 196.400 196.025	T L W W U W W W W W S T C L U W W W W W W W W W W W W W W W W T 2th L	Georgia UCLA California UC Santa Barbara Florida Centenary Alabama West Virginia Auburn Michigan State Illinois-Chicago Kentucky SEC Championships Georgia Florida Alabama Kentucky Auburn NCAA Central Regional Michigan Alabama Minnesota Minnesota Minnesota Minnesota Minnesota Minnesota Minnesota Minnesota Minnesota Minnesota Michigan State Iowa State Southeast Missouri State NCAA Championships UCLA Arizona State	196.42 195.15 190.80 186.72 195.47 182.62 197.32 193.77 191.62 194.07 194.80 198.37 196.05 195.77 192.55 197.70 196.25 197.70 196.25 197.70 194.47 193.45 197.15 196.85
1/24 2/1 2/7 2/14 2/21 3/1 3/7 3/15 3/22 4/5	196.425 192.725 195.000 195.300 195.650 196.350 196.400 196.025	T L W W U W W W W W W W W U L L W W W W U 2 I L L L L L	Georgia UCLA California UC Santa Barbara Florida Centenary Alabama West Virginia Auburn Michigan State Illinois-Chicago Kentucky SEC Championships Georgia Florida Alabama Kentucky Auburn NCAA Central Regional Michigan Alabama Minnesota Michigan State Iowa State Southeast Missouri State NCAA Championships UCLA Arizona State Georgia	196.42 195.15 190.80 186.72 195.47 182.62 197.32 193.77 191.62 194.07 194.80 198.37 196.05 195.77 195.07 195.07 195.52 197.70 196.25 195.12 194.70 194.47 193.45 197.15 196.85 196.60
1/24 2/1 2/7 2/14 2/21 3/1 3/7 3/15 3/22 4/5	196.425 192.725 195.000 195.300 195.650 196.350 196.400 196.025	T L W W U W W W W W S T C L U W W W W W W W W W W W W W W W W T 2th L	Georgia UCLA California UC Santa Barbara Florida Centenary Alabama West Virginia Auburn Michigan State Illinois-Chicago Kentucky SEC Championships Georgia Florida Alabama Kentucky Auburn NCAA Central Regional Michigan Alabama Minnesota Minnesota Minnesota Minnesota Minnesota Minnesota Minnesota Minnesota Minnesota Minnesota Michigan State Iowa State Southeast Missouri State NCAA Championships UCLA Arizona State	196.42 195.15 190.80 186.72 195.47 182.62 197.32 193.77 191.62 194.07 194.80 198.37 196.05 195.77 195.07 192.55 195.12 197.70 196.25 195.12 194.70 194.47 193.45 197.15 196.65 197.15
1/24 2/1 2/7 2/14 2/21 3/1 3/7 3/15 3/22 4/5	196.425 192.725 195.000 195.300 195.650 196.350 196.400 196.025	T L W W U W W W W W W W W U L L W W W W U 2 I L L L L L	Georgia UCLA California UC Santa Barbara Florida Centenary Alabama West Virginia Auburn Michigan State Illinois-Chicago Kentucky SEC Championships Georgia Florida Alabama Kentucky Auburn NCAA Central Regional Michigan State Iowa State Southeast Missouri State Iowa State Southeast Missouri State NCAA Championships UCLA Arizona State Georgia Michigan	196.42 195.15 190.80 186.72 195.47 182.62 197.32 197.73 191.87 191.62 194.07 194.80 198.37 196.05 195.77 192.55 195.12 194.70 194.47 193.45 197.15 196.85 196.60 196.60 196.42
1/24 2/1 2/7 2/14 2/21 3/1 3/7 3/15 3/22 4/5	196.425 192.725 195.000 195.300 195.650 196.350 196.400 196.025	T L W W U W W W W W W U L U W W W W 3rd L L W W W U L L L L L L L L L L L	Georgia UCLA California UC Santa Barbara Florida Centenary Alabama West Virginia Auburn Michigan State Illinois-Chicago Kentucky SEC Championships Georgia Florida Alabama Kentucky Auburn NCAA Central Regional Michigan Alabama Minnesota Michigan State Iowa State Southeast Missouri State NCAA Championships UCLA Arizona State Georgia Michigan Hissouri State Southeast Missouri State NCAA Championships UCLA Arizona State Georgia Michigan Florida	196.42 195.15 190.80 186.72 195.47 182.62 197.32 193.77 191.62 194.07 194.80 198.37 196.05 195.77 192.55 197.70 192.55 197.70 194.25 195.12 194.70 194.47 193.45 196.65 196.60 196.62
1/24 2/1 2/7 2/14 2/21 3/1 3/7 3/15 3/22 4/5	196.425 192.725 195.000 195.300 195.650 196.350 196.400 196.025	T L W W U W W W W W W W U L U W W W W W W	Georgia UCLA California UC Santa Barbara Florida Centenary Alabama West Virginia Auburn Michigan State Illinois-Chicago Kentucky SEC Championships Georgia Florida Alabama Kentucky Auburn NCAA Central Regional Michigan Alabama Michigan State Iowa State Southeast Missouri State NCAA Championships UCLA Arizona State Georgia Michigan State Southeast Missouri State NCAA Championships UCLA Arizona State Georgia Michigan State Southeast Missouri State NCAA Championships UCLA Arizona State Georgia Michigan State Southeast Missouri State NCAA Championships UCLA	196.42 195.15 190.80 186.72 195.47 182.62 197.32 193.77 191.62 194.07 194.80 198.37 196.05 195.77 195.07 195.07 195.55 195.12 194.70 194.47 193.45 196.85 196.60 196.50 196.50 196.52 195.22 195.22 196.02
1/24 2/1 2/7 2/14 2/21 3/1 3/7 3/15 3/22 4/5	196.425 192.725 195.000 195.300 195.650 196.350 196.400 196.025	T L W W U W W W W W W W U L U W W W W W W	Georgia UCLA California UC Santa Barbara Florida Centenary Alabama West Virginia Auburn Michigan State Illinois-Chicago Kentucky SEC Championships Georgia Florida Alabama Kentucky Auburn NCAA Central Regional Michigan State Iowa State Southeast Missouri State Iowa State Southeast Missouri State NCAA Championships UCLA Arizona State Georgia Michigan Horida NCAA Championships UCLA Arizona State Georgia Michigan Florida Hichigan Horida Michigan State Southeast Missouri State Michigan Horida	196.42 195.15 190.80 186.72 195.47 182.62 197.32 193.77 191.87 191.62 194.07 194.80 198.37 196.05 195.77 192.55 195.12 194.70 194.47 193.45 196.85 196.65 196.65 196.62 195.25 196.02 195.25 195.60
1/24 2/1 2/7 2/14 2/21 3/1 3/7 3/15 3/22 4/5	196.425 192.725 195.000 195.300 195.650 196.350 196.400 196.025	T L W W U W W W W W W W U L U W W W W W W	Georgia UCLA California UC Santa Barbara Florida Centenary Alabama West Virginia Auburn Michigan State Illinois-Chicago Kentucky SEC Championships Georgia Florida Alabama Kentucky Auburn NCAA Central Regional Michigan Alabama Minnesota Michigan State Iowa State Southeast Missouri State NCAA Championships UCLA Arizona State Georgia Michigan State Southeast Missouri State NCAA Championships UCLA Arizona State Georgia Michigan Florida Nebraska Utah Washington	196.42 195.15 190.80 186.72 195.47 182.62 197.32 193.77 191.62 194.07 194.80 198.37 196.05 195.77 195.07 192.55 197.70 196.25 195.12 194.70 194.47 193.45

S. St. Same

	6 RESU		9-11 OVERALL,5-2 POSTSEASON	
DATE	LSU SCORE	W/L	OPPONENT	OPP. SCOR
1/20	189.025	L	Georgia	195.400
		W	West Virginia	188.600
		W	Kentucky	188.52
1/27	161.925	L	Georgia	195.87
2/2	192.725	I	Kentucky	193.07
2/9	193.250	L	Florida	193.07
2/23	193.275	L	Alabama	196.50
3/1	193.250	W	Auburn	193.150
3/8	192.275	L	Arizona	195.300
		L	Illinois-Chicago	192.800
		W	New Hampshire	189.67
		W	Southeast Missouri State	188.72
3/15	195.550	W	New Hampshire	191.32
5/15	173.330	W		190.87
			Missouri	
		W	Centenary	188.650
3/29	193.325	5th	SEC Championships	
		L	Georgia	197.450
		L	Alabama	195.950
		L	Florida	195.650
		1	Kentucky	195.250
		W	~	193.25
			Auburn	191.150
4/13	194.525	3rd	NCAA Central Regional	
		L	Alabama	198.07
		L	Michigan	196.27
		W	Michigan State	193.850
		W	Auburn	193.10
		W	Minnesota	192.62
		W	Iowa State	190.350
		vv	Iowa state	170.330
100		тс		
	5 RESU		14-4 OVERALL, 6-5 POSTSEASON	
DATE	LSU SCORE	W/L	OPPONENT	OPP. SCOR
1/15	192.025	W	Illinois Chicago	187.82
		W	Illinois State	186.800
		W	Missouri	185.87
1/21	193.950	W	Auburn	189.52
1/27	194.300	W	Centenary	182.12
2/3	195.550	L	Alabama	196.70
2/10	194.800	W	Kentucky	192.47
2/17	196/175	L	Georgia	197.050
2/24	195.475	W	Arizona	194.07
3/3	195.550	L	Florida	195.650
3/12	196.400	W	Oklahoma	193.000
		W	West Virginia	191.750
		Ŵ	0	187.70
0.05	40/ 405		Centenary	187.70
3/25	196.125	2nd	SEC Championships	
		L	Alabama	196.17
		W	Georgia	195.87
		W	Florida	195.65
		W	Kentucky	191.97
		Ŵ	Auburn	190.67
4/7	195.075	3rd	NCAA Central Regional	170.07
τ/ /	170.070		0	10/ / 7
		L	Alabama	196.67
		L	Michigan	195.72
		W	Illinois State	189.87
		W	Illinois-Chicago	189.60
		W	No. Illinois	189.45
		W	SE Missouri	188.90
4/19	193.025	9th		100.700
1/17	140.020		NCAA Championships	10/ /=
		L	Utah	196.650
		-	Alabama	196.42
		L	Michigan	196.42
			UCLA	196.150
		-		
			Georgia	
		- L	Georgia Orogon Stato	
			Oregon State	194.85
			Oregon State Florida	194.85 195.42
			Oregon State	194.85 195.42
		L - -	Oregon State Florida	194.85 195.42 194.15
		L - -	Oregon State Florida Penn State Brigham Young	196.07 194.850 195.42 194.150 191.97 191.750
		L - - -	Oregon State Florida Penn State	194.850 195.42 194.150 191.97

199	4 RESU	LTS	13-4-1 OVERALL, 6-5 POSTSEASON	
DATE	LSU SCORE	W/L	OPPONENT	OPP. SCORE
1/16	190.10	W	Missouri	185.750
		W	lowa	185.450
		W	Ball State	181.650
		W	Northern Illinois	181.000
1/21	190.70	W	Auburn	189.900
1/28	191.975	L	Georgia	195.350
2/4	191.200	W	Florida	191.125
0/11	100.050	W	Centenary	180.250
2/11 2/18	192.250	W T	Kentucky Alabama	191.425
2/16	194.925 194.325	W	North Carolina State	194.925 189.350
3/4	194.325	W	Kentucky	189.500
3/18	195.550	L	Alabama	196.250
3/26	194.150	3rd	SEC Championships	170.230
5/20	174.150	L	Georgia	196.700
		L	Alabama	195.175
		W	Florida	194.125
		W	Auburn	192.700
		W	Kentucky	189.750
4/9	194.400	2nd	NCAA Central Regional	
		L	Alabama	196.900
		W	Michigan	193.600
		W	Auburn	191.475
		W	Minnesota	187.300
		W	Missouri	185.075
		W	lowa State	184.225
4/21	193.225	8th	NCAA Championships	
		L	Utah	196.400
		L	Alabama	196.350
		-	Georgia	195.850
		-	Michigan	195.150
		-	UCLA	194.975
		L	Florida	194.850
		L	Oregon State	193.625
		- W	Brigham Young	192.325
		-	Arizona State Washington	190.825 190.525
		-	New Hampshire	188.450
			New Hampshile	100.400
<u>199</u>	3 RESU	LTS	8-9 OVERALL, 9-7-1 POSTSEASON	
DATE	3 RESU	LTS W/L	OPPONENT	OPP. SCORE
-		W/L L		<i>OPP. SCORE</i> 190.60
<i>date</i> 1/15	<i>LSU SCORE</i> 188.10	w/l L W	opponent Penn State Michigan State	190.60 186.55
DATE 1/15 1/22	<i>LSU SCORE</i> 188.10 187.35	W/L L W W	OPPONENT Penn State Michigan State Centenary	190.60 186.55 184.20
DATE 1/15 1/22 1/29	<i>LSU SCORE</i> 188.10 187.35 190.80	W/L L W W L	OPPONENT Penn State Michigan State Centenary Georgia	190.60 186.55 184.20 194.90
DATE 1/15 1/22 1/29 2/5	<i>LSU SCORE</i> 188.10 187.35 190.80 192.25	W/L L W U L W	OPPONENT Penn State Michigan State Centenary Georgia Washington	190.60 186.55 184.20 194.90 190.30
DATE 1/15 1/22 1/29 2/5 2/12	LSU SCORE 188.10 187.35 190.80 192.25 192.50	W/L L W U L L L	OPPONENT Penn State Michigan State Centenary Georgia Washington Alabama	190.60 186.55 184.20 194.90 190.30 196.10
DATE 1/15 1/22 1/29 2/5 2/12 2/19	LSU SCORE 188.10 187.35 190.80 192.25 192.50 192.10	W/L W W L W L L	OPPONENT Penn State Michigan State Centenary Georgia Washington Alabama Florida	190.60 186.55 184.20 194.90 190.30 196.10 192.30
DATE 1/15 1/22 1/29 2/5 2/12 2/19 2/27	LSU SCORE 188.10 187.35 190.80 192.25 192.50 192.10 192.50	W/L W W L W L L L	OPPONENT Penn State Michigan State Centenary Georgia Washington Alabama Florida Auburn	190.60 186.55 184.20 194.90 190.30 196.10 192.30 193.75
DATE 1/15 1/22 1/29 2/5 2/12 2/19 2/27 3/5	LSU SCORE 188.10 187.35 190.80 192.25 192.50 192.10 192.50 193.80	W/L L W L L L L L	OPPONENT Penn State Michigan State Centenary Georgia Washington Alabama Florida Auburn Kentucky	190.60 186.55 184.20 194.90 190.30 196.10 192.30 193.75 194.30
DATE 1/15 1/22 1/29 2/5 2/12 2/19 2/27	LSU SCORE 188.10 187.35 190.80 192.25 192.50 192.10 192.50	W/Z L W L L L L L W	OPPONENT Penn State Michigan State Centenary Georgia Washington Alabama Florida Auburn Kentucky George Washington	190.60 186.55 184.20 194.90 190.30 196.10 192.30 193.75 194.30 188.75
DATE 1/15 1/22 1/29 2/5 2/12 2/19 2/27 3/5	LSU SCORE 188.10 187.35 190.80 192.25 192.50 192.10 192.50 193.80	W7 L W L L L L L W W	OPPONENT Penn State Michigan State Centenary Georgia Washington Alabama Florida Auburn Kentucky George Washington Rhode Island	190.60 186.55 184.20 194.90 190.30 196.10 192.30 193.75 194.30 188.75 188.05
DATE 1/15 1/22 1/29 2/5 2/12 2/19 2/27 3/5 3/14	LSU SCORE 188.10 187.35 190.80 192.25 192.50 192.10 192.50 193.80 191.95	WZ L W L L L L L W W W W	OPPONENT Penn State Michigan State Centenary Georgia Washington Alabama Florida Auburn Kentucky George Washington Rhode Island Missouri	190.60 186.55 184.20 194.90 190.30 196.10 192.30 193.75 194.30 188.75
DATE 1/15 1/22 1/29 2/5 2/12 2/19 2/27 3/5	LSU SCORE 188.10 187.35 190.80 192.25 192.50 192.10 192.50 193.80	W7 L W U L L L L W W W W 4th	OPPONENT Penn State Michigan State Centenary Georgia Washington Alabama Florida Auburn Kentucky George Washington Rhode Island Missouri SEC Championships	190.60 186.55 184.20 194.90 190.30 196.10 192.30 193.75 194.30 188.75 188.05 186.60
DATE 1/15 1/22 1/29 2/5 2/12 2/19 2/27 3/5 3/14	LSU SCORE 188.10 187.35 190.80 192.25 192.50 192.10 192.50 193.80 191.95	WZ L W L L L L L W W W W	OPPONENT Penn State Michigan State Centenary Georgia Washington Alabama Florida Auburn Kentucky George Washington Rhode Island Missouri	190.60 186.55 184.20 194.90 190.30 196.10 192.30 193.75 194.30 188.75 188.05
DATE 1/15 1/22 1/29 2/5 2/12 2/19 2/27 3/5 3/14	LSU SCORE 188.10 187.35 190.80 192.25 192.50 192.10 192.50 193.80 191.95	WZ L W U L L L L W W W W 4th L	OPPONENT Penn State Michigan State Centenary Georgia Washington Alabama Florida Auburn Kentucky George Washington Rhode Island Missouri SEC Championships Georgia	190.60 186.55 184.20 194.90 190.30 196.10 192.30 193.75 194.30 188.75 188.05 188.60 186.60
DATE 1/15 1/22 1/29 2/5 2/12 2/19 2/27 3/5 3/14	LSU SCORE 188.10 187.35 190.80 192.25 192.50 192.10 192.50 193.80 191.95	WZ L W U L L L L W W W 4th L L	OPPONENT Penn State Michigan State Centenary Georgia Washington Alabama Florida Auburn Kentucky George Washington Rhode Island Missouri SEC Championships Georgia Alabama	190.60 186.55 184.20 194.90 190.30 196.10 192.30 193.75 194.30 188.75 188.05 186.60 197.05 196.05
DATE 1/15 1/22 1/29 2/5 2/12 2/19 2/27 3/5 3/14	LSU SCORE 188.10 187.35 190.80 192.25 192.50 192.10 192.50 193.80 191.95	W/Z L W U L L L L W W W 4th L L L	OPPONENT Penn State Michigan State Centenary Georgia Washington Alabama Florida Auburn Kentucky George Washington Rhode Island Missouri SEC Championships Georgia Alabama Auburn	190.60 186.55 184.20 194.90 190.30 196.10 192.30 193.75 194.30 188.75 188.05 188.60 188.60 186.60 197.05 196.05 193.20
DATE 1/15 1/22 1/29 2/5 2/12 2/19 2/27 3/5 3/14	LSU SCORE 188.10 187.35 190.80 192.25 192.50 192.10 192.50 193.80 191.95	W 2 L W L L L L L W W W 4th L L W	OPPONENT Penn State Michigan State Centenary Georgia Washington Alabama Florida Auburn Kentucky George Washington Rhode Island Missouri SEC Championships Georgia Alabama Auburn Florida	190.60 186.55 184.20 194.90 190.30 196.10 192.30 193.75 194.30 188.05 188.05 188.05 188.60 197.05 196.05 193.20 192.10
DATE 1/15 1/22 2/5 2/12 2/19 2/27 3/5 3/14 3/20	LSU SCORE 188.10 187.35 190.80 192.25 192.50 192.50 192.50 192.50 192.50 192.50 192.90	#//L W W L L L L L U W W 4th L L L W W W	OPPONENT Penn State Michigan State Centenary Georgia Washington Alabama Florida Auburn Kentucky George Washington Rhode Island Missouri SEC Championships Georgia Alabama Auburn Florida Kentucky	190.60 186.55 184.20 194.90 190.30 196.10 192.30 193.75 194.30 188.05 188.05 188.05 188.60 197.05 196.05 193.20 192.10
DATE 1/15 1/22 2/5 2/12 2/19 2/27 3/5 3/14 3/20	LSU SCORE 188.10 187.35 190.80 192.25 192.50 192.50 192.50 192.50 192.50 192.50 192.90	W/L L W L L L L L U W W U W W	OPPONENT Penn State Michigan State Centenary Georgia Washington Alabama Florida Auburn Kentucky George Washington Rhode Island Missouri SEC Championships Georgia Alabama Auburn Florida Kentucky NCAA Central Regionals Alabama Auburn	190.60 186.55 184.20 194.90 190.30 196.10 192.30 193.75 194.30 188.75 188.05 186.60 197.05 196.05 193.20 192.10 189.35
DATE 1/15 1/22 2/5 2/12 2/19 2/27 3/5 3/14 3/20	LSU SCORE 188.10 187.35 190.80 192.25 192.50 192.50 192.50 192.50 192.50 192.50 192.90	W/L L W L U W W	OPPONENT Penn State Michigan State Centenary Georgia Washington Alabama Florida Auburn Kentucky George Washington Rhode Island Missouri SEC Championships Georgia Alabama Auburn Florida Kentucky NCAA Central Regionals Alabama Auburn Michigan	190.60 186.55 184.20 194.90 190.30 196.10 192.30 193.75 194.30 188.05 188.05 188.05 186.60 197.05 193.20 192.10 189.35 196.075 194.200 193.000
DATE 1/15 1/22 2/5 2/12 2/19 2/27 3/5 3/14 3/20	LSU SCORE 188.10 187.35 190.80 192.25 192.50 192.50 192.50 192.50 192.50 192.50 192.90	W/Z L W U W L L W W U W W U W W U U W W Value U W Value W Value W Value W W W W W W W W	OPPONENT Penn State Michigan State Centenary Georgia Washington Alabama Florida Auburn Kentucky George Washington Rhode Island Missouri SEC Championships Georgia Alabama Auburn Florida Kentucky NCAA Central Regionals Alabama Auburn Michigan Michigan State	190.60 186.55 184.20 194.00 190.30 196.10 192.30 194.30 188.75 188.05 186.60 197.05 196.05 193.20 192.10 194.075 194.200 193.000 192.175
DATE 1/15 1/22 2/5 2/12 2/19 2/27 3/5 3/14 3/20	LSU SCORE 188.10 187.35 190.80 192.25 192.50 192.50 192.50 192.50 192.50 192.50 192.90	W/L L W U W L L W	OPPONENT Penn State Michigan State Centenary Georgia Washington Alabama Florida Auburn Kentucky George Washington Rhode Island Missouri SEC Championships Georgia Alabama Auburn Florida Kentucky NCAA Central Regionals Alabama Auburn Michigan State Missouri	190.60 186.55 184.20 194.90 190.30 196.10 192.30 193.75 188.05 188.65 186.60 197.05 196.05 193.20 192.10 189.35 196.075 194.200 192.175 189.825
DATE 1/15 1/22 2/5 2/12 2/27 3/5 3/14 3/20	LSUSCORE 188.10 187.35 190.80 192.25 192.50 192.10 192.50 192.80 193.80 191.95 192.90	W/L L W U W L L W	OPPONENT Penn State Michigan State Centenary Georgia Washington Alabama Florida Auburn Kentucky George Washington Rhode Island Missouri SEC Championships Georgia Alabama Auburn Florida Kentucky NCAA Central Regionals Alabama Auburn Michigan Michigan State Missouri Southeast Missouri State	190.60 186.55 184.20 194.00 190.30 196.10 192.30 194.30 188.75 188.05 186.60 197.05 196.05 193.20 192.10 194.075 194.200 193.000 192.175
DATE 1/15 1/22 2/5 2/12 2/19 2/27 3/5 3/14 3/20	LSU SCORE 188.10 187.35 190.80 192.25 192.50 192.50 192.50 192.50 192.50 192.50 192.90	W/Z L W U W L L L U W U U W V V V V V V W	OPPONENT Penn State Michigan State Centenary Georgia Washington Alabama Florida Auburn Kentucky George Washington Rhode Island Missouri SEC Championships Georgia Alabama Auburn Florida Kentucky NCAA Central Regionals Alabama Auburn Michigan State Missouri Southeast Missouri State NCAA Championships	190.60 186.55 184.20 194.90 190.30 196.10 192.30 193.75 194.30 188.75 188.05 186.60 197.05 196.05 193.20 192.10 189.35 196.075 194.200 193.000 192.175 189.825 189.000
DATE 1/15 1/22 2/5 2/12 2/27 3/5 3/14 3/20	LSUSCORE 188.10 187.35 190.80 192.25 192.50 192.10 192.50 192.80 193.80 191.95 192.90	W/Z L W U W L L W	OPPONENT Penn State Michigan State Centenary Georgia Washington Alabama Florida Auburn Kentucky George Washington Rhode Island Missouri SEC Championships Georgia Alabama Auburn Florida Kentucky NCAA Central Regionals Alabama Auburn Michigan Michigan Michigan State Missouri Southeast Missouri State NCAA Championships Georgia	190.60 186.55 184.20 194.90 190.30 196.10 192.30 193.75 188.05 188.60 197.05 196.05 193.20 192.10 189.35 196.075 194.200
DATE 1/15 1/22 2/5 2/12 2/27 3/5 3/14 3/20	LSUSCORE 188.10 187.35 190.80 192.25 192.50 192.10 192.50 192.80 193.80 191.95 192.90	W/Z L W W L L L W W W U W W W W W W W W W W W W W W W W W W W U L L L L L L L	OPPONENT Penn State Michigan State Centenary Georgia Washington Alabama Florida Auburn Kentucky George Washington Rhode Island Missouri SEC Championships Georgia Alabama Auburn Florida Kentucky NCAA Central Regionals Alabama Auburn Michigan Michigan State Missouri Southeast Missouri State NCAA Championships Georgia Utah	190.60 186.55 184.20 194.30 190.30 196.10 192.30 193.75 188.05 188.65 186.60 197.05 194.20 192.10 189.35 196.075 194.200 192.175 189.825 189.000 196.400 196.325
DATE 1/15 1/22 2/5 2/12 2/27 3/5 3/14 3/20	LSUSCORE 188.10 187.35 190.80 192.25 192.50 192.10 192.50 192.80 193.80 191.95 192.90	W/// L W W U U U U U U U U U W W W W W W W W W W W U L	OPPONENT Penn State Michigan State Centenary Georgia Washington Alabama Florida Auburn Kentucky George Washington Rhode Island Missouri SEC Championships Georgia Alabama Auburn Florida Kentucky NCAA Championships Michigan State Missouri Southeast Missouri State NCAA Championships Georgia Utah Alabama	190.60 186.55 184.20 194.90 190.30 196.10 192.30 193.75 184.60 197.05 196.05 193.20 192.10 189.35 196.075 194.200 193.000 192.075 189.825 189.000 196.400 196.325 195.275
DATE 1/15 1/22 2/5 2/12 2/27 3/5 3/14 3/20	LSUSCORE 188.10 187.35 190.80 192.25 192.50 192.10 192.50 192.80 193.80 191.95 192.90	W/Z L W U W L L U W U U U U U U U U U U U U U W U L L L L L L L	OPPONENT Penn State Michigan State Centenary Georgia Washington Alabama Florida Auburn Kentucky George Washington Rhode Island Missouri SEC Championships Georgia Alabama Auburn Florida Kentucky NCAA Central Regionals Alabama Auburn Michigan State Missouri Southeast Missouri State NCAA Championships Georgia Utah Alabama UCLA	190.60 186.55 184.20 194.90 190.30 196.10 192.30 193.75 188.05 188.05 188.05 186.00 197.05 194.200 192.10 189.35 196.075 194.200 192.300 192.175 188.9.205 189.000 196.400 196.325 195.275 194.125
DATE 1/15 1/22 2/5 2/12 2/27 3/5 3/14 3/20	LSUSCORE 188.10 187.35 190.80 192.25 192.50 192.10 192.50 192.80 193.80 191.95 192.90	₩/Z L W U W L L W W U W U L L L L L L L L L L	OPPONENT Penn State Michigan State Centenary Georgia Washington Alabama Florida Auburn Kentucky George Washington Rhode Island Missouri SEC Championships Georgia Alabama Auburn Florida Kentucky NCAA Central Regionals Alabama Auburn Michigan State Missouri Southeast Missouri State NCAA Championships Georgia Utah Alabama UCLA Arizona	190.60 186.55 184.20 194.90 190.30 190.30 193.75 188.05 186.60 197.05 196.075 194.200 192.10 189.35 196.075 194.200 192.000 192.175 189.825 189.000 196.400 196.325 195.275 194.025
DATE 1/15 1/22 2/5 2/12 2/27 3/5 3/14 3/20	LSUSCORE 188.10 187.35 190.80 192.25 192.50 192.10 192.50 192.80 193.80 191.95 192.90	W/Z L W U W L L W W U W W W W W W V W U L L W W W W W W U L	OPPONENT Penn State Michigan State Centenary Georgia Washington Alabama Florida Auburn Kentucky George Washington Rhode Island Missouri SEC Championships Georgia Alabama Auburn Florida Kentucky NCAA Central Regionals Alabama Auburn Michigan Michigan Michigan State Missouri Southeast Missouri State NCAA Championships Georgia Utah Alabama UCLA Arizona Auburn	190.60 186.55 184.20 194.90 190.30 190.30 193.75 194.30 188.75 188.05 196.05 193.20 192.10 192.10 194.200 192.10 194.200 193.000 193.000 194.215 188.825 188.900 196.400 196.325 194.225 194.225 194.225 194.25 193.775
DATE 1/15 1/22 2/5 2/12 2/27 3/5 3/14 3/20	LSUSCORE 188.10 187.35 190.80 192.25 192.50 192.10 192.50 192.80 193.80 191.95 192.90	W/Z L W U W U U W U U W W U U W W 2nd L W W W W W W W W W U L L L L L L L L L L L L L T	OPPONENT Penn State Michigan State Centenary Georgia Washington Alabama Florida Auburn Kentucky George Washington Rhode Island Missouri SEC Championships Georgia Alabama Auburn Florida Kentucky NCAA Central Regionals Alabama Auburn Michigan Michigan Michigan State Missouri Southeast Missouri State NCAA Championships Georgia Utah Alabama LUCA Arizona Auburn Oregon State	190.60 186.55 184.20 194.30 190.30 196.10 192.30 193.75 188.05 188.05 186.60 197.05 196.05 193.20 192.10 189.35 196.075 194.200 192.175 189.825 189.000 196.325 196.325 196.325 196.325 194.125 193.725 193.725 193.425
DATE 1/15 1/22 2/5 2/12 2/27 3/5 3/14 3/20	LSUSCORE 188.10 187.35 190.80 192.25 192.50 192.10 192.50 192.80 193.80 191.95 192.90	W/Z L W L W L L W Y Y W W Y W	OPPONENT Penn State Michigan State Centenary Georgia Washington Alabama Florida Auburn Kentucky George Washington Rhode Island Missouri SEC Championships Georgia Alabama Auburn Florida Kentucky NCAA Central Regionals Alabama Auburn Michigan State Missouri Southeast Missouri State NCAA Championships Georgia Utah Alabama UCLA Arizona Auburn Oregon State Michigan	190.60 186.55 184.20 194.90 190.30 196.10 192.30 193.75 188.05 188.05 186.60 197.05 196.05 194.200 192.10 189.35 196.075 194.200 192.175 189.825 189.800 196.400 196.400 196.325 195.275 194.125 193.425 193.425 193.425
DATE 1/15 1/22 2/5 2/12 2/19 2/27 3/5 3/14 3/20	LSUSCORE 188.10 187.35 190.80 192.25 192.50 192.10 192.50 192.80 193.80 191.95 192.90	W/Z L W W U L U W W U L L U W W W W W W W W W W W W W W U L L L L L L L L L U W	OPPONENT Penn State Michigan State Centenary Georgia Washington Alabama Florida Auburn Kentucky George Washington Rhode Island Missouri SEC Championships Georgia Alabama Auburn Florida Kentucky NCAA Central Regionals Alabama Auburn Michigan State Missouri Southeast Missouri State NCAA Championships Georgia Utah Alabama UCLA Arizona Auburn Oregon State Michigan Florida	190.60 186.55 184.20 194.90 190.30 196.10 192.30 194.30 188.75 188.05 194.30 196.05 194.20 192.10 189.35 196.075 194.200 192.10 193.000 192.175 189.825 189.000 196.400 196.325 195.25 194.125 194.125 194.125 194.325 193.75 193.85
DATE 1/15 1/22 2/5 2/12 2/19 2/27 3/5 3/14 3/20	LSUSCORE 188.10 187.35 190.80 192.25 192.50 192.10 192.50 192.80 193.80 191.95 192.90	W/Z L W L W L L W Y Y W W Y W	OPPONENT Penn State Michigan State Centenary Georgia Washington Alabama Florida Auburn Kentucky George Washington Rhode Island Missouri SEC Championships Georgia Alabama Auburn Florida Kentucky NCAA Central Regionals Alabama Auburn Michigan State Missouri Southeast Missouri State NCAA Championships Georgia Utah Alabama UCLA Arizona Auburn Oregon State Michigan	190.60 186.55 184.20 194.90 190.30 196.10 192.30 193.75 188.05 188.05 186.60 197.05 196.05 194.200 192.10 189.35 196.075 194.200 192.175 189.825 189.800 196.400 196.400 196.325 195.275 194.125 193.425 193.425 193.425

2003 LSU GYMNASTICS

199	2 RESU	LTS	8-14 OVERALL, 0-6 POSTSEASON	
DATE	LSU SCORE	W/L	OPPONENT	OPP. SCORE
1/19	184.65	L	Georgia	193.35
1/24	186.80	L	Arizona	189.30
1/31	185.45	L	UCLA	188.90
2/7	188.55	L	Alabama	192.10
2/14	186.25	L	Michigan	189.25
		W	Northern Illinois	185.20
2/16	185.25	L	Indiana of Pennsylvania Michigan	182.40 189.40
2/10	103.23	L	Missouri	188.20
2/28	189.10	W	Kentucky	187.75
2/20	107.10	Ŵ	Centenary	179.45
3/6	189.95	L	Auburn	190.70
		W	Southeast Missouri State	186.55
3/14	188.65	L	Florida	191.45
		W	Kentucky	188.05
		W	George Washington	187.95
3/20	188.45	L	Arizona	195.05
3/28	188.65	5th	SEC Championships	
		L	Georgia	196.40
		L	Alabama	194.50
		L	Auburn	191.35
		L	Florida	189.60
		W	Kentucky	185.95
4/11	184.85	7th	NCAA Central Regionals	
		L	Alabama	193.125
		L	Michigan	189.775
		L	Auburn	188.525
		L	Missouri Iowa	188.325 187.350
		L	S.E. Missouri St.	185.525
		L	3.E. WISSOULT 31.	103.323
199	1 RESU	LTS	9-8 OVERALL, 9-8 POSTSEASON	
DATE	LSU SCORE	W/L	OPPONENT	OPP. SCORE
1/19	187.85	W	Houston Baptist	186.35
1/25	188.30	L	Arizona State	188.55
2/2	190.10	L	Alabama	192.75
		L	Georgia	191.80
2/8	190.35	W	Kentucky	182.35
2/15	192.10	L	Georgia	192.55
2/24	189.80	L	Auburn	189.85
		W	Georgia College	185.25
3/1	193.75	W	Michigan	187.00
3/8	188.60	W	Southeast Missouri State	186.90
0/45	100.05	W	Kentucky	185.55
3/15	189.85 192.40	L	Florida SEC Championships	190.10
3/23	192.40	3rd L		194.10
		L	Georgia Alabama	194.10
		W	Florida	194.00
		Ŵ	Auburn	189.25
		Ŵ	Kentucky	186.00
4/6	191.75	3rd	NCAA Central Regionals	
		L	Alabama	195.575
		L	Auburn	192.150
		W	Southeast Missouri State	189.025
		W	Northern Illinois	186.925
		W	Missouri	186.675
		W	lowa	186.425
4/19	188.60	7th	NCAA Championships	
		L	Alabama	195.125
		L	Utah	194.375
		L	Georgia	193.375
		L	Oregon State	192.350
		L	Penn State	190.950
		L	Florida Brigham Young	189.700
		W	Brigham Young	187.700
		W	Auburn Arizona State	187.650 187.650
		W	Arizona state Arizona	187.650
		W	Utah State	185.950
		·		

HISTORY

Year-by-Year Results

DATE	O RESUI	W/L	16-3 OVERALL, 11-6 POSTSEASON OPPONENT	OPP. SCOR
1/19	186.55	W	Michigan	175.9
1/28	198.40	Ŵ	Denver	182.8
2/3	186.45	L	Alabama	189.8
2/11	190.15	W	Kentucky	184.7
2/11	190.15	L	Georgia	191.1
2/10	189.00	W	Missouri	189.2
		W		
3/2	190.15	W	Arizona State	188.7
2/0	101.00		Florida	187.2
3/9	191.00	W	Florida	190.1
		W	Ohio State	185.6
		W	Minnesota	185.5
		W	Wisconsin	183.1
		W	George Washington	181.7
3/16	192.10	W	Houston Baptist	187.5
3/23	192.05	2nd	SEC Championships	
		L	Alabama	193.5
		W	Georgia	191.8
		W	Auburn	188.1
		W	Florida	188.0
		W	Kentucky	186.3
4/9	190.850	2nd	NCAA Central Regionals	
		L	Alabama	194.15
		W	Minnesota	188.6
		W	Auburn	187.12
		W	Illinois	186.52
		W	Southeast Missouri State	185.40
		W	Missouri	185.07
4/20	192,100	6th	NCAA Championships	100.07
1720	172.100	L	Utah	194.90
		L	Alabama	194.50
		I	Georgia	193.22
		L	UCLA	193.22
		L	Nebraska	193.10
		W	Oregon State	189.95
		W	Cal State Fullerton	189.70
		W	Towson State	187.97
		W	Florida	187.17
		W	Arizona	187.17
			Ohio State	183.65
		W		
198	9 RESUI		17-6 OVERALL,5-1 POSTSEASON	
DATE	9 RESUI		17-6 OVERALL,5-1 POSTSEASON OPPONENT	OPP. SCO
		TS		<i>орр. sco</i> 177.2
DATE	LSU SCORE	_ TS	OPPONENT	177.2
date 1/14	<i>LSU SCORE</i> 186.20	TS	<i>OPPONENT</i> Centenary	177.2 182.5
<i>DATE</i> 1/14 1/19	<i>LSU SCORE</i> 186.20 187.50	W/L W/L W	<i>opponent</i> Centenary Auburn	177.2 182.5 188.6
<i>DATE</i> 1/14 1/19	<i>LSU SCORE</i> 186.20 187.50	W7L W W L	OPPONENT Centenary Auburn Arizona Penn State	177.2 182.5 188.6 185.9
<i>DATE</i> 1/14 1/19	<i>LSU SCORE</i> 186.20 187.50	W/L W W L L	opponent Centenary Auburn Arizona Penn State Missouri	177.2 182.5 188.6 185.9 181.5
DATE 1/14 1/19 1/27	<i>LSU SCORE</i> 186.20 187.50 183.75	W7L W W L L W W	OPPONENT Centenary Auburn Arizona Penn State Missouri Brigham Young	177.2 182.5 188.6 185.9 181.5 181.4
<i>DATE</i> 1/14 1/19	<i>LSU SCORE</i> 186.20 187.50	TS W72 W W L L W W U L	OPPONENT Centenary Auburn Arizona Penn State Missouri Brigham Young Georgia	177.2 182.5 188.6 185.9 181.5 181.4 189.2
DATE 1/14 1/19 1/27 2/3	<i>LSU SCORE</i> 186.20 187.50 183.75 188.90	W7 W W U L U W W U W W	OPPONENT Centenary Auburn Arizona Penn State Missouri Brigham Young Georgia Houston Baptist	177.2 182.5 188.6 185.9 181.5 181.4 189.2 181.2
DATE 1/14 1/19 1/27	<i>LSU SCORE</i> 186.20 187.50 183.75	UND W W U L U W W U U W W W W	OPPONENT Centenary Auburn Arizona Penn State Missouri Brigham Young Georgia Houston Baptist Maryland	177.2 182.5 188.6 185.9 181.5 181.4 189.2 181.2 183.7
DATE 1/14 1/19 1/27 2/3 2/11	LSU SCORE 186.20 187.50 183.75 188.90 186.05	W7 W W L L W W W W W W W	OPPONENT Centenary Auburn Arizona Penn State Missouri Brigham Young Georgia Houston Baptist Maryland Indiana (Penn.)	177.2 182.5 188.6 185.9 181.5 181.4 189.2 181.2 183.7 181.7
DATE 1/14 1/19 1/27 2/3 2/11 2/17	LSU SCORE 186.20 187.50 183.75 188.90 186.05 191.25	TS W /L U U U U U U U U U U U U U	OPPONENT Centenary Auburn Arizona Penn State Missouri Brigham Young Georgia Houston Baptist Maryland Indiana (Penn.) Kentucky	177.2 182.5 188.6 185.9 181.5 181.4 189.2 181.2 183.7 181.7 188.9
DATE 1/14 1/19 1/27 2/3 2/11 2/17 2/23	LSUSCORE 186.20 187.50 183.75 188.90 186.05 191.25 188.65	TS W /L U U U U U U U U U U U U U	OPPONENT Centenary Auburn Arizona Penn State Missouri Brigham Young Georgia Houston Baptist Maryland Indiana (Penn.) Kentucky Florida	177.2 182.5 188.6 185.9 181.5 181.4 189.2 181.2 183.7 181.7 188.9 188.0
DATE 1/14 1/19 1/27 2/3 2/11 2/17 2/23 2/28	LSUSCORE 186.20 187.50 183.75 188.90 186.05 191.25 188.65 190.10	LTS W7 W W L L W W W W W W W W W W W W W	OPPONENT Centenary Auburn Arizona Penn State Missouri Brigham Young Georgia Houston Baptist Maryland Indiana (Penn.) Kentucky Florida Penn State	177.2 182.5 188.6 185.9 181.5 181.4 189.2 181.2 183.7 181.7 188.9 188.0 173.7
DATE 1/14 1/19 1/27 2/3 2/11 2/17 2/23 2/28 3/3	LSUSCORE 186.20 187.50 183.75 188.90 186.05 191.25 188.65 190.10 189.45	ITS W7 W W L L W W W W W W W W W W W W W	OPPONENT Centenary Auburn Arizona Penn State Missouri Brigham Young Georgia Houston Baptist Maryland Indiana (Penn.) Kentucky Florida Penn State Kentucky	177.2 182.5 188.6 185.9 181.5 181.4 189.2 181.7 181.7 181.7 181.7 181.7 181.7 181.7 181.7 181.7 184.2
DATE 1/14 1/19 1/27 2/3 2/11 2/17 2/23 2/28	LSUSCORE 186.20 187.50 183.75 188.90 186.05 191.25 188.65 190.10	ETS W W W U L W W W W W W W W W W W W W	OPPONENT Centenary Auburn Arizona Penn State Missouri Brigham Young Georgia Houston Baptist Maryland Indiana (Penn.) Kentucky Florida Penn State Kentucky Maryland	177.2 182.5 188.6 185.9 181.5 181.4 189.2 181.2 181.7 181.7 181.7 181.7 181.7 181.7 184.2 186.9
DATE 1/14 1/19 1/27 2/3 2/11 2/17 2/23 2/28 3/3	LSUSCORE 186.20 187.50 183.75 188.90 186.05 191.25 188.65 190.10 189.45	TS W W W U U W W W W W W W W W W W W W	OPPONENT Centenary Auburn Arizona Penn State Missouri Brigham Young Georgia Houston Baptist Maryland Indiana (Penn.) Kentucky Florida Penn State Kentucky Maryland Waryland West Virginia	177.2 182.5 188.6 185.9 181.5 181.4 181.2 183.7 181.7 188.9 188.0 173.7 184.2 186.9 185.3
DATE 1/14 1/19 1/27 2/3 2/11 2/17 2/23 2/28 3/3 3/12	LSU SCORE 186.20 187.50 183.75 188.90 186.05 191.25 188.65 190.10 189.45 189.85	TS W W W W W W W W W W W W W W	OPPONENT Centenary Auburn Arizona Penn State Missouri Brigham Young Georgia Houston Baptist Maryland Indiana (Penn.) Kentucky Florida Penn State Kentucky Maryland West Virginia North Carolina State	177.2 182.5 188.6 185.9 181.5 181.4 181.2 183.7 181.7 188.9 188.0 173.7 184.2 186.9 185.3
DATE 1/14 1/19 1/27 2/3 2/11 2/17 2/23 2/28 3/3	LSUSCORE 186.20 187.50 183.75 188.90 186.05 191.25 188.65 190.10 189.45	TS W 2 W W W W W W W W W W W W W	OPPONENT Centenary Auburn Arizona Penn State Missouri Brigham Young Georgia Houston Baptist Maryland Indiana (Penn.) Kentucky Florida Penn State Kentucky Maryland West Virginia North Carolina State SEC Championships	177.2 182.5 188.6 185.9 181.5 181.4 181.2 183.7 181.7 188.9 188.0 173.7 184.2 186.9 185.3
DATE 1/14 1/19 1/27 2/3 2/11 2/17 2/23 2/28 3/3 3/12	LSU SCORE 186.20 187.50 183.75 188.90 186.05 191.25 188.65 190.10 189.45 189.85	TS W W W W W W W W W W W W W W	OPPONENT Centenary Auburn Arizona Penn State Missouri Brigham Young Georgia Houston Baptist Maryland Indiana (Penn.) Kentucky Florida Penn State Kentucky Maryland West Virginia North Carolina State	177.2 182.5 188.6 185.9 181.5 181.4 189.2 181.2 183.7 181.7 188.0 173.7 184.2 186.9 185.3 183.0
DATE 1/14 1/19 1/27 2/3 2/11 2/17 2/23 2/28 3/3 3/12	LSU SCORE 186.20 187.50 183.75 188.90 186.05 191.25 188.65 190.10 189.45 189.85	TS W 2 W W W W W W W W W W W W W	OPPONENT Centenary Auburn Arizona Penn State Missouri Brigham Young Georgia Houston Baptist Maryland Indiana (Penn.) Kentucky Florida Penn State Kentucky Maryland West Virginia North Carolina State SEC Championships	
DATE 1/14 1/19 1/27 2/3 2/11 2/17 2/23 2/28 3/3 3/12	LSU SCORE 186.20 187.50 183.75 188.90 186.05 191.25 188.65 190.10 189.45 189.85	TS W W W W W W W W W W W W W W	OPPONENT Centenary Auburn Arizona Penn State Missouri Brigham Young Georgia Houston Baptist Maryland Indiana (Penn.) Kentucky Florida Penn State Kentucky Maryland West Virginia North Carolina State SEC Championships Florida Alabama Georgia	177.2 182.5 188.6 185.9 181.5 181.4 189.2 181.7 181.7 181.7 181.7 184.2 186.9 185.3 183.0 191.5 191.0 190.4
DATE 1/14 1/19 1/27 2/3 2/11 2/17 2/23 2/28 3/3 3/12	LSU SCORE 186.20 187.50 183.75 188.90 186.05 191.25 188.65 190.10 189.45 189.85	TS WZ W W W W W W W W W W W W W	OPPONENT Centenary Auburn Arizona Penn State Missouri Brigham Young Georgia Houston Baptist Maryland Indiana (Penn.) Kentucky Florida Penn State Kentucky Maryland West Virginia North Carolina State SEC Championships Florida Alabama	177.2 182.5 188.6 185.9 181.5 181.4 189.2 183.7 181.7 188.9 188.0 173.7 184.9 185.3 183.0 185.3 183.0
DATE 1/14 1/19 1/27 2/3 2/11 2/17 2/23 2/28 3/3 3/12	LSU SCORE 186.20 187.50 183.75 188.90 186.05 191.25 188.65 190.10 189.45 189.85	TS W W W W W W W W W W W W W W	OPPONENT Centenary Auburn Arizona Penn State Missouri Brigham Young Georgia Houston Baptist Maryland Indiana (Penn.) Kentucky Florida Penn State Kentucky Maryland West Virginia North Carolina State SEC Championships Florida Alabama Georgia	177.2 182.5 188.6 185.9 181.5 181.4 189.2 181.7 181.7 181.7 184.2 183.7 184.2 186.9 185.3 183.0 191.5 191.0 190.4 185.0
DATE 1/14 1/19 1/27 2/3 2/11 2/17 2/23 2/28 3/3 3/12	LSU SCORE 186.20 187.50 183.75 188.90 186.05 191.25 188.65 190.10 189.45 189.85	WZ W W U W	OPPONENT Centenary Auburn Arizona Penn State Missouri Brigham Young Georgia Houston Baptist Maryland Indiana (Penn.) Kentucky Florida Penn State Kentucky Maryland West Virginia North Carolina State SEC Championships Florida Alabama Georgia Auburn	177.2 182.5 188.6 185.9 181.5 181.4 189.2 181.7 181.7 181.7 181.7 184.2 186.9 185.3 183.0 191.5 191.0 190.4
DATE 1/14 1/19 1/27 2/3 2/11 2/17 2/23 3/3 3/12 3/18	LSU SCORE 186.20 187.50 183.75 188.90 186.05 191.25 188.65 190.10 189.45 189.85 187.90	WZ WZ W U W U W	OPPONENT Centenary Auburn Arizona Penn State Missouri Brigham Young Georgia Houston Baptist Maryland Indiana (Penn.) Kentucky Florida Penn State Kentucky Maryland West Virginia North Carolina State SEC Championships Florida Alabama Georgia Auburn Kentucky	177.2 182.5 188.6 185.9 181.5 181.4 189.2 183.7 181.7 188.9 183.7 184.2 186.9 185.3 183.0 191.5 191.0 190.4 185.4
DATE 1/14 1/19 1/27 2/3 2/11 2/17 2/23 3/12 3/18 3/18 3/22	LSU SCORE 186.20 187.50 183.75 188.90 186.05 191.25 188.65 190.10 189.45 189.85 187.90	WZ WZ W Y Y W W W W W Y Y W W W W W	OPPONENT Centenary Auburn Arizona Penn State Missouri Brigham Young Georgia Houston Baptist Maryland Indiana (Penn.) Kentucky Florida Penn State Kentucky Maryland West Virginia North Carolina State SEC Championships Florida Alabama Georgia Auburn Kentucky Houston Baptist NCAA Central Regionals	177.2 182.5 188.6 185.9 181.4 189.2 181.7 183.7 184.7 184.9 188.0 173.7 184.2 186.9 185.3 183.0 191.5 191.0 190.4 185.0 182.6 185.3
DATE 1/14 1/19 1/27 2/3 2/11 2/17 2/23 3/12 3/18 3/18 3/22	LSU SCORE 186.20 187.50 183.75 188.90 186.05 191.25 188.65 190.10 189.45 189.85 187.90	WZ WZ W U W	OPPONENT Centenary Auburn Arizona Penn State Missouri Brigham Young Georgia Houston Baptist Maryland Indiana (Penn.) Kentucky Florida Penn State Kentucky Maryland West Virginia North Carolina State SEC Championships Florida Alabama Georgia Auburn Kentucky Houston Baptist NCAA Central Regionals Alabama	177.2 182.5 188.6 185.9 181.5 181.4 189.2 181.2 181.7 181.7 184.2 186.9 185.3 183.0 191.5 191.0 190.4 185.0 182.6 185.3 182.6
DATE 1/14 1/19 1/27 2/3 2/11 2/17 2/23 3/12 3/18 3/18 3/22	LSU SCORE 186.20 187.50 183.75 188.90 186.05 191.25 188.65 190.10 189.45 189.85 187.90	WZ WZ W U W	OPPONENT Centenary Auburn Arizona Penn State Missouri Brigham Young Georgia Houston Baptist Maryland Indiana (Penn.) Kentucky Florida Penn State Kentucky Maryland West Virginia North Carolina State SEC Championships Florida Alabama Georgia Auburn Kentucky Houston Baptist NCAA Central Regionals Alabama Michigan State	177.2 182.5 188.6 185.9 181.5 181.4 189.2 181.7 181.7 188.9 183.7 184.2 186.9 185.3 183.0 191.5 191.0 190.0 185.4 185.3 183.0
DATE 1/14 1/19 1/27 2/3 2/11 2/17 2/23 3/12 3/18 3/18 3/22	LSU SCORE 186.20 187.50 183.75 188.90 186.05 191.25 188.65 190.10 189.45 189.85 187.90	WZ WZ W	OPPONENT Centenary Auburn Arizona Penn State Missouri Brigham Young Georgia Houston Baptist Maryland Indiana (Penn.) Kentucky Florida Penn State Kentucky Maryland West Virginia North Carolina State SEC Championships Florida Alabama Georgia Auburn Kentucky Houston Baptist NCAA Central Regionals Alabama Michigan State Minnesota	177.2 182.5 188.6 185.9 181.5 181.4 189.2 183.7 181.7 188.9 183.0 173.7 184.2 186.9 185.3 183.0 191.5 191.0 189.4 185.3 191.5 191.0 182.6 185.3
DATE 1/14 1/19 1/27 2/3 2/11 2/17 2/23 3/12 3/18 3/18 3/22	LSU SCORE 186.20 187.50 183.75 188.90 186.05 191.25 188.65 190.10 189.45 189.85 187.90	WZ WZ W	OPPONENT Centenary Auburn Arizona Penn State Missouri Brigham Young Georgia Houston Baptist Maryland Indiana (Penn.) Kentucky Florida Penn State Kentucky Maryland West Virginia North Carolina State SEC Championships Florida Alabama Georgia Auburn Kentucky Houston Baptist NCAA Central Regionals Alabama Michigan State Minnesota Auburn	177.2 182.5 188.6 185.9 181.5 181.4 189.2 181.7 183.7 183.7 184.9 183.7 184.9 185.3 183.0 191.5 191.0 190.4 185.0 185.3 192.7 186.7 186.7 186.7 186.7
DATE 1/14 1/19 1/27 2/3 2/11 2/17 2/23 3/12 3/18 3/18 3/22	LSU SCORE 186.20 187.50 183.75 188.90 186.05 191.25 188.65 190.10 189.45 189.85 187.90	WZ WZ W	OPPONENT Centenary Auburn Arizona Penn State Missouri Brigham Young Georgia Houston Baptist Maryland Indiana (Penn.) Kentucky Florida Penn State Kentucky Maryland West Virginia North Carolina State SEC Championships Florida Alabama Georgia Auburn Kentucky Houston Baptist NCAA Central Regionals Alabama Michigan State Minnesota	177.2 182.5 188.6 185.9 181.5 181.4 189.2 183.7 181.7 188.9 183.0 173.7 184.2 186.9 185.3 183.0 191.5 191.0 189.4 185.3 191.5 191.0 182.6 185.3

198	8 RESU	LTS	15-5-1 OVERALL, 13-4 POSTSEASON	
DATE	LSU SCORE	W/L	OPPONENT	OPP. SCORE
1/16	182.65	W	Centenary	174.75
1/24	184.65	W	Auburn	182.30
1/28	187.10	Т	Alabama	187.10
	400 50	W	Houston Baptist	181.55
2/4 2/13	183.50 184.20	L W	Georgia Iowa State	184.00 177.55
2/13	184.45	W	Minnesota	179.55
2/24	189.95	Ŵ	Florida	185.90
2/27	190.90	W	Georgia	189.45
		W	Maryland	185.85
		W	North Carolina State	178.65
3/4	189.85	W	Kentucky	184.45
0.400	407.45	W	Penn State	182.45
3/12	187.45	L W	Florida Rhode Island	189.00 177.60
3/26	187.40	4th	SEC Championships	177.00
5/20	107.10	L	Alabama	
		L	Georgia	
		L	Florida	
		W	Auburn	
		W	Kentucky	
3/30	188.85	W	Houston Baptist	186.60
4/9	190.05	2nd L	NCAA Central Regionals Alabama	191.75
		W	Michigan State	187.15
		Ŵ	Auburn	186.10
		W	Illinois	181.70
		W	Missouri	181.70
		W	Minnesota	181.60
4/22	187.90	4th	NCAA Championships	
		L	Alabama Utah	190.05 189.50
		L	UCLA	189.50
		W	Georgia	186.80
		W	Florida	186.65
		W	Oregon State	186.65
		W	Arizona State	185.10
		W W	Arizona	184.00
		W	Nebraska Penn State	183.55 179.70
		W	Michigan State	178.80
198	7 RESU	LTS	13-4 OVERALL, 10-7 POSTSEASON	
DATE	LSU SCORE	 W/L	OPPONENT	OPP. SCORE
1/16	179.35	L	Alabama	180.15
		W	Auburn	174.65
1/22	183.90	W	Auburn	175.35
1/30	183.65	W	Houston Baptist	175.60
2/6	10715	W	Centenary	142.25 186.35
2/0	187.15 181.20	VV	Georgia	
2/27		\٨/	Ponn Stato	
		W	Penn State Alabama	179.75
3/7	186.50	W W W	Alabama	179.75 184.75
3/7 3/11		W		179.75
0/ /	186.50 185.60	W W	Alabama Kentucky	179.75 184.75 182.80 175.60 174.25
3/11 3/16	186.50 185.60 186.05 188.55	W W W W	Alabama Kentucky West Virginia Rhode Island Florida	179.75 184.75 182.80 175.60
3/11	186.50 185.60 186.05 188.55	W W W W 4th	Alabama Kentucky West Virginia Rhode Island Florida SEC Championships	179.75 184.75 182.80 175.60 174.25 186.10
3/11 3/16	186.50 185.60 186.05 188.55	W W W W 4th L	Alabama Kentucky West Virginia Rhode Island Florida SEC Championships Georgia	179.75 184.75 182.80 175.60 174.25 186.10 189.40
3/11 3/16	186.50 185.60 186.05 188.55	W W W W 4th L	Alabama Kentucky West Virginia Rhode Island Florida SEC Championships Georgia Florida	179.75 184.75 182.80 175.60 174.25 186.10 189.40 185.65
3/11 3/16	186.50 185.60 186.05 188.55	W W W W 4th L	Alabama Kentucky West Virginia Rhode Island Florida SEC Championships Georgia	179.75 184.75 182.80 175.60 174.25 186.10 189.40
3/11 3/16	186.50 185.60 186.05 188.55	W W W W 4th L L	Alabama Kentucky West Virginia Rhode Island Florida SEC Championships Georgia Florida Alabama	179.75 184.75 182.80 175.60 174.25 186.10 189.40 185.65 185.30
3/11 3/16	186.50 185.60 186.05 188.55	W W W 4th L L W W 2nd	Alabama Kentucky West Virginia Rhode Island Florida SEC Championships Georgia Florida Alabama Auburn Kentucky NCAA Central Regionals	179.75 184.75 182.80 175.60 174.25 186.10 189.40 185.65 185.30 181.40 180.95
3/11 3/16 3/27	186.50 185.60 186.05 188.55 184.45	W W W 4th L L W W 2nd L	Alabama Kentucky West Virginia Rhode Island Florida SEC Championships Georgia Florida Alabama Auburn Kentucky NCAA Central Regionals Alabama	179.75 184.75 182.80 175.60 174.25 186.10 189.40 185.65 185.30 181.40 180.95
3/11 3/16 3/27	186.50 185.60 186.05 188.55 184.45	W W W 4th L L W W 2nd L W	Alabama Kentucky West Virginia Rhode Island Florida SEC Championships Georgia Florida Alabama Auburn Kentucky NCAA Central Regionals Alabama Michigan State	179.75 184.75 182.80 175.60 174.25 186.10 189.40 185.65 185.30 181.40 180.95 189.05 183.60
3/11 3/16 3/27	186.50 185.60 186.05 188.55 184.45	W W W 4th L L W W 2nd L W W W	Alabama Kentucky West Virginia Rhode Island Florida SEC Championships Georgia Florida Alabama Auburn Kentucky NCAA Central Regionals Alabama Michigan State Illinois-Champion	179.75 184.75 182.80 175.60 174.25 186.10 189.40 185.65 185.30 181.40 180.95 189.05 189.05 183.60 183.30
3/11 3/16 3/27	186.50 185.60 186.05 188.55 184.45	W W W 4th L L W 2nd L W W W W	Alabama Kentucky West Virginia Rhode Island Florida SEC Championships Georgia Florida Alabama Auburn Kentucky NCAA Central Regionals Alabama Michigan State Illinois-Champion Minnesota	179.75 184.75 182.80 175.60 174.25 186.10 189.40 185.65 185.30 181.40 180.95 189.05 189.05 183.30 183.30 180.20
3/11 3/16 3/27	186.50 185.60 186.05 188.55 184.45	W W W 4th L L W W 2nd L W W W	Alabama Kentucky West Virginia Rhode Island Florida SEC Championships Georgia Florida Alabama Auburn Kentucky NCAA Central Regionals Alabama Michigan State Illinois-Champion	179.75 184.75 182.80 175.60 174.25 186.10 189.40 185.65 185.30 181.40 180.95 189.05 189.05 183.60 183.30
3/11 3/16 3/27	186.50 185.60 186.05 188.55 184.45	W W W 4th L L W 2nd L W W W W W	Alabama Kentucky West Virginia Rhode Island Florida SEC Championships Georgia Florida Alabama Auburn Kentucky NCAA Central Regionals Alabama Michigan State Illinois-Champion Minnesota Auburn	179.75 184.75 182.80 175.60 174.25 186.10 189.40 185.65 185.30 181.40 180.95 183.60 183.60 183.30 183.20 183.20 183.20 183.20 183.20 184.20 185.20 18
3/11 3/16 3/27 4/11	186.50 185.60 186.05 188.55 184.45 186.80	W W W 4th L L W 2nd L W W W W W W W Tth L	Alabama Kentucky West Virginia Rhode Island Florida SEC Championships Georgia Florida Alabama Auburn Kentucky NCAA Central Regionals Alabama Michigan State Illinois-Champion Minnesota Auburn Illinois State	179.75 184.75 182.80 175.60 174.25 186.10 189.40 185.65 185.30 181.40 180.95 183.60 183.60 183.30 183.20 183.20 183.20 183.20 183.20 184.20 185.20 18
3/11 3/16 3/27 4/11	186.50 185.60 186.05 188.55 184.45 186.80	W W W W 4th L L U W W W W W W W W W W U L L	Alabama Kentucky West Virginia Rhode Island Florida SEC Championships Georgia Florida Alabama Auburn Kentucky NCAA Central Regionals Alabama Michigan State Illinois-Champion Minnesota Auburn Illinois State NCAA Championships Georgia Utah	179.75 184.75 182.80 175.60 174.25 186.10 189.40 185.65 185.30 181.40 180.95 183.60 183.60 183.60 183.60 188.20 178.60 179.60 179.75 17
3/11 3/16 3/27 4/11	186.50 185.60 186.05 188.55 184.45 186.80	W W W 4th L L W W W W W W W W W W L L L	Alabama Kentucky West Virginia Rhode Island Florida SEC Championships Georgia Florida Alabama Auburn Kentucky NCAA Central Regionals Alabama Michigan State Illinois-Champion Minnesota Auburn Illinois State NCAA Championships Georgia Utah UCLA	179.75 184.75 182.80 175.60 174.25 186.10 189.40 185.65 185.30 181.40 180.95 183.60 183.30 183.00 183.00 183.00 188.00 178.00 187.90 187.90 187.55 187.00
3/11 3/16 3/27 4/11	186.50 185.60 186.05 188.55 184.45 186.80	W W W 4th L L W W W W W W W W W W U L L L	Alabama Kentucky West Virginia Rhode Island Florida SEC Championships Georgia Florida Alabama Auburn Kentucky NCAA Central Regionals Alabama Michigan State Illinois-Champion Minnesota Auburn Illinois State NCAA Championships Georgia Utah UCLA Alabama	179.75 184.75 182.80 175.60 189.40 185.65 185.30 181.40 180.95 183.60 183.30 180.20 183.30 180.20 178.00 178.00 187.90 187.90 187.90 187.55 187.00 186.60
3/11 3/16 3/27 4/11	186.50 185.60 186.05 188.55 184.45 186.80	W W W U L L L W W W W W W W W U L L L L	Alabama Kentucky West Virginia Rhode Island Florida SEC Championships Georgia Florida Alabama Auburn Kentucky NCAA Central Regionals Alabama Michigan State Illinois-Champion Minnesota Auburn Illinois State NCAA Championships Georgia Utah UCLA Alabama Alabama Arizona State	179.75 184.75 182.80 175.60 174.25 186.10 189.40 185.65 185.30 181.40 188.05 183.60 183.30 180.20 178.60 178.60 178.60 178.60 178.60 187.55 187.00 187.55 187.00 186.40
3/11 3/16 3/27 4/11	186.50 185.60 186.05 188.55 184.45 186.80	W W W 4th L L W W W W W W W W W W U L L L	Alabama Kentucky West Virginia Rhode Island Florida SEC Championships Georgia Florida Alabama Auburn Kentucky NCAA Central Regionals Alabama Michigan State Illinois-Champion Minnesota Auburn Illinois State NCAA Championships Georgia Utah UCLA Alabama	179.75 184.75 182.80 175.60 189.40 185.65 185.30 181.40 180.95 183.60 183.30 180.20 183.30 180.20 178.00 178.00 187.90 187.90 187.90 187.55 187.00 186.60
3/11 3/16 3/27 4/11	186.50 185.60 186.05 188.55 184.45 186.80	W W W 4th L L W W W W W W W W W W U L L L L L	Alabama Kentucky West Virginia Rhode Island Florida SEC Championships Georgia Florida Alabama Auburn Kentucky NCAA Central Regionals Alabama Michigan State Illinois-Champion Minnesota Auburn Illinois State NCAA Championships Georgia Utah UCLA Alabama Arizona State Florida	179.75 184.75 182.80 175.60 174.25 186.10 189.40 185.65 185.30 181.40 188.05 183.30 184.00 183.30 180.20 178.60 178.60 178.60 178.70 187.55 187.00 186.60 184.00 184.00 183.80

		W	Nebraska	179.50
		W	Arizona	179.50
		W	Oregon State	174.50
			5	
<u>198</u>	6 RESU	LTS	7-9 OVERALL, 6-8 POSTSEASON	
DATE	LSU SCORE	W/L	OPPONENT	OPP. SCORE
1/10	180.70	W	Missouri	176.50
1/17 1/30	180.65 182.45	W	Houston Baptist	153.60 153.25
2/3	182.45	L	Centenary Utah	153.25
2/9	184.60	L	Georgia	187.65
2/22	176.60	4th	SEC Championships	
		L	Georgia	185.15
		L	Florida	184.10
		L	Alabama	183.75
		W	Kentucky	175.95
2/28	180.65	L	Auburn Alabama	171.40 182.65
3/7	186.15	W	Kentucky	176.65
3/15	181.25	L	Alabama	184.60
		L	Florida	184.10
3/22	184.05	L	Alabama	188.55
		W	North Carolina State	179.55
4/5	185.25	1st	NCAA Central Regionals	
		W	Alabama Miahigan State	185.05
		W	Michigan State Indiana State	183.45 177.95
		W	Missouri	177.65
		W	Southern Illinois	175.55
4/18	180.55	9th	NCAA Championships	
		L	Utah	186.95
		L	Arizona State	186.70
		L	Alabama	186.35
		L	Georgia Cal State Fullerton	185.45 185.00
		L	Penn State	185.00
		I	UCLA	181.70
		L	Florida	181.30
			Ohle Chete	177.00
		W	Ohio State	177.80
100	E DECII			177.80
-	5 RESU	LTS	12-13 OVERALL, 4-1 POSTSEASON	
198 DATE 12/27	LSU SCORE			0PP. SCORE 177.30
DATE	LSU SCORE		12-13 OVERALL, 4-1 POSTSEASON OPPONENT	OPP. SCORE
DATE	LSU SCORE	LTS	12-13 OVERALL, 4-1 POSTSEASON OPPONENT New Mexico	<i>OPP. SCORE</i> 177.30
DATE	LSU SCORE	LTS W/L L W W W	12-13 OVERALL, 4-1 POSTSEASON OPPONENT New Mexico Oregon State Oklahoma UCLA	<i>OPP. SCORE</i> 177.30 176.70 175.50 174.10
DATE	LSU SCORE	LTS W/L L W W W W	12-13 OVERALL 4-1 POSTSEASON OPPONENT New Mexico Oregon State Oklahoma UCLA Maryland	<i>OPP SCORE</i> 177.30 176.70 175.50 174.10 172.05
DATE	LSU SCORE	LTS W/L L W W W W W	12-13 OVERNLL 4-1 POSTSEASON OPPONENT New Mexico Oregon State Oklahoma UCLA UCLA Brigham Young	<i>OPP. SCORE</i> 177.30 176.70 175.50 174.10 172.05 168.85
DATE	LSU SCORE	LTS W/L L W W W W W W W	12-13 OVERALL 4-1 POSTSEASON OPPONENT New Mexico Oregon State Oklahoma UCLA Maryland Brigham Young Montana	<i>OPP. SCORE</i> 177.30 176.70 175.50 174.10 172.05 168.85 165.10
DATE 12/27	<i>LSU SCORE</i> 176.00	LTS WZ L W W W W W W W W W	12-13 OVERALL, 4-1 POSTSEASON OPPONENT New Mexico Oregon State OKlahoma UCLA Maryland Brigham Young Montana UC Santa Barbara	<i>OPP. SCORE</i> 177.30 176.70 175.50 174.10 172.05 168.85 165.10 159.25
DATE	LSU SCORE	LTS W/L L W W W W W W W	12-13 OVERALL 4-1 POSTSEASON OPPONENT New Mexico Oregon State Oklahoma UCLA Maryland Brigham Young Montana	<i>OPP. SCORE</i> 177.30 176.70 175.50 174.10 172.05 168.85 165.10
DATE 12/27 1/18	<i>LSU SCORE</i> 176.00 178.30	LTS W/L L W W W W W W W W W L	12-13 OVERALL, 4-1 POSTSEASON OPPONENT New Mexico Oregon State Oklahoma UCLA Maryland Brigham Young Montana UC Santa Barbara Alabama	<i>OPP. SCORE</i> 177.30 175.50 174.10 172.05 168.85 165.10 159.25 183.30
DATE 12/27 1/18	<i>LSU SCORE</i> 176.00 178.30	LTS W/L L W W W W W W W L L	12-13 OVERALL 4-1 POSTSEASON OPPONENT New Mexico Oregon State Oklahoma UCLA Maryland Brigham Young Montana UC Santa Barbara Alabama Penn State	<i>OPP SCORE</i> 177.30 176.70 175.50 174.10 172.05 168.85 165.10 159.25 183.30 181.90
DATE 12/27 1/18	<i>LSU SCORE</i> 176.00 178.30	LTS W/L L W W W W W W W W U L L L W	12-13 OVERALL, 4-1 POSTSEASON OPPOWENT New Mexico Oregon State Oklahoma UCLA Maryland Brigham Young Montana UC Santa Barbara Alabama Penn State Arizona Missouri Kentucky	0PP.SCORE 177.30 176.70 175.50 174.10 172.05 166.10 159.25 183.30 181.90 180.65 180.40 177.05
DATE 12/27 1/18 1/25	<i>LSU SCORE</i> 176.00 178.30 177.40	LTS W/L L W W W W W W W W W W W W W	12-13 OVERALL 4-1 POSTSEASON OPPONENT New Mexico Oregon State Oklahoma UCLA Maryland Brigham Young Montana UC Santa Barbara Alabama Penn State Arizona Missouri Kentucky New Hampshire	0PP SCORE 177.30 176.70 175.50 174.10 172.05 168.85 165.10 159.25 183.30 181.90 180.65 180.40 177.05 176.25
DATE 12/27 1/18 1/25 2/7	LSU SCORE 176.00 178.30 177.40 180.55	LTS W/L L W W W W W W W W W U L L W W L L L W W L L L L L L L L L L L L L	12-13 OVERNLL 4-1 POSTSEASON OPPONENT New Mexico Oregon State Oklahoma UCLA Maryland Brigham Young Montana UC Santa Barbara Alabama Penn State Arizona Missouri Kentucky New Hampshire Arizona State	009.5000 177.30 176.70 175.50 168.85 165.10 159.25 183.30 181.90 180.65 180.40 177.05 180.80
DATE 12/27 1/18 1/25 2/7 2/8	LSU SCORE 176.00 178.30 177.40 180.55 174.80	LTS W/Z L W W W W W W W W W U L L W W L L	12-13 OVERNLL 4-1 POSTSEASON OPPONENT New Mexico Oregon State Oklahoma UCLA Maryland Brigham Young Montana UC Santa Barbara Alabama Penn State Arizona Missouri Kentucky New Hampshire Arizona State Florida	0PP SCORE 177.30 176.70 175.50 174.10 172.05 168.85 165.10 159.25 183.30 181.90 180.65 180.40 177.05 176.25
DATE 12/27 1/18 1/25 2/7	LSU SCORE 176.00 178.30 177.40 180.55	LTS W/L L W W W W W W W W W U L L W W L L L W W L L L L L L L L L L L L L	12-13 OVERNLL 4-1 POSTSEASON OPPONENT New Mexico Oregon State Oklahoma UCLA Maryland Brigham Young Montana UC Santa Barbara Alabama Penn State Arizona Missouri Kentucky New Hampshire Arizona State	009.5000 177.30 176.70 175.50 168.85 165.10 159.25 183.30 181.90 180.65 180.40 177.05 180.80
DATE 12/27 1/18 1/25 2/7 2/8	LSU SCORE 176.00 178.30 177.40 180.55 174.80	LTS w// L W W W W W W W W W U L L W W L L L 4th	12-13 OVERALL, 4-1 POSTSEASON OPPONENT New Mexico Oregon State Oklahoma UCLA Maryland Brigham Young Montana UC Santa Barbara Alabama Penn State Arizona Missouri Kentucky New Hampshire Arizona State Florida SEC Championships	0PP.SCORE 177.30 176.70 175.50 174.10 172.05 165.10 159.25 183.30 189.65 183.40 180.40 177.05 176.25 180.80 188.75
DATE 12/27 1/18 1/25 2/7 2/8	LSU SCORE 176.00 178.30 177.40 180.55 174.80	LTS W/L L W W W W W W W W W U L L W W L L L L L L L L	12-13 OVERNL, 4-1 POSTSEASON OPPONENT New Mexico Oregon State Oklahoma UCLA Maryland Brigham Young Montana UC Santa Barbara Alabama Penn State Arizona Missouri Kentucky New Hampshire Arizona State Florida SEC Championships Florida Alabama Georgia	009.50002 177.30 176.70 175.50 168.85 165.10 159.25 183.30 181.90 180.65 180.40 177.05 180.80 188.75 185.65 183.65 183.65 181.80
DATE 12/27 1/18 1/25 2/7 2/8	LSU SCORE 176.00 178.30 177.40 180.55 174.80	LTS WX L W W W W W W W W W U L L U L 4th L W W	12-13 OVERALL 4-1 POSTSEASON OPPONENT New Mexico Oregon State Oklahoma UCLA Maryland Brigham Young Montana UC Santa Barbara Alabama Penn State Arizona Missouri Kentucky New Hampshire Arizona State Florida SEC Championships Florida Alabama Georgia Kentucky	0PP.SCORE 177.30 176.70 175.50 174.10 172.05 166.10 159.25 183.30 180.65 180.40 177.05 176.25 180.80 188.75 185.65 183.55 183
DATE 12/27 1/18 1/25 2/7 2/8 2/22	LSU SCORE 176.00 178.30 177.40 180.55 174.80 180.50	LTS WZ L W W W W W W W W L L L W W L L L W W W W W W W W W W W W W	12-13 OVERALL 4-1 POSTSEASON OPPONENT New Mexico Oregon State Oklahoma UCLA Maryland Brigham Young Montana UC Santa Barbara Alabama Penn State Arizona Missouri Kentucky New Hampshire Arizona State Florida SEC Championships Florida Alabama Georgia Kentucky Aubum	0PP.SCORE 177.30 176.70 175.50 174.10 172.05 166.10 159.25 183.30 181.90 180.65 180.40 177.05 176.25 180.80 188.75 185.65 183
DATE 12/27 1/18 1/25 2/7 2/8 2/22 3/1	LSU SCORE 176.00 178.30 177.40 180.55 174.80 180.50 184.60	LTS WX L L W W W W W W W U L L W W U L L L W W W W W W W W W W W W W	12-13 OVERALL 4-1 POSTSEASON OPPONENT New Mexico Oregon State Oklahoma UCLA Maryland Brigham Young Montana UC Santa Barbara Alabama Penn State Arizona Missouri Kentucky New Hampshire Arizona State Florida SEC Championships Florida Alabama Georgia Kentucky Auburn Jacksonville State	0PP SCORE 177.30 176.70 176.50 174.10 172.05 168.85 165.10 159.25 183.30 181.90 180.65 180.40 177.05 176.25 180.80 188.75 185.65 183.65 183.65 181.80 173.45 155.90 178.60
DATE 12/27 1/18 1/25 2/7 2/8 2/22	LSU SCORE 176.00 178.30 177.40 180.55 174.80 180.50	LTS WZ L W W W W W W W W L L L W W L L L W W W W W W W W W W W W W	12-13 OVERALL 4-1 POSTSEASON OPPONENT New Mexico Oregon State Oklahoma UCLA Maryland Brigham Young Montana UC Santa Barbara Alabama Penn State Arizona Missouri Kentucky New Hampshire Arizona State Florida SEC Championships Florida Alabama Georgia Kentucky Aubum	0PP.SCORE 177.30 176.70 175.50 174.10 172.05 166.10 159.25 183.30 181.90 180.65 180.40 177.05 176.25 180.80 188.75 185.65 183
DATE 12/27 1/18 1/25 2/7 2/8 2/22 3/1 3/2	LSU SCORE 176.00 178.30 177.40 180.55 174.80 180.50 184.60 182.25	LTS W/L L W W W W W W W W L L L W W W L L L W W W L L L W W W W W W W W W W W W W	12-13 OVERALL 4-1 POSTSEASON OPPONENT New Mexico Oregon State Oklahoma UCLA Maryland Brigham Young Montana UC Santa Barbara Alabama Penn State Arizona Missouri Kentucky New Hampshire Arizona State Florida SEC Championships Florida SEC Championships Florida Alabama Georgia Kentucky Auburn Jacksonville State New Mexico	009.5000 177.30 176.70 175.50 174.10 172.05 168.85 165.10 159.25 183.30 181.90 180.65 180.40 177.05 176.25 180.80 188.75 185.65 183.65 181.80 173.45 158.90 173.45 173.45 173.45 175.55 185.65 185.60 173.45 175.40 175.40 175.55 175.
DATE 12/27 1/18 1/25 2/7 2/8 2/22 3/1 3/2 3/6	LSU SCORE 176.00 178.30 177.40 180.55 174.80 180.50 184.60 182.25 187.65	LTS WX L L W W W W W W U L L W W W L L Ath L W W U L L W W L L L W W W L L L M W W W W W W W W W W W W W	12-13 OVERALL 4-1 POSTSEASON OPPONENT New Mexico Oregon State Oklahoma UCLA Maryland Brigham Young Montana UC Santa Barbara Alabama Penn State Arizona Missouri Kentucky New Hampshire Arizona State Florida SEC Championships Florida Alabama Georgia Kentucky Auburn Jacksonville State New Mexico Penn State Florida NEAD Central Regionals	0/P. SCORE 177.30 176.70 176.50 174.10 172.05 168.85 165.10 159.25 183.30 181.90 180.65 180.40 177.05 176.25 180.40 177.05 176.25 180.40 178.55 183.65 181.80 173.45 185.90 178.60 185.55 185.70 189.00
DATE 12/27 1/18 1/25 2/7 2/8 2/22 3/1 3/2 3/6 3/16	LSU SCORE 176.00 176.00 177.40 180.55 174.80 180.50 184.60 182.25 187.65 183.85	LTS W/L L W/W W/W W/W W/W L L W/W W/W	12-13 OVERALL 4-1 POSTSEASON OPPONENT New Mexico Oregon State Oklahoma UCLA Maryland Brigham Young Montana UC Santa Barbara Alabama Penn State Arizona Missouri Kentucky New Hampshire Arizona State Florida SEC Championships Florida SEC Championships Florida SEC Championships Florida Alabama Georgia Kentucky Auburn Jacksonville State New Mexico Penn State Florida NCAA Central Regionals Alabama	009.50002 177.30 176.70 176.50 174.10 172.05 168.85 165.10 159.25 183.30 181.90 180.65 180.40 177.05 176.25 180.80 177.05 176.25 180.80 177.05 176.25 180.80 177.05 176.25 180.80 177.345 185.65 181.80 173.45 155.90 175.45 185.57 185.57 185.57 185.67 189.00 189.00 186.35
DATE 12/27 1/18 1/25 2/7 2/8 2/22 3/1 3/2 3/6 3/16	LSU SCORE 176.00 176.00 177.40 180.55 174.80 180.50 184.60 182.25 187.65 183.85	LTS W/L L W W W W W W W L L L W W W L L W W W L L W W W L L L W W W W W W W W W W W W W	12-13 OVERUL, 4-1 POSTSEASON OPPONENT New Mexico Oregon State OKlahoma UCLA Maryland Brigham Young Montana UC Santa Barbara Alabama Penn State Arizona Missouri Kentucky New Hampshire Arizona State Florida SEC Championships Florida SEC Championships Florida SEC Championships Florida Alabama Georgia Kentucky Auburn Jacksonville State New Mexico Penn State Florida NCAA Central Regionals Alabama Michigan State	009.50002 177.30 176.70 176.70 172.05 168.85 165.10 159.25 180.40 159.25 180.40 177.05 176.25 180.80 188.75 185.65 181.80 173.45 185.65 181.80 173.45 185.55 185.70 185.70 189.00 186.35 178.35
DATE 12/27 1/18 1/25 2/7 2/8 2/22 3/1 3/2 3/6 3/16	LSU SCORE 176.00 176.00 177.40 180.55 174.80 180.50 184.60 182.25 187.65 183.85	LTS WZ L WW WW WW WW WW L L L WW WC L L WW WC L L WW WC L L WW WC L L W WW WC WC WC WC WC WC WC WC	12-13 OVERALL 4-1 POSTSEASON OPPONENT New Mexico Oregon State Oklahoma UCLA Maryland Brigham Young Montana UC Santa Barbara Alabama Penn State Arizona Missouri Kentucky New Hampshire Arizona State Florida SEC Championships Florida SEC Championships Florida SEC Championships Florida SEC Championships Florida Alabama Georgia Kentucky Auburn Jacksonville State New Mexico Penn State Florida NCAA Central Regionals Alabama Michigan State Illinois	0PP.SCORE 177.30 176.70 175.50 174.10 172.05 166.11 159.25 183.30 181.90 180.65 186.40 177.05 176.25 180.40 177.05 176.25 180.80 178.65 183.65 183.65 183.65 183.65 183.65 183.65 185.70 189.00 186.55 185.70 189.00 186.55 177.80
DATE 12/27 1/18 1/25 2/7 2/8 2/22 3/1 3/2 3/6 3/16	LSU SCORE 176.00 176.00 177.40 180.55 174.80 180.50 184.60 182.25 187.65 183.85	LTS W/L L W W W W W W W L L L W W W L L W W W L L W W W L L L W W W W W W W W W W W W W	12-13 OVERUL, 4-1 POSTSEASON OPPONENT New Mexico Oregon State OKlahoma UCLA Maryland Brigham Young Montana UC Santa Barbara Alabama Penn State Arizona Missouri Kentucky New Hampshire Arizona State Florida SEC Championships Florida SEC Championships Florida SEC Championships Florida Alabama Georgia Kentucky Auburn Jacksonville State New Mexico Penn State Florida NCAA Central Regionals Alabama Michigan State	0PP SCORE 177.30 176.70 175.50 174.10 172.05 166.85 165.10 159.25 183.30 181.90 180.65 180.40 177.05 176.25 180.80 188.75 185.65 183.65 181.60 173.45 158.90 178.60 185.55 185.70 186.35 185.70 186.35 177.80 177.25
DATE 12/27 1/18 1/25 2/7 2/8 2/22 3/1 3/2 3/6 3/16	LSU SCORE 176.00 176.00 177.40 180.55 174.80 180.50 184.60 182.25 187.65 183.85	LTS WX L L W W W W W W W L L L W W W L L L W W W L L L W W W L L L W W W W W W W W W W W W W	12-13 OVERALL 4-1 POSTSEASON OPPONENT New Mexico Oregon State Oklahoma UCLA Maryland Brigham Young Montana UC Santa Barbara Alabama Penn State Arizona Missouri Kentucky New Hampshire Arizona State Florida SEC Championships Florida Alabama Georgia Kentucky Auburn Jacksonville State New Mexico Penn State Florida Alabama Georgia Kentucky Auburn Jacksonville State New Mexico Penn State Florida NCAA Central Regionals Alabama Michigan State Illinois State	0PP.SCORE 177.30 176.70 175.50 174.10 172.05 166.11 159.25 183.30 181.90 180.65 186.40 177.05 176.25 180.80 177.05 176.25 185.65 183.65 183.65 183.60 173.45 158.90 173.45 158.90 178.60 185.70 189.00 186.55 185.70 189.00 186.55 177.80

2003 LSU GYMNASTICS

a particular

_	I RESU	-	8-10 OVERALL	
DATE	LSU SCORE	W/L	OPPONENT	OPP. SCOR
1/6	175.80	W	New Mexico	172.3
1/20	176.90	L	Arizona State	186.9
		W	Oklahoma State	173.3
2/1	169.95	L	Centenary	173.5
		L	Illinois	171.5
2/3	172.80	L	Penn State	178.7
		L	Arizona	178.6
		L	Missouri	178.2
		W	Brigham Young	172.6
		W	Memphis State	169.3
2/8	175.00	W	Kentucky	166.3
2/22	178.25	W	Michigan	174.2
2/27	176.05	L	Penn State	177.8
3/4	173.20	4th	SEC Championships	
		L	Florida	184.1
		L	Georgia	177.0
		L	Alabama	175.9
		W	Kentucky	165.3
		W	Auburn	161.5
			Auburn	101.5
1983	B RESU	-	11-8 OVERALL, 6-7-1 POSTSEASON	
	<i>LSU SCORE</i> 177.20	W/L	OPPONENT	OPP. SCOR
		W	Georgia	174.0
	175.25	L	Alabama	180.2
		W	Minnesota	174.7
		W	Auburn	167.1
	183.75	W	Texas Woman's	160.3
	176.65	L	Florida	182.9
	176.55	L	Penn State	178.7
		L	Missouri	178.3
		W	Arizona	173.6
		W	Pittsburgh	172.6
		W	Kentucky	169.5
	176.70	3rd	SEC Championships	107.0
	170.70	L	Florida	181.9
		L	Alabama	181.7
		W	Georgia	175.1
		W	-	170.5
	17475		Kentucky	
	174.75	W	Centenary	169.6
	183.20	W	Penn State	178.7
	182.65	3rd	NCAA Regionals	
		L	Alabama	184.7
		L	Florida	184.6
		W	Georgia	179.2
		W	Oklahoma	178.8
		W	Oklahoma State	174.9
	177.80	6th	NCAA Championships	
		L	Utah	184.6
		L	Arizona State	183.3
		L	Cal State Fullerton	179.2
		L	Alabama	179.0
		L	Florida	177.8
		Т	UCLA	177.8
		Ŵ	Ohio State	176.6
		W	Oregon State	173.5
		W	Nebraska	165.5
1982	2 RESU		12-5 OVERALL, 1-2, POSTSEASON	
	LSU SCORE	W/L	OPPONENT	OPP. SCO
	141.35	W	Oral Roberts	131.9
	145.35	W	Alabama	140.7
	142.70	W	Missouri	138.8
	142.05	L	Penn State	143.2
		W	Missouri	139.6
		W	Pittsburgh	136.6
		W	Arizona	136.1
		W	Brigham Young	135.1
	141.70	W	Florida	138.8
	141.30	L	Penn State	143.7
	139.95	L	Louisville	143.7
	139.95	3rd		142.0
	144.10		SEC Championships	1 45 4
		L	Florida	145.6
		L	Alabama	144.5
		14/	Georgia	142.0
		W	ocorgia	142.0
		W	Kentucky	
			-	135.0 134.9

142.05	3rd	NCAA Regionals	
	L	Florida	145.45
	L	Alabama	142.80
	W	North Carolina	137.40
1981 RESU	LTS	18-5 OVERALL	
LSU SCORE	W/L	OPPONENT	OPP.SCORE
136.35	W	Denver	126.70
	W	UTEP	119.05
143.20	L	Penn State	144.30
	W	Missouri	140.15
	W	Pittsburgh	139.55
	W	Brigham Young	136.70
	W	Montana State	117.25
142.90	L	Florida	147.15
142.67	W	Utah State	138.61
141.10	1st W	SEC Championships	120.00
	W	Florida	139.90
	W	Georgia Alabama	135.05 134.15
	W	Auburn	125.45
	Ŵ	Kentucky	125.25
141.65	L	Oregon State	145.90
	L	UCLA	142.25
	W	Washington	137.60
	W	Brigham Young	137.35
	W	Nebraska	135.50
	W	Portland State	121.20
	W	Oregon	86.95
143.05	L	Penn State	144.70
143.30	W	Texas	131.40
144.15	2nd	AIAW Regionals	
135.45	11th	AIAW Regionals	
1980 RESU	LTS	24-8 OVERALL, 14-5 POSTSEASON	
LSU SCORE	W/L	OPPONENT	OPP. SCORE
127.75	W	SW Texas	116.55
		Texas	92.45
	W	ICX03	92.40
140.40	W	Georgia	132.00
142.30		Georgia Texas A&M	132.00 130.00
142.30 136.30	W W L	Georgia Texas A&M Penn State	132.00 130.00 144.10
142.30 136.30 141.35	W W L W	Georgia Texas A&M Penn State Louisville	132.00 130.00 144.10 139.80
142.30 136.30	W W L W L	Georgia Texas A&M Penn State Louisville Utah	132.00 130.00 144.10 139.80 144.55
142.30 136.30 141.35 133.95	W W L W L L	Georgia Texas A&M Penn State Louisville Utah Arizona State	132.00 130.00 144.10 139.80 144.55 139.75
142.30 136.30 141.35 133.95 140.50	W W L W L L W	Georgia Texas A&M Penn State Louisville Utah Arizona State Colorado	132.00 130.00 144.10 139.80 144.55 139.75 132.60
142.30 136.30 141.35 133.95 140.50 140.50	W W L U L W W	Georgia Texas A&M Penn State Louisville Utah Arizona State Colorado Colorado State	132.00 130.00 144.10 139.80 144.55 139.75 132.60 122.30
142.30 136.30 141.35 133.95 140.50 140.50 138.30	W W L U L W W W	Georgia Texas A&M Penn State Louisville Utah Arizona State Colorado Colorado State Northern Colorado	132.00 130.00 144.10 139.80 144.55 139.75 132.60 122.30 134.90
142.30 136.30 141.35 133.95 140.50 140.50 138.30 142.70	W W L U L W W W W	Georgia Texas A&M Penn State Louisville Utah Arizona State Colorado Colorado State Northern Colorado Jacksonville State	132.00 130.00 144.10 139.80 144.55 139.75 132.60 122.30 134.90 140.05
142.30 136.30 141.35 133.95 140.50 140.50 138.30 142.70 141.20	W W L U W W W W W W	Georgia Texas A&M Penn State Louisville Utah Arizona State Colorado State Northern Colorado Jacksonville State Nebraska	132.00 130.00 144.10 139.80 144.55 139.75 132.60 122.30 134.90
142.30 136.30 141.35 133.95 140.50 140.50 138.30 142.70	W W L U L W W W W	Georgia Texas A&M Penn State Louisville Utah Arizona State Colorado Colorado State Northern Colorado Jacksonville State	132.00 130.00 144.10 139.80 144.55 139.75 132.60 122.30 134.90 140.05
142.30 136.30 141.35 133.95 140.50 140.50 138.30 142.70 141.20	W W L W L W W W W W S St	Georgia Texas A&M Penn State Louisville Utah Arizona State Colorado State Northern Colorado Jacksonville State Niebraska AIAW Regionals	132.00 130.00 144.10 139.80 144.55 139.75 132.60 122.30 134.90 140.05 133.55
142.30 136.30 141.35 133.95 140.50 140.50 138.30 142.70 141.20	W W L W U W W W W S St W	Georgia Texas A&M Penn State Louisville Utah Arizona State Colorado Colorado State Northern Colorado Jacksonville State Nebraska AIAW Regionals Oklahoma State	132.00 130.00 144.10 139.80 144.55 139.75 132.60 122.30 134.90 140.05 133.55
142.30 136.30 141.35 133.95 140.50 140.50 138.30 142.70 141.20	W W L W W W W S S t W W W W W W	Georgia Texas A&M Penn State Louisville Utah Arizona State Colorado State Northern Colorado Jacksonville State Nebraska AIAW Regionals Oklahoma State Oral Roberts	132.00 130.00 144.10 139.80 144.55 139.75 132.60 122.30 134.90 140.05 133.55 140.10 136.90
142.30 136.30 141.35 133.95 140.50 140.50 138.30 142.70 141.20	W W L W W W W S S t W W W W W W W	Georgia Texas A&M Penn State Louisville Utah Arizona State Colorado State Northern Colorado Jacksonville State Nebraska AIAW Regionals Oklahoma State Oral Roberts Texas A&M Texas AIAW Regionals	132.00 130.00 144.10 139.80 144.55 139.75 132.60 122.30 134.90 140.05 133.55 140.10 136.90 132.90 121.40
142.30 136.30 141.35 133.95 140.50 138.30 142.70 141.20 147.65	W W L L W W W W S S S S S S S S S S S S	Georgia Texas A&M Penn State Louisville Utah Arizona State Colorado State Northern Colorado Jacksonville State Nebraska AIAW Regionals Oklahoma State Oral Roberts Texas A&M Texas AIAW Regionals Penn State	132.00 130.00 144.10 139.80 144.55 139.75 132.60 122.30 134.90 140.05 133.55 140.10 136.90 132.90 132.90 121.40
142.30 136.30 141.35 133.95 140.50 138.30 142.70 141.20 147.65	W W L W L W W W W S S th L L	Georgia Texas A&M Penn State Louisville Utah Arizona State Colorado State Northern Colorado Jacksonville State Northern Colorado Jacksonville State Northern Colorado Jacksonville State Oklahoma State Orla Roberts Texas A&M Texas AIAW Regionals Penn State Utah	132.00 130.00 144.10 139.80 144.55 139.75 132.60 122.30 134.90 140.05 133.55 140.10 136.90 132.90 121.40
142.30 136.30 141.35 133.95 140.50 138.30 142.70 141.20 147.65	W W L W U W W W S S S S S S S S S S S S S S S	Georgia Texas A&M Penn State Louisville Utah Arizona State Colorado Colorado State Northern Colorado Jacksonville State Nebraska AIAW Regionals Oklahoma State Oral Roberts Texas A&M Texas AIAW Regionals Penn State Utah Cal State Fullerton	132.00 130.00 144.10 139.80 144.55 139.75 132.60 122.30 134.90 140.05 133.55 140.10 136.90 132.90 121.40 145.50 144.15 143.65
142.30 136.30 141.35 133.95 140.50 138.30 142.70 141.20 147.65	W W L W W W W W W Sth L L L L	Georgia Texas A&M Penn State Louisville Utah Arizona State Colorado State Northern Colorado Jacksonville State Nebraska AIAW Regionals Oklahoma State Oral Roberts Texas A&M Texas AIAW Regionals Penn State Utah Cal State Fullerton Oregon State	132.00 130.00 144.10 139.80 144.55 139.75 132.60 122.30 134.90 140.05 133.55 140.10 136.90 132.90 121.40 145.50 144.15 143.65 140.15
142.30 136.30 141.35 133.95 140.50 138.30 142.70 141.20 147.65	W W L W W W W W W W W W W U L L L L	Georgia Texas A&M Penn State Louisville Utah Arizona State Colorado State Northern Colorado Jacksonville State Nebraska AIAW Regionals Oklahoma State Oral Roberts Texas A&M Texas AIAW Regionals Penn State Utah Cal State Fullerton Oregon State UCLA	132.00 130.00 144.10 139.80 144.55 139.75 132.60 122.30 140.05 133.55 140.10 136.90 132.90 121.40 145.50 144.15 143.65 140.15 138.85
142.30 136.30 141.35 133.95 140.50 138.30 142.70 141.20 147.65	W W L W W W W W W S S S S S S S S S S S	Georgia Texas A&M Penn State Louisville Utah Arizona State Colorado Colorado State Northern Colorado Jacksonville State Nebraska AIAW Regionals Oklahoma State Oral Roberts Texas A&M Texas AIAW Regionals Penn State Utah Cal State Fullerton Oregon State UCLA Brigham Young	132.00 130.00 144.10 139.80 144.55 139.75 132.60 122.30 134.90 140.05 133.55 140.10 136.90 132.90 121.40 145.50 144.15 143.65 140.15 138.85 137.50
142.30 136.30 141.35 133.95 140.50 138.30 142.70 141.20 147.65	W W L W W W W W W W W U L L L L W W	Georgia Texas A&M Penn State Louisville Utah Arizona State Colorado Colorado State Northern Colorado Jacksonville State Nebraska AIAW Regionals Oklahoma State Oral Roberts Texas A&M Texas AIAW Regionals Penn State Utah Cal State Fullerton Oregon State UCLA Brigham Young Louisville	132.00 130.00 144.10 139.80 144.55 139.75 132.60 122.30 134.90 140.05 133.55 140.10 136.90 132.90 121.40 145.50 144.15 143.65 140.15 138.85 137.50 137.40
142.30 136.30 141.35 133.95 140.50 138.30 142.70 141.20 147.65	W W L W W W W W W S S S S S S S S S S S	Georgia Texas A&M Penn State Louisville Utah Arizona State Colorado Colorado State Northern Colorado Jacksonville State Nebraska AIAW Regionals Oklahoma State Oral Roberts Texas A&M Texas AIAW Regionals Penn State Utah Cal State Fullerton Oregon State UCLA Brigham Young	132.00 130.00 144.10 139.80 144.55 139.75 132.60 122.30 134.90 140.05 133.55 140.10 136.90 132.90 121.40 145.50 144.15 143.65 140.15 138.85 137.50
142.30 136.30 141.35 133.95 140.50 138.30 142.70 141.20 147.65	W W L W W W W W W W S th L L L L L W W W W	Georgia Texas A&M Penn State Louisville Utah Arizona State Colorado State Northern Colorado Jacksonville State Nobraska AIAW Regionals Oklahoma State Oral Roberts Texas A&M Texas AIAW Regionals Penn State Utah Cal State Fullerton Oregon State UCLA Brigham Young Louisville Arizona State	132.00 130.00 144.10 139.80 144.55 139.75 132.60 122.30 140.05 133.55 140.10 136.90 121.40 145.50 144.15 143.65 140.15 138.85 137.50 137.40 136.95
142.30 136.30 141.35 133.95 140.50 138.30 142.70 141.20 147.65	W W L W W W W W W S S S S S S S S S S S	Georgia Texas A&M Penn State Louisville Utah Arizona State Colorado State Northern Colorado Jacksonville State Nebraska AIAW Regionals Oklahoma State Oral Roberts Texas A&M Texas AIAW Regionals Penn State Utah Cal State Fullerton Oregon State UCLA Brigham Young Louisville Arizona State Jacksonville State	132.00 130.00 144.10 139.80 144.55 139.75 132.60 122.30 134.90 140.05 133.55 140.10 136.90 132.90 121.40 145.50 144.15 143.65 140.15 138.85 137.40 136.95 135.15
142.30 136.30 141.35 133.95 140.50 138.30 142.70 141.20 147.65	W W L W W W W W W W W W W W W W W W W W	Georgia Texas A&M Penn State Louisville Utah Arizona State Colorado State Northern Colorado Jacksonville State Nebraska AIAW Regionals Oklahoma State Oral Roberts Texas A&M Texas AIAW Regionals Penn State Utah Cal State Fullerton Oregon State UCLA Brigham Young Louisville Arizona State Southern Illinois	132.00 130.00 144.10 139.80 144.55 139.75 132.60 122.30 134.90 140.05 133.55 140.10 136.90 132.90 121.40 145.50 144.15 143.65 144.15 138.85 137.50 137.40 136.95 135.15 132.85
142.30 136.30 141.35 133.95 140.50 138.30 142.70 141.20 147.65	W W L L W W W W W W W U L L L L L W W W W	Georgia Texas A&M Penn State Louisville Utah Arizona State Colorado State Northern Colorado Jacksonville State Northern Colorado Jacksonville State Northern Colorado Jacksonville State Oral Roberts Texas A&M Texas AIAW Regionals Oklahoma State Oral Roberts Texas A&M Texas AIAW Regionals Penn State Utah Cal State Fullerton Oregon State UCLA Brigham Young Louisville Arizona State Jacksonville State Southern Illinois Florida	132.00 130.00 144.10 139.80 144.55 139.75 132.60 122.30 134.90 140.05 133.55 140.10 136.90 132.90 121.40 145.50 144.15 143.65 144.15 138.85 137.50 137.40 136.95 135.15 132.85
142.30 136.30 141.35 133.95 140.50 138.30 142.70 141.20 147.65	W W L L W W W W W W W W W W W W W W W W	Georgia Texas A&M Penn State Louisville Utah Arizona State Colorado State Northern Colorado Jacksonville State Nebraska AIAW Regionals Oklahoma State Oral Roberts Texas AIAW Regionals Oklahoma State Utah Cal State Fullerton Oregon State Utah Cal State Fullerton Oregon State UCLA Brigham Young Louisville Arizona State Southern Illinois Florida Utah State Oklahoma State Oklahoma State Oklahoma State Oklahoma State Oklahoma State	132.00 130.00 144.10 139.80 144.55 139.75 132.60 122.30 134.90 140.05 133.55 140.10 136.90 132.90 121.40 145.50 144.15 143.65 137.50 137.40 136.95 135.15 132.85 132.65 131.45 131.05 130.05
142.30 136.30 141.35 133.95 140.50 140.50 138.30 142.70 141.20 147.65	W W L W W W W W W W W U L L L L L W W W W	Georgia Texas A&M Penn State Louisville Utah Arizona State Colorado State Northern Colorado Jacksonville State Nebraska AIAW Regionals Oklahoma State Oral Roberts Texas A&M Texas AIAW Regionals Penn State Utah Cal State Fullerton Oregon State UCLA Brigham Young Louisville Arizona State Jacksonville State Southern Illinois Florida Utah Cal State Fullerton	132.00 130.00 144.10 139.80 144.55 139.75 132.60 122.30 134.90 140.05 133.55 140.10 136.90 132.90 121.40 145.50 144.15 133.85 140.15 138.85 137.50 137.40 136.95 135.15 132.85 132.65 131.45
142.30 136.30 141.35 133.95 140.50 140.50 138.30 142.70 141.20 147.65	W W L L W W W W W W W W W W W W W W W W	Georgia Texas A&M Penn State Louisville Utah Arizona State Colorado State Northern Colorado Jacksonville State Nebraska AIAW Regionals Oklahoma State Oral Roberts Texas AIAW Regionals Oklahoma State Utah Cal State Fullerton Oregon State Utah Cal State Fullerton Oregon State UCLA Brigham Young Louisville Arizona State Southern Illinois Florida Utah State Oklahoma State Oklahoma State Oklahoma State Oklahoma State Oklahoma State	132.00 130.00 144.10 139.80 144.55 139.75 132.60 122.30 134.90 140.05 133.55 140.10 136.90 132.90 121.40 145.50 144.15 143.65 137.50 137.40 136.95 132.85 132.85 132.65 131.45 131.05 130.05
142.30 136.30 141.35 133.95 140.50 140.50 138.30 142.70 141.20 147.65	W W L L W W W W W W W W W W W W W W W W	Georgia Texas A&M Penn State Louisville Utah Arizona State Colorado State Northern Colorado Jacksonville State Nebraska AIAW Regionals Oklahoma State Oral Roberts Texas AIAW Regionals Oklahoma State Utah Cal State Fullerton Oregon State Utah Cal State Fullerton Oregon State UCLA Brigham Young Louisville Arizona State Southern Illinois Florida Utah State Oklahoma State Oklahoma State Oklahoma State Oklahoma State Oklahoma State	132.00 130.00 144.10 139.80 144.55 139.75 132.60 122.30 134.90 140.05 133.55 140.10 136.90 132.90 121.40 145.50 144.15 143.65 137.50 137.40 136.95 132.85 132.85 132.65 131.45 131.05 130.05
142.30 136.30 141.35 133.95 140.50 140.50 138.30 142.70 141.20 147.65	W W L L W W W W W W W W W W W W W W W W	Georgia Texas A&M Penn State Louisville Utah Arizona State Colorado State Northern Colorado Jacksonville State Nebraska AIAW Regionals Oklahoma State Oral Roberts Texas AIAW Regionals Oklahoma State Utah Cal State Fullerton Oregon State Utah Cal State Fullerton Oregon State UCLA Brigham Young Louisville Arizona State Southern Illinois Florida Utah State Oklahoma State Oklahoma State Oklahoma State Oklahoma State Oklahoma State	132.00 130.00 144.10 139.80 144.55 139.75 132.60 122.30 134.90 140.05 133.55 140.10 136.90 132.90 121.40 145.50 144.15 143.65 137.50 137.40 136.95 132.85 132.85 132.65 131.45 131.05 130.05

1979 RESU	LTS	16-11-1 OVERALL, 9-10 POSTSEASON	
LSU SCORE	W/L	OPPONENT	OPP. SCORE
128.60	W	Illinois-Chicago	123.75
	W	Indiana State	121.25
	W	Nebraska	117.60
142.65	W	Auburn	137.20
136.10	W	Northern Colorado	133.85
	W	Colorado	126.55
	W	Florida	118.00
131.40	L	Utah	133.90
132.25	Т	Nebraska	132.25
135.35	W	Southwest Missouri State	135.15
137.55	1st	AIAW Regionals	
	W	Oklahoma State	132.45
	W	Oral Roberts	131.00
	W	Texas A&M	120.65
	W	Southwest Texas State	119.55
131.95	11th	AIAW Regionals	
	L	Cal State Fullerton	143.80
	L	Penn State	143.70
	L	Clarion	141.75
	L	Utah	138.10
	L	Southwest Missouri State	137.70
	L	Southern California	135.25
	L	Oregon State	134.55
	L	Louisville	133.90
	L	Pittsburgh	133.85
	L	Utah State	133.70
	W	Nebraska	131.95
	W	Georgia	131.60
	W	UCLĂ	130.95
	W	Eastern Kentucky	130.45
	W	Kent State	129.80

All-Time Opponent Records

W I T POST.W POST.I POST.I POST.II POST.II	
Arizona 3 6 6 1 Arizona State 1 4 5 4 Auburn 35 5 9 3 Ball State 2 - - BYU 6 2 - - Cal State Fullerton - 1 2	
Arizona State 1 4 5 4 Auburn 35 5 9 3 Ball State 2 - - BYU 6 2 - - Cal State Fullerton - 1 2	
Auburn 35 5 9 3 Ball State 2 - - - BYU 6 2 - - Cal State Fullerton - 1 2	
Ball State2BYU62Cal State Fullerton12	
BYU62Cal State Fullerton12	
Cal State Fullerton 1 2	
UC Santa Barbara 2	
California Berkeley 1	
Centenary 17 1	
Central Michigan 2	
Chicago (Univ. of) 2	
Colorado 3	
Colorado State 2	
Denver 4 1	
Florida 18 31 4 8	
George Washington 3	
Georgia 10 35 2 2 8	
Georgia College 1	
Houston Baptist 7 1	
Illinois 1 1 6	
Illinois State 3 1 3	
Illinois-Chicago 4 1 2	
Indiana of Penn 2	
Indiana State 1	
lowa 2 1 1	
Iowa State 3 1 4	
Jacksonville State 3	
Kentucky 44 3	
Louisville 1 1	
Maryland 4	
Massachusetts 1	
Memphis State 2	
Michigan 3 2 3 8	
Michigan State 7 2 10	
Minnesota 3 8	
Missouri 12 4 8 1	
Montana 1	
Montana State 1	
North Carolina State 5	
Nebraska 2 1 4 4	
New Hampshire 4 1	
New Mexico 1 2	
Northern Colorado 2	
Northern Illinois 2 2	
North Carolina 1	

	W	L	T	POST. W.	POST. L	POST. TIES
Ohio State	2			4		
Oklahama	2	2	1			
Oklahoma State	1			1		
Oral Roberts	1					
Oregon	1					
Oregon State	1	2	5	2	1	
Penn State	7	11		3	3	
Pittsburgh	3					
Portland State	1					
Rhode Island	4			1		
Southeast Missouri State	5			5	1	
Southern Illinois				1		
Southwest Missouri State	1					
Southwest Texas	1					
Stanford				1	2	
Texas	2					
Texas A&M	2					
Texas Woman's	4					
Towson State		1			1	
UTEP	1					
UCLA	1	4			8	1
Utah	2	4			13	
Utah State	1				1	
Washington	2			1	1	
West Virginia	5				1	
Western Michigan	1					
Wisconsin	1				1	
Totals	289	159	5	121	96	2
Regular Season	.6459	%				
Postseason	.5589	%				
Overall	.6179	%				

* Records from 1978-2002,"D-D" Breaux (Pollock)

* Postseason records only for NCAA Regional and Championship competition from 1982-2002. * AIAW Regionals and AIAW Championship records not included in totals

2003 Opponents in Bold





LSU Gymnastics




When determining what makes an athletic program successful, many elements factor in. Ask any coach and they will say that quality facilities rank among the most important elements.

The LSU Gymnastics team and head coach D-D Breaux moved into the newly renovated gymnastics training area in the LSU Field House in the Fall of 2000 and immediately reaped the benefits of one of the finest training facilities in the nation. "It's a dream come true. It's a realization that the commitment by the university, fans and boosters really is all about the student-athlete," said Breaux.

The LSU Field House renovations and expansion created a brand new facility. There is a new locker room, squad room, 18,143 square feet of training space -- double the previous space -- a new equipment room, sauna, sound room and "When girls come to visit our facility they will be impressed. They will be able to look out and see the other athletic facilities, and they will be able to grasp the entire experience they are looking at if they choose to attend LSU."

-- Head Coach D-D Breaux





conditioning/aerobic room.

One of the nicest aspects of the facility is the glass wall that allows an onlooker to see the multimillion dollar outdoor track stadium, the legendary Tiger Stadium, the Pete Maravich Assembly Center where the gymnastics team competes at home, and the beautiful landscaping of LSU's campus.

D-D Breaux started to fathom ideas of a new facility years ago, never thinking that one-day dreams would turn into realities under her tenure.

"About 10 years ago I started thinking about this idea, and about five years ago I started talking about it. Eventually, (former athletic director) Mr. (Joe) Dean and some board members along with the Tiger Athletic Foundation started listening. They realized that we needed it not only to maintain our top 10 status, but it was also a safety issue. We needed the upgrades to protect the kids."

As it is with all sports, talent is also a key ingredient for success. A new facility not only enhances training and safety, but is also be a very useful tool in recruiting.

"I think it puts us ahead of some schools if there is a facility race. When girls come to visit our facility they will be impressed. They will be able to look out and see the other athletic facilities, and they will be able to grasp the entire experience they are looking at if they choose to attend LSU.

"Young female athletes are coming to the realization across the spectrum that opportunities are out there for them. They can take scholarships and compete at the collegiate level. So I think this project and other things of this sort are very important."



Pete Maravich Assembly Center



Central Region

Championship was decided in a tightly contested battle between LSU and Florida.

Seating 14,164 spectators, the massive \$11.5 million building has competed with neighboring Tiger Stadium as the most visible structure on the LSU cam pus since its completion in 1971.

Originally named "The Assembly Center," in 1988

aramount to the success of an intercollegiate program is a first-class facility and the Tigers have just that in the Pete Maravich Assembly For nearly a quarter-century the "PMAC" has

been home to some of the finest gymnastics competitions in the nation. The PMAC has served as host site of the SEC Championships on three occasions, most recently in 1998, while also hosting six NCAA Regionals, most recently in 2002 when the

Louisiana Governor Buddy Roemer signed legislation changing the official name of the building to the Pete Maravich Assembly Center in honor of the former LSU basketball legend who had died earlier that same year.

The PMAC is home to the LSU men's and women's basketball teams, as well as the volleyball program.

In addition to the normal seating configuration,

Center.



a proscenium stage can be lowered into place at the north end allowing some 4,500 seats for theatrical productions.An additional 1,000 seats can be placed on the floor for graduations, convocations, lectures, concerts or other special events.

Several renovations have recently been com-

pleted to keep the PMAC as one of the top facilities in the Southeastern Conference. A new sound system was installed in 1994 and a year later the lower level seats of the PMAC were all replaced. In November 1999 a new multi-million dollar scoreboard/video replay system was installed.

RANK	ATTENDANCE	OPPONENT	DATE	RESULT	SCORE
1.	5,076	Georgia	2/24/95	L	197.095-196.175
2.	4,155	Alabama	2/18/94	Т	194.925-194.925
3.	4,122	Georgia	1/24/97	Т	196.425-196.425
4.	4,022	Kentucky	1/23/98	W	194.975-192.775
5.	4,003	Florida	2/7/97	L	195.475-195.500
6.	3,248	Georgia	1/29/93	L	194.900-190.800
7.	3,048	Alabama	2/4/00	W	196.325-196.250
8.	2,918	Kentucky	3/5/94	W	192.250-191.425
9.	2,910	1998 SEC Championships	3/21/98	3rd	196.450 (LSU)
10.	2,796	Florida	3/3/95	L	195.650-195.500
11.	2,519	Alabama & Penn State	3/6/98	2nd	195.475 (LSU)
12.	2,460	Auburn	1/21/94	W	190.700-189.900
13.	2,171	Alabama	2/23/96	L	196.500-193.275
14.	2,101	Florida	2/16/01	W	196.475-195.625
15.	2,101	Rhode Island and Centenary	3/14/02	W	197.675 (LSU)
16.	2,009	Alabama	2/8/02	W	196.925-196.575
17.	1,918	Kentucky	1/14/00	W	194.625-192.250
18.	1,889	Utah	2/1/02	W	196.125-196.100
19.	1,826	Alabama	2/7/92	L	192.100-188.550
20.	1,802	Auburn	1/30/98	W	194.825-191.300

TOP ATTENDANCE FIGURES IN PMAC HISTORY

2003 LSU GYMNASTICS







<u>Campus Life</u>





Student Recreational Sports Complex

The Student Recreational Sports Complex houses the administrative offices of the Division of Recreational Sports. This 112,000 square-foot,\$8.4 million facility, which was completed in August 1992, provides students and the University community with a comprehensive and innovative sports facility that includes:

- 25-YARD EIGHT-LANE INDOOR SWIMMING POOL WITH SUN DECK
- FIVE BASKETBALL COURTS
- FIVE VOLLEYBALL COURTS
- NINE BADMINTON COURTS
- Twelve handball/racquetball courts
- Two squash racquet courts
- Three weight rooms
- One combination exercise/weight room with Aerobic equipment
- 1/8 MILE INDOOR THREE-LANE JOGGING TRACK
- One rehabilitation room with two whirlpools
- Locker rooms for men and women
- SAUNAS FOR MEN AND WOMEN
- Aerobic exercise area with treadmills, bicycles ergometers, rowing machines, stairsteppers, etc.
- Emergency care/first aid room
- Three meeting/classrooms

LSU's Student Union



More Info:

www.lsu.edu/panoramas/memorialtower_lsu.htm

Want to see more of the LSU Campus? See the IPIX 360 $^\circ\,$ view of campus at the University's website.

LINK





FALL FEST, is the university's official "Welcome" for new students, staff, and faculty. More than 25,000 students, faculty, and staff come together in the LSU Quadrangle making it one of the newest and most anticipated traditions.

LIVING ON CAMPUS

LSU has 18 residence halls with architectural styles ranging from a Renaissance style typical of the older core of the campus to modern high-rise buildings. One of the newest additions is the highly popular East Campus Apartments, a co-ed dormitory that includes furnished rooms with connecting suites and e-mail workstations in the lobby, all within a short walk from the dining hall.

- DINING HALLS
- CABLE TELEVISION
- High-Speed Internet
- MAIL SERVICE
- Card Access
- FACILITY REPAIRS
- Security
- Telephone Services
- Furnished
- WASHER/DRYER
- MICROWAVE



▼ 2002 Academic All-Americans (L-R) Lindsay Beddow, Sharene Mamby, Rachel Franzella, Jade Jenkins, Adrienne Couret, Marina Degteva and Lauren Companioni

Academic Success



Beth Boudreaux received her diploma from the College of Education at the 2002 Spring commencement ceremony.

ritical to the development of an athlete as a student is an adequate academic facility and capable staff to further the athlete's progress. The Cox Communications Academic Center for Student-Athletes is responsible for overseeing the educational development and progress toward graduation for all student-athletes. The staff acts as a liaison between the athlete and the academic communities and insures that studentathletes comply with academic rules established by the University, NCAA and SEC. The staff also coordinates academic programs designed to assist studentathletes in acquiring a quality education.

ACADEMIC STAFF



Dr. Roger Grooters Executive Director



Colleen Evans Director of Academics



Ted White Senior Associate Director



Amy Cole Coordinator



NBA star Shaquille O'Neal graduated from LSU in the fall of 2000.

"The Academic Center for Student-Athletes is a tremendous asset to all athletes. It provides those tangibles that are necessary to achieve success in a collegiate environment. The Center provides tutors to help you understand your course material, academic coaches who teach you organizational skills, and time management seminars to enhance the skills needed in this society.

"In one word, the Center is GREAT!"

 Shaquille O'Neal, LSU basketball player, 1989-92,the 2000 and 2002 NBA MVP for the Los Angeles Lakers and a 2000 graduate of LSU

<u>Academic Success</u>

THE SERVICES

- TUTORING
- CAREER COUNSELING AND DEVELOPMENT
- TIME MANAGEMENT
- Study Skills
- INSURE THAT STUDENT-ATHLETES COMPLY WITH ACADEMIC RULES ESTABLISHED BY THE UNIVERSITY, NCAA AND SEC

The Goal

For each student-athlete to reach and receive the highest-quality education and degree.

The Responsibility

To oversee the educational development and progress toward graduation for all student-athletes.







The City of Baton Rouge



Horizon practiced to perfection around Baton Rouge. Minutes from the city, ancient moss-draped oaks, fragrant honeysuckle, formal gardens and the finest examples of Southern architecture await. Combine this with the excitement of the mighty Mississippi River, cajun music and a gourmet meal that is topped with freshly brewed cafe-au-lait at one of Baton Rouge's fine restaurants. Mix in an evening at the Pete Maravich Assembly Center and Baton Rouge becomes one of the most attractive cities for living, entertainment and education in the South.

BATON ROUGE FACTS

Population:

BATON ROUGE	.242,547
EAST BATON ROUGE PARISH	.461,304

Time Zone: Central

Average Temperatures:

HIGH		 81.3
LOW		 52.5
AVERAG	Ε	 67.5

Located in downtown Baton Rouge, Louisiana's State Capitol building is the tallest in the nation,standing 34 stories.




This is LSU





The Mississippi River with all of its might rolls through downtown Baton Rouge.



- The State Capitol building, located in downtown Baton Rouge, is the tallest state capitol in the nation at 34 stories tall.
- Baton Rouge, the capital city of Louisiana, sits on the banks of the Mississippi River.
- The average annual temperature in Baton Rouge is 68 degrees and the city features a semi-tropical climate highlighted by mild winter months.
- Baton Rouge is just an hour away from the French Quarter in New Orleans and even closer to the million-acre Atchafalaya Swamp, which is called one of the biggest fishing ponds in the country.

Southern Travel

DISTANCE CHART FROM BATON ROUGE:

Atlanta, Ga8 hours
Biloxi, Miss2 hours
Birmingham, Ala6 hours
Dallas, Texas
Houston, Texas
Jackson, Miss
Mobile, Ala
New Orleans, La1 hour
Pensacola, Fla
Shreveport, La



The State of Louisiana

Louisiana, one of America's most culturally and geographically diverse states, is located in the heart of the Deep South. Adjacent to the Gulf of Mexico and dotted with hundreds of lakes and bayous, Louisiana is home to all types of terrain from swamps and marshes to lush forests and gentle hills. The state is known for



its charm and friendly people, and still maintains the stately antebellum plantations and majestic oaks of its early days.The atmosphere is elegant, yet relaxed and casual. Dubbed the "Sportsman's Paradise," Louisiana offers some of the finest hunting, fishing and boating opportunities in the country.

LOUISIANA FACTS



Situated on the banks of the might y Mississippi River, the New Orleans skyline is one of the most recognizable in America. The city is a thriving metropolitan area that still maintains the traditional charm of a time long gone.

GYMNASTICS



The **French Quarter** of New Orleans joins progressive technology with traditional Southern charm. Take a carriage ride through the heart of New Orleans and discover that even today it still maintains many of its traditional European roots.



Millions of visitors from around the world come to New Orleans each year to participate in Mardi Gras, a twoweek party that includes more than 60 parades.

• Oak Alley Plantation, built in 1839, is situated between New Orleans and Baton Rouge.The site of many movies, the quarter-mile canopy of giant live oak trees, believed to be 300 years old, is a spectacular site.

• Foods like boiled crawfish, jambalaya, shrimp etouffee, and gumbo make the cajun and creole cuisine of Louisiana the envy of the nation.

• Last year, an estimated 23.7 million U.S. resident visitors came to Louisiana.

• Louisiana is home to Mardi Gras, New Orleans Jazz, Creole culture, stately riverboats and some of the finest cuisine in the world.

Louisiana Lagniappe

ATCHAFALAYA: \a-chaff-a-LIE-a\ n. Louisiana's famed undeveloped wetland.

BEIGNET: \ben-YAY\ n. A tasty French doughnut without the hole.

BOUDIN: \BOO-dan\ n. Hot, spicy pork mixed with onions,cooked rice and herbs and stuffed in sausage casing.

ETOUFFEE: \ay-too-FAY\ n. Crawfish or shrimp in a delightfully spicy red sauce.

GUMB0: \GUM-boe\ n.A delicacy of South Louisiana. A thick, robust soup with thousands of variations, only a few of which are Shrimp Gumbo, Chicken Gumbo, and File' Gumbo.

KREWE: \crew\ n.An organization that puts on Mardi Gras balls and parades.

LAGNIAPPE: \LAHN-yap\ n. A little something extra.

P0-B0Y: - n. A sandwich extravaganza of either shrimp, oyster, roast beef, etc., that's served on a crispy-crusted loaf bread called French Bread.

VIEUX CARRE': \vyuh-kah-RAY\ n. The French name for the French Quarter meaning "Old Square."

2003 LSU GYMNASTICS

▼ Retired Numbers

The five athletes on this page are the only athletes to have their jerseys retired by LSU. Basketball has retired the No. 23 for **Pete Maravich**, No. 50 for **Bob Pettit**, Jr., and No. 33 for **Shaquille O'Neal**. Football's only retired jersey is the No. 20 worn by **Billy Cannon**, while baseball retired the No. 15 in honor of longtime coach and current athletic director **Skip Bertman**.

LSU Greats



Bob Pettit, Jr. • #50

Led LSU to its first NCAA Final Four in 1953 and he later became the first player in NBA history to exceed the 20,000-plus point barrier. Pettit is a member of the NBA Hall of Fame and in 1997 he was named as one of the top 50 players in NBA history.



Billy Cannon • #20

One of the true legends of college football in the South, Cannon was the 1959 Heisman Trophy winner that helped the Tigers to the 1958 national title. Cannon's most memorable performance came in 1959 against Ole Miss. The topranked Tigers trailed No.3 Ole Miss 3-0 in the fourth quarter when Cannon fielded a punt, broke seven tackles and returned it 89 yards as the Tigers went on to win 7-3. He went on to a successful 11-year professional career.



Pete Maravich • #23

Nicknamed "Pistol Pete," Maravich still holds the NCAA record for career points with 3,667 and for career scoring average with 44.2 points a game. Maravich was selected the National Player of the Year in 1970 after leading the Tigers to the NIT Final Four. He scored 50+ points an amazing 28 times. After LSU he went on to a 10-year professional career and was selected as one of the NBA's 50 greatest players in 1997.



Shaquille O'Neal • #33

Was the first pick in the 1992 NBA Draft. He was named MVP of the league in 2000 and the Finals MVP in 2000, 2001 and 2002 after leading the Los Angeles Lakers to three World Championships.At LSU, O'Neal averaged 21.6 points and 13.6 rebounds for his career, and in 1991, he was named the World's Amateur Athlete of the Year as well as SEC Athlete of the Year and National Player of the Year. In 1997, he was named as one of the top 50 players in NBA history.



Skip Bertman • #15

A legend in the college baseball ranks, Bertman created a dynasty at LSU, guiding the Tigers to five national titles in a 10-year stretch from 1991-2000. He also skippered the United States to a bronze medal at the 1996 Olympics in Atlanta and was an assistant on the gold medal-winning U.S. squad in Seoul, Korea in 1988. Bertman retired from coaching following the 2001 season and is currently the LSU athletic director.



Steve Van Buren

A halfback for the Tigers from 1941-43, Van Buren was an All-SEC selection in 1943, helping LSU to an Orange Bowl victory. An NFL Hall of Famer who enjoyed an eight-year career with the Eagles.









David Toms

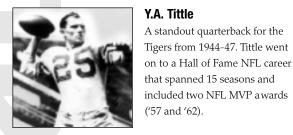
A two-time SEC Player of the Year, Toms has gone on to a successful career on the PGA Tour. Among his PGA Tour victories was a thrilling win at the PGA Championship in August of 2001.

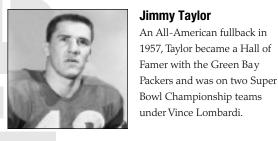
Walter Davis

A track Olympian in 2000, Davis helped LSU to national titles in 2001 and 2002. The SEC Male Athlete of the Year in 2002, he won six NCAA titles and earned a school-record nine All-America honors.

Pat Henry

Has led the LSU track and field program to 23 national championships and 19 SEC titles. The only coach to win both men's and women's titles in the same year.







Josh Reed

An All-American, Reed re-wrote both the LSU and SEC record books. The winner of the Biletnikoff Award in 2001, Reed finished his career with an SEC record 3,001 yards receiving.





Esther Jones

A 21-time All-American while at LSU, Jones won a gold medal as a member of the 4x100-meter relay team at the 1992 Olympic Games in Barcelona.





Peta-Gaye Dowdie

A 19-time track All-American. Dowdie was a member of three NCAA Championship teams during her time at LSU and went on to compete for her native Jamaica at the 2000 Sydney Olympics.



The eighth pick overall in the 2001 WNBA draft by the Utah Starzz and a 2002 WNBA all-star. Named a first-team All-American in 2000-01, Ferdinand helpd the Lady Tigers to three NCAA Tournament apperances, including a trip to the Elite Eight in 2000.

Ben McDonald

Named the National Player of the Year in 1989, McDonald was later chosen as the first player in the Major League Baseball Draft by the Baltimore Orioles.

Todd Walker

Capped his LSU career as the SEC's all-time leader in hits, runs, RBIs, and total bases. Walker, who is a member of the All-Time College World Series Team, led LSU to the national title in 1993.

NASTICS LSU

While LSU continues to make its mark on the playing field, winning **38 national titles,** the state's flagship University continues to be a breeding ground for some of the **greatest minds** in the world past and present.

Prominent LSU Alumni



Mary L. Landrieu

Became the first woman from Louisiana elected to a full term in the United States Senate in 1997.







Reinosuke Hara

Researched at LSU in the 1950s and then later received the honorary Doctorate of Science degree from LSU in 1992. Currently is Vice-Chairman of Seiko Instruments.

Carlos Roberto Flores

Currently president of Honduras, a position to which he was elected in 1997. Flores is married to the former Mary Carol Flake, also an alumnus of LSU.



Shaquille O'Neal

Three-time NBA champion and 2000 league MVP Shaquille O'Neal joined the long list of prominent LSU alumni when he earned his degree in General Studies in December 2000.







Dr. James Andrews

A world-renowned orthopedic surgeon. Andrews is a 1963 graduate of LSU and a 1967 graduate of LSU Medical School. While at LSU, Andrews won the SEC indoor and outdoor titles in the pole vault.

Harry Longwell

Graduated from LSU in 1963 with a bachelor's degree in petroleum engineering and currently serves as the Executive Vice President of ExxonMobil.

Jim Flores

Graduated from LSU and is currently serving as the Vice Chairman of Ocean Energy, the World's Leader in Oil Exploration, based in Houston, Texas.

Kevin Faulk


Excelled in both the classroom and on the playing field as he graduated in just 3 years. Faulk is currently a member of the 2002 Super Bowl Champion New England Patriots.

2003 LSU GYMNASTICS

OTHER NOTABLE ALUMNI

- Elizabeth Ashley, actress
- John Ed Bradley, novelist and Sports Illustrated writer.
- U.S. Senator John Breaux
- Bill Conti, Academy Award-winning Hollywood composer
- Max Faget, a graduate of LSU in the 1940's, has often been called the "Father of Manned Spacecraft." Faget, LSU's Alumnus of the Year, designed the Gemini and Mercury spacecraft both of which served a significant role in America's quest to put a man on the moon.
- Current Louisiana Governor Mike Foster graduated from LSU with a Bachelor's degree in 1952.
- Julie Giroux, Emmy Award-winning composer

- Eddie Jones, a 1963 graduate of LSU in accounting, Jones is currently the President/Chief Operating Officer of the Miami Dolphins. In 2001 he was selected to the LSU Alumni Hall of Distinction.
- A journalism graduate from LSU in 1966, Thomas 0. Ryder is Chairman of the Board of the American Express Publishing Corporation.
- **Dolores Spikes**, president of the University of Maryland-Eastern Shore
- Joanne Woodward, Academy Award-winning actress.
- Seven LSU petroleum engineering alumni are heads of major oil companies.



Lod Cook

Graduated from LSU with a bachelor's degree in mathematics in 1955 and later earned his master's degree in petro engineering. Cook was the **CEO of ARCO** for nine years before serving as co-chairman of Global Crossing.



James Carville

Received both his bache lor's degree and law degree from LSU. Carville gained fame in the 1990's as the **chief campaign strategist for Bill Clinton and Al Gore.** Carville also penned a bestselling memoir titled **All's Fair: Love, War and Running for President.**



Athletic Administration Building

Athletic Facilities



Pete Maravich Assembly Center



Tiger Stadium



Tiger Park



NUMB ROAD

LSU Natatorium





LSU Soccer Park



W.T. "Dub" Robinson Stadium



Bernie Moore Track Stadium



MNASTICS

LSU

2003

GΥ

Alex Box Stadium

LSUsports.net



Comprehensive Coverage of All 20 LSU Varsity Sports

LSUsports.net is your FREE, 24-hour Tiger sports spectacular and when you see it here, it's the official, final word from LSU. Surf the site that roars and discover:

- The most complete, up-to-date news and information on LSU Athletics
- Rosters and schedules for all Tiger teams
- Real-time statistical updates during LSU sporting events
- Live streaming audio from football, basketball, baseball and softball games and other special events
- O Running scoreboard of all events
- View Tiger Stadium, Alex Box Stadium and PMAC seating online—check out your view of the field or court from the exact location of your tickets!
- Online ticketing
- Online Gift Center with LSU merchandise





www.eatel.com