

T

2018 LSU BASEBALL OFFICIAL YEARBOOK

TRESS

÷.

TD Ameritrade Park COLLEGE WORLD SERIES

A LINE MALLON AND

PAUL MAINIERI ERA



32

R

The 2017 Tigers advanced to the College World Series for the 18th time in school history and finished as the national runners-up. The Tigers claimed five championships during the season, winning the SEC regular season, SEC Western Division, SEC Tournament, NCAA Regional and NCAA Super Regional titles.

INTRO

NATIONAL CHAMPIONS

6

NCAA College World Series Championships 1991, 1993, 1996, 1997, 2000, 2009 LSU is one of only three schools to win six CWS titles. Only LSU and Southern California have won four in one decade.

17

Southeastern Conference Championships

The Tigers have the most titles in SEC history, and they won an unprecedented four straight league crowns from 1990-93.

418,291 The Nation's Best Attendance

LSU drew 418,291 fans to Alex Box Stadium in 2017 to lead the country in attendance for the 22nd straight season.

18

CWS Appearances in the Past 32 Seasons LSU has the most CWS berths in the nation since 1986.

5

CWS Appearances in the Past 10 Seasons LSU is one of only three schools to have reached the College World Series five times since 2008. The others are TCU and Florida.

30

NCAA Tournament Appearances The Tigers have appeared in 30 NCAA

tournaments, including NCAA berths in 26 of the past 29 seasons. LSU has played host to an NCAA Regional 24 times in the past 28 seasons and 25 times overall.

6

Consecutive NCAA Tournament National Seeds LSU has earned an NCAA Tournament National Seed in each of the past six seasons (2012-17), joining Stanford (1999-2004) as the only schools in NCAA history to accomplish the feat.

.714 Highest All-Time NCAA

Tournament Winning Percentage LSU has a 152-61 record and a .714 winning percentage in regional/super regional and CWS games combined.

LSU defeated Texas in the CWS Finals to win the 2009 NCAA National Championship.

8

1991 • 1993 • 1996 • 1997 • 2000 • 2009

NCAA Tournament National Seeds in the Past 10 Seasons LSU and Florida are the only schools in the nation with eight National Seeds since 2008.

40

Most All-Time CWS Victories (40) and Appearances (18) Among SEC Teams The second-highest totals among SEC schools are 32 CWS victories and 11 CWS appearances.

23-Game Win Streak LSU set an SEC record in 2008 by winning 23 straight games from April 22-June 1.

13 50-Win Seasons LSU owns the most 50-win seasons among SEC schools.



1991







1996



1997

2000



Paul Mainieri Era


LSU Record (11 seasons): 512-202-3 (.716)

NCAA National Champions - 2009 CWS Appearances - 2008, 2009, 2013, 2015, 2017 SEC Champions - 2009, 2012, 2015, 2017 SEC Tournament Champions - 2008, 2009, 2010, 2013, 2014, 2017 SEC Western Division Champions - 2008, 2009, 2012, 2013, 2015, 2017 2015 National Coach of the Year (College Baseball Foundation, NCBWA) 2009 National Coach of the Year (Baseball America, Collegiate Baseball, Rivals.com) 2008 National Coach of the Year (Rivals.com. College Baseball Insider) 2015 and 2009 Southeastern Conference Coach of the Year



2014 ABCA Hall of Fame Inductee Three-Time National Coach of the Year at LSU

LSU coach Paul Mainieri (left) was inducted into the American Baseball Coaches Association Hall of Fame in January 2014. Mainieri and his dad, legendary Miami-Dade North coach Demie Mainieri (right) are the only father-son combination in the ABCA Hall of Fame.



NCAA Division I Winningest Active Coaches

BY VICTORIES	YRS.	WON	LOST	TIED	PCT.
1. Mike Martin, Florida State	38	1,944	694	4	.737
2. Jim Morris, Miami (Fla.)	36	1,566	690	4	.694
3. Mike Fox, North Carolina	34	1,385	501	5	.734
4. Paul Mainieri, LSU	35	1,376	694	8	.664
5. John Anderson, Minnesota	36	1,244	845	3	.595
6. Keith Guttin, Missouri St.	35	1,219	759	0	.616
7. Danny Hall, Georgia Tech	30	1,196	622	1	.658
8. Wayne Graham, Rice	26	1,147	497	0	.698
9. Gary Gilmore, Coastal Carolina	28	1,137	559	3	.670
10. Mike Gillespie, UC Irvine	30	1,124	696	2	.617

SEC All-Time Winningest Coaches (minimum five years as SEC head coach and 100 games coached)

BY PERCENTAGE	YRS.	WON	LOST	TIED	PCT.
1. Skip Bertman, LSU (1984-2001)	18	870	330	3	.725
2. Paul Mainieri, LSU (2007-present)	11	512	202	3	.716
3. Ray Tanner, South Carolina (1997-2012)	16	738	316	0	.700
4. W.P. White, Georgia (1921-33)	13	224	100	7	.687
5. Kevin O'Sullivan, Florida (2008-present)	10	448	208	0	.683

Paul Mainieri

- One of only seven coaches in NCAA Division I history to have won a National Championship and 1,300 games
- One of only two active coaches in NCAA Division I to have won a National Championship and 1,300 games
- One of only 12 active coaches in NCAA Division I to have won a National Championship
- One of only 15 active coaches in NCAA Division I to have won 1,000 games
- The second-winningest coach in LSU annals, trailing only Skip Bertman (870-330-3 from 1984-2001)

LSU Under Mainieri

- Most wins in the nation over the past 10 seasons (483 wins, 2008-17) and the past six seasons (301 wins, 2012-17)
- Five College World Series berths in the past 10 seasons, one of only three schools to reach the CWS five times since 2008
- NCAA Tournament National Seed in each of the past six seasons (2012-17) only the second school in NCAA history to earn six in a row
- NCAA Tournament National Seed in eight of the past 10 seasons, joining Florida as the only schools to accomplish the feat
- First-round draft selection in seven of the past nine seasons
- Has achieved a No. 1 national ranking during six of the past nine seasons
 - 289-72-1 (.800) home record in Alex Box Stadium, Skip Bertman Field (2009-present)
- Has won 44 of its 60 SEC series over the past six seasons
 - Has won 21 of its last 28 SEC road series
- 31-6 record in SEC Tournament games since 2008 with tournament titles in 2008, 2009, 2010, 2013, 2014 and 2017

INTRO

mu	ouucuon
4	2018 Schedule
5	2018 Roster & Pronunciation Guide
6	Facts About LSU
7	This is LSU Baseball
18	Alex Box Stadium
24	All Alex Box Stadium Teams
26	Louisiana State University
28	Academic Center
30	Academic Success
32	CHAMPS Program
34	Athletic Training
36	Strength and Conditioning Program
38	Media Spotlight
40	LSU Greats/Retired Jerseys
42	College Baseball Hall of Fame
44	First-Team All-Americans
48	Tigers in the Major Leagues
56	LSU in the Major League Draft
59	LSU in the Olympics

Preview

Introduction

- 60 2018 Outlook
- 63 LSU Depth Chart/Pre-Season Polls
- 64 SEC Opponents
- 65 Non-Conference Opponents

Tigers 67 Player Profiles

I FIDUELES

Coaches

- 82 Head Coach Paul Mainieri
- 89 Associate Head Coach Alan Dunn 90 Assistant Coach Nolan Cain
- 91 Volunteer Coach Micah Gibbs Operations Director Nate Fury
- 92 Support Staff

Review

- 93
 2017 Season Highlights

 95
 2017 Line Scores

 98
 2017 Results

 99
 2017 Final Cumulative Statistics

 100
 2017 Stats in SEC Games
- 101 2017 Analysis Stats
- 102 Career Stats of Departing Players
- 103 2017 Individual Honors/Final Polls
- 104 2017 Statistical Summary
- 106 2017 SEC Standings/Stats

History

 108
 The Early History of LSU Baseball

 110
 The Skip Bertman Years (1984-2001)

 113
 LSU Lists of Note

 115
 The 1991 National Champions

 118
 The 1993 National Champions

 121
 The 1996 National Champions

 122
 The 1997 National Champions

 124
 The 1997 National Champions

 127
 The 2000 National Champions

 130
 The 2009 National Champions

Records

133	NCAA & SEC Statistical Champions
134	All-Time Statistical Leaders
136	Year-by-Year Statistical Leaders
138	All-Time Individual Records
140	All-Time Team Records
142	LSU Individual Honors
150	NCAA Tournament Results
162	SEC Postseason Results
164	Outstanding Pitching Performances
165	LSU Varsity Lettermen
169	Year-by-Year W-L Records
170	All-Time Coaching Records

- 171 All-Time Series Records
- 172 All-Time Results

LSU

- 188 Board of Supervisors 189 LSU Chancellor/NCAA Faculty Rep 190 The Southeastern Conference 191 Tiger Baseball Alumni 192 Coaches Committee 194 Wally Pontiff Jr. Hall of Fame 195 Championship Legacy 196 Director of Athletics Joe Alleva **198 Athletics Administration** 200 Media Information 201 SEC Network 202 LSU Sports TV Network 203 LSU Sports Radio Network 204 Staff History 205 Tiger Athletic Foundation 206 LSUsports.net 207 LSU Sports Properties
 - 208 LSU Social Media Directory

LSU defeated top ranked Oregon State twice to reach the 2017 CWS Finals.



The 2018 LSU Baseball Official Yearbook was produced by the LSU Communications Office on a Mac using Adobe® InDesign CC & Adobe® Photoshop CC EDITOR: ASSISTANT EDITORS: Layout & design: Cover designs: Photography:

PRINTING:

Alissa Cavaretta, Grant Kauvar Clint Self, Alissa Cavaretta, PJ Odom Clint Self Steve Franz, Chris Parent, Clint Self, Gus Stark, MG Miller, Hilary Scheinuk, Toby Vladdie, Jennifer Abelson, Brad Messina, Major League Baseball, Jim Zietz, Eddy Perez Interstate Printing



The LSU Baseball Yearbook has been rated among the Top 6 college baseball publications in the nation in 16 of the past 25 seasons, and it has been voted No.1 on four occasions. The yearbook was named "Best in the Nation" in 2013, 2012, 1994 and 1993 by the College Sports Information Directors of America (CoSIDA) and the National Collegiate Baseball Writers Association. The publication ranked No. 2 in 1996, 1998, 2004 and 2008; No. 3 in 2003, 2010 and 2011; No. 4 in 1995, 1997 and 2009; No. 5 in 2001 and No. 6 in 1999. The covers of the 2003, 2009 and 2011 guides were also named "Best in the Nation" by CoSIDA.



February

16 (Fri.) NOTRE DAME 17 (Sat.) NOTRE DAME 18 (Sun.) NOTRE DAME 21 (Wed.) NEW ORLEANS 23 (Fri.) TEXAS 24 (Sat.) TEXAS 25 (Sun.) TEXAS 27 (Tue.) GRAMBLING 28 (Wed.) at Southeastern L March 2 (Fri.) TOLEDO 3 (Sat.) SACRED HEART 4 (Sun.) SOUTHEASTERN LO

7 (Sat.) at Texas A&M

18 (Sun.)NOTRE DAME11 a.m.SEC Network +21 (Wed.)NEW ORLEANS6.30 p.m.SEC Network +23 (Fri.)TEXAS7 p.m.SEC Network +24 (Sat.)TEXAS6.30 p.m.SEC Network +25 (Sun.)TEXAS2 p.m.SEC Network +27 (Tue.)GRAMBLING6.30 p.m.SEC Network +28 (Wed.)at Southeastern Louisiana6 p.m.Cox Sports TelevisionMarch22 (Fri.)TOLEDO7 p.m.SEC Network +3 (Sat.)SACRED HEART6 p.m.SEC Network +4 (Sun.)SOUTHEASTERN LOUISIANA3 p.m.SEC Network +6 (Tue.)SOUTHEASTERN LOUISIANA3 p.m.SEC Network +7 (Wed.)at Louisiana-Lafayette6 p.m.Cox Sports Television9 (Fri.)HAWAII7 p.m.SEC Network +10 (Sat.)HAWAII2 p.m.SEC Network +11 (Sun.)HAWAII2 p.m.SEC Network +16 (Fri.)MISSOURI6 j.0m.SEC Network +16 (Fri.)MISSOURI6 p.m.SEC Network +21 (Wed.)TULANE6:30 p.m.SEC Network +23 (Fri.)at Vanderbilt12 p.m.SEC Network +24 (Sat.)at Vanderbilt12 p.m.SEC Network +25 (Sun.)at Vanderbilt12 p.m.SEC Network +26 (Fri.)MISSISSIPPI STATE7 p.m.SEC Network +27 (Tue.)Louisiana-Lafayette %7 p.m.SEC Network +29 (Thu.)MI	16 (Fri.)	NOTRE DAME	7 p.m.	SEC Network +
21 (Wed.) NEW ORLEANS6:30 p.m.SEC Network +23 (Fri.) TEXAS7 p.m.SEC Network +24 (Sat.) TEXAS6:30 p.m.SEC Network +25 (Sun.) TEXAS2 p.m.SEC Network +27 (Tue.) GRAMBLING6:30 p.m.SEC Network +28 (Wed.) at Southeastern Louisiana6 p.m.Cox Sports TelevisionMarch7 p.m.SEC Network +2 (Fri.) TOLEDO7 p.m.SEC Network +3 (Sat.) SACRED HEART6 p.m.SEC Network +4 (Sun.) SOUTHEASTERN LOUISIANA3 p.m.SEC Network +6 (Tue.) SOUTHERN6:30 p.m.SEC Network +10 (Sat.) HAWAII7 p.m.SEC Network +10 (Sat.) HAWAII2 p.m.SEC Network +11 (Sun.) HAWAII2 p.m.SEC Network +14 (Wed.) SOUTH ALABAMA6:30 p.m.SEC Network +16 (Fri.) MISSOURI2 p.m.SEC Network +17 (Sat.) MISSOURI2 p.m.SEC Network +21 (Wed.) TULANE6:30 p.m.SEC Network +23 (Fri.) at Vanderbilt12 p.m.SEC Network +24 (Sat.) at Vanderbilt12 p.m.SEC Network +25 (Sun.) at Vanderbilt12 p.m.SEC Network +26 (Sun.) at Vanderbilt2 p.m.SEC Network +31 (Sat.) MISSISIPPI STATE7 p.m.SEC Network +31 (Sat.) MISSISIPPI STATE7 p.m.SEC Network +31 (Sat.) MISHOLLS6:30 p.m.SEC Network +31 (Sat.) MISHOLLS6:30 p.m.SEC Network +31 (Sat.) MISHOLLS7 p.m.SEC Network	17 (Sat.)	NOTRE DAME	4 p.m.	SEC Network +
23 (Fri.)TEXAS7 p.m.SEC Network +24 (Sat.)TEXAS6:30 p.m.SEC Network +25 (Sun.)TEXAS2 p.m.SEC Network +27 (Tue.)GRAMBLING6:30 p.m.SEC Network +28 (Wed.)at Southeastern Louisiana6 p.m.Cox Sports TelevisionMarch22(Fri.)TOLEDO7 p.m.SEC Network +3 (Sat.)SACRED HEART6 p.m.SEC Network +4 (Sun.)SOUTHEASTERN LOUISIANA3 p.m.SEC Network +6 (Tue.)SOUTHERN6:30 p.m.SEC Network +7 (Wed.)at Louisiana-Lafayette6 p.m.Cox Sports Television9 (Fri.)HAWAII7 p.m.SEC Network +10 (Sat.)HAWAII6:30 p.m.SEC Network +11 (Sun.)HAWAII2 p.m.SEC Network +16 (Fri.)MISSOURI6 p.m.SEC Network +17 (Sat.)MISSOURI2 p.m.SEC Network +13 (Sun.)MISSOURI2 p.m.SEC Network +23 (Fri.)at Vanderbilt8 p.m.ESPNU24 (Sat.)at Vanderbilt7 p.m.SEC Network +23 (Fri.)at Vanderbilt7 p.m.SEC Network +24 (Sat.)at Vanderbilt12 p.m.ESPNU25 (Sun.)at Vanderbilt12 p.m.SEC Network +30 (Fri.)MISSISSIPPI STATE7 p.m.SEC Network +31 (Sat.)MISSISSIPPI STATE7 p.m.SEC Network +31 (Sat.)MISCHOLLS6:30 p.m.<	18 (Sun.)	NOTRE DAME	11 a.m.	SEC Network +
24 (Sat.) TEXAS6:30 p.m.SEC Network +25 (Sun.) TEXAS2 p.m.SEC Network +27 (Tue.) GRAMBLING6:30 p.m.SEC Network +28 (Wed.) at Southeastern Louisiana6 p.m.Cox Sports TelevisionMarch22 (Fri.) TOLEDO7 p.m.SEC Network +3 (Sat.) SACRED HEART6 p.m.SEC Network +4 (Sun.) SOUTHEASTERN LOUISIANA3 p.m.SEC Network +6 (Tue.) SOUTHERN6:30 p.m.SEC Network +7 (Wed.) at Louisiana-Lafayette6 p.m.Cox Sports Television9 (Fri.) HAWAII7 p.m.SEC Network +10 (Sat.) HAWAII6:30 p.m.SEC Network +11 (Sun.) HAWAII2 p.m.SEC Network +14 (Wed.) SOUTH ALABAMA6:30 p.m.SEC Network +16 (Fri.) MISSOURI6 p.m.SEC Network +17 (Sat.) MISSOURI2 p.m.SEC Network +13 (Sun.) MISSOURI2 p.m.SEC Network +23 (Fri.) at Vanderbilt12 p.m.SEC Network +24 (Sat.) at Vanderbilt12 p.m.ESPNU25 (Sun.) at Vanderbilt12 p.m.SEC Network +31 (Sat.) MISSISSIPPI STATE7 p.m.SEC Network +33 (Tue.) NICHOLLS6:30 p.m.SEC Network +34 (Tue.) NICHOLLS6:30 p.m.SEC Network +35 (Tue.) NICHOLLS6:30 p.m.SEC Network + <tr<< td=""><td>21 (Wed.)</td><td>NEW ORLEANS</td><td>6:30 p.m.</td><td>SEC Network +</td></tr<<>	21 (Wed.)	NEW ORLEANS	6:30 p.m.	SEC Network +
25 (Sun.) TEXAS2 p.m.SEC Network +27 (Tue.) GRAMBLING6:30 p.m.SEC Network +28 (Wed.) at Southeastern Louisiana6 p.m.Cox Sports TelevisionMarch77 p.m.SEC Network +2 (Fri.) TOLEDO7 p.m.SEC Network +3 (Sat.) SACRED HEART6 p.m.SEC Network +4 (Sun.) SOUTHEASTERN LOUISIANA3 p.m.SEC Network +6 (Tue.) SOUTHEASTERN LOUISIANA3 p.m.SEC Network +7 (Wed.) at Louisiana-Lafayette6 p.m.Cox Sports Television9 (Fri.) HAWAII7 p.m.SEC Network +10 (Sat.) HAWAII6:30 p.m.SEC Network +11 (Sun.) HAWAII2 p.m.SEC Network +14 (Wed.) SOUTH ALABAMA6:30 p.m.SEC Network +15 (Fri.) MISSOURI6 p.m.SEC Network +16 (Fri.) MISSOURI6 p.m.SEC Network +17 (Sat.) MISSOURI2 p.m.SEC Network +23 (Fri.) at Vanderbilt2 p.m.SEC Network +23 (Fri.) at Vanderbilt12 p.m.ESPNU24 (Sat.) at Vanderbilt12 p.m.SEC Network +29 (Thu.) MISSISSIPPI STATE7 p.m.SEC Network +31 (Sat.) MISSISSIPPI STATE7 p.m.SEC Network + <td>23 (Fri.)</td> <td>TEXAS</td> <td>7 p.m.</td> <td>SEC Network +</td>	23 (Fri.)	TEXAS	7 p.m.	SEC Network +
27 (Tue.)GRAMBLING6:30 p.m.SEC Network +28 (Wed.)at Southeastern Louisiana6 p.m.Cox Sports TelevisionMarch2 (Fri.)TOLEDO7 p.m.SEC Network +3 (Sat.)SACRED HEART6 p.m.SEC Network +4 (Sun.)SOUTHEASTERN LOUISIANA3 p.m.SEC Network +6 (Tue.)SOUTHEANT6 p.m.Cox Sports Television9 (Fri.)HAWAII7 p.m.SEC Network +10 (Sat.)HAWAII7 p.m.SEC Network +11 (Sun.)HAWAII6:30 p.m.SEC Network +14 (Wed.)SOUTH ALABAMA6:30 p.m.SEC Network +16 (Fri.)MISSOURI6 p.m.SEC Network +17 (Sat.)MISSOURI6 p.m.SEC Network +23 (Fri.)at Vanderbilt2 p.m.SEC Network +23 (Fri.)at Vanderbilt8 p.m.ESPNU24 (Sat.)at Vanderbilt12 p.m.SEC Network +23 (Fri.)at Vanderbilt7 p.m.SEC Network +24 (Sat.)at Vanderbilt7 p.m.SEC Network +25 (Sun.)at Vanderbilt7 p.m.SEC Network +31 (Sat.)MISSISSIPPI STATE7 p.m.SEC Network +31 (Sat.)MISSISSIPPI STATE7 p.m.SEC Network +33 (Tue.)NICHOLLS6:30 p.m.SEC Network +34 (Tue.)NICHOLLS6:30 p.m.SEC Network +34 (Tue.)NICHOLLS6:30 p.m.SEC Network +35 (Tue.)NICHOLLS6:30	24 (Sat.)	TEXAS	6:30 p.m.	SEC Network +
28 (Wed.) at Southeastern Louisiana6 p.m.Cox Sports TelevisionMarch2 (Fri.)TOLEDO7 p.m.SEC Network +3 (Sat.)SACRED HEART6 p.m.SEC Network +4 (Sun.)SOUTHEASTERN LOUISIANA3 p.m.SEC Network +6 (Tue.)SOUTHERN6:30 p.m.SEC Network +7 (Wed.)at Louisiana-Lafayette6 p.m.Cox Sports Television9 (Fri.)HAWAII7 p.m.SEC Network +10 (Sat.)HAWAII6:30 p.m.SEC Network +11 (Sun.)HAWAII2 p.m.SEC Network +14 (Wed.)SOUTH ALABAMA6:30 p.m.SEC Network +16 (Fri.)MISSOURI6 p.m.SEC Network +17 (Sat.)MISSOURI6 p.m.SEC Network +21 (Wed.)TULANE6:30 p.m.SEC Network +23 (Fri.)at Vanderbilt2 p.m.SEC Network +23 (Fri.)at Vanderbilt7 p.m.Cox Sports Television29 (Thu.)MISSISSIPPI STATE7 p.m.SEC Network +31 (Sat.)MISSISSIPPI STATE7 p.m.SEC Network +31 (Sat.)MISCHOLLS6:30 p.m.SEC Network +31 (Tue.)NICHOLLS6:30 p.m.SEC Network +31 (Tue.)NICHOLLS6:30 p.m.SEC Network +31 (Tue.) <td>25 (Sun.)</td> <td>TEXAS</td> <td>2 p.m.</td> <td>SEC Network +</td>	25 (Sun.)	TEXAS	2 p.m.	SEC Network +
March2 (Fri.)TOLEDO7 p.m.SEC Network +3 (Sat.)SACRED HEART6 p.m.SEC Network +4 (Sun.)SOUTHEASTERN LOUISIANA3 p.m.SEC Network +6 (Tue.)SOUTHERN6:30 p.m.SEC Network +7 (Wed.)at Louisiana-Lafayette6 p.m.Cox Sports Television9 (Fri.)HAWAII7 p.m.SEC Network +10 (Sat.)HAWAII7 p.m.SEC Network +11 (Sun.)HAWAII2 p.m.SEC Network +14 (Wed.)SOUTH ALABAMA6:30 p.m.SEC Network +16 (Fri.)MISSOURI6 p.m.SEC Network +18 (Sun.)MISSOURI6 p.m.SEC Network +21 (Wed.)TULANE6:30 p.m.SEC Network +23 (Fri.)at Vanderbilt7 p.m.SEC Network +23 (Fri.)at Vanderbilt12 p.m.ESPNU24 (Sat.)at Vanderbilt12 p.m.SEC Network +31 (Sat.)MISSISSIPPI STATE7 p.m.SEC Network +31 (Sat.)MISSISSIPPI STATE7 p.m.SEC Network +31 (Sat.)MISSISSIPPI STATE2 p.m.SEC Network +31 (Sat.)MISSISSIPPI STATE2 p.m.SEC Network +31 (Sat.)MISSISSIPPI STATE2 p.m.SEC Network +31 (Sat.)MICHOLLS6:30 p.m.SEC Network +31 (Tue.)NICHOLLS6:30 p.m.SEC Network +31 (Tue.)NICHOLLS6:30 p.m.SEC Network +31 (Tue.)NICHOLLS6:30 p.m	27 (Tue.)	GRAMBLING	6:30 p.m.	SEC Network +
2 (Fri.)TOLEDO7 p.m.SEC Network +3 (Sat.)SACRED HEART6 p.m.SEC Network +4 (Sun.)SOUTHEASTERN LOUISIANA3 p.m.SEC Network +6 (Tue.)SOUTHERN6:30 p.m.SEC Network +7 (Wed.)at Louisiana-Lafayette6 p.m.Cox Sports Television9 (Fri.)HAWAII7 p.m.SEC Network +10 (Sat.)HAWAII6:30 p.m.SEC Network +11 (Sun.)HAWAII2 p.m.SEC Network +14 (Wed.)SOUTH ALABAMA6:30 p.m.SEC Network +16 (Fri.)MISSOURI6 p.m.SEC Network +17 (Sat.)MISSOURI6 p.m.SEC Network +18 (Sun.)MISSOURI2 p.m.SEC Network +23 (Fri.)at Vanderbilt7 p.m.SEC Network +24 (Sat.)at Vanderbilt7 p.m.ESPNU25 (Sun.)at Vanderbilt12 p.m.SEC Network +31 (Sat.)MISSISSIPPI STATE7 p.m.SEC Network +31 (Sat.)MISSISSIPPI STATE7 p.m.SEC Network +31 (Sat.)MISCISSIPPI STATE2 p.m.SEC Network +31 (Sat.)MICHOLLS6:30 p.m.SEC Network +31 (Tue.)NICHOLLS6:30 p.m.SEC Network +<	28 (Wed.)	at Southeastern Louisiana	6 p.m.	Cox Sports Television
3 (Sat.)SACRED HEART6 p.m.SEC Network +4 (Sun.)SOUTHEASTERN LOUISIANA3 p.m.SEC Network +6 (Tue.)SOUTHERN6:30 p.m.SEC Network +7 (Wed.)at Louisiana-Lafayette6 p.m.Cox Sports Television9 (Fri.)HAWAII7 p.m.SEC Network +10 (Sat.)HAWAII6:30 p.m.SEC Network +11 (Sun.)HAWAII2 p.m.SEC Network +14 (Wed.)SOUTH ALABAMA6:30 p.m.SEC Network +16 (Fri.)MISSOURI6 p.m.SEC Network +17 (Sat.)MISSOURI6 p.m.SEC Network +18 (Sun.)MISSOURI2 p.m.SEC Network +21 (Wed.)TULANE6:30 p.m.SEC Network +23 (Fri.)at Vanderbilt2 p.m.SEC Network +24 (Sat.)at Vanderbilt12 p.m.ESPNU24 (Sat.)at Vanderbilt12 p.m.SEC Network +30 (Fri.)MISSISSIPPI STATE7 p.m.SEC Network +31 (Sat.)MISSISSIPPI STATE7 p.m.SEC Network +31 (Sat.)MISSISSIPPI STATE7 p.m.SEC Network +31 (Sat.)MISSISSIPPI STATE2 p.m.SEC Network +31 (Tue.)NICHOLLS6:30 p.m.SEC Network +	Marc	h		
4 (Sun.)SOUTHEASTERN LOUISIANA3 p.m.SEC Network +6 (Tue.)SOUTHERN6:30 p.m.SEC Network +7 (Wed.)at Louisiana-Lafayette6 p.m.Cox Sports Television9 (Fri.)HAWAII7 p.m.SEC Network +10 (Sat.)HAWAII6:30 p.m.SEC Network +11 (Sun.)HAWAII2 p.m.SEC Network +14 (Wed.)SOUTH ALABAMA6:30 p.m.SEC Network +16 (Fri.)MISSOURI6 p.m.SEC Network +16 (Fri.)MISSOURI6 p.m.SEC Network +21 (Wed.)TULANE6:30 p.m.SEC Network +23 (Fri.)at Vanderbilt2 p.m.SEC Network +23 (Fri.)at Vanderbilt7 p.m.ESPNU24 (Sat.)at Vanderbilt12 p.m.ESPNU25 (Sun.)at Vanderbilt12 p.m.SEC Network +30 (Fri.)MISSISSIPPI STATE7 p.m.SEC Network +31 (Sat.)MISSISSIPPI STATE7 p.m.SEC Network +31 (Sat.)MISSISSIPPI STATE7 p.m.SEC Network +31 (Sat.)MISSISSIPPI STATE7 p.m.SEC Network +31 (Sat.)MICHOLLS6:30 p.m.SEC Network +31 (Tue.)NICHOLLS6:30 p.m.SEC Network +51 (Thu.)at Texas A&M7 p.m.SEC Network +	2 (Fri.)	TOLEDO	7 p.m.	SEC Network +
6 (Tue.)SOUTHERN6:30 p.m.SEC Network +7 (Wed.)at Louisiana-Lafayette6 p.m.Cox Sports Television9 (Fri.)HAWAII7 p.m.SEC Network +10 (Sat.)HAWAII6:30 p.m.SEC Network +11 (Sun.)HAWAII2 p.m.SEC Network +14 (Wed.)SOUTH ALABAMA6:30 p.m.SEC Network +16 (Fri.)MISSOURI6:30 p.m.SEC Network +16 (Fri.)MISSOURI6 p.m.SEC Network +17 (Sat.)MISSOURI6 p.m.SEC Network +18 (Sun.)MISSOURI2 p.m.SEC Network +21 (Wed.)TULANE6:30 p.m.SEC Network +23 (Fri.)at Vanderbilt8 p.m.ESPNU24 (Sat.)at Vanderbilt7 p.m.SEC Network +25 (Sun.)at Vanderbilt12 p.m.SEC Network +30 (Fri.)MISSISSIPPI STATE7 p.m.SEC Network +31 (Sat.)MISSISSIPPI STATE7 p.m.SEC Network +31 (Sat.)MISSISSIPPI STATE2 p.m.SEC Network +31 (Tue.)NICHOLLS6:30 p.m.SEC Network +51 (Thu.)at Texas A&M7 p.m.SEC Network +	3 (Sat.)	SACRED HEART	6 p.m.	SEC Network +
7 (Wed.) at Louisiana-Lafayette6 p.m.Cox Sports Television9 (Fri.)HAWAII7 p.m.SEC Network +10 (Sat.)HAWAII6:30 p.m.SEC Network +11 (Sun.)HAWAII2 p.m.SEC Network +14 (Wed.)SOUTH ALABAMA6:30 p.m.SEC Network +16 (Fri.)MISSOURI6 p.m.SEC Network +16 (Fri.)MISSOURI6 p.m.SEC Network +18 (Sun.)MISSOURI2 p.m.SEC Network +21 (Wed.)TULANE6:30 p.m.SEC Network +23 (Fri.)at Vanderbilt8 p.m.ESPNU24 (Sat.)at Vanderbilt12 p.m.SEC Network +27 (Tue.)Louisiana-Lafayette %7 p.m.Cox Sports Television29 (Thu.)MISSISSIPPI STATE7 p.m.SEC Network +31 (Sat.)MISSISSIPPI STATE7 p.m.SEC Network +31 (Sat.)MICHOLLS6:30 p.m.SEC Network +5 (Thu.)at Texas A&M7 p.m.SEC Network +	4 (Sun.)	SOUTHEASTERN LOUISIANA	3 p.m.	SEC Network +
9 (Fri.)HAWAII7 p.m.SEC Network +10 (Sat.)HAWAII6:30 p.m.SEC Network +11 (Sun.)HAWAII2 p.m.SEC Network +14 (Wed.)SOUTH ALABAMA6:30 p.m.SEC Network +16 (Fri.)MISSOURI6:30 p.m.SEC Network +16 (Fri.)MISSOURI6 p.m.SEC Network +17 (Sat.)MISSOURI6 p.m.SEC Network +18 (Sun.)MISSOURI2 p.m.SEC Network +21 (Wed.)TULANE6:30 p.m.SEC Network +23 (Fri.)at Vanderbilt8 p.m.ESPNU24 (Sat.)at Vanderbilt12 p.m.ESPNU25 (Sun.)at Vanderbilt12 p.m.ESPNU25 (Sun.)at Vanderbilt12 p.m.SEC Network +30 (Fri.)MISSISSIPPI STATE7 p.m.SEC Network +31 (Sat.)MISSISSIPPI STATE7 p.m.SEC Network +3 (Tue.)NICHOLLS6:30 p.m.SEC Network +5 (Thu.)at Texas A&M7 p.m.SEC Network +	6 (Tue.)	SOUTHERN	6:30 p.m.	SEC Network +
10 (Sat.)HAWAII6:30 p.m.SEC Network +11 (Sun.)HAWAII2 p.m.SEC Network +14 (Wed.)SOUTH ALABAMA6:30 p.m.SEC Network +16 (Fri.)MISSOURI6:30 p.m.SEC Network +16 (Fri.)MISSOURI6 p.m.SEC Network +17 (Sat.)MISSOURI6 p.m.SEC Network +18 (Sun.)MISSOURI2 p.m.SEC Network +21 (Wed.)TULANE6:30 p.m.SEC Network +23 (Fri.)at Vanderbilt8 p.m.ESPNU24 (Sat.)at Vanderbilt7:30 p.m.ESPNU25 (Sun.)at Vanderbilt12 p.m.SEC Network +29 (Thu.)MISSISSIPPI STATE7 p.m.SEC Network +30 (Fri.)MISSISSIPPI STATE7 p.m.SEC Network +31 (Sat.)MISSISSIPPI STATE2 p.m.SEC Network +3 (Tue.)NICHOLLS6:30 p.m.SEC Network +5 (Thu.)at Texas A&M7 p.m.SEC Network +	7 (Wed.)	at Louisiana-Lafayette	6 p.m.	Cox Sports Television
11 (Sun.)HAWAII2 p.m.SEC Network +14 (Wed.)SOUTH ALABAMA6:30 p.m.SEC Network +16 (Fri.)MISSOURI6:30 p.m.SEC Network17 (Sat.)MISSOURI6 p.m.SEC Network +18 (Sun.)MISSOURI2 p.m.SEC Network +21 (Wed.)TULANE6:30 p.m.SEC Network +23 (Fri.)at Vanderbilt8 p.m.ESPNU24 (Sat.)at Vanderbilt7:30 p.m.ESPNU25 (Sun.)at Vanderbilt12 p.m.Cox Sports Television29 (Thu.)MISSISSIPPI STATE7 p.m.SEC Network +31 (Sat.)MISSISSIPPI STATE7 p.m.SEC Network +3 (Tue.)NICHOLLS6:30 p.m.SEC Network +5 (Thu.)at Texas A&M7 p.m.SEC Network +	9 (Fri.)	HAWAII	7 p.m.	SEC Network +
14 (Wed.)SOUTH ALABAMA6:30 p.m.SEC Network +16 (Fri.)MISSOURI6:30 p.m.SEC Network17 (Sat.)MISSOURI6 p.m.SEC Network18 (Sun.)MISSOURI2 p.m.SEC Network +21 (Wed.)TULANE6:30 p.m.SEC Network +23 (Fri.)at Vanderbilt8 p.m.ESPNU24 (Sat.)at Vanderbilt7:30 p.m.ESPNU25 (Sun.)at Vanderbilt12 p.m.Cox Sports Television29 (Thu.)MISSISSIPPI STATE7 p.m.SEC Network +30 (Fri.)MISSISSIPPI STATE7 p.m.SEC Network +31 (Sat.)MISSISSIPPI STATE2 p.m.SEC Network +3 (Tue.)NICHOLLS6:30 p.m.SEC Network +5 (Thu.)at Texas A&M7 p.m.SEC Network +	10 (Sat.)	HAWAII	6:30 p.m.	SEC Network +
16 (Fri.)MISSOURI6:30 p.m.SEC Network17 (Sat.)MISSOURI6 p.m.SEC Network18 (Sun.)MISSOURI2 p.m.SEC Network +21 (Wed.)TULANE6:30 p.m.SEC Network +23 (Fri.)at Vanderbilt8 p.m.ESPNU24 (Sat.)at Vanderbilt7:30 p.m.ESPNU25 (Sun.)at Vanderbilt12 p.m.Cox Sports Television29 (Thu.)MISSISSIPPI STATE7 p.m.SEC Network +30 (Fri.)MISSISSIPPI STATE7 p.m.SEC Network +31 (Sat.)MISSISSIPPI STATE2 p.m.SEC Network +3 (Tue.)NICHOLLS6:30 p.m.SEC Network +5 (Thu.)at Texas A&M7 p.m.SEC Network +	11 (Sun.)	HAWAII	2 p.m.	SEC Network +
17 (Sat.)MISSOURI6 p.m.SEC Network18 (Sun.)MISSOURI2 p.m.SEC Network +21 (Wed.)TULANE6:30 p.m.SEC Network +23 (Fri.)at Vanderbilt8 p.m.ESPNU24 (Sat.)at Vanderbilt7:30 p.m.ESPNU25 (Sun.)at Vanderbilt12 p.m.ESPNU25 (Sun.)at Vanderbilt12 p.m.Cox Sports Television29 (Thu.)Louisiana-Lafayette %7 p.m.Cox Sports Television29 (Thu.)MISSISSIPPI STATE7 p.m.SEC Network +30 (Fri.)MISSISSIPPI STATE7 p.m.SEC Network +31 (Sat.)MISSISSIPPI STATE2 p.m.SEC Network +3 (Tue.)NICHOLLS6:30 p.m.SEC Network +5 (Thu.)at Texas A&M7 p.m.SEC Network +	14 (Wed.)	SOUTH ALABAMA	6:30 p.m.	SEC Network +
18 (Sun.)MISSOURI2 p.m.SEC Network +21 (Wed.)TULANE6:30 p.m.SEC Network +23 (Fri.)at Vanderbilt8 p.m.ESPNU24 (Sat.)at Vanderbilt7:30 p.m.ESPNU25 (Sun.)at Vanderbilt12 p.m.ESPNU25 (Sun.)at Vanderbilt12 p.m.ESPNU27 (Tue.)Louisiana-Lafayette %7 p.m.Cox Sports Television29 (Thu.)MISSISSIPPI STATE7 p.m.SEC Network +30 (Fri.)MISSISSIPPI STATE7 p.m.SEC Network +31 (Sat.)MISSISSIPPI STATE2 p.m.SEC Network +3 (Tue.)NICHOLLS6:30 p.m.SEC Network +5 (Thu.)at Texas A&M7 p.m.SEC Network +	16 (Fri.)	MISSOURI	6:30 p.m.	SEC Network
21 (Wed.) TULANE6:30 p.m.SEC Network +23 (Fri.) at Vanderbilt8 p.m.ESPNU24 (Sat.) at Vanderbilt7:30 p.m.ESPNU25 (Sun.) at Vanderbilt12 p.m.ESPNU25 (Sun.) at Vanderbilt12 p.m.Cox Sports Television29 (Thu.) MISSISSIPPI STATE7 p.m.SEC Network +30 (Fri.) MISSISSIPPI STATE7 p.m.SEC Network +31 (Sat.) MISSISSIPPI STATE2 p.m.SEC Network +3 (Tue.) NICHOLLS6:30 p.m.SEC Network +5 (Thu.) at Texas A&M7 p.m.SEC Network +	17 (Sat.)	MISSOURI	6 p.m.	SEC Network
23 (Fri.)at Vanderbilt8 p.m.ESPNU24 (Sat.)at Vanderbilt7:30 p.m.ESPNU25 (Sun.)at Vanderbilt12 p.m.ESPNU25 (Sun.)at Vanderbilt12 p.m.Cox Sports Television27 (Tue.)Louisiana-Lafayette %7 p.m.Cox Sports Television29 (Thu.)MISSISSIPPI STATE7 p.m.SEC Network30 (Fri.)MISSISSIPPI STATE7 p.m.SEC Network +31 (Sat.)MISSISSIPPI STATE2 p.m.SEC Network +3 (Tue.)NICHOLLS6:30 p.m.SEC Network +5 (Thu.)at Texas A&M7 p.m.SEC Network	18 (Sun.)	MISSOURI	2 p.m.	SEC Network +
24 (Sat.)at Vanderbilt7:30 p.m.ESPNU25 (Sun.)at Vanderbilt12 p.m.ESPN227 (Tue.)Louisiana-Lafayette %7 p.m.Cox Sports Television29 (Thu.)MISSISSIPPI STATE7 p.m.SEC Network30 (Fri.)MISSISSIPPI STATE7 p.m.SEC Network +31 (Sat.)MISSISSIPPI STATE2 p.m.SEC Network +3 (Tue.)NICHOLLS6:30 p.m.SEC Network +5 (Thu.)at Texas A&M7 p.m.SEC Network	21 (Wed.)	TULANE	6:30 p.m.	SEC Network +
25 (Sun.) at Vanderbilt12 p.m.ESPN227 (Tue.) Louisiana-Lafayette %7 p.m.Cox Sports Television29 (Thu.) MISSISSIPPI STATE7 p.m.SEC Network30 (Fri.) MISSISSIPPI STATE7 p.m.SEC Network +31 (Sat.) MISSISSIPPI STATE2 p.m.SEC Network +April3 (Tue.) NICHOLLS6:30 p.m.SEC Network +5 (Thu.) at Texas A&M7 p.m.SEC Network +	23 (Fri.)	at Vanderbilt	8 p.m.	ESPNU
27 (Tue.)Louisiana-Lafayette %7 p.m.Cox Sports Television29 (Thu.)MISSISSIPPI STATE7 p.m.SEC Network30 (Fri.)MISSISSIPPI STATE7 p.m.SEC Network +31 (Sat.)MISSISSIPPI STATE2 p.m.SEC Network +April3 (Tue.)NICHOLLS6:30 p.m.SEC Network +5 (Thu.)at Texas A&M7 p.m.SEC Network +	24 (Sat.)	at Vanderbilt	7:30 p.m.	ESPNU
29 (Thu.) MISSISSIPPI STATE 7 p.m. SEC Network 30 (Fri.) MISSISSIPPI STATE 7 p.m. SEC Network + 31 (Sat.) MISSISSIPPI STATE 2 p.m. SEC Network + April 3 (Tue.) NICHOLLS 6:30 p.m. SEC Network + 5 (Thu.) at Texas A&M 7 p.m. SEC Network +	25 (Sun.)	at Vanderbilt	12 p.m.	ESPN2
30 (Fri.) MISSISSIPPI STATE 7 p.m. SEC Network + 31 (Sat.) MISSISSIPPI STATE 2 p.m. SEC Network + April 3 (Tue.) NICHOLLS 6:30 p.m. SEC Network + 5 (Thu.) at Texas A&M 7 p.m. SEC Network	27 (Tue.)	Louisiana-Lafayette %	7 p.m.	Cox Sports Television
31 (Sat.)MISSISSIPPI STATE2 p.m.SEC Network +April3 (Tue.)NICHOLLS6:30 p.m.SEC Network +5 (Thu.)at Texas A&M7 p.m.SEC Network	29 (Thu.)	MISSISSIPPI STATE	•	SEC Network
April3 (Tue.)NICHOLLS6:30 p.m.SEC Network +5 (Thu.)at Texas A&M7 p.m.SEC Network	30 (Fri.)	MISSISSIPPI STATE	7 p.m.	SEC Network +
3 (Tue.) NICHOLLS 6:30 p.m. SEC Network + 5 (Thu.) at Texas A&M 7 p.m. SEC Network	31 (Sat.)	MISSISSIPPI STATE	2 p.m.	SEC Network +
5 (Thu.) at Texas A&M 7 p.m. SEC Network	April			
•	3 (Tue.)	NICHOLLS	6:30 p.m.	SEC Network +
6 (Fri.) at Texas A&M 6 p.m. SEC Network	5 (Thu.)	at Texas A&M	7 p.m.	SEC Network
· · · · · · · · · · · · · · · · · · ·	6 (Fri.)	at Texas A&M	6 p.m.	SEC Network

2 p.m.

SEC Network +

10 (Tue.)	LOUISIANA TECH	6:30 p.m.	SEC Network +
13 (Fri.)	TENNESSEE	7 p.m.	SEC Network +
14 (Sat.)	TENNESSEE	6:30 p.m.	SEC Network +
15 (Sun.)	TENNESSEE	4 p.m.	SEC Network
18 (Wed.)	at Tulane	6:30 p.m.	Network TBA
20 (Fri.)	at South Carolina	6 p.m.	SEC Network +
21 (Sat.)	at South Carolina	3 p.m.	SEC Network +
22 (Sun.)	at South Carolina	12:30 p.m.	SEC Network +
24 (Tue.)	LAMAR	6:30 p.m.	SEC Network +
26 (Thu.)	at Ole Miss	7 p.m.	SEC Network
27 (Fri.)	at Ole Miss	6:30 p.m.	SEC Network +
28 (Sat.)	at Ole Miss	7 p.m.	ESPNU
May			
4 (Fri.)	ARKANSAS	7 p.m.	SEC Network +
5 (Sat.)	ARKANSAS	7 p.m.	SEC Network
6 (Sun.)	ARKANSAS	2 p.m.	SEC Network +
9 (Wed.)	McNEESE STATE	6:30 p.m.	SEC Network +
11 (Fri.)	ALABAMA	7 p.m.	SEC Network +
12 (Sat.)	ALABAMA	7 p.m.	SEC Network
13 (Sun.)	ALABAMA	2 p.m.	SEC Network +
15 (Tue.)	NORTHWESTERN STATE	6:30 p.m.	SEC Network +
17 (Thu.)	at Auburn	6 p.m.	SEC Network +
18 (Fri.)	at Auburn	6 p.m.	SEC Network +
19 (Sat.)	at Auburn	1 p.m.	SEC Network +
22-27	SEC Tournament	Hoover, Ala.	SEC Network/ESPN2
June			
1-3/4	NCAA Regional Tournament	Site TBA	ESPN Networks
8-10/9-11	NCAA Super Regional Series	Site TBA	ESPN Networks
16-26/27	College World Series	Omaha, Neb.	ESPN Networks
All times a	re Central and subject to char	ige.	

All times are Central and subject to change.

Home games are indicated in ALL CAPS.

SEC Network + - Online telecast available at SECNetwork.com & the WatchESPN app

% - Wally Pontiff Jr. Foundation Classic (Shrine on Airline – Metairie, La.)

The Tigers celebrate their 2017 NCAA Super Regional title.



2018 | SII Reservable Numerical Roster

20	18 LSU Base	edali r	NUM	erical	Roste	r		
NO.	NAME	POS.	B-T	HT.	WT.	CL.	EXP.	HOMETOWN (HIGH SCHOOL/PREVIOUS SCHOOL)
2	Daniel Cabrera	OF/LHP	L-L	6-1	187	Fr.	HS	Baton Rouge, La. (Parkview Baptist HS)
3	Hal Hughes	INF	R-R	5-11	171	Fr.	HS	Norman, Okla. (Norman North HS)
4	Josh Smith	INF	L-R	5-10	174	So.	1L	Greenwell Springs, La. (Catholic HS)
5	Jake Slaughter	INF	R-R	6-2	217	So.	1L	Choudrant, La. (Ouachita Christian HS)
7	Hunter Feduccia	C	L-R	6-2	196	Jr.	JC	Lake Charles, La. (Barbe HS/LSU-Eunice)
8	Antoine Duplantis	OF	L-L	5-11	182	Jr.	2L	Lafayette, La. (Lafayette HS)
9	Zach Watson	OF	R-R	6-0	164	So.	1L	Ruston, La. (West Ouachita HS)
10	Eric Walker	RHP	R-R	6-0	183	So.	1L	Arlington, Texas (Arlington Martin HS)
13	Nick Coomes	INF/C	R-R	5-11	202	Sr.	1L	Baton Rouge, La. (Catholic HS/LSU-Eunice)
16	Brandt Broussard	INF	R-R	5-10	165	Jr.	JC	Baton Rouge, La. (University HS/Delgado CC)
17	Chris Reid	INF	L-R	5-9	182	Jr.	2L	Baton Rouge, La. (St. Michael HS)
18	Austin Bain	RHP	R-R	6-1	190	Sr.	3L	Geismar, La. (Dutchtown HS)
20	Braden Doughty	C	R-R	6-1	175	Fr.	HS	Denham Springs, La. (Denham Springs HS)
21	Nick Storz	RHP/DH	R-R	6-6	257	Fr.	HS	Brooklyn, N.Y. (Poly Prep Country Day HS)
23	Nick Webre	OF	L-R	5-10	193	Fr.	HS	Youngsville, La. (Teurlings Catholic HS)
24	Beau Jordan	OF	R-R	5-9	214	Sr.	3L	Lake Charles, La. (Barbe HS)
25	Bryce Jordan	INF/C	R-R	5-9	214	Jr.	2L	Lake Charles, La. (Barbe HS)
26	AJ Labas	RHP	R-R	6-3	217	Fr.	HS	Fleming Island, Fla. (Trinity Christian HS)
27	Matthew Beck	RHP	R-R	6-7	235	So.	1L	Alexandria, La. (Alexandria HS)
28	Devin Fontenot	RHP	R-R	6-1	180	Fr.	HS	The Woodlands, Texas (The Woodlands HS)
29	Nick Bush	LHP	L-L	6-1	196	So.	1L	Leesburg, Ga. (Lee County HS)
30	Trent Vietmeier	RHP	R-R	6-3	217	Fr.	HS	Pittsburgh, Pa. (Montour HS)
32	Taylor Petersen	LHP	L-L	6-1	183	Jr.	JC	Gilbert, Ariz. (Highland HS/Chandler-Gilbert CC)
35	Clay Moffitt	RHP	R-R	6-4	241	Jr.	JC	Baton Rouge, La. (Catholic HS/LSU-Eunice)
37	Will Reese	RHP	R-R	6-4	198	So.	1L	Leesville, La. (Anacoco HS)
38	Zack Hess	RHP	R-R	6-6	218	So.	1L	Forest, Va. (Liberty Christian Academy)
40	John Kodros	LHP	L-L	6-4	170	Fr.	HS	Coppell, Texas (Coppell HS)
41	Caleb Gilbert	RHP	R-R	6-2	200	Jr.	2L	Hoover, Ala. (Hoover HS)
43	Todd Peterson	RHP	R-R	6-5	220	So.	1L	Lake Mary, Fla. (Lake Mary HS)
44	Matt Schroer	RHP	R-R	6-4	215	Fr.	HS	Phoenix, Ariz. (Arcadia HS)
47	Brandon Nowak	LHP	L-L	6-4	184	Jr.	JC	Chicago, III. (Notre Dame College Prep/Oakton CC)
49	Cam Sanders	RHP	R-R	6-2	172	Jr.	JC	Thibodaux, La. (E.D. White HS/NW Florida State CC)
52	Ma'Khail Hilliard	RHP	R-R	6-0	156	Fr.	HS	Central, La. (Central HS)

- Coaching Staff

 1
 Paul Mainieri, Head Coach (Florida International, 1980 12th season at LSU)

 34
 Alan Dunn, Associate Head Coach/Pitching Coach (Alabama-Birmingham, 1991 7th season at LSU)

 39
 Nolan Cain, Assistant Coach/Recruiting Coordinator (LSU, 2009 5th season at LSU)

 14
 Sean Ochinko, Volunteer Assistant Coach/Hitting Coach (LSU, 2017 2nd season at LSU)

 6
 Leon Landry, Undergraduate Assistant Coach

 Misch Cibbe, Directer of Blover, Development (LSU, 2014 2rd coacon at LSU)

- Micah Gibbs, Director of Player Development (LSU, 2014 3rd season at LSU) Nate Fury, Coordinator of Operations (LSU, 2014 2nd season at LSU) Travis Roy, Strength & Conditioning Coach (LSU, 2012 3rd season at LSU)

Pronunciation Guide

COOMS
DOTE-ee
fuh-DEW-shuh
FONT-uh-know
muh-KAIL
COH-drose
LAY-biss
muh-NAIR-ee
SCHRO-er
VETT-myer
WEBB



Facts About LSU

University Facts

_	
<u> </u>	
- 1	
20	
\mathbf{n}	
0	

onition sity 1 dots	
Location	Baton Rouge, La. (State Capital)
Founded	1860
Enrollment	30,099
Nickname	Fighting Tigers
Colors	Purple (PMS 267) and Gold (PMS 123)
Mascot	Mike VII (Live Bengal Tiger)
Stadium	Alex Box Stadium, Skip Bertman Field
Year Opened	2009
Capacity	10,326
Dimensions	LF—330; LC—365; CF—405; RC—365; RF—330
Playing Surface	Natural Grass
Conference	Southeastern (Western Division)
	Location Founded Enrollment Nickname Colors Mascot Stadium Year Opened Capacity Dimensions Playing Surface

University Administration

President/Chancellor

Faculty Representative

Dr. F. King Alexander (St. Lawrence, 1987) Dr. Bill DeMastes (Georgia, 1979)

Joe Alleva (Lehigh, 1975)

Bo Bahnsen (LSU, 1982)

Miriam Segar (LSU, 1994)

Ronnie Haliburton (LSU, 1990)

Michael Bonnette (LSU, 1993)

Brian Broussard (LSU, 1993)

Emmett David (LSU, 1982)

Kevin Wagner (LSU, 1980) Neal Lamonica (LSU, 1998)

Matt Shanklin (UNCW, 1988)

Blair Napolitano (LSU, 2005) Wendy Nall (Southeastern La., 2000)

Michael Bonnette (LSU, 1993) Bill Franques (LSU, 1985) Kent Lowe (LSU-Shreveport, 1979)

Judy Willson (Geneva, 1988) Brandon Berrio (LSU, 2015) Chelsey Chamberlain (Pacific, 2012)

Pam LeBlanc

Bill Franques 225-578-8226 225-578-2527 225-241-4359 wfranqu@lsu.edu

www.LSUsports.net 225-578-4149

Athletics Administration Building Baton Rouge, LA 70803

Lindsey Thompson (Bowling Green, '15)

Jason Feirman (LSU, '00) PJ Odom (Miss. State, '05)

Stephanie Lyles (LSU, '10) Steve Franz (LSU, '93) Chris Parent (LSU, '15)

Chris Blair (Lander, 1997)

Todd Politz (LSU, 1999)

Clint Self (LSU, '15)

David Taylor (UTEP, 1999)

Robert Munson (Louisiana Tech, 2000)

Mark Ewing (LSU, 1978)

Verge Ausberry (LSU, 1990)

Athletic Department

Vice Chancellor/Director of Athletics **Deputy Director of Athletics** Sr. Assoc. AD/Compliance, Planning Sr. Assoc. AD/Business Operations Sr. Assoc. AD/Sr. Woman Administrator Sr. Assoc. AD/Facilities Management Sr. Assoc. AD/External Affairs Assoc. AD/Communications Assoc. AD/Ticket Manager Assoc. AD/Facilities, Project Development Assistant AD/Television Operations Assistant AD/Fiscal Operations Assistant AD/Marketing Assistant AD/Game Management Assistant AD/Compliance Assistant AD/Human Resources

Communications

Associate AD/Communications	
Senior Associate SID (Baseball)	
Senior Associate SID	
Associate SID	
Assistant SID	
Assistant SID	
Administrative Specialist	

Media Information

Baseball SID
SID Office Phone
Franques' Office Phone
Franques' Cell Phone
Franques' Email Address
LSU Website
Press Row Phone
SID Mailing Address

Creative Services

Executive Director	
Creative Services Manager	
Graphic Design Coordinator	
Graphic Design Coordinator	
Graphic Design Coordinator	
Staff Photographer	
Staff Photographer	

LSU Sports Radio Network

Director of Broadcasting

LSU Sports Productions

Director of Media Productions	David Landry (LSU, 1990)
Production Coordinator	Lee Scioneaux (LSU, 1990)
Production Specialist	Andrew Franzella (LSU, 2014)

Interactive

Director of Multimedia



Ticket Office

Phone/Toll-Free	225.578.2184	1-800-960-8587
Fax/E-mail	225.578.3344	tickets@lsu.edu

Baseball Facts

Baseball Office	225.578.4148
Fax	225.578.4066
Press Box	225.578.4149
E-Mail	vrobert@lsu.edu
Head Coach	Paul Mainieri
Alma Mater	Florida International, 1980
LSU Record	512-202-3 (.716, 11 seasons)
Career Record	1376-694-8 (.664, 35 seasons)
2017 Record/SEC Record:	52-20/21-9 (SEC Champions)
2017 Postseason	SEC Tournament Champions;
	NCAA College World Series Runners-up
Lettermen Returning/Lost	16/16
Players w/Starting Exp. Returning/Lost	8/8
Pitchers Returning/Lost	8/8

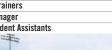
Coaching Staff

POSITION	NAME	ALMA MATER	YEAR AT LSU
Head Coach	Paul Mainieri	Florida International, 1980	12th
Pitching Coach	Alan Dunn	UAB, 1991	7th
Assistant Coach	Nolan Cain	LSU, 2009	5th
Volunteer Coach	Sean Ochinko	LSU, 2017	2nd
Coord. of Operations	Nate Fury	LSU, 2014	2nd
Director of Player Development	Micah Gibbs	LSU, 2014	3rd
Strength Coach	Travis Roy	LSU, 2012	3rd
Student Asst. Coach	Leon Landry		


Support Staff

Academic Advisor	Kirstin DeFusco
Athletic Trainer	Cory Couture
Video Coordinator	Jamie Tutko
Equipment Managers	Matthew Montgomery, Ricky
	Smith, Trent Forshag, Bryce
	Shelton, Chad Naccari, Ryan Key,
	ZJ Buster
AL 1 1 7 1	K I FIL O

Student Trainers Office Manager Office Student Assistants







Paul Mainieri and the Tigers have 483 wins since 2008, the most in the nation in that span.

A PROGRAM OF EXCELLENCE

DEAN

34

The 2009 Tigers won 15 of their final 16 games en route to the National Championship.

	LSU ALL-TIME W-L-T RECORD	2550-1572-31 (.618; beginning in 1893)			
6	NCAA NATIONAL Championships	8 NCAA SUPER REGIONAL TITLES			
	1991, 1993, 1996, 1997, 2000, 2009	2000, 2003, 2004, 2008, 2009, 2013, 2015, 2017			
18	COLLEGE WORLD SERIES RECORD: APPEARANCES 40-27 (.597)	13 NCAA SUPER REGIONAL 10 TIMES AS HOST SITE RECORD: 18-12 (.600) APPEARANCES AT-HOME RECORD: 17-7 (.708)			
	1986, 1987, 1989, 1990, 1991, 1993, 1994, 1996, 1997, 1998 2000, 2003, 2004, 2008, 2009, 2013, 2015, 2017	1999, 2000, 2001, 2002, 2003, 2004, 2008 2009, 2012, 2013, 2015, 2016, 2017			
10	NCAA TOURNAMENT RECORD: NATIONAL SEEDS 152-61 (.714)	SEC CHAMPIONSHIPS RECORD: 953-754-9 (.558)			
	2000 (#2), 2003 (#2), 2008 (#7), 2009 (#3), 2012 (#7) 2013 (#4), 2014 (#8), 2015 (#2), 2016 (#8), 2017 (#4)	1939, 1943, 1946, 1961, 1975, 1986, 1990, 1991, 1992, 1993, 1996,1997 2003, 2009, 2012, 2015, 2017			
23	NCAA REGIONAL TITLES	19 SEC WESTERN DIVISION CHAMPIONSHIPS			
	6, 1987, 1989, 1990, 1991, 1993, 1994, 1996, 1997, 1998, 1999 1, 2002, 2003, 2004,2008, 2009, 2012, 2013, 2015, 2016, 2017	1961, 1975, 1985, 1992, 1993, 1994, 1996, 1997, 1998 2000, 2001, 2003, 2005, 2008, 2009, 2012, 2013, 2015, 2017			
30	NCAA REGIONAL 25 TIMES AS HOST SITE RECORD: 94-22 (.810) APPEARANCES AT-HOME RECORD: 83-17 (.830)	12SEC TOURNAMENT CHAMPIONSHIPSRECORD: 81-40 (.669)			
	'5, '85, '86, '87, '89, '90, '91, '92, '93, '94, '95, '96, '97, '98, '99 IO, '01, '02, '03, '04, '05, '08, '09, '10, '12, '13, '14, '15, '16, '17	1986, 1990, 1992, 1993, 1994 2000, 2008, 2009, 2010, 2013, 2014, 2017			

2018 BASEBALL OFFICIAL YEARBOOK



Ben McDonald 1989 Golden Spikes Award 2008 College Baseball Hall of Fame Inductee



Lloyd Peever 1992 National Player of the Year



Todd Walker 1992 National Freshman of the Year 2009 College Baseball Hall of Fame Inductee



Russ Johnson 1994 SEC Player of the Year



Brett Laxton 1993 National Freshman of the Year



Eddy Furniss 1998 National Player of the Year 2010 College Baseball Hall of Fame Inductee




Brad Cresse 2000 Johnny Bench Award



Mike Fontenot 2000 National Freshman of the Year



Lane Mestepey 2001 National Freshman of the Year



Aaron Hill 2003 SEC Player of the Year



Jon Zeringue 2004 SEC Player of the Year



Louis Coleman 2009 SEC Pitcher of the Year



Raph Rhymes 2012 SEC Player of the Year



Alex Bregman 2013 Brooks Wallace Award 2013 National Freshman of the Year



Aaron Nola 2014 National Pitcher of the Year 2014 and 2013 SEC Pitcher of the Year



Alex Lange 2015 National Freshman Pitcher of the Year

United States Olympic Head Coach Skip Bertman - 1996 Bronze Medal Team

United States Olympic Medalists RHP Kurt Ainsworth - 2000 Gold Medal 2B Warren Morris - 1996 Bronze Medal SS Jason Williams - 1996 Bronze Medal RHP Ben McDonald - 1988 Gold Medal

National Coach of the Year Skip Bertman - 1986, 1991, 1993, 1996, 1997, 2000 Paul Mainieri - 2008, 2009, 2015 National Player of the Year RHP Ben McDonald - 1989 RHP Lloyd Peever - 1992 1B Eddy Furniss - 1998

National Freshman of the Year

2B Todd Walker - 1992 RHP Brett Laxton - 1993 2B Mike Fontenot - 2000 LHP Lane Mestepey - 2001 SS Alex Bregman - 2013 RHP Alex Lange - 2015

National Pitcher of the Year RHP Aaron Nola - 2014 Brooks Wallace Award SS Alex Bregman - 2013

Southeastern Conference Player/Pitcher

of the Year 2B Todd Walker - 1993 SS Russ Johnson - 1994 1B Eddy Furniss - 1996 SS Aaron Hill - 2003 OF Jon Zeringue - 2004 RHP Louis Coleman - 2009 OF Raph Rhymes - 2012 RHP Aaron Nola - 2013 27 First-Team All-Americans in the Past 30 Seasons

OF Greg Deichmann was a 2017 firstteam All-American and the second-round selection of the Oakland Athletics in the '17 MLB Draft.

INTRO

LSU has produced 59 big-leaguers since 1987, including MLB All-Stars Albert Belle, Paul Byrd, Brian Wilson, Brad Hawpe, Aaron Hill, DJ LeMahieu and Will Harris.

LSU Year-by-Year Team Batting Statistics (since 1984)

YEAR	(W-L-T)	G	AB	R	Тн	2B	3B	HR	RBI	SB-ATT	SLG	OBP	AVG
1984	(32-23-0)	55	1606	309	443	76	20	51	263	92-139	.443	NA	.276
1985	(41-18-0)	59	1883	412	557	102	17	63	343	108-145	.468	NA	.296
1986	(55-14-0)	69	2272	542	696	135	27	83	455	153-188	.499	NA	.306
1987	(49-19-0)	68	2178	509	619	104	18	76	434	156-208	.453	.425	.284
1988	(39-21-0)	60	1823	390	490	92	19	41	331	69-104	.408	.443	.269
1989	(55-17-0)	72	2424	566	723	144	26	62	494	113-142	.456	.461	.298
1990	(54-19-0)	73	2480	587	807	156	27	63	515	95-135	.486	.470	.325
1991	(55-18-0)	73	2366	547	488	138	18	85	488	84-123	.478	.446	.297
1992	(50-16-0)	66	2261	509	681	132	17	67	438	125-159	.464	.447	.301
1993	(53-17-1)	71	2385	603	737	152	37	85	527	122-151	.511	.414	.309
1994	(46-20-0)	66	2273	504	659	124	15	87	439	116-142	.473	.394	.290
1995	(47-18-0)	65	2259	506	680	146	21	81	458	95-128	.492	.397	.301
1996	(52-15-0)	67	2384	648	759	143	18	131	585	99-120	.558	.419	.318
1997	(57-13-0)	70	2509	673	791	146	11	188	632	71-99	.607	.412	.315
1998	(48-19-0)	67	2314	583	692	132	12	157	542	64-85	.570	.409	.299
1999	(41-24-1)	66	2317	556	699	122	14	104	502	77-101	.501	.406	.302
2000	(52-17-0)	69	2542	652	864	194	16	96	598	73-94	.542	.432	.340
2001	(44-22-1)	67	2372	574	754	137	10	98	514	90-115	.508	.417	.318
2002	(44-22)	66	2333	441	705	123	20	65	410	71-90	.456	.378	.302
2003	(45-22-1)	68	2461	524	777	147	19	85	477	59-78	.495	.386	.316
2004	(46-19)	65	2376	515	791	144	15	79	472	44-57	.506	.400	.333
2005	(40-22)	62	2223	437	660	133	14	80	397	37-49	.477	.379	.297
2006	(35-24)	59	1966	342	564	107	18	61	307	40-55	.453	.368	.287
2007	(29-26-1)	56	1844	278	472	81	13	40	250	63-93	.379	.331	.256
2008	(49-19-1)	69	2485	538	761	148	28	100	488	95-120	.509	.382	.306
2009	(56-17)	73	2486	575	783	141	19	107	532	114-156	.516	.405	.315
2010	(41-22)	63	2264	497	723	124	24	78	453	75-104	.499	.406	.319
2011	(36-20)	56	1861	388	563	106	13	34	345	84-119	.428	.383	.303
2012	(47-18)	65	2209	397	630	106	12	42	368	41-74	.401	.368	.285
2013	(57-11)	68	2366	439	722	128	16	47	394	54-80	.432	.389	.305
2014	(46-16-1)	63	2098	394	602	117	14	41	361	49-74	.415	.367	.287
2015	(54-12)	66	2429	451	762	146	23	51	415	130-166	.456	.377	.314
2016	(45-21)	66	2283	426	674	110	21	46	374	95-137	.422	.385	.295
2017	(52-20)	72	2425	482	702	120	12	69	448	78-107	.434	.384	.289

LSU Year-by-Year Team Pitching Statistics (since 1984)

YEAR	(W-L-T)	G	IP	CG	SHO	SV	Н	R	ER	BB	S0	OPP AVG	ERA
1984	(32-23-0)	55	433.0	12	3	10	439	272	199	206	359	.259	4.13
1985	(41-18-0)	59	484.2	10	3	9	452	273	221	245	442	.247	4.11
1986	(55-14-0)	69	579.0	10	5	17	511	303	245	291	541	.236	3.81
1987	(49-19-0)	68	577.1	13	8	14	502	266	197	223	552	.235	3.07
1988	(39-21-0)	60	497.2	20	1	11	437	262	199	292	519	.236	3.60
1989	(55-17-0)	72	629.0	10	5	20	546	326	254	278	655	.231	3.63
1990	(54-19-0)	73	630.1	13	5	12	631	324	264	249	555	.258	3.77
1991	(55-18-0)	73	621.0	5	6	19	613	330	253	259	626	.255	3.67
1992	(50-16-0)	66	574.2	9	3	12	508	261	222	185	518	.238	3.48
1993	(53-17-1)	71	620.0	15	7	7	586	318	257	246	511	.249	3.73
1994	(46-20-0)	66	589.2	6	1	13	567	356	295	274	520	.253	4.50
1995	(47-18-0)	65	579.0	9	4	10	517	323	261	245	623	.239	4.06
1996	(52-15-0)	67	601.0	8	10	13	549	283	226	233	635	.241	3.38
1997	(57-13-0)	70	621.0	7	3	13	653	380	319	206	682	.266	4.62
1998	(48-19-0)	67	588.1	5	4	14	613	365	287	232	646	.265	4.39
1999	(41-24-1)	66	580.0	8	2	12	651	402	329	212	591	.281	5.11
2000	(52-17-0)	69	619.2	4	6	16	661	375	305	241	574	.272	4.43
2001	(44-22-1)	67	595.2	6	2	12	640	388	314	279	446	.274	4.74
2002	(44-22)	66	589.2	14	5	7	621	309	224	179	472	.271	3.42
2003	(45-22-1)	68	602.2	7	3	12	614	330	283	194	515	.264	4.23
2004	(46-19)	65	581.1	8	4	7	624	293	237	163	401	.274	3.67
2005	(40-22)	62	557.0	8	3	14	566	296	239	176	428	.264	3.86
2006	(35-24)	59	521.2	2	4	13	581	334	292	208	426	.282	5.04
2007	(29-26-1)	56	492.2	2	0	15	583	330	279	169	421	.294	5.10
2008	(49-19-1)	69	626.1	2	3	16	638	340	286	201	554	.266	4.11
2009	(56-17)	73	644.1	3	4	22	631	319	288	186	679	.257	4.02
2010	(41-22)	63	568.0	1	1	17	626	379	351	227	472	.282	5.56
2011	(36-20)	56	490.0	3	4	9	459	252	225	166	396	.248	4.13
2012	(47-18)	65	592.0	2	7	13	547	242	214	160	573	.246	3.25
2013	(57-11)	68	622.2	5	9	16	488	195	166	172	506	.218	2.40
2014	(46-16-1)	63	561.2	3	17	16	436	180	162	178	443	.218	2.60
2015	(54-12)	66	621.1	2	5	19	530	242	206	228	560	.230	2.98
2016	(45-21)	66	591.0	2	3	15	564	296	261	246	540	.252	3.97
2017	(52-20)	72	639.2	6	10	17	540	281	255	273	626	.229	3.59



INTRO



LSU is one of only three schools to win six national titles in the 71-year history of the CWS. The other schools are Southern California (12 titles) and Texas (6).

LSU has claimed its six CWS titles in the past 27 years. Southern Cal has one national title in the past 39 years; Texas has won three CWS titles in the past 35 seasons.

Southeastern Conference championships claimed by LSU, including an unprecedented four in a row from 1990-93

1939, 1943, 1946, 1961, 1975, 1986, 1990, 1991, 1992, 1993, 1996, 1997, 2003, 2009, 2012, 2015, 2017



Hall of Fame Coach Paul Mainieri

LSU coach Paul Mainieri, a Miami, Fla. native, has 1,376 career victories, as he directed the baseball programs at St. Thomas University (1983-88), Air Force (1989-94) and Notre Dame (1995-2006) prior to arriving at LSU in June 2006. Mainieri's overall head coaching record is 1,376-694-8 (.664) in 35 collegiate seasons, and he has a 512-202-3 (.716) mark in 11 seasons at LSU.

Mainieri is No. 4 among active NCAA Division I coaches in career victories, No. 10 all-time in NCAA Division I wins, and he is one of only seven coaches in NCAA Division I history to have won over 1,300 games and a national championship.

Mainieri, a four-time National Coach of the Year, was inducted into the American Baseball Coaches Association Hall of Fame in January 2014, and he was named the Skip Bertman National Coach of the Year in 2015.

Under Mainieri, LSU has posted the most wins in the nation over the past 10 seasons (483 wins) and the past six seasons (301 wins). During his 11-season LSU tenure, the Tigers have earned one NCAA National Championship, five College World Series appearances, six NCAA Regional titles, four SEC regular-season championships, six SEC Western Division titles and six SEC Tournament crowns.

Mainieri has directed the Tigers to six straight NCAA Tournament National Seeds (2012-17) -LSU and Stanford (1999-2004) only the schools in tournament history to earn six national seeds in a row.

2009 NCAA Champions

In just his third season at LSU, Mainieri directed the 2009 Tigers to the College World Series title, posting a 56-17 overall record, including a 10-1 mark in NCAA Tournament competition.

Mainieri earned 2009 National Coach of the Year recognition from Collegiate Baseball, Baseball America, Rivals.com and the American Baseball Coaches Association.

The Tigers defeated Texas in the CWS Championship Finals to win the national title, LSU's sixth CWS championship and its first since 2000. Mainieri also guided his squad to the 2009 Southeastern Conference regular-season and tournament titles.

LSU played host to the NCAA Baton Rouge Regional, where the Tigers defeated Southern, Baylor and Minnesota to set up a Super Regional matchup versus Rice in Alex Box Stadium. LSU swept two games from the Owls, earning a berth to the CWS for the second straight season and for the 15th time in school history.

The Tigers defeated Virginia in their CWS opener and recorded two wins over Arkansas to advance to the CWS Championship Finals versus Texas. Trailing 6-4 in the ninth inning of Game 1, the Tigers staged a dramatic two-run rally and eventually prevailed, 7-6, in 11 innings. The Longhorns posted a 5-1 win in Game 2; however, LSU overwhelmed UT, 11-4, in the deciding game to claim the NCAA championship trophy.

CWS Appearances in the Mainieri Era

Along with the 2009 national title, Mainieri has guided LSU to CWS appearances in 2017, 2015, 2013 and 2008:


2017 CWS


Mainieri's 2017 squad advanced all the way to the College World Series Finals, where the Tigers were defeated by Florida and finished as national runners-up. LSU, a consensus No. 2 in the final rankings, won five championships in 2017 - the Tigers were SEC regular-season champions, SEC Western Division champions, SEC Tournament champions, NCAA Regional champions and NCAA Super Regional champions.

For the first time in its College World Series history, LSU won three straight elimination games in 2017, reaching the CWS Finals by eliminating Florida State and top-ranked Oregon State, which had a 56-4 record before suffering two straight losses to the Tigers. The 2017 Tigers won 20 of their last 23 games and 25 of their last 30, and the squad compiled a 17-game win streak from May 11-June 17. LSU had a 27-15 record on April 25, but went 25-5 over its final 30 contests.

Six LSU players were selected in the first nine rounds of the 2017 MLB Draft, including pitcher Alex Lange, a first-round selection of the Chicago Cubs.

INTRO





Skip Bertman (right) accepts the 1997 Louisville Slugger national championship trophy with former LSU President Dr. William Jenkins.

2015 CWS

The 2015 Tigers led the nation with 54 wins, and LSU advanced to the College World Series for the 17th time in school history. LSU in 2015 captured the SEC regular-season championship for the 16th time in school history and won the SEC Western Division title for the 18th time. The Tigers posted a 21-8 conference mark and clinched the league title with a series victory at South Carolina on the final regular-season weekend of the year.

Mainieri was named the 2015 National Coach of the Year by the NCBWA, and he received the Skip Bertman National Coach of the Year Award presented by the College Baseball Foundation. Mainieri was also voted 2015 SEC Coach of the Year, marking the third time he has received the league honor.

LSU produced five players that received 2015 All-America recognition including junior shortstop Alex Bregman, freshman pitcher Alex Lange, senior catcher Kade Scivicque, junior first baseman Chris Chinea and junior centerfielder Andrew Stevenson.

2013 CWS

The 2013 Tigers' 57 victories matched the SEC single-season record, and LSU posted the nation's

Warren Morris' two-out ninth-inning home run to defeat Miami in the 1996 College World Series title game was named the "Showstopper of the Year" at the ESPY Awards.

best winning percentage (57-11, .838). The Tigers also established a school record with 23 SEC regular-season victories.

LSU won the 2013 SEC Western Division and SEC Tournament championships and was the NCAA Tournament No. 4 National Seed.

The Tigers played host to and won both the NCAA Regional and Super Regional and earned the 16th CWS berth in school history. LSU, which played in Omaha's three-year-old TD Ameritrade Park for the first time, placed seventh in the CWS after dropping consecutive games to UCLA and North Carolina. LSU completed the season ranked No. 5 by Baseball America, marking the Tigers' fourth Top 10 finish in six seasons.

For the first time in school history, LSU produced three first-team All-Americans in one season – senior first baseman Mason Katz, sophomore pitcher Aaron Nola and freshman shortstop Alex Bregman. Nola was voted SEC Pitcher of the Year and Bregman SEC Freshman of the Year by the league coaches. A school-record nine Tigers were selected in the '13 Major League Baseball Draft.

2008 CWS

Mainieri was named 2008 National Coach of the Year by Rivals.com after guiding the '08 Tigers to the College World Series in just his second season at the helm of the program.

The Tigers finished the season ranked sixth in the nation by Collegiate Baseball, Baseball America and ESPN/USA Today. LSU (49-19-1), picked to finish fifth in the SEC Western Division in the '08 preseason coaches' poll, won 26 of its final 29 games, including a conference-record 23-game win streak that saw LSU claim the SEC Western Division title, the SEC Tournament championship and the NCAA Baton Rouge Regional championship.

LSU's 23-game surge ended with a loss to UC Irvine in Game 1 of the NCAA Baton Rouge Super Regional, but the Tigers won the next two games over the Anteaters to advance to the College World Series. LSU placed fifth in Omaha with a 1-2 record.

418,291

LSU's total attendance figure in Alex Box Stadium during the 2017 season. LSU ranked first in the nation in attendance for the 22nd straight year.



The 1975 Tigers earned LSU's first NCAA Tournament berth.

.714 LSU has the nation's highest

all-time NCAA Tournament winning percentage (152-61, .714), including 18 appearances in the College World Series. LSU is one of only nine schools with 18 or more CWS berths.

> **1888** Home runs by the Tigers in their 1997 National Championship season

The total established an NCAA record, shattering the previous mark of 161 set in 1988 by Brigham Young. LSU hit at least one home run in all 70 of its 1997 games.



The Skip Bertman Era (1984-2001)

Skip Bertman is LSU's all-time winningest coach, as he compiled an 870-330-3 (.724) record in 18 seasons (1984-2001). Bertman, the National Coach of the Year in 1986, 1991, 1993, 1996, 1997 and 2000, and the 1996 United States Olympic head coach, guided the Tigers to five national championships (1991, 1993, 1996, 1997, 2000) and 11 College World Series appearances (1986, '87, '89, '90, '91, '93, '94, '96, '97, '98, '00).Under Bertman, LSU finished in the Top 7 in the national polls in 12 of his final 16 seasons.

Bertman was a member of the inaugural class of the College Baseball Hall of Fame that was inducted in July 2006. He is one of only three coaches to have won five College World Series titles. Southern Cal's Rod Dedeaux won 10 CWS crowns from 1958-78, and Augie Garrido captured five championships with two schools (Cal State Fullerton, 1979, '84, '95; Texas, 2002, '05). Bertman's No. 15 jersey was retired by LSU in May 2001.



Eddy Furniss claimed the 1998 Dick Howser Award as college baseball's most outstanding player.

National Titles Under Skip Bertman 1991, 1993, 1996, 1997, 2000

1991 NCAA Champions

In 1991, Skip Bertman led LSU to its first national championship with a recordsetting performance at the CWS. The Tigers defeated Wichita State, 6-3, in the title game and established Series marks for home runs (nine), runs per game (12), slugging percentage (.603) and fielding percentage (.993).

The '91 Tigers became the first team since Miami (Fla.) in 1982 to win the national championship without a loss in the NCAA Tournament -- LSU was undefeated in the NCAA South Regional (4-0) and in the CWS (4-0)

1993 NCAA Champions

In 1993, LSU won its second NCAA title in three years with an 8-0 victory over Wichita State in the CWS final. The 1993 Tigers also captured the Southeastern Conference title, as LSU became the first SEC school to win the league championship in four consecutive seasons (1990-93).

The '93 squad, in the 100th anniversary season of LSU Baseball, began the year ranked No. 1 in the preseason polls. A century of baseball excellence was culminated as the Tigers claimed the CWS crown with a final record of 53-17-1.

1996 NCAA Champions

LSU claimed its third national championship of the 1990s in 1996 when second baseman Warren Morris belted a two-run homer in the bottom of the ninth inning to lift the Tigers to a thrilling 9-8 College World Series title game win over Miami (Fla.). The '96 Tigers were one of the most prolific offensive teams in Southeastern Conference history, establishing league records for home runs (131), runs scored (648), RBI (549) and total bases (1,331).

1997 NCAA Champions

LSU won its fourth NCAA title in June, 1997, as the Tigers overwhelmed Alabama, 13-6, in the College World Series final. LSU became the first school to win back-to-back national championships since Stanford in 1987-88. The Tigers completed the year with a 57-13 mark, setting the Southeastern Conference record for most singleseason victories. The Tigers also established the NCAA record for single-season home runs, as LSU unloaded a remarkable 188 round-trippers en route to the national championship. LSU joined Southern California (six titles in the 1970s) as the only schools to win four CWS crowns in one decade.

2000 NCAA Champions

Bertman directed LSU to its fifth national title in 2000, as the Tigers recorded a 52-17 mark, including a perfect 13-0 post-season record. LSU won the SEC Tournament with four straight wins, and the Tigers raced to a 9-0 mark in the NCAA Tournament. The Tigers captured the national title

INTRO

with a thrilling 6-5 win over Stanford in the CWS championship game, as LSU scored four runs in the last two innings to overcome a 5-2 deficit. Catcher Brad Cresse's RBI single in the bottom of the ninth inning drove home shortstop Ryan Theriot with the winning run.

The 2000 squad was Bertman's most productive offensive team, setting a school record for team batting average with a .340 mark. The Tigers also established Southeastern Conference records for hits (864) and doubles (194). For the fifth time, Bertman was voted National Coach of the Year by Collegiate Baseball magazine.

More College World Series Teams 1986, 1987, 1989, 1990, 1994, 1998, 2003, 2004

1986 CWS


LSU made its first CWS appearance in 1986, when the Tigers finished fifth with a 1-2 record. LSU lost its CWS debut, 4-3, to Loyola-Marymount before rebounding with its first Series win, an 8-4 triumph over Maine. The Tigers were then eliminated by defending CWS champion Miami (Fla.), 4-3.

1987 CWS

LSU returned to Omaha in 1987, marking the first time an SEC team made back-to-back CWS appearances. The Tigers placed fourth in '87 with a 2-2 mark, as LSU was eliminated when Stanford's Paul Carey sent a Ben McDonald pitch over the left-field wall with the bases loaded in the 10th inning to give the Cardinal a 6-5 win.

1989 CWS

In 1989, after an incredible two-game sweep of top-ranked Texas A&M -- the Aggies entered the regional final round with a 58-5 record -- in the NCAA Central Regional at College Station, Texas, LSU joined the CWS field, placing in a tie for third with a 2-2 record.



Ben McDonald received the 1989 Golden Spikes Award as the nation's best amateur baseball player.



1990 CWS

In 1990, the Tigers again emerged from an NCAA regional tournament losers' bracket to earn a CWS berth, as LSU captured the South I Regional at Baton Rouge with two scintillating one-run wins over Southern California. LSU finished in a tie for third at the '90 CWS, recording a 2-2 mark in the summer classic.

1994 CWS

In 1994, LSU became the first defending national champion to return to the CWS since Stanford accomplished the feat in 1988. The Tigers earned the CWS berth with four straight wins in the NCAA South Regional at Baton Rouge, including a thrilling 12-10 triumph over Southern California in the regional final. However, for the first time in its CWS history, LSU went "two-andout" in Omaha, as the Tigers dropped consecutive decisions to Florida State and Cal State-Fullerton.

1998 CWS

The 1998 LSU squad earned the Tigers' seventh CWS berth of the '90s. LSU defeated Southern California (12-10) and Mississippi State (10-8) in its first two CWS games, increasing the Tigers' Series winning streak to 10 games over three years. However, LSU suffered back-to-back losses to Southern Cal (5-4 and 7-3), and the Trojans advanced to the national championship game, where they defeated Arizona State.

2003 CWS

LSU's 2003 SEC Championship club -- coached by Bertman's successor, Smoke Laval -- earned the school's first CWS trip since 2000. The Tigers played host to an NCAA Regional for the 14th straight year, as the Tigers won the tournament with a thrilling 9-8, 11-inning victory over North Carolina-Wilmington in the final game. LSU hosted Baylor in the NCAA Super Regional, defeating the Ray Wright's brilliant catch prevented a Stanford home run in the 2000 College World Series championship game.



The Tigers have played host to an NCAA Regional 25 times since 1986, including 24 of the past 28 seasons.

LSU has a 83-17 (.830) mark in NCAA Regional games at home and an 17-7 (.708) record in NCAA Super Regional contests in Alex Box Stadium.

LSU has a 112-34 (.767) overall mark in NCAA Regional and Super Regional contests combined (94-22 in regionals, 18-12 in super regionals).

Lyle Mouton (21), catcher Gary Hymel (right) and the Tigers won LSU's first NCAA championship in 1991 with a victory over Wichita State in the CWS.



The Tigers have won more College World Series games (40) than any other SEC school. South Carolina is second among league schools with 32 CWS triumphs. LSU has the most CWS appearances (18) among SEC squads; South Carolina is second with 11 all-time CWS berths.

The 1997 Tigers produced an SEC-record 57 wins en route to the CWS title.



Bears in two of three games to advance to the CWS. LSU dropped consecutive games to Cal State Fullerton and South Carolina in Omaha.

2004 CWS


LSU played host in 2004 to an NCAA Regional for the 15th straight season, winning the tournament with consecutive victories over Army, Southern Mississippi and College of Charleston. The Tigers then played host to an NCAA Super Regional for the third time in five years, defeating Texas A&M in a best two-of-three series to earn a berth in the CWS. LSU was eliminated from the CWS in two games, as the Tigers dropped decisions to Miami (Fla.) and South Carolina.

SEC Championships 1939, 1943, 1946, 1961, 1975, 1986, 1990, 1991, 1992, 1993, 1996, 1997, 2003, 2009, 2012, 2015, 2017 LSU captured its 17th Southeastern Conference title in 2017, as the Tigers own the most championships in league history. LSU won six SEC championships in the 1990s, (1990-91-92-93-96-97) including an unprecedented four in a row from 1990-93.

LSU has finished either first or second in the overall conference standings in 18 of the past 29 years. LSU has also won 12 SEC Tournament crowns (1986, '90, '92, '93, '94, 2000, 2008, 2009, 2010, 2013, 2014, 2017), including six in the past 10 seasons.

In 1993, LSU became the only school in Southeastern Conference history to win four straight league titles. The '93 Tigers, who registered an 18-8-1 SEC mark, clinched the overall championship by winning the SEC Western Division Tournament title in Alex Box Stadium. LSU defeated Mississippi State, 7-3, in the final game after battling out of the tournament losers' bracket.





Aaron Nola, the 2014 National Pitcher of the Year, is also the only player to win SEC Pitcher of the Honors on two occasions (2013 and 2014).

College Baseball Hall of Fame

Former LSU players Ben McDonald, Todd Walker and Eddy Furniss join legendary coach Skip Bertman as LSU inductees into the College Baseball Hall of Fame.

Ben McDonald

McDonald, a right-handed pitcher from Denham Springs, La., capped a magnificent 1989 season by receiving the Golden Spikes Award, given by the United States Baseball Federation to the nation's most outstanding amateur player.


McDonald, who set an LSU career mark with 373 Ks, established Southeastern Conference standards for single-season strikeouts (202), innings pitched (152.1) and consecutive scoreless innings (44.2). A two-time All-American and a 1988 Olympic gold medalist, he finished his LSU career with a 29-14 record and a 3.24 ERA. He was inducted into the College Baseball Hall of Fame at Lubbock, Texas in July 2008.

McDonald's No. 19 jersey was retired by LSU in 2009.

Eddy Furniss

Furniss, a first baseman, culminated a sterling four-year career by receiving the 1998 Dick Howser Trophy as the nation's most outstanding player. A 2007 inductee into the LSU Athletic Hall of Fame and a 2010 inductee into the College Baseball Hall of Fame, he finished his career as the SEC's all-time leader in hits (352), home runs (80), RBI (308), doubles, (87) and total bases (689). In NCAA annals, Furniss finished his career No. 3 all-time in total bases, No. 4 in home runs and doubles, and No. 5 in RBI. The Nacogdoches, Texas, native -- who posted a .371 lifetime batting average -- hit .403 in 1998 with 27 doubles, three triples, 28 homers and 76 RBI.

Furniss' No. 36 jersey was retired by LSU in 2016.



Todd Walker

Walker was voted in 1996 as the second baseman on the College World Series All-Time Team by the readers of the Omaha World-Herald. Walker, a 2009 inductee into the College Baseball Hall of Fame, completed a brilliant three-year LSU career in 1994 as he became the SEC's all-time leader in hits (310), runs (234), RBI (246) and total bases (557). Walker, a native of



Todd Walker (right), pictured with former LSU coach Skip Bertman, was inducted into the College Baseball Hall of Fame in July 2009.

73

Seventy-three former LSU players have played major league baseball, including 59 big-leaguers (32 pitchers, 27 position players) since 1987. The former Tigers include MLB All-Stars Albert Belle, Paul Byrd, Brian Wilson, Aaron Hill, Brad Hawpe, DJ LeMahieu and Will Harris.

Former LSU star DJ LeMahieu was a starter in the 2015 MLB All-Star Game, and he won the 2016 MLB batting title.

2018 BASEBALL OFFICIAL YEARBOOK





A school-record 11,401 fans packed Alex Box Stadium, Skip Bertman Field to watch the Tigers clinch a berth in the 2013 College World Series with an NCAA Super Regional win over Oklahoma.




Ben McDonald - 1988 Rick Greene - 1992 Skip Bertman - 1988, 1996 Warren Morris - 1996 Jason Williams - 1996 Kurt Ainsworth - 2000

LSU's Kurt Ainsworth pitched the United States to wins over Holland and Australia en route to the 2000 gold medal in Sydney. Bossier City, La., was a 1994 finalist for the Golden Spikes Award and the Smith Award, as he batted .393 with 18 homers and 68 RBI. A consensus '94 All-American, he was also named the Most Outstanding Player of the NCAA South Regional, and he was selected to the College World Series All-Tournament team.

Walker finished his career as LSU's all-time leader in hits, runs, RBI, total bases, home runs (52), doubles (61), triples (15) and batting average (.396). He was inducted into the LSU Athletic Hall of Fame in 2006, and his No. 12 jersey was retired by LSU in April 2017.

More National Awards

Lloyd Peever, a right-handed pitcher from Stonewall, Okla., was named the 1992 National Player of the Year by Collegiate Baseball magazine. Peever, one of nine finalists for the 1992 Golden



Spikes Award, was named first-team All-America by Collegiate Baseball, Baseball America and the American Baseball Coaches Association. Peever, a 2011 inductee into the LSU Athletic Hall of Fame, finished the season with a 14-0 record and a 1.98 ERA in 104.2 innings, and he became the first SEC pitcher to post 14 straight wins in one year.

Catcher **Brad Cresse** was a 2000 first-team all-America selection, as he led the nation in home runs (30) and RBI (106). Cresse, a native of Seal Beach, Calif., was named the 2000 recipient of the Johnny Bench National Collegiate Catcher of the Year award, and he was a finalist for the 2000 Golden Spikes Award. Cresse helped lead LSU to the 2000 national title by hitting .388 (106-for-273) with 21 doubles, 30 homers, 106 RBI, 73 runs, 217 total bases and a .790 slugging percentage.

LSU freshman **Alex Bregman** was named the winner of the 2013 Brooks Wallace National Shortstop of the Year Award. Bregman, product of Albuquerque, N.M., batted .369 with 18 doubles, seven triples, six home runs and 52 RBI during the first season of his college career, leading the Tigers to a berth in the College World Series. Bregman earned 2013 consensus first-team all-America honors and was named the National Freshman Player of the Year by Collegiate Baseball magazine.

LSU junior right-hander **Aaron Nola** was named the 2014 National Pitcher of the Year by the College Baseball Foundation. Nola, a 2014 Golden Spikes Award finalist and a two-time Southeastern Conference Pitcher of the Year, enjoyed a brilliant 2014 season, as he posted an 11-1 mark and a 1.47 ERA in 116.1 innings with 27 walks and 134 strikeouts. During his remarkable three-year LSU career (2012-14), Nola compiled a 30-6 mark and a 2.09 ERA in 332 innings with 42 walks and 345 strikeouts.

Right-hander **Alex Lange** was voted the 2015 National Freshman Pitcher of the Year by Collegiate Baseball magazine and the NCBWA. He posted a 12-0 record with a 1.97 ERA in 114 innings. In 17 starts, he recorded 131 strikeouts and limited opponents to a .212 cumulative batting average.



Lange, a native of Lee's Summit, Mo., was also voted the 2015 SEC Freshman of the Year, and he received first-team All-America and first-team All-SEC recognition.

International Baseball

Skip Bertman served as the head coach of the United States Olympic team in 1996, directing the Americans to the bronze medal in Atlanta.

LSU second baseman Warren Morris and shortstop Jason Williams were two of the '96 Olympic team's brightest stars. Morris was the Americans' leading hitter in the Olympics, batting .409 in nine games with five homers, one double, 11 RBI and 10 runs. Williams batted .367 in the Olympics with three homers, nine RBI and 10 runs.

Bertman also served as the pitching coach of the 1988 U.S. Olympic team which captured a gold medal in Seoul. The '88 squad featured LSU pitcher Ben McDonald, who posted two Olympic victories. LSU pitcher Rick Greene was a member of the '92 Olympic team which competed in Barcelona, but fell short of earning a medal. LSU pitcher Kurt Ainsworth helped lead the U.S. to the gold medal at the 2000 Olympics in Sydney. Ainsworth pitched the Americans to wins over Holland and Australia en route to the Olympic title.

Attendance

LSU led the nation in total attendance for the 22nd straight year in 2017, as the Tigers drew 418,291 fans to Alex Box Stadium. The Tigers averaged 10,725 fans per contest last season. Over eight million fans have seen the Tigers play in their home stadium over the past 34 seasons. A total of 8,393,050 patrons have experienced "Baseball at the Box" during that period.

Innovative promotional schemes, recordbreaking crowds and increasing revenues characterize LSU's baseball program. In 1983, the year before Skip Bertman's arrival as head coach, LSU drew only 10,002 fans for 22 dates at Alex Box Stadium, an average of 454 per game.

Academic Excellence

Former LSU first baseman Eddy Furniss was named a 1997 first-team Academic all-American by GTE-CoSIDA, and he received second-team Academic all-America recognition in 1996 and 1998. Other Academic all-America selections include pitcher Chris Demouy (third-team, 1996), second baseman Warren Morris (first-team, 1995) and catcher Tim Lanier (third-team, 1994).

Third baseman Wally Pontiff was a member of the 2002 GTE/CoSIDA District VI Academic all-America team, pitcher Kurt Ainsworth earned District VI recognition in 1999 and pitcher Paul Bertuccini was named to the District VI squad in 2010.

Left-handed pitcher Jason Determann was named the 2005 SEC Baseball Scholar-Athlete of the Year with a 3.781 GPA in biology. He was also voted to the ESPN The Magazine second-team Academic All-America squad.


Right-handed pitcher Jordan Faircloth received the 2005 SEC Community Service Post-Graduate Scholarship, and he was named to the SEC Good Works Team. Faircloth, who received his LSU degree in political science with a 3.383 GPA, was a volunteer speaker to children at local schools, served food at homeless shelters and was active in Habitat for Humanity, building homes for needy families.

Outfielder Sean McMullen, a native of Metairie, La., was named the 2014 Tiger Athletic Foundation Male Scholar-Athlete of the Year, and he was the LSU Athletic Department nominee for the Boyd McWhorter SEC Scholar-Athlete of the Year Award. McMullen was a two-time member of the SEC Academic Honor Roll, and he earned his LSU degree in kinesiology in May 2014 with a 3.71 grade point average. Seven Tigers received their degrees in May 2013 when the squad held a graduation ceremony in Alex Box Stadium. (L-R): Blake Dean, Joey Bourgeois, Kevin Berry, Matt Fury, coach Paul Mainieri, Raph Rhymes, Jordy Snikeris, Mason Katz, former academic counselor Becca Hubbard.

115

115 LSU players have earned SEC Academic Honor Roll recognition over the past 11 seasons, including a schoolrecord 14 players in 2008.

ALEX BOX STADIUM



The field at Alex Box Stadium was named "Skip Bertman Field" on May 17, 2013, prior to the Tigers' game versus Ole Miss. Bertman (pictured above with his wife, Sandy) coached LSU to five national titles during his 18-season tenure (1984-2001).

A First Class Home for a Great Legacy

The Alex Box Stadium, Skip Bertman Field experience is a unique one, created by the greatest and most loyal fans in all of college baseball, combined with an enduring legacy of championships.

In February 2009, the LSU Baseball program moved into a new home, and all of the traditions, memories and excitement that make Tiger baseball truly special live on in the New Alex Box Stadium.

From LSU's first SEC title team in '39, to Bruce Baudier's perfect game, to Rich Cordani's game-winning home run against Southern Cal, to the regional championship victory laps of the 1990s, the original Alex Box Stadium was home from 1938-2008 to some of the greatest moments in all of college baseball history.

Now the LSU baseball legacy has moved 200 yards to the south into a state-of-the-art facility, designed to provide the resources necessary to sustain LSU's tradition of excellence while also accommodating in comfort the record-setting crowds that set Tiger Baseball apart from the rest of America.

In the New Box, the Tiger baseball team enjoys nearly 10,000 square-feet of locker and meeting room space, new batting cages and all the amenities necessary to field a consistent winner.

A 21st Century home has opened for a grand old tradition ... LSU Baseball at Alex Box Stadium, Skip Bertman Field.

Stadium Information

eating Capacity	10,326
laying Field Distances	
Foul Lines	330 ft.
Power Alleys	365 ft.
Center	405 ft.
Height of Fence	10 ft.
Height of Batters' Eye	40 ft.
Playing Surface	natural grass (artificial turf in foul territories)

Ground Level

National Championship Plaza

- Ticket Office
- Club Lounge
- LSU Locker Room and Squad Room
- Umpires Locker Room
- Batting Cages
 - LSU SportShop
 Concession Stands
 - concession stands
 - Two Picnic / Play Areas

Second Level

- Concourse
- Concession Stands
 LSU SportShop
- LSU Fan Zone

Third Level

- Press Box
- Suites

Ballpark Comparisons

	OLD ALEX BOX	NEW ALEX BOX
	(1938-2008)	(2009-PRESENT)
SEATING		
Total Seats	7,760	10,326
Grandstand	3,238	4,054
Bleachers	4,522	6,272
AMENITIES		
Restrooms	2,000 sq. ft	9,274 sq. ft.
Concessions	2,200 sq. ft	5,000 sq. ft.
No. of Suites	0	27
Club Lounge	0 sq. ft.	1,800 sq. ft.
Team Area	3,000 sq. ft.	9,380 sq. ft.
Press Area	250 sg. ft.	2,000 sq. ft.

Enhanced ADA (Americans with Disabilitles Act) accessibility and seating throughout new facility.

Alex Box Stadium was ranked No. 8 in the 2016 listing of the top 100 stadium experiences in the United States and Canada compiled by Stadium Journey magazine. Alex Box Stadium was rated ahead of 11 Major League ball parks on the list, including Fenway Park and Wrigley Field.







Players' Lounge



The LSU locker room has a Major League appearance.

Video Room



The original Alex Box Stadium, home of the LSU Fighting Tigers from 1938-2008, has a storied history which spans several decades. The 2008 season was the last for the Tigers in the 70-year-old facility, as LSU moved into the New Alex Box Stadium in 2009.

Alex Box Stadium Testimonials

"We tried to prepare our players for coming here, but I don't think you can prepare anybody for this, until you get here. This - and I mean this in a complimentary way - is a very, very special place; a very unique place ... There are lots of places where there's great baseball played and there's great support and they get behind their teams. But there is nothing like this. This is in first place and everything else is a distant second place."

- UC Irvine coach Mike Gillespie after the 2008 NCAA Super Regional in Alex Box Stadium

"I want to commend what I truly believe may be the premier crowd in all of college baseball... that is a special, special crowd out there. I want to say that the way the fans have responded all weekend to just excellence and outstanding play leads me to believe that they truly do appreciate the difficulty of playing this game. I'm glad to have our players play in front of a crowd that I truly believe appreciated their performance."

> - Baylor coach Steve Smith after the 2003 NCAA Super Regional in Alex Box Stadium



LSU has finished first in the nation in total attendance for 22 straight seasons. In 2017, the Tigers drew 418,291 fans in the ninth season of its current stadium -- Alex Box Stadium, Skip Bertman Field -which opened in 2009.

LSU has been among the nation's attendance leaders for the past 27 seasons, finishing No. 5 in 1991, No. 6 in 1992, No. 4 in 1993, No. 3 in 1994 and in 1995, and No. 1 from 1996-2017.

Over the past 34 seasons, the Tigers have attracted over eight million fans to their home stadium. A total of 8,393,050 patrons have watched the Tigers play at "The Box" from 1984 to 2017.

The New Alex Box Stadium, which opened in 2009, has played host to seven NCAA regionals and six super regionals in nine seasons. The field at "The Box" was named Skip Bertman Field in May 2013.

The original Alex Box Stadium was the site of four SEC tournaments, 18 NCAA regional tournaments, four NCAA super regional series and one ABCA Hall of Fame tournament.

Originally a 2,500-seat facility, the concrete and steel grandstand of the original Alex Box Stadium was completed in 1938. Funding came from the Works Progress Administration, a federally sponsored agency which constructed public athletic facilities, among other such projects.

In its first two years, the original Alex Box Stadium was the site of spring training for the New York Giants. Such legendary baseball figures as Mel Ott, Carl Hubbell, Bill Terry and Dick Bartell trained at "The Box."



The "Intimidator" billboard depicting LSU's NCAA titles was unveiled in the original Alex Box Stadium prior to the 1997 season. The most recent version of the "Intimidator" was installed in the new Alex Box Stadium prior to the 2017 season.

25 LSU has hosted 25 NCAA Regional Tournaments in its home stadium. The first was in 1986, and LSU has played host to 24 regionals in a 28-season span (1990-2017).

10 NCAA Super

ALAA Super Regional Series at 86, Alex Box Stadium: 24 2000, 2003, 2004, 2008, 2009, an 2012, 2013, 2015, 2016, 2017

O Super

Last season, the Tigers drew 418,291 fans to Alex Box Stadium as LSU finished first in the nation in total attendance for the 22nd straight year.

Attendance in Alex Box (1984-2017)

LSU has a .790 winning percentage at home since 1984. The Tigers are 1,021-269-5 during that span in their home ball park.

LSU	Record in	Alex Box	(1984-2017)
VEAD	CAMEC		DOT

YEAR	GAMES	W-L-T	PCT.
1984	31	23-8	.742
1985	34	31-3	.912
1986	43	38-5	.884
1987	35	30-5	.857
1988	33	27-6	.818
1989	36	31-5	.861
1990	37	32-5	.865
1991	43	33-10	.767
1992	38	30-8	.789
1993	43	34-8-1	.802
1994	35	28-7	.800
1995	36	28-8	.777
1996	39	32-7	.821
1997	40	36-4	.900
1998	35	32-3	.914
1999	38	27-11	.711
2000	39	28-11	.718
2001	37	27-10	.730
2002	36	28-8	.778
2003	39	30-8-1	.782
2004	36	27-9	.750
2005	36	23-13	.639
2006	37	25-12	.676
2007	35	20-14-1	.586
2008	42	32-9-1	.774
2009 *	42	33-9	.786
2010 *	38	30-8	.789
2011 *	37	28-9	.757
2012 *	44	35-9	.795
2013 *	43	39-4	.907
2014 *	39	31-7-1	.808
2015 *	39	33-6	.846
2016*	41	28-13	.683
2017*	39	32-7	.821
Totals	1,295	1,021-269-5	.790

2017 Attendance Leaders (22nd Straight Season at No. 1)

1.	LSU	418,29
2.	Arkansas	289,421
3.	Ole Miss	273,448
4.	Mississippi State	272,974
5.	South Carolina	258.407

5.	South Ca	arolina	2	258,4
			Heate	a i

Tournaments Hosted

NCAA Regional Tournaments (25) 1986, 1990, 1991, 1992, 1993, 1994, 1995, 1996, 1997, 1998, 1999, 2000, 2001, 2002, 2003, 2004, 2005, 2008, 2009, 2012, 2013, 2014, 2015, 2016, 2017

NCAA Super Regional Series (10)

2000, 2003, 2004, 2008, 2009, 2012, 2013, 2015, 2016, 2017

SEC Tournaments (4) 1985, 1986, 1991, 1993

ABCA Hall of Fame Tournament (1) 1991

YEAR	DATES	TOTAL ATT.	AVG.	
1984	24	22,021	918	
1985	25	40,746	1,630	
1986	34	81,075	2,385	
1987	27	46,084	1,707	
1988	27	46,831	1,734	
1989	33	65,781	1,993	
1990	30	78,616	2,621	
1991	37	113,832	3,077	
1992	34	114,937	3,381	
1993	39	137,306	3,521	
1994	33	143,595	4,351	
1995	36	148,995	4,139	
1996	39	226,805	5,816	
1997	39	252,864	6,484	
1998	35	232,597	6,645	
1999	38	271,888	7,154	
2000	39	286,874	7,355	
2001	37	276,622	7,476	
2002	36	271,179	7,532	
2003	39	291,676	7,478	
2004	36	284,328	7,898	
2005	36	270,300	7,508	
2006	37	270,341	7,306	
2007	35	256,537	7,329	
2008	42	318,798	7,590	
2009 *	42	403,056	9,596	
2010 *	38	404,916	10,655	
2011 *	37	390,595	10,557	
2012 *	44	472,391	10,736	
2013 *	43	473,298	11,006	
2014 *	39	424,321	10,880	
2015 *	39	421,771	10,814	
2016*	41	433,783	10,580	
2017*	39	418,291	10,725	
Totals	1,229	8,393,050	6,829	

* - New Alex Box Stadium

Top 10 Alex Box Stadium Attendance Figures (Paid Attendance)

		• • • • • • • • •			
ATTE	ENDANCE	OPPONENT	DATE	SCORE	
1.	12,727	South Carolina	4/27/13	USC, 4-2	
2.	12,472	New Orleans	2/14/14	LSU, 2-0	
3.	12,373	Maryland	2/15/13	LSU, 1-0	
4.	12,313	Alabama	4/17/10	LSU, 9-7	
5.	12,193	Ole Miss	5/17/13	LSU, 5-4	
6.	12,164	Ole Miss	3/13/15	UM, 5-3	
7.	12,153	Oklahoma	6/8/13	LSU, 11-1	
8.	12,085	Sam Houston St.	6/1/13	LSU, 8-5	
9.	12,076	Florida	3/18/11	UF, 5-4	
10.	12,070	Wake Forest	2/18/11	LSU, 15-4	

- The largest actual attendance figure in the New Alex Box Stadium is 11,401 for Game 2 of the NCAA Super Regional matching LSU and Oklahoma on June 8, 2013. The largest actual attendance figure in the original Alex Box Stadium was 8,173 for the NCAA Super Regional championship game versus UC Irvine on June 9, 2008, the final game in stadium history. The largest paid attendance figure in the original stadium was 8,701 versus Mississipi State on May 11, 2008, the final regularseason game in stadium history.

Alex Box (1920-1943)

LSU's baseball stadium was named in 1943 for Alex Box, an outfielder for the 1942 Tiger squad. Box was killed in 1943 while fighting in North Africa during World War II.



Simeon Alexander Box was born August 5, 1920, in Quitman, Miss., and attended George S. Gardiner High School in Laurel, Miss. Box came to LSU in 1938 and majored in petroleum engineering. He played football and baseball, served as vice president of the junior class in engineering and was a member of several professional societies. He earned his petroleum engineering degree in 1942.

Box pursued his advanced ROTC studies in the engineering regiment. A handsome, popular figure on campus, he met and developed a close relationship with Earle Hubert, an attractive member of Delta Zeta sorority from Plaquemine, La. They had an understanding that she would complete her elementary education degree while he was serving in the military; then, they would later marry. Tragically, the terrors of warfare changed those plans.

After being commissioned in the U.S. Army, Box made short stops at camps in Florida and Pennsylvania and went on to England in August, 1942. He was posted to the First Infantry Division, called the "Big Red One" in North Africa. Lieutenant Box, a tank commander, displayed his heroism on November 9, 1942, when he risked his life in helping destroy six enemy machine gun nests and an artillery emplacement near Arcole, Algeria. His brave acts earned him the Distinguished Service Cross, the Army's second-highest decoration.

Only two months later, there was a fierce battle in Tunisia, and Box's tank was shredded by a German mine. He was killed instantly on February 19, 1943, at the age of 22. Brigadier General Theodore Roosevelt, wrote a letter of condolence to Box's mother, Mattie, saying "the deeds and death of your son have gone to make up the spiritual background that is this country."

Laurel, Miss., superintendent of schools R.H. Watkins eulogized Box as a "perfect example of an athlete, a Christian gentleman, a scholar and a soldier ... His beautiful life may be compared to a great piece of music which ends on a high note."

On the LSU campus, there was a spontaneous movement that spring to commemorate his sacrifice in some tangible way. At its May 28, 1943 meeting, the LSU Board of Supervisors voted unanimously to named the baseball stadium for Box. That was considered such an unusual decision that the student newspaper, The Reveille, observed, "For the first time in the school's history, the service and memory of the military hero came to be esteemed so highly that a structure on the campus was named in his honor."

The Box family made a special presentation of Alex's personal memorabilia to LSU during the 1991 baseball season. The memorabilia, enclosed in a specially-constructed glass case, is permanently housed in the Wally Pontiff Jr. Hall of Fame.



Man of Honor LSU's baseball stadium was named for Alex Box in 1943.

GREAT MOMENTS



LSU Diamond – later named Alex Box Stadium – was the spring training home of the New York Giants in 1938 and 1939. Reprinted with permission from Baseball in Baton Rouge. Available from the publisher online at www.aradiapublishing.com or by calling 888-313-265.



Albert Belle and the 1986 Tigers captured an NCAA Regional title and advanced to LSU's first College World Series.



Slugger Eddy Furniss powered LSU to NCAA Regional titles in 1996, 1997 and 1998.

May 6, 1939

LSU defeats Tulane, 16–D, clinching its first SEC crown with a 10–2 conference record. The Tigers receive help from the Auburn Plainsmen, who defeated Florida, giving the Gators their second loss of the season, and eliminating them from title contention.

May 6, 1946

LSU completes a doubleheader sweep of Tulane to finish 11-3 in SEC play and win the league title. In the first outing, home runs by Joe Bill Adcock and Gene "Red" Knight help to erase a 4-1 deficit. Mel Didier singles in two runs in the seventh and LSU captures a 7-4 victory. In Game 2, home runs by Knight and Ray Coates highlight LSU's 4-3 win, as the Tigers clinch the SEC title.

May 12, 1961

LSU defeats Auburn 6-5 in the second game of a best-of-three series to win the SEC Championship. LSU trails 5-4 in the bottom of the 11th inning when the Tigers rally for two runs. Bobby Theriot provides the game-winning single and LSU captures the league crown. The paid attendance for the game was estimated to be around 2,500, making it the most attended LSU baseball game at the time.

May 5, 1967

LSU right-hander Bruce Baudier fires a seven-inning perfect game, blanking Alabama, 2-0, in the second game of a doubleheader. Baudier records eight strikeouts and needs only 72 pitches to defeat the Crimson Tide in front of 450 fans in Alex Box Stadium.

March 3, 1972

On Opening Day, LSU pitcher Randy Wiles pitches a no-hitter in the first game of a doubleheader against Rice, leading the Tigers to a 3-0 victory. Wiles pitches seven innings, recording 11 strikeouts and one walk. The no-hitter is nearly broken up with an infield hit, but is kept alive with an outstanding play by freshman shortstop Mike Miley.

May 14, 1975

LSU defeats Georgia 6–5 in the first game of a best-of-three series to determine the SEC champion. Randy Aldridge singles in the winning run in the bottom of the 10th. Paul Stefan earns the victory, pitching 8.2 innings of relief and striking out 13. LSU goes on to win the series and the SEC title with a 8-3 win over the Bulldogs in Athens.

March 14, 1979

Robert Landry pitches only the fourth no-hitter in LSU's history, defeating Southern Miss 1-0 at Alex Box Stadium. Landry strikes out seven and walks three in the seven-inning contest. Randy Olson, the Tigers' designated hitter, hits a solo home run for the lone score of the game.

May 25, 1986

Albert Belle smashes two, two-run homers in the South I Regional championship game, leading the Tigers to their first College World

Series with a 7-6 win over Tulane at Alex Box Stadium. Belle was named tournament MVP for his efforts.

May 28, 1990

Rich Cordani's dramatic two-run blast in the seventh inning lifts LSU to a thrilling 7–6 South Regional championship game win over Southern California.

April 26, 1993


LSU defeats Tulane, 5-2, in a "Turn Back the Clock" game in Alex Box Stadium. The players wear early 20th-century replica uniforms and use wooden bats in the contest. The game celebrates the 100th anniversary of the LSU Baseball program.

May 29, 1994

LSU holds on to a 12-10 win over Southern Cal in the South Regional final. Former Trojan and current Minnesota Twins star Jacque Jones smashes three homers in defeat.

May 26, 1996

In one of the largest hit outputs in school history, LSU uses 18 runs on 13 hits in the seventh inning of the South II Regional championship game to rout Georgia Tech, 29–13. The Tigers wear new gold jerseys during the regional and throughout the 1996 College World Series.



Skip Bertman is ejected from the game during LSU's epic 1997 NCAA Regional win over Long Beach State. Bertman was ejected only three times in his 18 seasons as LSU's head coach.

May 25, 1997

A classic five-hour marathon comes to an end as LSU outlasts Long Beach State by scoring seven runs in the 11th inning for a 14-7 victory. One day later, the Tigers avenge their second round loss to South Alabama by sweeping the Jaguars, 14-4 and 15-4, before defending their national championship in Omaha.

May 23, 1998

LSU falls behind Cal State Fullerton, 7-0 through two innings, but Cedrick Harris' two-run double in the eighth caps a four-run inning to complete a comeback as the Tigers earn a 13-11 victory. LSU routs the Titans 14-3 the next day to reach Omaha.

May 30-31, 1999

Facing a seven-run deficit and in danger of being eliminated, LSU rallies to take a 12-10 lead it would not relinquish against East Carolina to force a second championship game. Kurt Ainsworth gets an extra day of rest thanks to rain, which forces the second contest to be moved to Monday. Ainsworth blanks the Pirates, 9-0, hurling the Tigers to a super regional matchup with SEC foe Alabama.

June 2, 2002

LSU comes through the loser's bracket to defeat UL-Lafayette twice by identical 12-2 scores to win its seventh consecutive regional championship. The Tigers are the only regional winner of 2002 to come through the loser's bracket to win twice on the final day.

June 1, 2003

Jon Zeringue's one-out, walk-off home run in the bottom of the 11th sends LSU to the super regional round as the Tigers defeat a pesky UNC-Wilmington club, 9-8.

June 7-8, 2003

LSU blasts Baylor 20-5, using an 11-run sixth inning highlighted by Clay Harris' grand slam to reach its 12th College World Series. The Tigers faced elimination a day earlier after Baylor captured the first contest in the best-of-three set. Harris and Ivan Naccarata belted back-to-back homers to lead off the eighth inning to lift LSU over Baylor, 6-5, to set up the rubber match.

June 13, 2004

Lane Mestepey fires a masterful five-hit shutout in Game 2 of a Super Regional series against Texas A&M. Will Harris' ninth-inning homer clinches LSU's 4-0 triumph and sends the Tigers to the College World Series for the second straight season.

June 8-9, 2008

LSU completes its 70-year residency in Alex Box Stadium in grand fashion, overwhelming UC Irvine, 21-7, in Game 3 of the NCAA Baton Rouge Super Regional. The win vaults the Tigers into the College World Series for the 14th time since 1986. LSU explodes for six runs in the first inning on the strength of consecutive home

Alex Box Stadium Great Moments



Skip Bertman opens the "spirit ball" prior to the first game in the New Alex Box Stadium on February 20, 2009.

runs by Blake Dean, Micah Gibbs and Matt Clark to roll past the Anteaters. The Tigers had faced elimination in Game 2 the day before, but LSU erupted for five runs in the ninth inning to erase a 7-4 deficit and post a 9-7 victory, setting up the Game 3 final showdown.

February 20, 2009

LSU defeats Villanova, 12-3, in the first game played in the New Alex Box Stadium. Over 9,000 fans witness the inaugural contest played in the stateof-the-art ball park. Louis Coleman, who fires the first pitch in stadium history, earns the victory with a strong outing against the Wildcats.

June 6, 2009

LSU defeats Rice, 5-3, to win the NCAA Super Regional and advance to the College World Series in the first season of the New Alex Box Stadium. A crowd of 9,651 fans watches as Louis Coleman and Matty Ott pitch the Tigers to victory. Coleman earns his 13th win and Ott picks up his 16th save as the Tigers head to Omaha for the 15th time in school annals.

June 3, 2012

LSU erases a 5-4, ninth-inning deficit and defeats Oregon State, 6-5, in 10 innings to win the NCAA Baton Rouge Regional. Alex Edward's RBI double ties the contest in the ninth, and Austin Nola scores the game-winning run on a wild pitch in the 10th.

June 7, 2013

LSU right-hander Aaron Nola delivers one of the greatest pitching performances in Fighting Tiger postseason history, limiting Oklahoma to no runs on two hits with six strikeouts in nine innings, as the Tigers post a 2-0 victory in Game 1 of the NCAA Super Regional in Alex Box Stadium, Skip Bertman Field.

June 6, 2015

Senior DH Chris Sciambra launches a solo walk-off homer in the bottom of the ninth inning to lift the Tigers to a 4-3 win over UL-Lafayette in Game 1 of the NCAA Super Regional. LSU defeated the Cajuns, 6-3, the next day to advance to the CWS.

June 7, 2016

First baseman Greg Deichmann unloads a two-run homer in the seventh inning to give LSU a 3-2 lead, and the Tigers capture the NCAA Baton Rouge Regional title with a 5-2 win over Rice. Left-hander Jared Poche' fires six scoreless relief innings, retiring 18 of the 19 Rice batters that he faces.

June 10, 2017

The Tigers erupt for four runs in the bottom of the eighth inning to erase a 3-0 Mississippi State lead and post a 4-3 win over the Bulldogs in Game 1 of the NCAA Super Regional series.



Matty Ott reacts after recording the final out of the 2009 Super Regional versus Rice.





Chris Sciambra follows the flight of his game-winning homer in the 2015 NCAA Super Regional.

The Original Alex Box

Stadium Facts (known as LSU Diamond from 1938-43)

All-Time LSU Record in the Original Alex Box Stadium (1723 games from 1938 - 2008) 1217-509-7 (.708)

First Game

March 12, 1938 New York Giants 6, Philadelphia Phillies 5 (MLB Spring Training Game)

First LSU Game

March 21, 1938 LSU leads Minnesota, 4-2, after three innings when game is halted due to rain

First Complete LSU Game

March 24, 1938 Minnesota 6, LSU 5

First LSU Win

April 11, 1938 LSU 7, Northwestern 6

Final LSU Game June 9, 2008 LSU 21, UC Irvine 7

First LSU Game in the New Alex Box Stadium February 20, 2009 LSU 12, Villanova 3

Chad Ogea was the ace of the Tigers' 1991 pitching staff that propelled LSU to the NCAA South Regional title in Alex Box Stadium. The '91 Tigers advanced to the College World Series and claimed LSU's first national championship. ALL "ORIGINAL" ALEX BOX STADIUM TEAMS

FOUNDATION ERA (1938-83)



Tom Giles





Gerald Keigley LST



Bob Leake



Benny McArdle



Wally McMakin



LSU announced in April 2008 its All-Alex Box Stadium "Foundation Era" Team, an all-star squad of former student-athletes that played for the Tigers from 1938-83.

The 29-member team was selected by a panel of media and former LSU players and coaches. The Foundation Era encompasses the opening of Alex Box Stadium in 1938 through 1983, the year prior to Skip Bertman's appointment as the Tigers' head coach.

The squad includes 11 pitchers, nine infielders, five outfielders and four catchers.



Chip Moses

PITCHERS BRUCE BAUDIER

Metairie, La. (1966-67) WALKER CRESS Ben Hur, Va. (1938-39) **RICK FARIZO** Harvey, La. (1968-71) **RICHARD "DICK" HICKS** Shreveport, La. (1967-68) DAVE MADISON Brooksville, Miss. (1941-43) **BENNY MCARDLE** Baton Rouge, La. (1951-53) PAT MOOCK Baton Rouge, La. (1972-75) **CAL SANTARELLI** Dunedin, Fla. (1982-83) **ALLEN SMITH** Maysville, Ky. (1960-62) **PAUL STEFAN** Nutlev. N.J. (1975-76) **RANDY WILES** New Orleans, La. (1970-73)

CATCHERS

MARK COOPER Pensacola, Fla. (1983-84) **DUANE DEWEY** Westfield, N.Y. (1979) **TOM GILES** Shreveport, La. (1967-68) JERRY MARCHAND Baton Rouge, La. (1952-53)



Roger Sigler



Randy Wiles

INFIELDERS JOE BILL ADCOCK Coushatta, La. (1947) **ALVIN DARK** Comanche, Okla. (1943) **GERALD KEIGLEY** Greenville, Miss. (1971-73) WALLY MCMAKIN Monroe, La. (1973-76) **MIKE MILEY** Metairie, La. (1972-74) JOE MOOCK Baton Rouge, La. (1964-65) HARRY MOREL New Orleans, La. (1963-65) **CHIP MOSES** New Orleans, La. (1980-81) **CONNIE RYAN** New Orleans, La. (1941)

OUTFIELDERS

GENE ACHORD Baton Rouge, La. (1962-64) **CRAIG BURNS** Baton Rouge, La. (1969-71) **BOB LEAKE** St. Francisville, La. (1966-68) **ROGER SIGLER** Cleves. Ohio (1954-57) LARRY WRIGHT Houston, Texas (1975-78)

OMAHA ERA (1984 - 2008)



Patrick Coogan



Chad Cooley



Rick Greene

Mike Sirotka



J.C. Holt



Gary Hymel

Eddie Yarnall



Russ Johnson

The "Omaha Era" team -- announced during the LSU-Mississippi State series in May 2008 -- is composed of former Tigers who played at LSU from 1984 to 2008. The selection of the squad coincided with LSU's final season in 70-year-old Alex Box Stadium.

The team was selected in online voting by fans at LSUsports.net. The squad includes eight outfielders, five catchers, 11 infielders and 14 pitchers.

OUTFIELDERS

LYLE MOUTON Lafayette, La. (1990-91) **ARMANDO RIOS** Carolina, Puerto Rico (1991-93) **ALBERT BELLE** Shreveport, La. (1985-87) **CHAD COOLEY** Lake Charles, La. (1993-96) JEREMY WITTEN Louisville, Ky. (1997-2000) J.C. HOLT Sieper, La. (2002-04) **RYAN PATTERSON** Rowlett, Texas (2003-05) **JON ZERINGUE** Thibodaux, La. (2002-04)



Tim Lanier



Seal Beach, Calif. (1997-2000) TIM LANIER Baton, Rouge, La. (1993-96) MATT LIUZZA Metairie, La. (2003-06) **MIKE BIANCO** Seminole, Fla. (1988-89) **GARY HYMEL** Baton Rouge, La. (1988-91)

INFIELDERS

TODD WALKER Bossier City, La. (1992-94) EDDY FURNISS Nacogdoches, Texas (1995-98) WARREN MORRIS Alexandria, La. (1994-96) **BLAIR BARBIER** Harvey, La. (1997-2000) WALLY PONTIFF Metairie, La. (2000-02) **MIKE FONTENOT** Slidell, La. (2000-01) RYAN THERIOT Baton Rouge, La. (1999-2001) **RUSS JOHNSON** Denham Springs, La. (1992-94) **AARON HILL** Visalia, Calif. (2001-03) **BRANDON LARSON** San Antonio, Texas (1997) **BRAD HAWPE** Fort Worth, Texas (1999-2000)



Doug Thompson

DITCHEDC

PITCHERS
BEN MCDONALD
Denham Springs, La. (1987-89)
PAUL BYRD
Louisville, Ky. (1989-91)
CHAD OGEA
Lake Charles, La. (1989-91)
KURT AINSWORTH
Baton Rouge, La. (1998-99)
BRETT LAXTON
Audubon, N.J. (1993-96)
LANE MESTEPEY
Zachary, La. (2001-05)
PATRICK COOGAN
Baton Rouge, La. (1995-97)
DOUG THOMPSON
Biloxi, Miss. (1997-98)
MIKE SIROTKA
Houston, Texas (1990-93)
EDDIE YARNALL
Coral Springs, Fla. (1994-96)
RUSS SPRINGER
Pollock, La. (1987-89)
RICK GREENE
Miami, Fla. (1990-92)
SCOTT SCHULTZ
Sterling, Va. (1992-95)
LLOYD PEEVER
Stonewall, Okla. (1992)







Location: **Baton Rouge, La.** Founded: **January 2, 1860** Enrollment: **30,099** President: **Dr. F. King Alexander** Major Fields for Bachelor's Degrees: **72** Major Fields for Master's Degrees: **72** Major Fields for Doctoral Degrees: **54**



LSU's Memorial Tower (top main photo) was one of the first structures completed on the present campus and sits east of the quadrangle (above, left). It represents the University as a memorial to those who gave

their lives during World War I. Although it currently houses the LSU Anglo-American Art Museum, plans are in process to return Memorial Tower to a military museum as originally intended. The University lakes (above, right) on the LSU campus give various recreational options.

Louisiana State University and Agricultural & Mechanical College has, throughout its 158-year history, served the people of Louisiana, the region, the nation and the world. LSU is creating a revolution, one of pervasive change and advancement. The focus of the LSU community has been an increased commitment to excellence. Our progress has been dramatic and shows no sign of stopping. Having witnessed many of yesterday's possibilities become today's

> tangible realities, the LSU community set forth to capitalize on its success. The goal was to improve our standing as a nationally competitive flagship university. Following intense discussions among the LSU Board of Supervisors, campus administrators, faculty and student leaders, the objectives required to reach this status crystallized, providing the impetus for LSU's National Flagship Agenda.

2018 BASEBALL OFFICIAL YEARBOOK

Why LSU?

"How could you put a price tag on the experience I had at LSU? You couldn't pay me enough money to take away the College World Series championship or the things I learned from (former LSU head coach) Skip Bertman to the relationships I have with guys like (former LSU teammates) Victor Brumfield and Blair Barbier. You meet all these guys and you have lifelong friends. I could go on and on about guys I still keep in close contact with."

"LSU is my home. It was a place where I made my name and a place where I was able to come here and have fun. It was the best three years of my life. While you are here, have fun and become a master of time management. You need to do what you have to do to make it. Work hard. I have been blessed. Baton Rouge is the place that helped me become who I am. I will never forget this place." "LSU has the greatest fans. Being a hometown girl from Baton Rouge, I knew LSU always took pride in its athletic program. You always hear about Tennessee and Connecticut, but I wanted to be able to help put LSU up there on the map with them. We accomplished a lot during my time. I wouldn't change it for anything. I got to play for one of the greatest coaches in history in Coach Gunter. I got to play with a group of women that became my family."



Seimone Augustus LSU Women's Basketball (2002-06) Two-time National Player of the Year LSU Athletic Hall of Fame Four-Time WNBA Champion Three-Time Olympic Gold Medalist

"As far back as I can remember (riding bicycles, playing little league baseball), I have literally bled purple and gold. It never crossed my mind that there was anywhere else to go other than LSU. The experiences and relationships that I developed at LSU have been an integral part of my life. No other colleges existed in my mind. I am fortunate to have attended a place that I considered a dream and look forward to my association with the University until the day I die."



David Toms LSU Men's Golf (1985-89) 2001 PGA Champion Three-Time All-American LSU Athletic Hall of Fame



LSU Baseball (1999-2001) Two-time MLB World Series Champion with St. Louis Cardinals (2011) and San Francisco Giants (2012)





Did You Know?

Shaquille O'Neal

Four-Time NBA Champion

15-Time NBA All-Star

Three-Time NBA Finals MVP

LSU Men's Basketball (1989-92)

- In the 2009, 2010, 2011, 2012, 2013, 2014, 2015, 2016 and 2017 editions of U.S. News & World Report's America's Best Colleges, LSU is ranked in the first tier for "Best National Universities."
- LSU Adjunct Professor and MIT Professor Emeritus Rainer Weiss and California Institute of Technology professor emeriti Kip Thorne and Barry Barish were awarded the 2017 Nobel Prize in Physics. They are the pioneering leaders of the Laser Interferometer Gravitational-wave Observatory, or LIGO, for the first detection of gravitational waves. The detection confirmed a major prediction of Albert Einstein's 1915 general theory of relativity and opens an unprecedented new window onto the cosmos.
- The LSU College of Engineering announced that more than 450 individual and corporate donors pledged \$52.5 million in private funds, fulfilling the college's commitment to a \$100 million public/private partnership to renovate Patrick F. Taylor Hall.
- LSU is the only public university in Louisiana with top-tier designation by U.S. News and World Report and "Very High Research Activity" designation by the Carnegie Foundation. LSU's commitment to coastal studies is world-renowned.
- According to a study published in the June 2014 Journal of Chemical Education, LSU is the top university in the nation in granting PhD degrees in chemistry to women and underrepresented minority students.



- LSU ranks among the top 30 public universities in total research awards. The University's total federal funding

 from agencies such as the National Science Foundation, National Institutes of Health, and the Department of Homeland Security -- has increased 86 percent or more than \$90 million in recent years.
- Thanks to generous donations from loyal supporters and continued capital outlay from the Louisiana Legislature, campus construction continues on a number of major projects, including the \$110 million College of Engineering renovation.
- With 4,163 students, spring 2017 saw LSU's largest graduating class in university history. LSU's class of 2016-17 was a groundbreaking one for the university in many areas with new records for African American, Asian American, women and overall graduation numbers.

- LSU is the only university in North America where future petroleum engineers can get hands-on training in well control by working at a full-scale well control research and training facility, the Petroleum Engineering Research & Technology Transfer, or PERTT, Laboratory.
- The LSU Robert Reich School of Landscape Architecture undergraduate program is consistently ranked as one of the top programs in the country. For more than 60 years, the program has produced landscape architects who practice all over the world and participate in the full spectrum of the discipline.



N. J. I.

Bo Campbell Auditorium The 1.000-seat auditorium is used through the year as a

SPACE

The 1,000-seat auditorium is used through the year as a classroom and lecture hall. Each seat in the auditorium has space for a laptop and a modem hookup, providing each student unlimited learning opportunities. The auditorium also contains a movie theatre size screen to aid professors with lectures and classroom activities.

COX COMMUNICATIONS Academic Center for Student-Athletes

Study Area

Included in the 54,000 square feet of the Academic Center are individual study areas as well as 14 private computer rooms for student-athletes to work one-on-one with tutors or by themselves.

> Academic counselor Kirstin DeFusco (left) supervises the Tigers' progress in the classroom.



Amenities

 54,000 square feet of working space

- ▶ 136 computer workstations
- 12 private computer rooms in a state-of-the-art computer lab
- Additional study rooms and classrooms for private or group study
- Electronic scheduling of tutoring sessions
- A 1,000-seat auditorium for classes and lectures

Computer Stations

The Cox Communications Academic Center for Student-Athletes is at the forefront of today's educational technology. Since the spring of 2009, the academic center has upgraded over 170 computers, including both PC and Mac.



The Library The library provides a perfect setting for individual study, or with a tutor as a group.

Academic Center

COX COMMONICATIONS ACADEMIC CENTER FOR STUDENT AL A \$15 million renovation to the Gym Armory in 2002 made it one of the nation's premier academic centers. Improvements to the existing center give LSU student-athletes the best opportunity for success by providing access to the latest technology, as well as an array of expanded services.

Media Training

LSU is one of the few schools where student-athletes go through media training to enhance their communication skills. Dr. Tommy Karam (above) and Dr. Shirley White are two experts in the field who give training sessions to student-athletes on campus. The Academic Center features a mock press conference setting to get student-athletes acclimated to giving interviews in front of both print and electronic media. Karam and White record the mock interviews on camera and then provide feedback, allowing student-athletes to become more comfortable and confident when doing actual interviews.



Academic Success

CRITICAL TO THE DEVELOPMENT OF A STUDENT-ATHLETE IS AN ADEQUATE ACADEMIC FACILITY AND CAPABLE STAFF TO FURTHER THE ATHLETE'S PROGRESS.

The Cox Communications Academic Center for Student-Athletes is responsible for overseeing the educational development and progress toward graduation for all student-athletes. The staff acts as a liaison between the student-athlete and the academic communities and insures that student-athletes comply with academic rules established by the University, NCAA and Southeastern Conference. The staff also coordinates academic programs designed to assist student-athletes in acquiring a quality education.



Former LSU pitcher Bhrett McCabe received his Ph.D in psychology in 2003.



Michael Hollander, a four-time member of the SEC Academic Honor Roll, received his LSU Law School degree in May 2013.

2018 BASEBALL OFFICIAL YEARBOOK

Vision

To be the premier provider of transformative student-athlete support services.

Mission

Our team is committed to challenging student-athletes to achieve their highest level of intellectual and personal development.

Goals & Objectives

- 1. Graduate Our Student-Athletes 2. Prepare Student-Athletes for Life
- After LSU 3. Promote and Preserve Academic Integrity Through Education and
- Example 4. Nurture the Personal Well-Being and
- 4. Nurture the Personal well-Being and Professional Aspirations of Our Team

LSUsports.net/360

Academic Success

INTRO



Academic All-American Warren Morris (right), pictured

with former LSU President Dr. William Jenkins,

received a zoology degree in December, 1997.



Rick Greene graduated in communication studies in 2003. Greene was the top relief pitcher on LSU's first national championship team in 1991.

EXCELLENCE IN THE CLASSROOM

The LSU baseball program has demonstrated excellence on and off the field since Paul Mainieri was hired in June 2006. Along with achieving national prominence on the diamond, the program has recorded a perfect 1,000 Academic Progress Rate, reaching that standard during the 2007-08 academic year.

"Having gone into this profession to be an educator and teacher, it is of course important for youngsters to fulfill their potential as baseball players, but it is even more important for them to earn their degrees and become contributing people in society once they finish their playing careers," Mainieri said.

Of the 113 baseball players that have concluded their collegiate careers at LSU during the 11-season Paul Mainieri Era, 77 Tigers have already earned their LSU degrees. Of the 77 that have graduated, 14 of those student-athletes actually graduated before entering professional baseball. In addition, 17 players returned to LSU in the off seasons while playing professional baseball to complete their degree requirements. Of the remaining 36 players that have not yet graduated, 35 are either currently engaged in their professional baseball careers or just concluded their professional career in the last two years, and many are working toward earning their degrees in the off seasons.

In summary, 112 of the 113 players that concluded their collegiate playing careers at LSU under Paul Mainieri in the last 11 years will have earned a degree from LSU, will have played professional baseball, or will have both played pro ball AND earned a degree from LSU!

Over the 11 seasons of Mainieri's tenure, 115 LSU players have earned SEC Academic Honor Roll recognition, including a school-record 14 players in 2008.

ACADEMIC CENTER TEAM



Assistant Vice Chancello

ASHI FY GRANGER

Learning Specialist

WALT HOLLIDAY

Director of Academic Affairs

MARISA BLACKLEDGE DR. LOUISE BODACK KIRSTIN DEFUSCO





DOROTHY KEMP



LYDIA DORSEY

Tutorial Coordinator



JONATHAN I EVESOUE Technology Manage

CARLI FAULKNER

Manager of Studen

Learning



DEDRICK FORD

Learning Specialis



13 LSU Baseball **Plavers Named to** 2017 SEC Academic Honor Roll

Brvce Adams Brennan Breaux Nick Coomes Antoine Duplantis **Cole Freeman Caleb Gilbert** Beau Jordan Hunter Kiel Alex Lange Michael Papierski Russell Reynolds Kramer Robertson **Collin Strall**

Student Affairs

BRAD JONES





JASON SHAW Associate Directo



ADRIANA MASON SARAH MORAN Manager of Inter Operations







CAROLE WALKER Senior Associate Directo

77 LSU Baseball Graduates in the Paul Mainieri Era (2007-17)

Bryce Adams Ben Alsup Ragan Baker Kyle Beerbohm Kevin Berry Paul Bertuccini Michael Bonura Brent Bonvillain Kyle Bouman Joey Bourgeois Jared Bradford

Daniel Bradshaw Steven Broschofsky Ryan Byrd Nolan Cain Alden Cartwright Louis Coleman **Chris Cotton** Kirk Cunningham Will Davis (Master's) Blake Dean **Beau Didier**

Clay Dirks Hunter Devall Johnny Dishon **Brady Domangue** Grant Dozar Alex Edward **Kevin Farnsworth** Henri Faucheux Cole Freeman Matt Fury Nate Furv

Matt Gaudet Cade Gautreau Micah Gibbs Tyler Hanover Buzzy Haydel Derek Helenihi Michael Hollander(Law) Christian Ibarra Chris Jackson Mason Katz Alex Lange

Jason Lewis Mike Lowery Mikie Mahtook Spencer Mathews Kurt McCune Chris McGhee Sean McMullen Tyler Moore Hunter Newman Austin Nola Sean Ochinko

Matty Ott Zac Person Stuart Peterson Jared Poche' Nicholas Pontiff Michael Reed **Russell Reynolds Raph Rhymes** Jordan Rittiner **Kramer Robertson** Jordan Romero





31

CHAMPS Program

INTRO

The Tigers spent an afternoon with children at the University of Nebraska Medical Center during LSU's 2017 trip to the College World Series.

Baseball in the Community



Coach Paul Mainieri participates in the ALS Walk to assist in the battle against Lou Gehrig's Disease.



LSU pitcher Alex Lange greeted a young fan prior to a game in Alex Box Stadium as part of the Dreams Come True of Louisiana program.



LSU

The LSU baseball team participates each year in the Buddy Walk, an event designed to promote awareness and inclusion of people with Down Syndrome.



INTRO

"Through workshops, service projects, and social events, CHAMPS brings LSU student-athletes information that will prepare them for the biggest game of all - the game of life!"

-SHAQUILLE O'NEAL, LSU ALL-AMERICAN AND 15-TIME NBA ALL-STAR





Community Outreach







Baseball players help LSU freshmen move into their dorms at the start of the fall semester.





Athletic Training

LSU boasts the largest and most complete athletic training facilities in all of collegiate athletics with both the Football Operations Center and the Broussard Center for Athletic Training in Tiger Stadium. Both are furnished with the latest in technology and equipment. The Operations Center training room features a full view of the practice fields, two hot/cold jacuzzis and an underwater treadmill. The Broussard Center includes an on-site x-ray room, an in-house pharmacy, as well as the largest hydrotherapy pool in both collegiate and professional sports and is one of the few collegiate training centers with a full-service pharmacy and a full-service vision center.

Hydrotherapy Treatment

An integral part of rehabbing and developing LSU student-athletes is the operations center's hot/cold jacuzzis and an underwater treadmill in a fully equipped Hydrotherapy room. The Broussard Training Center boasts the largest hydrotherapy pool in both collegiate and professional sports.



Broussard Athletic **Training Center**

No lo

The two-story, 22,000-square-foot facility contains 20 treatment tables with the newest forms of modalities available, 14 taping stations, a 1,600-square-foot rehabilitation area which contains the latest rehabilitation equipment including the Cybex Norm, Woodway treadmills and Body Master select rise equipment. LSU's multi-million dollar athletic training facility is named in honor of Dr. Martin J. Broussard (left), the legendary trainer whose career spanned over 40 years at LSU.



GO ONLINE: LSUsports.net/athletictrainin

LSUsports.net/360

2018 BASEBALL OFFICIAL YEARBOOK

Athletic Training Center

INTRO

Road To Recovery

LSU is one of the top schools in the nation in getting its student-athletes back on the track in a timely manner following an injury. The training staff takes a progressive approach to injury identification and thinks "outside of the box." LSU consults with allied health professionals and uses state-of-the-art surgical procedures that give an athlete a quicker recovery time while looking out for his or her future.



LSU baseball trainer Cory Couture (left)



Real-Time X-Rays A new state-of-the-art fluoroscope wa

A new state-of-the-art fluoroscope was added in the summer of 2008 that provides LSU trainers the opportunity to take x-rays on site. The machine can provide real-time images of the internal structures of a patient.



Alex Box Stadium Training Room



Fueling Station LSU Athletic Training is a pioneer in the use of sound nutritional practices for student-athletes, an effort led by Lauren Reagan, coordinator of sports nutrition.



Dental Center A fully functional dental center, staffed by Dr. John Vance, is located inside the Broussard Center for Athletic Training.



Vision Center Eye exams for LSU's student-athletes are conducted in a convenient location in the Broussard Center for Athletic Training.

Pharmacy

The LSU Athletic Training Pharmacy is the only one of its kind in college athletics. The LSU Athletic Training Pharmacy provides the Tigers with first-class service in a convenient location.

2018 BASEBALL OFFICIAL YEARBOOK



Travis Roy supervises the Tigers' strength and conditioning program.

Strength & Conditioning




LSU strength and conditioning coordinator Tommy Moffitt, who was named the 2003 College Football Strength and Conditioning Coach of the Year by the America Football Monthly, has proven to be a perfect fit in Purple and Gold. Since Moffitt joined the Tigers for the 2000 season, LSU has featured some of the bestconditioned student-athletes in the nation.

Prior to coming to LSU, Moffitt earned the 1999 College Football Strength and Conditioning Coach of the Year honor by the Professional Football Strength and Conditioning Coaches Society.

Moffitt's staff includes 2012 LSU graduate Travis Roy, who supervises the baseball team's strength program.








LSU baseball players work out at the state-of-the-art weight room located in the Football Operations Center.

Strength and conditioning can be the heart and soul of an athletic program's success, and LSU has taken great strides to improve its strength program and facilities. LSU student-athletes enjoy one of the finest strength and conditioning facilities in the nation. It features the latest in both strength training and cardiovascular training equipment.

> Right: Strength Coach Travis Roy is in his third full-time season with the LSU Baseball program. Below: The Tigers trained with U.S. Marines during Fall 2014 conditioning drills.







LSU pitcher Jared Poche' is interviewed by ESPN's Laura Rutledge after he defeated Florida State in the 2017 College World Series.

Eyes on the Tigers

ON THE TUBE

LSU appears on television or online 383 times over the past eight seasons

The Tigers are the nation's most-watched team as LSU appears on national networks like ESPN, ESPN2, ESPNU, WatchESPN, SEC Network, SEC Network + and CBS Sports Network, and on regional network Cox Sports Television.

HIGH RATINGS AT THE CWS

The two-game 2017 CWS Finals between Florida and LSU averaged a total live audience of 1,945,000 viewers, the second-most watched twogame series in Finals history and the most-watched Finals of any kind since 2014.

The CWS Finals audience surpassed more than two million viewers for Game Two, as the contest averaged a total live audience of 2,067,000 viewers, the most-watched second game in the best-of-three format in five years.

Buoyed by LSU's success, the New Orleans market was by far the highest-rated market throughout both the College World Series Finals (19.3 average) and the entire event (8.9 rating).



Coach Mainieri meets with the huge media contingent that covers the Tigers on a regular basis on a practice day at an Omaha high school during the 2017 College World Series.

INTRO



The Tigers have over **600,000** followers on Facebook and Twitter!

The LSU baseball program has increased its number of Facebook and Twitter fans to over 600,000 as the Tigers are the most-followed team in college baseball.

LSU Baseball has over 385,000 Facebook fans and over 260,000 Twitter followers.

LSU is No. 32 in the sportsfangraph.com rankings of baseball social media followers, trailing only 30 MLB clubs and MLB's official social media accounts. The Tigers are ranked ahead of every minor league organization and all other college baseball programs.

Follow LSU Baseball on the following accounts:

FACEBOOK: facebook.com/lsubaseball TWITTER: twitter.com/lsubaseball INSTAGRAM: instagram.com/lsubaseball





TIGERS GO GLOBAL

U.S. troops overseas show their support for LSU

LSU baseball coach Paul Mainieri welcomed a special guest to his Alex Box Stadium office in the summer of 2010, as Cpl. Brandon Spillman of the Louisiana Army National Guard presented him with a flag from the 256th Brigade Special Troops Battalion deployed in Iraq. Spillman, a New Roads, La. resident, said the flag was a token of appreciation for the support the soldiers received from Mainieri and his

players. The flag features the image of a castle, the symbol of the engineer corps of the Army.

"Coach Mainieri and his players autographed an LSU flag and mailed it to us in Iraq," Spillman explained. "It meant so much to us to know that the Tigers were thinking of us back home. We wanted to return the favor with the engineer flag signed by our entire company."

"We are extremely honored to receive this flag from Cpl. Spillman and are humbled by this gesture," Mainieri said. "Our soliders in Iraq and around the world are real heroes, and we're thankful every day for their unselfish service to our country."



LSU Greats

INTRO

The following 12 individuals are the only student-athletes to have their jerseys retired by LSU. Men's basketball has retired the No. 23 for Pete Maravich, No. 50 for Bob Pettit, Jr., No. 33 for Shaquille O'Neal and No. 40 for Rudy Macklin. Women's basketball retired the No. 33 for Seimone Augustus and the No. 34 for Sylvia Fowles. Football's only two retired jerseys are the No. 20 worn by Billy Cannon and the No. 37 worn by Tommy Casanova. Baseball retired the No. 15 in honor of longtime coach and former athletics director Skip Bertman, the No. 19 for Ben McDonald, the No. 36 for Eddy Furniss and the No. 12 for Todd Walker.



50 Bob Pettit

Pettit led LSU to its first NCAA Final Four in 1953 and he later became the first player in NBA history to exceed the 20,000-plus point barrier. Pettit is a member of the NBA Hall of Fame, and in 1997, he was named as one of the top 50 players in NBA history.




23 Pete Maravich

"Pistol Pete," Maravich still holds the NCAA record for career points with 3,667 and for career scoring average with 44.2 points a game. He was selected the National Player of the Year in 1970 after leading the Tigers to the NIT Final Four. He scored 50-plus points an amazing 28 times. He went on to a 10-year professional career and was selected as one of the NBA's 50 greatest players in 1997.




20 Billy Cannon

One of the true legends of college football in the South, Billy Cannon was the 1959 Heisman Trophy winner and helped the Tigers to the 1958 national title. Cannon's most memorable performance came in 1959 against Ole Miss when No. 1 LSU trailed No. 3 Ole Miss 3-0 in the fourth quarter. He fielded a punt, broke seven tackles and returned it 89 yards for the 7-3 victory. He went on to a successful 11-year professional career.




33 Shaquille O'Neal

Shaquille O'Neal was the first pick in the 1992 NBA Draft. He was named MVP of the league in 2000 and was a three-time NBA Finals MVP after leading the Los Angeles Lakers to three World Championships. At LSU, O'Neal averaged 21.6 points and 13.6 rebounds for his career, and in 1991, he was named the World's Amateur Athlete of the Year as well as SEC Athlete of the Year and National Player of the Year. In 1997, he was named as one of the top 50 players in NBA history.



15 Skip Bertman

A legend in the college baseball ranks, Skip Bertman created a dynasty at LSU, guiding the Tigers to five national titles in a 10-year stretch from 1991-2000. He also coached the United States to a bronze medal at the 1996 Olympics in Atlanta and was an assistant on the gold medal-winning U.S. squad in Seoul, Korea, in 1988. Bertman retired from coaching following the 2001 season and served as LSU's athletics director for seven years. Bertman was inducted into the College Baseball Hall of Fame in 2006.




40 Rudy Macklin

Rudy Macklin was a two-time basketball All-American selection during his Tiger career from 1976-81 during which time he became LSU's all-time leading rebounder with 1,276 boards and the second-leading scorer in school history behind only the legendary Pete Maravich with 2,080 points. He led the Tigers to two Elite Eight appearances and the 1981 Final Four in Philadelphia. He still holds the school single game rebound record with 32, a mark like some of the great records in any sport that may never be broken.



About LSU Retired Jerseys

A new provision of the LSU jersey retirement bylaws says that the retirement of a student-athlete's jersey in a particular sport does not preclude a current student-athlete in that sport from wearing the jersey number in that or any other sport, subject to the discretion of the head coach. This provision applies only to jerseys retired after January 1, 2007, so the numbers worn by Maravich, Pettit, O'Neal, Cannon and Bertman may never again be worn by future student-athletes in their respective sports. To have a jersey retired at LSU, an athlete must have completed intercollegiate competition for LSU a minimum of five years prior to nomination. Athletes must have demonstrated truly unusual and outstanding accomplishments, exceeding and in addition to all criteria used for Hall of Fame selection. Nominees must have a unanimous vote of support from the Hall of Fame committee.



37 Tommy Casanova

Tommy Casanova is the only three-time All-American in the history of LSU football and is a member of the College Football Hall of Fame. During his Tiger career from 1969-71, Casanova personified versatility for his myriad of talents as he played offense, defense, returned punts and kickoffs. One of just two three-time All-SEC performers at LSU, he played six seasons with the Cincinnati Bengals of the NFL while earning his medical degree.



19 Ben McDonald

Ben McDonald won the prestigious Golden Spikes Award, given annually to the nation's most outstanding player, in 1989 and is a member of the College Baseball Hall of Fame. He led LSU to two College World Series appearances. In 1989, McDonald was named National Player of the Year by Baseball America, The Sporting News and Collegiate Baseball. He was selected by the Baltimore Orioles as the No. 1 pick in the major league draft in 1989 and went on to enjoy a 10-year major league career with the Orioles and the Milwaukee Brewers.



33 Seimone Augustus

Seimone Augustus is the only women's basketball player in school history to earn State Farm Coaches Association All-America honors three times: 2004, 2005 and 2006. Augustus became LSU's first NCAA National Player of the Year, and she claimed the honor twice in 2005 and 2006. A 2006 graduate of LSU, Augustus was the 2012 WNBA Finals MVP after winning a world title. She also led the United States to Olympic gold medals at the 2008 Beijing and 2012 London Games.



36 Eddy Furniss

Eddy Furniss enjoyed one of the best four-season stretches (1995-98) in college baseball history. Furniss is still the Southeastern Conference all-time leader in hits (352), home runs (80), RBI (308), doubles (87) and total bases (689). He was selected in the fourth round of the 1998 Major League Draft by the Pittsburgh Pirates and played five seasons in the minor leagues before retiring to concentrate on a career in medicine.



12 Todd Walker

Todd Walker, a two-time first-team All-American, led the Tigers to the national championship in 1993, earning the College World Series Most Outstanding Player award. Known for his incredible work ethic, Walker was a two-time finalist for the Golden Spikes Award, a first-team All-SEC member three years and the SEC Player of the Year in 1993. He posted a .396 career batting average, and he completed his collegiate career as the SEC all-time leader in hits (310), runs (234), RBI (246) and total bases (557). Walker was the eighth overall selection in the 1994 Major League Baseball Draft and enjoyed a 12-year big league career.



34 Sylvia Fowles

Sylvia Fowles, a Miami native, was a two-time All-American center at LSU, and she led the Lady Tigers to four consecutive Final Four appearances from 2005 through 2008. She was the 2008 National Defensive Player of the Year and the SEC Player of the Year, and she earned All-SEC honors in each of her final three seasons. A 2009 LSU graduate, she established school career records for rebounds (1,570), blocked shots (321) and free throws made (494). Fourles is a three-time Olympic gold medalist, the 2017 MVP of the WNBA, a two-time WNBA champion and the WNBA Defensive Player of the Year in 2011, 2013 and 2016.



INTRO



Skip Bertman directed LSU to five national championships and 11 CWS appearances.



Ben McDonald, the 1989 Golden Spikes Award winner, still holds the LSU career strikeout mark with 373.



Todd Walker (center) was joined by Skip Bertman (left) and Eddy Furniss (right) at Walker's Jersey Retirement Ceremony in April 2017.



Eddy Furniss (left) was joined by Skip Bertman at the 2010 College Baseball Hall of Fame induction ceremony in Lubbock, Texas.

Skip Bertman

2003 American Baseball Coaches Association Hall of Fame Inductee 2006 College Baseball Hall of Fame Inductee LSU Jersey #15 Retired in May 2001

Skip Bertman is LSU's all-time winningest coach, as he compiled an 870-330-3 (.724) record in 18 seasons (1984-2001). Bertman, the National Coach of the Year in 1986, 1991, 1993, 1996, 1997 and 2000, and the 1996 United States Olympic head coach, guided the Tigers to five national championships (1991, 1993, 1996, 1997, 2000) and 11 College World Series appearances (1986, '87, '89, '90, '91, '93, '94, '96, '97, '98, '00). Under Bertman, LSU finished in the Top 7 in the national polls in 12 of his final 16 seasons.

Bertman was a member of the inaugural class of the College Baseball Hall of Fame that was inducted in July 2006. He is one of only three coaches to have won five College World Series titles. Southern Cal's Dedeaux won 10 CWS crowns from 1958-78, and Augie Garrido has captured five championships with two schools (Cal State Fullerton, 1979, '84, '95; Texas, 2002, '05). Bertman was named to the CWS Legends team in 2010.

Ben McDonald

2008 College Baseball Hall of Fame Inductee LSU Jersey #19 Retired in May 2009

McDonald, a 6-7 right-hander from Denham Springs, La., capped a magnificent 1989 season by receiving the Golden Spikes Award, given by the United States Baseball Federation to the nation's most outstanding amateur player. McDonald, who was also named National Player of the Year by Baseball America, The Sporting News and Collegiate Baseball, was the first player chosen in the free-agent amateur draft and made his major league debut with the Baltimore Orioles in September, 1989.

McDonald, who set an LSU career mark with 373 Ks, established Southeastern Conference standards for single-season strikeouts (202), innings pitched (152.1) and consecutive scoreless innings (44.2). A two-time All-American and a 1988 Olympic gold medalist, he finished his LSU career with a 29-14 record and a 3.24 ERA.

McDonald, who enjoyed an excellent 10-year major league career with the Orioles and Milwaukee Brewers, also lettered as an LSU basketball player. He was a member of the 1986-87 Tiger hoops squad which advanced to the Elite Eight of the NCAA Tournament.

Todd Walker

2009 College Baseball Hall of Fame Inductee LSU Jersey #12 Retired in April 2017

Todd Walker was voted in 1996 as the second baseman on the College World Series All-Time Team by the readers of the Omaha World-Herald. Walker, a 2006 inductee into the LSU Athletics Hall of Fame, completed a brilliant three-year LSU career in 1994 as he became the SEC's all-time leader in hits (310), runs (234), RBI (246) and total bases (557). A 1993 and 1994 All-America selection, he helped lead LSU to the '93 national championship and was named the Most Valuable Player of the CWS. Walker, a native of Bossier City, La., was a 1994 finalist for the Golden Spikes Award and the Smith Award, as he batted .393 with 18 homers and 68 RBI. He was also named the Most Outstanding Player of the '94 NCAA South Regional, and he was selected to the CWS All-Tournament team. Walker finished his career as LSU's all-time leader in hits, runs, RBI, total bases, home runs (52), doubles (61), triples (15) and batting average (.396). Walker was named to the CWS Legends team in 2010.

Eddy Furniss

2010 College Baseball Hall of Fame Inductee LSU Jersey #36 Retired in April 2016

LSU first baseman Eddy Furniss culminated a sterling four-year career by receiving the 1998 Dick Howser Trophy as college baseball's most outstanding player. Furniss, a 2007 inductee into the LSU Athletics Hall of Fame, finished his career as the SEC's all-time leader in hits (352), home runs (80), RBI (308), doubles, (87) and total bases (689). He is also No. 1 on the LSU career list for slugging percentage (.727) and walks (191). In NCAA annals, Furniss finished his career No. 3 all-time in total bases, No. 4 in home runs and doubles, and No. 5 in RBI. The Nacogdoches, Texas, native -- who posted a .371 lifetime batting average -- hit .403 in 1998 with 27 doubles, three triples, 28 homers, 85 runs and 76 RBI, earning First-Team All-America and all-SEC honors. He was also voted a second-team Academic all-American with a 3.5 gpa in zoology.

Paul Mainieri has guided LSU to five CWS berths in 11 seasons.

Paul Mainieri

2014 ABCA Hall of Fame Inductee

Paul Mainieri, who directed LSU to the 2009 College World Series title, was inducted into the American Baseball Coaches Hall of Fame in January 2014. The 2009 national championship is one of the many highlights of Mainieri's 11-season tenure at LSU, which has featured five College World Series appearances, seven NCAA Regional titles, four Southeastern Conference championships, six SEC Tournament titles and six SEC Western Division crowns. Entering his 36th season as a college head coach, Mainieri is one of only seven NCAA coaches to have won a national championship and over 1,300 games during his career.

Mainieri joined in the ABCA Hall of Fame his father, Demie Mainieri, who directed Miami-Dade North Community College to 1,012 wins and a national title in his 30-year career. Demie and Paul Mainieri are the only father-son combination in the ABCA Hall of Fame.

MEN OF HONOR

Two of the finest men to wear an LSU baseball uniform - third baseman Wally Pontiff and pitcher Robbie Smith - were recognized on LSU's Wall of Honor, the center field wall of the original Alex Box Stadium. Their jersey numbers were painted on the wall as tributes to individuals who brought esteem to the university through their exploits on the field and through their accomplishments as vital citizens. Pontiff and Smith were honored posthumously.



Robbie Smith

Smith, a trooper for the Florida Highway Patrol, was killed in Miami in July 1997, when a man slammed his car into the back of Smith's parked police cruiser. The 34-year-old Smith, was trapped inside his car, which exploded on impact on Interstate 95.

Smith, a four-year veteran of the Florida Highway Patrol, had served with the Tri-County DUI Task Force for the 18 months prior to his death. The federally funded program allows nine state troopers from Dade, Broward and Palm Beach counties to stop drunk drivers and bring them to jail. For four years, Smith had been a member of the "One Hundred Club," a group of troopers recognized by the Florida Highway Patrol and Mothers Against Drunk Driving for having arrested more than 100 drunk drivers annually.

Smith came to the LSU baseball program in the fall of 1983 as a transfer from Miami Dade South Junior College. He pitched for head coach Skip Bertman's first two LSU teams in 1984 and 1985, serving as the '85 team captain. Smith earned 1985 all-Southeastern Conference honors, posting a 6-1 record and a 3.83 ERA in 80 innings of work. He recorded 71 strikeouts and 35 walks in helping the '85 Tigers win the SEC Western Division and advance to an NCAA regional for the first time in 10 vears.

Smith pitched in the Minnesota Twins organization from 1985 to 1989, and he earned his bachelor's degree from LSU in 1989.

Smith is survived by his wife Lisa; their twins, Todd Michael and Taylor Marie; his parents David and Brenda Smith; and his brother Danny Smith, a former Florida Highway Patrol trooper. Danny Smith pitched at the University of Miami when Bertman worked as an assistant coach there.

Wally Pontiff

Pontiff died on July 24, 2002, in his parents' Metairie, La., home due to heart abnormalities.

A three-year letterman, the 21-year-old star was the designated hitter on LSU's 2000 NCAA championship team, and he was the Tigers' starting third baseman in 2001 and 2002. A biological sciences major with a 3.25 gpa, Pontiff was named to the 2002 District VI Academic all-America team. and he was a two-time of the Southeastern Conference Academic Honor Roll.

Pontiff was selected by the Oakland Athletics in the 21st round of the 2002 major league baseball draft. Prior to his death, he was considering a decision to either sign with the Athletics or return to LSU for his senior season.

As a freshman, Pontiff helped lead the Tigers to the 2000 national title, batting .347 with 20 doubles, seven homers and 45 RBI. He was voted the Most Outstanding Player of the 2000 SEC Tournament, and he was named an honorable mention Freshman all-American by Collegiate Baseball magazine.

Pontiff also hit .347 in 2001 with nine doubles, seven homers and 58

RBI. He earned first-team all-SEC recognition, and he was voted to

the NCAA Baton Rouge Regional all-tournament team. The Tigers reached the NCAA Super Regional round and completed the season ranked No. 9 in the country.

He batted .339 in 2002 with

20 doubles, six homers and 46 RBI, earning second-team all-SEC honors as the Tigers advanced to an NCAA Super Regional and finished No. 11 in the nation.

Pontiff completed the 2002 season on the LSU career Top 10 lists in three offensive categories -- hits (9th, 254), doubles (tied for 7th, 49) and batting average (10th, .344).

Prior to beginning his collegiate career, he was an honor roll student and all-state baseball player at Jesuit High School in New Orleans.

Pontiff is survived by his father Wally, Sr.; his mother, Terry; a younger sister, Haley; and a younger brother, Nicholas.

First-Team All-Americans



Allen Smith | LHP • Maysville, Ky. 1961 First-Team All-American

SMITH'S	LSU CARE	ER STATIST	ICS						
YEAR	W-L	ERA	IP	H	R	ER	BB	SO	
1960	5-5	2.31	70.1	55	27	18	21	46	
1961	10-2	1.34	88.0	53	18	13	25	75	
1962	7-2	1.93	79.0	59	30	17	27	54	
TOTAL	22-9	1.82	237.1	167	75	48	73	175	





YEAR	G	AB	R	Н	AVG.	2B	3B	HR	RBI	BB	SO	SB
1972	39	120	27	40	.333	7	1	8	31	22	16	3
1973	31	99	22	27	.273	4	2	2	11	21	28	3
1974	35	102	19	28	.275	6	4	3	16	24	13	5
TOTAL	105	321	68	95	.280	17	7	13	58	67	57	11





1988 & 1989 First-Team All-American

1989 Golden Spikes Award Recipient

MCDON/	ALD'S LSU C	AREER ST	ATISTICS									
YEAR	G-GS	W-L	ERA	SV	CG	SHO	IP	н	R	ER	BB	SO
1987	14-4	2-3	4.06	1	0	0	37.2	43	19	17	4	27
1988	22-14	13-7	2.65	1	10	0	118.2	96	46	35	27	144
1989	26-21	14-4	3.49	4	8	3	152.1	124	68	59	40	202



Wes Grisham | OF • Norman, Okla.

3.24 6 18 3

1990 First-Team All-American

29-14

TOTAL

62-39

GRISHAM	I'S LSU CA	REER STAT	ISTICS										
YEAR	G	AB	R	н	AVG.	2B	3B	HR	RBI	BB	SO	SB	
1989	72	291	68	106	.364	26	6	19	85	31	44	11	
1990	73	278	65	100	.360	18	4	11	72	34	41	5	
TOTAL	145	569	133	206	.362	44	10	30	157	65	85	16	

308.2

263 133 111 71

373

Lloyd Peever | RHP • Stonewall, Okla.

1992	First-T	eam Al	l-Amer	ican								
1992	Collegi	ate Bas	eball N	latior	nal Pl	ayer o	of the	Yea	r			
PEEVER	'S LSU CAR	EER STATI	STICS									
YEAR	G-GS	W-L	ERA	SV	CG	SHO	IP	H	R	ER	BB	SO
1992	17-15	14-0	1.98	0	3	1	104.2	67	25	23	20	116



Todd Walker | 2B • Bossier City, La.

1993 & 1994 First-Team All-American 1993 College World Series Most Outstanding Player 1992 National Freshman of the Year All-Time College World Series Team WALKER'S LSU CAREER STATISTICS YEAR ٨R D DDI AVC DD cn ш TD CDCT

1 5 7 10		n		ILDI		~~	35	iiii		0101			00	
1992	250	72	100	76	.400	21	3	12	163	.652	38	28	18	
1993	276	85	109	102	.395	17	11	22	214	.775	49	35	14	
1994	257	77	101	68	.393	23	1	18	180	.700	52	28	19	
TOTAL	783	234	310	246	.396	61	15	52	557	.711	139	91	51	



Brett Laxton | RHP • Audubon, N.J.

1993 First-Team All-American 1993 National Freshman of the Year

LAXTON'S LSU CAREER STATISTICS YEAR G-GS W-L ERA SV CG SHO IP н ER BB SO R 1993 19-17 12-1 1.98 109 67 47 98 1 32 24 Λ 5 1994 54 14-14 4-5 66 63 46 32 38 4.36 Λ 0 1995 13-13 4-4 4.37 Λ Λ Λ 68 65 44 33 42 65 1996 14-12 8-2 3.54 0 0 0 56 50 29 22 28 55 TOTAL 60-56 28-12 151 111 155 272 3.34 0 1 299 245 6



INTRO



Russ Johnson | SS • Denham Springs, La.

1994 First-Team All-American 1994 SEC Player of the Year JOHNSON'S LSU CAREER STATISTICS

201111001110	LOO ONNEL		01100										
YEAR	G	AB	R	H	AVG.	2B	3B	HR	RBI	BB	SO	SB	
1992	63	240	61	81	.338	16	3	7	49	29	35	16	
1993	71	259	83	92	.355	18	3	8	58	67	24	19	
1994	66	234	72	96	.410	26	4	17	74	67	25	26	
TOTAL	200	733	216	269	.367	60	10	32	181	163	84	61	

93.1 80 32 31 29 76

66.0 76

118.2 112

117 0 97

398.0 365

43

60 43 29

49 45 27

184 155

36

33

118 409

52

131

150













Eddie Yarnall | LHP • Coral Springs, Fla.

4.91

3 46 Λ 6 Λ

SV CG SHO IP н R ER BB SO

3 0

1 4 1

4

13

2

1996 First-Team All-American VARNALL'S I SIL CARFER STATISTICS

G-GS W-L ERA

79-54 38-12 3.51

1-10 8-3 2.90 0

19-17 12-2 3.26

16-15 11-4

23-12 7-3

TAKNALL 5	LOU LAKEEK	STATIS	11162										
YEAR	G-GS	W-L	ERA	SV	CG	SHO	IP	H	R	ER	BB	SO	
1994	5-5	0-0	10.95	0	0	0	12.1	12	16	15	10	17	
1995	16-10	5-0	3.45	0	1	0	60	46	29	23	36	87	
1996	19-17	11-1	2.38	0	3	0	124.2	89	37	33	52	156	
TOTAL	40-32	16-1	3.24	0	4	0	197	147	82	71	98	260	

Eddy Furniss | 1B • Nacogdoches, Texas

1996 & 1998 First-Team All-American 1998 Dick Howser Award Recipient 1996 SEC Player of the Year

EIIDNISS' I SIL CADEED STATISTICS

	oo onneen o		100										
YEAR	AVG.	G	AB	R	H	2B	3B	HR	RBI	BB	SO	SB-A	
1995	.326	62	215	30	70	14	1	9	52	15	44	2-2	
1996	.374	66	238	69	89	21	1	26	103	46	43	1-2	
1997	.378	70	259	77	98	25	0	17	77	58	56	0-3	
1998	.403	67	236	85	95	27	3	28	76	72	40	0-3	
TOTAL	.371	265	948	261	352	87	5	80	308	191	183	3-10	

Patrick Coogan | RHP • Baton Rouge, La.

1997 First-Team All-American

COOGAN'S LSU CAREER STATISTICS

1995 8-2 2-0 3.72 0 0 19.1 15 9 8 3 27 1996 26-10 6-0 4.13 1 0 0 80.2 88 48 37 28 95 1997 25-17 14-3 4.46 3 3 0 125 114 69 62 36 144													
1996 26-10 6-0 4.13 1 0 0 80.2 88 48 37 28 95 1997 25-17 14-3 4.46 3 3 0 125 114 69 62 36 144	YEAR	G-GS	W-L	ERA	SV	CG	SHO	IP	H	R	ER	BB	SO
1997 25-17 14-3 4.46 3 3 0 125 114 69 62 36 144	1995	8-2	2-0	3.72	0	0	0	19.1	15	9	8	3	27
	1996	26-10	6-0	4.13	1	0	0	80.2	88	48	37	28	95
TOTAL 59-29 22-3 4.28 4 3 0 225 217 126 107 67 266	1997	25-17	14-3	4.46	3	3	0	125	114	69	62	36	144
	TOTAL	59-29	22-3	4.28	4	3	0	225	217	126	107	67	266

Brandon Larson | SS • San Antonio, Texas

1997 First-Team All-American 1997 College World Series Most Outstanding Player LARSON'S LSU CAREER STATISTICS YEAR G AB R AVG. 2B н 3B HR RBI BB SO SB 1997 69 289 82 110 381 16 40 118 21 57 2 9

Brad Cresse | C • Seal Beach, Calif.

1998 & 2000 First-Team All-American

2000 Johnny Bench Award Recipient

CRESSE'S LSU CAREER STATISTICS

OUFOOF O F	OU CHILLIN		100										
YEAR	G	AB	R	H	AVG.	2B	3B	HR	RBI	BB	SO	SB	
1997	45	122	25	27	.221	4	0	9	22	9	49	0	
1998	63	232	55	75	.323	13	0	29	90	32	66	0	
1999	59	215	52	65	.302	11	0	10	39	26	47	2	
2000	69	273	73	106	.388	21	0	30	106	39	51	1	
TOTAL	236	842	205	273	.324	49	0	78	257	106	213	3	



2018 BASEBALL OFFICIAL YEARBOOK

















Kurt Ainsworth | RHP • Baton Rouge, La.

1999 First-Team All-American 2000 Olympic Gold Medalist AINSWORTH'S LSU CAREER STATISTICS YEAR G-GS W-L ERA SV SHO IP H ER BB SO CG R 1998 6-0 0-0 4.50 0 0 0 8.0 10 5 4 14 130.1 114 1999 22-19 13-6 3.45 1 5 65 50 48 157 2 13-6 3.51 TOTAL 28-19 1 5 2 138.1 124 70 54 55 171

Aaron Hill | SS • Visalia, Calif.

2003 First-Team All-American 2003 SEC Player of the Year HILL'S LSU CAREER STATISTICS YE 200 20

YEAR	G-GS	AB	R	H	AVG.	2B	3B	HR	RBI	BB	SO	SB-SBA
2001	46-34	134	27	40	.299	5	1	5	36	15	17	6-7
2002	56-54	222	46	73	.329	18	2	9	47	20	20	10-11
2003	68-68	265	68	95	.358	27	4	9	67	47	21	9-11
TOTAL	170-156	621	141	208	.335	50	7	23	150	82	58	25-29

Jon Zeringue | RF • Thibodaux, La.

2004 First-Team All-American 2004 SEC Co-Player of the Year ZERINGUE'S LSU CAREER STATISTICS YE/ 200 200 200 200

'EAR	G-GS	AB	R	H	AVG.	2B	3B	HR	RBI	BB	SO	SB-SBA
002	36-30	98	10	24	.245	5	0	2	8	6	21	1-1
003	60-59	227	50	77	.339	15	0	13	45	21	56	6-10
004	65-65	255	56	98	.384	19	2	12	57	26	37	3-5
OTAL	161-154	580	116	199	.343	39	2	27	110	53	114	10-16

Ryan Patterson | OF • Rowlett, Texas

2005	First-Te	am A	ll-An	nerica	an								
2003	& 2005 I	First-	Team	n All-	SEC								
PATTERS	IN'S LSU C	AREER S	STATIS	TICS									
YEAR	G-GS	AB	R	H	AVG.	2B	3B	HR	RBI	BB	SO	SB-SBA	
2003	64-63	263	59	92	.350	20	1	16	51	14	39	3-7	
2004	65-65	293	70	100	.341	23	2	14	67	15	46	6-7	
2005	61-61	249	74	92	.369	23	2	20	56	30	28	7-8	
TOTAL	190-189	7 805	203	284	.353	66	5	50	174	59	113	16-22	

Blake Dean | OF • Crestview, Fla.

2008 I 2008 S	First-Te NCAA R SEC To SU CAREE	legion urnam	al Mo ent M	ost Va	aluab									
YEAR	AVG	GP	GS	AB	R	H	2B	3B	HR	RBI	BB	SO	SB	ATT
2007	.316	56	56	206	30	65	12	3	7	46	20	25	1	2
2008	.353	67	67	269	62	95	18	3	20	73	35	46	4	6
2009	.328	72	72	259	67	85	18	0	17	71	50	37	4	6
2010	.341	63	63	255	64	87	15	0	12	70	43	33	1	2
TOTAL	.336	258	258	989	223	332	63	6	56	260	148	141	10	16

Louis Coleman | RHP • Schlater Miss

	First-Tea I'S LSU CAR															
YEAR	ERA	W	L	APP	GS	CG	SHO	CBO	SV	IP	н	R	ER	BB	S0	
2006	6.14	5	6	15	13	0	0	0	0	80.2	95	60	55	33	50	
2007	5.59	2	3	22	4	0	0	0	4	46.2	60	33	29	10	49	
2008	1.95	8	1	23	3	0	0	0	2	55.1	45	15	12	10	62	
2009	2.93	14	2	25	16	2	1	2	0	129.0	108	48	42	23	142	
TOTAL	3.99	29	12	85	36	2	1	2	6	311.2	308	156	138	76	303	

Mikie Mahteek | OF a Lafavette | a

	- Man First-Te		-			ette	, La									
2011	First-Te	eam A	ll-SE	C												
	SEC Toi K'S LSU CA															
YEAR	AVG	GP	GS	AB	R	н	2B	3B	HR	RBI	BB	SO	SB	ATT		
2009	.316	63	49	196	41	62	8	3	7	38	14	41	9	13		
2010	.335	61	61	239	68	80	19	4	14	50	38	54	22	32		
2011	.383	56	56	196	61	75	12	5	14	56	41	32	29	38		
TOTAL	.344	180	166	631	170	217	39	12	35	144	93	127	60	83		

Kevin Gausman | RHP • Centennial, Colo.

2012 First-Team All-American 2012 First-Team All-SEC GAUSMAN'S LSU CAREER STATISTICS YEAR ERA W APP SHO SV IP SO L GS CG CBO н R ER BB 2011 3.51 14 89.2 70 37 23 14 0 35 86 5 6 0 2012 2.77 12 18 17 123.2 106 42 38 28 135 213.1 79 TOTAL 3.08 17 8 32 31 176 73 51 221



INTRO















Raph Rhymes | OF • Monroe, La.

2012 First-Team All-American 2012 SEC Player of the Year 2012 First-Team All-SEC RHYME YEAR 2011 2012

KHIMES L	DU LAKEER DI	AIISIICS												
YEAR	AVG	GP	GS	AB	R	Н	2B	3B	HR	RBI	BB	SO	SB	ATT
2011	.360	56	56	214	43	77	18	0	3	42	24	19	8	10
2012	.431	61	61	232	44	100	11	0	4	53	22	13	2	6
2013	.331	68	68	254	53	84	15	1	4	46	28	30	3	5
TOTAL	.373	185	185	700	140	261	44	1	11	141	74	62	13	21

Alex Bregman | SS • Albuquerque, N.M.

2013 and 2015 First-Team All-American 2015 Golden Spikes Award Finalist 2013 and 2015 First-Team All-SEC 2013 National and SEC Freshman of the Year

2013 Brooks Wallace Award Winner

BREGMAN'S	5 LSU CAREER	STATISTI	CS												
YEAR	AVG	GP	GS	AB	R	H	2B	3B	HR	RBI	BB	SO	SB	ATT	
2013	.369	67	67	282	59	104	18	7	6	52	24	25	16	17	
2014	.316	63	63	244	35	77	16	0	6	47	27	21	12	18	 _
2015	.323	66	66	260	59	84	22	3	9	49	36	22	38	48	_
TOTAL	.337	196	196	786	153	265	56	10	21	148	87	68	66	83	 _

Mason Katz | 1B • Harahan, La.

2013 First-Team All-American 2013 First-Team All-SEC 2012 & 2011 Second-Team All-SEC

LAKEEK SIA	1121162													
AVG	GP	GS	AB	R	н	2B	3B	HR	RBI	BB	SO	SB	ATT	
.318	23	8	44	11	14	2	0	0	5	4	6	0	0	
.337	51	50	190	40	64	21	2	4	53	9	34	6	10	
.320	64	64	241	65	77	15	1	13	52	33	52	8	12	
.370	68	68	243	53	90	14	2	16	70	41	38	5	12	
.341	206	190	718	169	245	52	5	33	180	87	130	19	34	
	AVG .318 .337 .320 .370	.318 23 .337 51 .320 64 .370 68	AVG GP GS .318 23 8 .337 51 50 .320 64 64 .370 68 68	AVG GP GS AB .318 23 8 44 .337 51 50 190 .320 64 64 241 .370 68 68 243	AVG GP GS AB R .318 23 8 44 11 .337 51 50 190 40 .320 64 64 241 65 .370 68 68 243 53	AVG GP GS AB R H .318 23 8 44 11 14 .337 51 50 190 40 64 .320 64 64 241 65 77 .370 68 68 243 53 90	AVG GP GS AB R H 2B .318 23 8 44 11 14 2 .337 51 50 190 40 64 21 .320 64 64 241 65 77 15 .370 68 68 243 53 90 14	AVG GP GS AB R H 2B 3B .318 23 8 44 11 14 2 0 .337 51 50 190 40 64 21 2 .320 64 64 241 65 77 15 1 .370 68 68 243 53 90 14 2	AVG GP GS AB R H 2B 3B HR .318 23 8 44 11 14 2 0 0 .337 51 50 190 40 64 21 2 4 .320 64 64 241 65 77 15 1 13 .370 68 68 243 53 90 14 2 16	AVG GP GS AB R H 2B 3B HR RBI .318 23 8 44 11 14 2 0 0 5 .337 51 50 190 40 64 21 2 4 53 .320 64 64 241 65 77 15 1 13 52 .370 68 68 243 53 90 14 2 16 70	AVG GP GS AB R H 2B 3B HR RBI BB .318 23 8 44 11 14 2 0 0 5 4 .337 51 50 190 40 64 21 2 4 53 9 .320 64 64 241 65 77 15 1 13 52 33 .370 68 68 243 53 90 14 2 16 70 41	AVG GP GS AB R H 2B 3B HR RBI BB SO .318 23 8 44 11 14 2 0 0 5 4 6 .337 51 50 190 40 64 21 2 4 53 9 34 .320 64 64 241 65 77 15 1 13 52 33 52 .370 68 68 243 53 90 14 2 16 70 41 38	AVG GP GS AB R H 2B 3B HR RBI BB SO SB .318 23 8 44 11 14 2 0 0 5 4 6 0 .337 51 50 190 40 64 21 2 4 53 9 34 6 .320 64 64 241 65 77 15 1 13 52 33 52 8 .370 68 68 243 53 90 14 2 16 70 41 38 5	AVG GP GS AB R H 2B 3B HR RBI BB S0 SB ATT .318 23 8 44 11 14 2 0 0 5 4 6 0 0 .337 51 50 190 40 64 21 2 4 53 9 34 6 10 .320 64 64 241 65 77 15 1 13 52 33 52 8 12 .370 68 68 243 53 90 14 2 16 70 41 38 5 12

Aaron Nola | RHP • Baton Rouge, La.

2014 College Baseball Foundation National Pitcher of the Year

2014 First-Team All-American

2014 SEC Pitcher of the Year 2013 First-Team All-American

2013 SEC Pitcher of the Year

2012 First-Team Freshman All-American

NOLA'S LSU	CAREER STA	TISTICS														
YEAR	ERA	W	L	APP	GS	CG	SHO	CBO	SV	IP	H	R	ER	BB	SO	
2012	3.61	7	4	19	16	0	0	4	0	89.2	88	39	36	7	89	
2013	1.57	12	1	17	17	5	3	2	0	126.0	83	30	22	18	122	_
2014	1.47	11	1	16	16	2	1	6	0	116.1	69	19	19	27	134	_
TOTAL	2.09	30	6	52	49	7	4	12	0	332.0	240	88	77	52	345	

Kade Scivicque | C • Maurepas, La.

2015 Firs 2015 CW	nny Bench st-Team Al 'S All-Tour	ll-SEC nament	Team	t										
	C All-Defer S LSU CAREEI AVG			AB	R	н	2B	3B	HR	RBI	BB	SO	SB	ATT
2014	.304	56	52	184	32	56	9	0	7	31	13	19	0	0
2015	.355	60	60	234	33	83	21	0	6	48	15	22	0	0
2013														

Alex Lange | RHP • Lee's Summit, Mo.

2015 First-Team All-American

2015 National Freshman Pitcher of the Year 2015 SEC Freshman of the Year

2015 First-Team All-SEC

LANGE'S LS	U CAREER ST	ATISTICS													
YEAR	ERA	W	L	APP	GS	CG	SHO	CBO	SV	IP	H	R	ER	BB	SO
2015	1.97	12	0	17	17	2	1	1	0	114.0	87	28	25	46	131
2016	3.79	8	4	17	17	2	0	1	0	111.2	92	50	47	49	125
TOTAL	2.87	20	4	34	34	4	1	2	0	225.2	179	78	72	95	256

Greg Deichmann | OF • Metairie, La.

2017 First-Team All-American 2017 SEC Freshman of the Year

2017 SEC All-Tournament Team

DEICHMANN'S I SIL CAREER STATISTICS

DEICHPIANN	J LJU CARL	LK JIAIIJ	1163											
YEAR	AVG	GP	GS	AB	R	H	2B	3B	HR	RBI	BB	SO	SB	ATT
2015	.000	10	0	8	1	0	0	0	0	0	0	1	0	0
2016	.288	64	62	236	45	68	14	3	11	57	19	41	5	11
2017	.308	72	72	266	54	82	15	0	19	73	51	62	7	10
TOTAL	.294	146	134	510	100	150	29	3	30	130	73	104	12	21



Former LSU shortstop Alex Bregman helped lead Houston to the 201 World Championship as the Astros' third baseman.

MLB World Series Champions from LSU

INF Alvin Dark

1B Joe Bill Adcock LHP Mark Guthrie LHP Eddie Yarnall LHP Randy Keisler RHP Russ Springer RHP Curtis Leskanic RHP Brian Wilson INF Mike Fontenot LHP Brian Tallet INF Ryan Theriot


RHP Louis Coleman 3B Alex Bregman RHP Will Harris New York Giants - 1954 (player) Oakland Athletics - 1974 (manager) Milwaukee Braves - 1957 Minnesota Twins - 1991 New York Yankees - 1999 and 2000 New York Yankees - 2000 Arizona Diamondbacks - 2001 Boston Red Sox - 2004 San Francisco Giants - 2010 and 2012 San Francisco Giants - 2010 St. Louis Cardinals - 2011 St. Louis Cardinals - 2011 San Francisco Giants - 2012 Kansas City Royals - 2015 Houston Astros - 2017 Houston Astros - 2017

LSU's Major League All-Stars

Connie Ryan, 2B Alvin Dark, SS Joe Bill Adcock, 1B Albert Belle, OF

Paul Byrd, RHP Brian Wilson, RHP Brad Hawpe, OF Aaron Hill, 2B DJ LeMahieu, 2B Will Harris, RHP Boston Braves (NL) -New York Giants (NL) - 1951-52, 1954 Milwaukee Braves (NL) -Cleveland Indians (AL) - 1993-96 Chicago White Sox (AL) -Philadelphia Phillies (NL) -San Francisco Giants (NL) - 2008, 2010, 2011 Colorado Rockies (NL) -Toronto Blue Jays (AL) -Colorado Rockies (NL) - 2015, 2017 Houston Astros (AL) -





Connie Ryan began his career with the New York Giants & became an All-Star with the Boston Braves.

former 1987. La past 27 reacher

former LSU players have reached the major leagues, including 59 Tigers since 1987. LSU has had at least one former player make his MLB debut in 25 of the past 27 seasons. Pictured on pages 49-51 are the former LSU players that have reached the big leagues.



Aaron Hill 2009 AL All-Star




Will Harris 2016 AL All-Star



Brad Hawpe 2009 NL All-Star

48

Tigers in the Major Leagues



Joe Bill Adcock, OF/1B Coushatta, La. LSU: 1947 PLAYER Cincinnati Reds: 1950-52 Milwaukee Braves: 1953-62 Cleveland Indians: 1963 Los Angeles/California Angels: 1964-66 MANAGER Cleveland Indians: 1967



Kurt Ainsworth, RHP Baton Rouge, La. LSU: 1997-99 San Francisco Giants: 2001-03 Baltimore Orioles: 2003-04



A.W. Baird, INF Cleburne, Texas LSU: 1916 New York Giants: 1917, 1919



Sean Barker, OF Bakersfield, Calif. LSU: 2001-02 Colorado Rockies: 2007



Albert Belle, OF Shreveport, La. LSU: 1985-87 Cleveland Indians: 1989-96 Chicago White Sox: 1997-98 Baltimore Orioles: 1999-2000



Buddy Blair, 3B Columbia, Miss. LSU: 1933-34, 1936 Philadelphia Athletics: 194



Fairfield, Calif. LSU: 1986 Oakland Athletics: 1994-95



Alex Bregman, INF Albuquerque, N.M. LSU: 2013-15 Houston Astros: 2016-17



 Paul Byrd, RHP

 Louisville, Ky.

 LSU: 1989-91

 New York Mets: 1995-96

 Atlanta Braves: 1997-98

 Philadelphia Phillies: 1998-2001

 Kansas City Royals: 2001-02

 Atlanta Braves: 2003-04

 Los Angeles Angels: 2005

 Cieveland Indians: 2006-08

 Boston Red Sox: 2008-07



Matt Clark, INF Fontana, Calif. LSU: 2008 Milwaukee Brewers: 2014



Louis Coleman, RHP Schlater, Miss. LSU: 2006-09 Kansas City Royals: 2011-15 Los Angeles Dodgers: 2016



Roy Corcoran, RHP Slaughter, La. LSU: 2001 Montreal Expos: 2003-04 Washington Nationals: 2006 Seattle Mariners: 2008-09



Walker Cress, P Ben Hur, Va. LSU: 1938-39 Cincinnati Reds: 1948-49



Alvin Dark, INF/OF/P Comanche, Okla. LSU: 1943 **PLAYEN** Boston Braves: 1946, 1948-49 New York Giants: 1950-56 St. Louis Cardinals: 1950-58 Chicago Cubs: 1958-59 Philadelphia Phillies: 1960 Milwaukee Braves: 1960 MANAGER

San Francisco Giants: 1961-64 Kansas City Athletics: 1966-67 Cleveland Indians: 1968-71 Oakland Athletics: 1974-75 San Diego Padres: 1977



John Fetzer, P Baton Rouge, La. LSU: 1944 Boston Braves: 1948



Mike Fontenot, INF Slidell, La. LSU: 2000-01 Chicago Cubs: 2005, 2007-10 San Francisco Giants: 2010-11 Philadelphia Phillies: 2012



Mark Freeman, P Memphis, Tenn. LSU: 1949-51 Kansas City Athletics: 1959 New York Yankees: 1959 Chicago Cubs: 1960



Charlie Furbush, LHP South Portland, Maine LSU: 2007 Detroit Tigers: 2011 Seattle Mariners: 2011-16



Kevin Gausman, RHP Centennial, Colo. LSU: 2011-12 Baltimore Orioles: 2013-17



Nick Goody, RHP Orlando, Fla. LSU: 2012 New York Yankees: 2015-16 Cleveland Indians: 2017



INTRO

Rick Greene, RHP Miami, Fla. LSU: 1990-92 Cincinnati Reds: 1999 Minnesota Twins: 2000



Mark Guthrie, LHP Venice, Fla. LSU: 1984-87 Minnesota Twins: 1989-95 Los Angeles Dodgers: 1995-98 Boston Red Sox: 1999 Chicago Cubs: 1999-2000 Tampa Bay Devil Rays: 2000 Taronto Blue Jays: 2000 Dakland Athletics: 2001 New York Metis: 2002 Chicago Cubs: 2003



Will Harris, RHP Slidell, La. LSU: 2003-06 Colorado Rockies: 2012 Arizona Diamondbacks: 2013-14 Houston Astros: 2015-17



Brad Hawpe, OF/1B Fort Worth, Texas LSU: 1999-2000 Colorado Rockies: 2004-10 Tampa Bay Rays: 2010 San Diego Padres: 2011 Los Angeles Angels: 2013



Eric Hetzel, RHP Crowley, La. LSU: 1985 Boston Red Sox: 1989-90 Baltimore Orioles: 1991

Tigers in the Major Leagues



Aaron Hill, INF Visalia, Calif. LSU: 2001-03 Toronto Blue Jays: 2006-11 Arizona Diamondbacks: 2011-15 Milwaukee Brewers: 2016 Boston Red Sox: 2016 San Francisco Giants: 2017



Trey Hodges, RHP Spring, Texas LSU: 1999-2000 Atlanta Braves: 2002-03



Roland B. Howell, P Napoleonville, La. LSU: 1910-12 St. Louis Cardinals: 1912




Russ Johnson, SS Denham Springs, La. LSU: 1992-94 Houston Astros: 1997-2000 Tampa Bay Devil Rays: 2000-02 New York Yankees: 2005



JaCoby Jones, INF Richton, Miss. LSU: 2011-13 Detroit Tigers: 2016-17




Ryan Jorgensen, C Kingwood, Texas LSU: 2000 Florida Marlins: 2005 Cincinnati Reds: 2007-08 Minnesota Twins: 2008



Richards, Texas LSU: 1998 New York Yankees: 2000-01 San Diego Padres: 2003 Cincinnati Reds: 2005 Oakland Athetics: 2006 St. Louis Cardinals: 2007



Brandon Larson, INF San Antonio, Texas LSU: 1997 Cincinnati Reds: 2001-04



Brett Laxton, RHP Audubon, N.J. LSU: 1993-96 Oakland Athletics: 1999 Kansas City Royals: 2000



DJ LeMahieu, INF Bloomfield Hills, Mich. LSU: 2008-09 Chicago Cubs: 2011-12 Colorado Rockies: 2012-17



Curtis Leskanic, RHP Munhall, Pa. LSU: 1988-89 Colorado Rockies: 1993-99 Milwaukee Brewers: 2000-03 Kansas City Royals: 2003-04 Boston Red Sox: 2004



Todd Linden, OF Bremerton, Wash. LSU: 2001 San Francisco Giants: 2003-07 Florida Marlins: 2007



Dave Madison, P Brooksville, Miss. LSU: 1941, 1943 New York Yankees: 1950 St. Louis Browns: 1952 Detroit Tigers: 1952-53



Mikie Mahtook, OF Lafayette, La. LSU: 2009-11 Tampa Bay Rays: 2015-16 Detroit Tigers: 2017



Barry Manuel, RHP Mamou, La. LSU: 1985-87 Texas Rangers: 1991-93 Baltimore Orioles: 1994 Montreal Expos: 1995-96 New York Mets: 1997 Arizona Diamondbacks: 1998



Ben McDonald, RHP Denham Springs, La. LSU: 1987-89 Baltimore Orioles: 1989-95 Milwaukee Brewers: 1996-97



Mike Miley, SS Metairie, La. LSU: 1972-74 California Angels: 1975-76



Joe Moock, 3B Plaquemine, La. LSU: 1964 New York Mets: 1967



Warren Morris, INF Alexandria, La. LSU: 1993-96 Pittsburgh Pirates: 1999-2001 Minnesota Twins: 2002 Detroit Tigers: 2003



Lyle Mouton, OF Lafayette, La. LSU: 1990-91 Chicago White Sox: 1995-97 Baltimore Orioles: 1998 Milwaukee Brewers: 1999-2000 Florida Martins: 2001



Aaron Nola, RHP Baton Rouge, La. LSU: 2012-14 Philadelphia Phillies: 2015-17



John O'Donoghue, LHP Elkton, Md. LSU: 1988-90 Baltimore Orioles: 1993-94 Los Angeles Dodgers: 1994-96



Chad Ogea, RHP Lake Charles, La. LSU: 1989-91 Cleveland Indians: 1994-98 Philadelphia Phillies: 1999 Tampa Bay Devil Rays: 1999-2000



Keith Osik, C Wading River, N.Y. LSU: 1988-90 Pittsburgh Pirates: 1996-2002 Milwaukee Brewers: 2003 Baltimore Orioles: 2004 Washington Nationals: 2005




Clay Parker, RHP Grayson, La. LSU: 1982-85 Seattle Mariners: 1987 New York Yankees: 1988-89 Detroit Tigers: 1990-91 Dakland Athletics: 1991



Tigers in the Major Leagues



Anthony Ranaudo, RHP Jackson, N.J. LSU: 2008-10 Boston Red Sox: 2014 Texas Rangers: 2015-16 Chicago White Sox: 2016




Jeff Reboulet, INF Kettering, Ohio LSU: 1985-86 Minnesota Twins: 1992-96 Baltimore Orioles: 1997-99 Kansas City Royals: 2000 Los Angeles Dodgers: 2001-02 Pittsburgh Pirates: 2003



Armando Rios, OF Carolina, Puerto Rico ISII: 1991-93 San Francisco Giants: 1998-2001 Pittsburgh Pirates: 2001-02 Chicago White Sox: 2003



Nick Rumbelow, RHP Bullard, Texas LSU: 2011-13 New York Yankees: 2015-16



Connie Ryan, INF New Orleans, La. LSU: 1941 New York Giants: 1942 Boston Braves: 1943-50 Cincinnati Reds: 1950-51 Philadelphia Phillies: 1952-53 Chicago White Sox: 1953 Cincinnati Reds: 1953-54



Russ Springer, RHP

New York Yankees: 1992

Houston Astros: 1997

Cincinnati Reds: 2010

Nick Stavinoha, OF Houston, Texas LSU: 2004-05

St. Louis Cardinals: 2008-10

Andrew Stevenson, OF

Youngsville, La. LSU: 2013-15 Washington Nationals: 2017

California Angels: 1993-95

Philadelphia Phillies: 1995-96

Arizona Diamondbacks: 1998 Atlanta Braves: 1998-99

Arizona Diamondbacks: 2000-01 St. Louis Cardinals: 2003 Houston Astros: 2004-06 St. Louis Cardinals: 2007-08 Oakland Athletics: 2009 Tampa Bay Rays: 2009

Pollock, La

LSU: 1987-89

Billy Sadler, RHP Pensacola, Fla. LSU: 2003 San Francisco Giants: 2006



Ryan Schimpf, INF Covington, La. LSU: 2007-09



Andy Sheets, INF St. Amant. La. LSU: 1991-92 Seattle Mariners: 1996-97 San Diego Padres: 1998 Anaheim Angels: 1999 Boston Red Sox: 2000 Tampa Bay Devil Rays: 2001-02



Mike Sirotka, LHP Houston, Texas LSU: 1990-93 Chicago White Sox: 1995-2000



Greg Smith, LHP Alexandria, La. LSU: 2003-05 Oakland Athletics: 2008 Colorado Rockies: 2010







Brian Tallet. LHP Bethany, Okla. LSU: 1998-2000 Cleveland Indians: 2002-05 Toronto Blue Jays: 2006-11 St. Louis Cardinals: 2011



Ryan Theriot, INF Baton Rouge, La. LSU: 1999-2001 Chicago Cubs: 2005-10 Los Angeles Dodgers: 2010 St. Louis Cardinals: 2011 San Francisco Giants: 2012



Ryan Verdugo, LHP Lake Stevens, Wash. LSU: 2008 Kansas City Royals: 2012



Jack Voigt, OF Venice, Fla. LSU: 1985-87 Baltimore Orioles: 1992-95 Texas Rangers: 1995-96 Milwaukee Brewers: 1997 Texas Rangers: 1998 Oakland Athletics: 1998



Todd Walker. INF Bossier City, La. LSU: 1992-94 Minnesota Twins: 1996-2000 Colorado Rockies: 2000-01 Cincinnati Reds: 2001-02 Boston Red Sox: 2003 Chicago Cubs: 2004-06 San Diego Padres: 2006 Oakland Athletics: 2007



Randy Wiles, LHP New Orleans, La. LSU: 1970-73 Chicago White Sox: 1977



INTRO

Brian Wilson, RHP Londonderry, N.H. LSU: 2001-03 San Francisco Giants: 2006-12 Los Angeles Dodgers: 2013-14



Eddie Yarnall, LHP Coral Springs, Fla. ISII: 1994-96 New York Yankees: 1999-2000 Cincinnati Reds: 2000-01



Shane Youman, LHP New Iheria La LSU: 1998-2001 Pittsburgh Pirates: 2006-07

LSU Stats of MLB Players (Since 1987)

1998	G-GS	W-L	ERA	SV	CG	SHO	IP	H	R	ER	BB	SO			
	6-0	0-0	4.50	0	0	0	8.0	10	5	4	7	14			
999	22-19	13-6	3.45	1	5	2	130.1	114	65	50	48	157			
OTALS	28-19	13-6	3.51	1	5	2	138.1	124	70	54	55	171			
	Barke	er of													
'EAR	AVG	GP-GS	AB	R	н	2B	3B	HR	RBI	BB	SO	SB-ATT			
200	.338	38-21	80	24	27	7	1	3	16	14	14	4-5 24-28			
2002 Fotal	.382 .372	66-66 104-87	267 347	47 71	102 129	16 23	1	8 11	62 78	22 36	42 56	24-28 28-33			
	rt Bell														
YEAR 1985	AB 150	R 32	H 41	RBI 40	AVG. .273	2B 9	3B 3	HR 7	TB 76	SPCT. .507	BB 20	SO 35	SB 2		
1986	243	63	86	66	.354	13	5	21	172	.708	40	55	17		
1987	192	62	67	66	.349	8	3	21	144	.750	49	50	19		
TOTALS	585	157	194	172	.332	32	11	49	392	.670	109	140	38		
Jim E	Bowie	1R													
YEAR	AB	R	H	RBI	AVG.	2B	3B	HR	TB	SPCT.	BB	SO	SB		
1986	244	63	88	62	.361	18	2	16	158	.648	40	28	7		
	Bregn	nan I	ME												
YEAR	AVG	GP	GS	AB	R	н	2B	3B	HR	RBI	BB	SO	SB	ATT	
2013	.369	67	67	282	n 59	104	18	7	6	52	24	25	16	17	
2014	.316	63	63	244	35	77	16	0	6	47	27	21	12	18	
2015 Total	.323 .337	66 196	66 196	260 786	59 153	84 265	22 56	3 10	9 21	49 148	36 87	22 68	38 66	48 83	
			170	/00	133	200	30	IU	21	140	0/	00	00	dJ	
	Byrd F														
/EAR 1989	G-GS 27-10	W-L 6-2	ERA 3.38	SV 1	CG 0	SHO O	IP 90.7	H 70	R //	ER 34	BB 45	SO 73			
1989 1990	27-10	6-2	3.38	1	6	1	90.7	70 147	46	34 60	45 52	130			
991	21-18	8-3	4.66	2	1	0	102.3	113	64	53	50	116			
TOTALS	77-44	31-11	3.96	4	7	1	333.7	330	184	147	147	319			
Matt	Clark	1D													
Matt YEAR		1B GP	GS	AB	R	н	2B	3B	HR	RBI	TB	SLG%	BB	SO	SB-ATT
2008	.344	65	64	227	n 57	78	17	0	28	64	179	.789	40	61	1-1
	s Coler														
YEAR	ERA	W	L	APP	GS	CG	SHO	CBO	SV	IP	н	R	ER	BB	SO
2006	6.14	5	6	15	13	0	0	0	0	80.2	95	60	55	33	50
2007	5.59	2	3 1	22	4	0	0	0	4	46.2	60	33	29 12	10 10	49 62
2008 2009	1.95 2.93	8	2	23 25	3	2	1	2	2	55.1 129.0	45 108	15 48	42	23	62
			-												
TOTAL	3.99	29	12	85	36	2	1	2	6	311.2	308	156	138	76	303
	-			85	36										
Roy (YEAR	Corcor _{G-GS}	an RH W-L	iP ERA	SV	CG	2 Sho	1 IP	2 H	6 R	311.2 ER	308 BB	156 S0			
Roy (YEAR 2001	Corcor G-GS 28-3	an RH W-L 8-4	IP ERA 5.48			2	1	2	6	311.2	308	156			
Roy (YEAR 2001 Mike	Corcor G-GS 28-3 Fonte	an RH W-L 8-4 not 2	IP ERA 5.48	SV 0	CG O	2 Sho 0	1 IP 69.0	2 H 67	6 R 47	311.2 ER 42	308 BB 31	56 50 62	138		
Roy (YEAR 2001 Mike YEAR	Corcor G-GS 28-3 Fonte GP-GS	W-L 8-4 not 2 AB	IP ERA 5.48 B R	SV O	CG 0 AVG	2 SHO 0 2B	1 IP 69.0 3B	2 H 67 HR	6 R 47 RBI	311.2 ER 42 BB	308 BB 31 SO	156 S0 62 SB-ATT	138		
Roy (YEAR 2001 Mike YEAR 2000	Corcor G-GS 28-3 Fonte GP-GS 69-69	an RH W-L 8-4 not 2 AB 292	HP 5.48 28 R 93	SV 0 H 103	CG 0 AVG .353	2 SHO 0 2B 13	1 iP 69.0 3B 3	2 H 67 HR 17	6 R 47 RB1 64	311.2 ER 42 BB 41	308 BB 31 SO 65	156 SO 62 SB-ATT 8-9	138		
Roy (rear 2001 Mike rear 2000 2001	Corcor G-GS 28-3 Fonte GP-GS	W-L 8-4 not 2 AB	IP ERA 5.48 B R	SV O	CG 0 AVG	2 SHO 0 2B	1 IP 69.0 3B	2 H 67 HR	6 R 47 RBI	311.2 ER 42 BB	308 BB 31 SO	156 S0 62 SB-ATT	138		
Roy C rear 2001 Mike rear 2000 2001 rotal	Corcor <u>6-65</u> 28-3 Fonte <u>6P-65</u> 69-69 59-57 128-126	an RH W-L 8-4 not 2 AB 292 221 513	ERA 5.48 28 R 93 64 157	SV 0 H 103 75	CG 0 .353 .339	2 SHO 0 2B 13 13	1 iP 69.0 3B 3 0	2 H 67 HR 17 14	6 R 47 RBI 64 50	311.2 ER 42 BB 41 40	308 BB 31 SO 65 45	SO 62 SB-ATT 8-9 7-11	138		
Roy (rear 2001 Mike rear 2000 2001 Total Charl rear	Corcor 6-65 28-3 Fonte 6P-65 69-69 59-57 128-126 Lie Fur ERA	an RH w-L 8-4 not 2 AB 292 221 513 bust w	ERA 5.48 28 R 93 64 157 LHP L	SV 0 H 103 75 178 APP	CG 0 .353 .339 .347 GS	2 SHO 0 2B 13 13	1 IP 69.0 3B 3 0 3 SHO	2 H 67 HR 17 14 31 CB0	6 R 47 RBI 64 50 114 SV	311.2 ER 42 BB 41 40 81 IP	308 BB 31 50 65 45 110 H	156 S0 62 SB-ATT 8-9 7-11 15-20 R	138 ER	76 BB	303 50
Roy (YEAR 2001 Mike YEAR 2000 2001 TOTAL Charl YEAR	Corcor 6-6S 28-3 Fonte 6P-6S 69-69 59-57 128-126 Lie Fur	W-L 8-4 not 2 AB 292 221 513	ERA 5.48 R 93 64 157 h LHP	SV 0 H 103 75 178	CG 0 .353 .339 .347	2 SHO 0 2B 13 13 26	1 69.0 3B 3 0 3	2 H 67 HR 17 14 31	6 R 47 RBI 64 50 114	311.2 ER 42 BB 41 40 81	308 BB 31 50 65 45 110	156 S0 62 SB-ATT 8-9 7-11 15-20	138	76	303
Roy (vear 2001 Mike vear 2000 2001 2001 Total Charl vear 2007	Corcor 6-6S 28-3 Fonte 6P-6S 69-69 59-57 128-126 Lie Fur ERA 4.95	an RH w-L 8-4 not 2 AB 292 221 513 513 513 513	ERA 5.48 B R 93 64 157 LHP L 9	SV 0 H 103 75 178 APP	CG 0 .353 .339 .347 GS	2 SH0 0 2B 13 13 26 CG	1 IP 69.0 3B 3 0 3 SHO	2 H 67 HR 17 14 31 CB0	6 R 47 RBI 64 50 114 SV	311.2 ER 42 BB 41 40 81 IP	308 BB 31 50 65 45 110 H	156 S0 62 SB-ATT 8-9 7-11 15-20 R	138 ER	76 BB	303 50
Roy (rear 2001 Mike rear 2000 2001 Total Charl 2007 Kevir	Corcor 6-65 28-3 Fonte 6P-65 69-69 59-57 128-126 Lie Fur ERA	an RH w-L 8-4 not 2 AB 292 221 513 513 513 513	ERA 5.48 B R 93 64 157 LHP L 9	SV 0 H 103 75 178 APP	CG 0 .353 .339 .347 GS	2 SH0 0 2B 13 13 26 CG	1 IP 69.0 3B 3 0 3 SHO	2 H 67 HR 17 14 31 CB0	6 R 47 RBI 64 50 114 SV	311.2 ER 42 BB 41 40 81 IP	308 BB 31 50 65 45 110 H	156 S0 62 SB-ATT 8-9 7-11 15-20 R	138 ER	76 BB	303 S0
Roy (YEAR 2001 Mike YEAR 2000 2001 TOTAL Charl YEAR 2007 Kevir YEAR 2011	Corcor 6-65 28-3 Fonte 69-69 59-57 128-126 Lie Fur ERA 4.95 Gauss ERA 3.51	an RH W-L 8-4 not 2 AB 292 221 513 : bust w 3 : : : : : : : :	ERA 5.48 20 8 8 93 64 157 157 157 157 157 157 157 157 157 157	SV 0 H 103 75 178 APP 16 APP 14	CG 0 .353 .339 .347 GS 16 GS 14	2 SHO 0 2B 13 13 26 CG 0 CG 1	1 IP 69.0 3B 3 0 3 SHO 0 SHO 1	2 H 67 HR 17 14 31 CBO 0 CBO 0	6 R 47 RBI 64 50 114 SV 0 SV 0	311.2 ER 42 BB 41 40 81 B1 B7.1 IP 87.1	308 BB 31 50 65 45 110 H 104 H 70	S0 62 SB-ATT 8-9 7-11 15-20 R 63 R 37	ER 48 ER 35	BB 37 BB 23	303 50 88 50 86
Roy (YEAR 2001 Mike YEAR 2000 2001 FOTAL Charl YEAR 2007 Kevir YEAR 2007 Xeavin 2011 2012	Corcor 6-65 28-3 Fonte 6P-65 69-69 59-57 128-126 Lie Fur eRA 4.95 Gaus ERA 3.51 2.77	an RH W-L 8-4 not 2 AB 292 221 513 513 513 513 513 513 513 513 513 513 513 513 513 513 513 513 513 513 513 513 513 513 513 513 513 513 513 513 513 513 513 513 513 513 513 513 513 513 513 513 513 513 513 513 513 513 513 513 513 513 513 513 513 513 513 513 513 513 513 513 513 513 513 513 513 513 513 513 513 513 513 513 513 513 513 513 513 513 513 513 513 513 515 51 51 51 51 51 51 51 51 51 51 51 51 51 51 51 51 51 51 51 51 51 51 51 51 51 51 51 51 51 51 51 51 51 51 51 51 51 51 51 51 51 51 51 51 51 51 51 51 51 51 51 51 51 51 51 51 51 51 51 51 51 51 51 51 51 51 51 51 51 51 51 51 51 51 51 51 51 51 51 51 51 51 51 51 51 51 51 51 51 51 51 51 51 51 51 51 51 51 51 51 51 51 51 51 51 51 51 51 51 51 51 51 51 51 51 51 51 51 51 51 51 51 51 51 51 51 51 51 51 51 51 51 51 51 51 51 51 51 51 51 51 51 51 51 51 51 51 51 51 51 51 51 51 51 51 51 51 51 51 51 51 51 51 51 51 51 51 51 51 51 51 51 51 51 51 51 51 51 51 51 51 51 51 51 51 51 51 51 51 51 51 51 51 51 51 51 51 51 51 51 51 51 51 51 51 51 51 51 51 51 51 51 51 51 51 51 51 51 51 51 51 51 51 51 51 51 51 51 51 51 51 51 51 51 51 51 	ERA 5.48 28 R 93 64 157 h LHP L 9 RHP L 6 2	SV 0 H 103 75 178 APP 16 APP 14	CG 0 AVG .353 .339 .347 GS 16 GS 14 17	2 SH0 0 2B 13 13 26 CG 0 CG 1 2	1 iP 69.0 3B 3 0 3 SHO 0 SHO 1 0	2 H 67 HR 17 14 31 CBO 0 CBO 0 2	6 R 47 RBI 64 50 114 SV 0 SV 0 SV 0 0	311.2 ER 42 BB 41 40 81 P 87.1 IP 89.2 123.2	308 BB 31 50 65 45 110 H 104 H 70 106	156 S0 62 SB-ATT 8-9 7-11 15-20 R 63 R 37 42	ER 48 ER 35 38	76 BB 37 BB 23 28	303 50 88 50 86 135
Roy (VEAR 2001 Mike VEAR 2000 TOTAL Charl VEAR 2007 Kevin VEAR 2011 2012 TOTAL	Corcor 6-65 28-3 Fonte 69-69 59-57 128-126 Lie Fur ERA 4.95 Gauss ERA 3.51 2.77 3.08	an RH w-L 8-4 not 2 AB 292 221 513 bust w 3 constant bust w 3 constant constant constant constant constant constant constant constant constant constant constant constant constant constant constant constant constant constant constant constant constant constant constant constant constant constant constant constant constant constant constant constant constant constant constant constant constant constant constant constant constant constant constant constant constant constant constant constant constant constant constant constant constant constant constant constant constant constant constant constant constant constant constant constant constant constant constant constant constant constant constant constant constant constant constant constant constant constant constant constant constant constant constant constant constant constant constant constant constant constant constant constant constant constant constant constant constant constant constant constant constant constant constant constant constant constant constant constant constant constant constant constant constant constant constant constant constant constant constant constant constant constant constant constant constant constant constant constant constant constant constant constant constant constant constant constant constant constant constant constant constant constant constant constant constant constant constant constant constant constant constant constant constant constant constant constant constant constant constant constant constant constant cons	ERA 5.48 28 R 93 64 157 L 9 C RHP L 9 RHP L 6 2 8	SV 0 H 103 75 178 APP 16 APP 14	CG 0 .353 .339 .347 GS 16 GS 14	2 SHO 0 2B 13 13 26 CG 0 CG 1	1 IP 69.0 3B 3 0 3 SHO 0 SHO 1	2 H 67 HR 17 14 31 CBO 0 CBO 0	6 R 47 RBI 64 50 114 SV 0 SV 0	311.2 ER 42 BB 41 40 81 B1 B7.1 IP 87.1	308 BB 31 50 65 45 110 H 104 H 70	S0 62 SB-ATT 8-9 7-11 15-20 R 63 R 37	ER 48 ER 35	BB 37 BB 23	303 50 88 50 86
Roy (rear 2001 Mike rear 2000 Contal Charl rear 2007 Kevin rear 2011 2012 Total Rick	Corcor 6-65 28-3 Fonte 69-65 59-57 128-126 Lie Fur ERA 4.95 n Gauss ERA 3.51 2.77 3.08 Green	an RH w-L 8-4 not 2 AB 292 221 513 : bust w 3 : : : : : : : :	ERA 5.48 28 R 93 64 157 157 L P RHP L 6 2 8	SV 0 H 103 75 178 APP 16 APP 14 18 32	CG 0 AVG .353 .339 .347 GS 16 GS 14 17 31	2 SH0 0 2B 13 13 26 CG 0 CG 1 2 3	1 iP 69.0 3B 3 0 3 3 5HO 0 1 0 1	2 H 67 HR 17 14 31 CBO 0 CBO 0 2 2 2	6 R 47 8BI 64 50 114 SV 0 SV 0 0 0 0	311.2 ER 42 BB 41 40 81 IP 87.1 IP 89.2 123.2 213.1	308 BB 31 65 45 110 H 104 H 70 106 176	156 S0 62 SB-ATT 8-9 7-11 15-20 R 63 R 37 42 79	ER 48 ER 35 38	76 BB 37 BB 23 28	303 50 88 50 86 135
Roy (rear 2001 Mike rear 2000 2001 Charl Charl 2007 Kevin rear 2011 2012 Total Rick rear	Corcor 6-65 28-3 Fonte 69-69 59-57 128-126 Lie Fur ERA 4.95 n Gaus ERA 3.51 2.77 3.08 Green 6-65	Can RH W-L 8-4 not 2 AB 292 221 513 "bush" "bush" 3 Smann 5 12 17 e RHP W-L	ERA 5.48 8 93 64 157 LHP L 6 2 8 8	SV 0 H 103 75 178 APP 16 APP 14 18 32 SV	CG 0 AVG .353 .339 .347 GS 16 GS 14 17 31 CG	2 SH0 0 2B 13 13 26 CG 0 CG 1 2 3 SH0	1 iP 69.0 3B 3 0 3 SHO 0 SHO 1 0 1 IP	2 H 67 HR 17 14 31 CBO 0 CBO 0 2 2 2 H	6 R 47 RBI 64 50 114 SV 0 0 0 0 0 R	311.2 ER 42 BB 41 40 81 IP 87.1 IP 87.2 123.2 213.1 ER	308 BB 31 65 45 110 H 104 H 70 106 176 BB	156 S0 62 SB-ATT 8-9 7-11 15-20 R 63 R 37 42 79 S0	ER 48 ER 35 38	76 BB 37 BB 23 28	303 50 88 50 86 135
Roy (YEAR 2001 Mike YEAR 2000 TOTAL Charl YEAR 2007 Kevin YEAR 2012 TOTAL Rick YEAR 1990	Corcor 6-65 28-3 Fonte 69-69 59-57 128-126 Lie Fur ERA 4.95 Gaus ERA 3.51 2.77 3.08 Green 6-65 34-2	w-L 8-4 not 2 AB 292 221 513 bust w 3 smann y 5 12 17 e RHP w-L 1-3	ERA 5.48 8 93 64 157 157 1 LHP L 9 8 8 8	SV 0 H 103 75 178 APP 16 APP 14 18 32 SV 7	CG 0 .353 .339 .347 GS 16 GS 14 17 31 CG 0	2 SH0 0 2B 13 13 26 CG 0 CG 1 2 3 SH0 0	1 IP 69.0 3B 3 0 3 SHO 0 SHO 1 0 1 IP 67	2 H 67 HR 17 14 31 CBO 0 CBO 0 CBO 0 2 2 2 H 81	6 R 47 RBI 64 50 114 SV 0 SV 0 0 0 0 0 R 42	311.2 ER 42 BB 41 40 81 IP 87.1 IP 87.2 123.2 213.1 ER 32	308 BB 31 50 65 45 110 H 104 H 70 106 176 BB 28	156 S0 62 SB-ATT 8-9 7-11 15-20 R 63 R 37 42 79 S0 38	ER 48 ER 35 38	76 BB 37 BB 23 28	303 50 88 50 86 135
Roy (VEAR 2001 Mike VEAR 2000 TOTAL Charl VEAR 2007 Kevin VEAR 2011 2012 TOTAL Rick VEAR	Corcor 6-65 28-3 Fonte 69-69 59-57 128-126 Lie Fur ERA 4.95 n Gaus ERA 3.51 2.77 3.08 Green 6-65	Can RH W-L 8-4 not 2 AB 292 221 513 "bush" "bush" 3 Smann 5 12 17 e RHP W-L	ERA 5.48 8 93 64 157 LHP L 6 2 8 8	SV 0 H 103 75 178 APP 16 APP 14 18 32 SV	CG 0 AVG .353 .339 .347 GS 16 GS 14 17 31 CG	2 SH0 0 2B 13 13 26 CG 0 CG 1 2 3 SH0	1 iP 69.0 3B 3 0 3 SHO 0 SHO 1 0 1 IP	2 H 67 HR 17 14 31 CBO 0 CBO 0 2 2 2 H	6 R 47 RBI 64 50 114 SV 0 0 0 0 0 R	311.2 ER 42 BB 41 40 81 IP 87.1 IP 87.2 123.2 213.1 ER	308 BB 31 65 45 110 H 104 H 70 106 176 BB	156 S0 62 SB-ATT 8-9 7-11 15-20 R 63 R 37 42 79 S0	ER 48 ER 35 38	76 BB 37 BB 23 28	303 50 88 50 86 135
Roy (rear 2001 Mike rear 2000 2000 2000 Charl Kevii 2012 Total Rick Vear 1990 1991 1992	Corcor 6-65 28-3 Fonte 69-69 59-57 128-126 Lie Fur ERA 4.95 Gauss ERA 3.51 2.77 3.08 Green 6-65 34-2 41-0	W-L 8-4 Not 2 AB 292 221 513 bush bush W 3 5 12 17 e RHP W-L 1-3 7-2 7-2	нр ека 5,48 В Р 93 64 157 1 LHP L 6 2 8 8 К К 8 8 К 137 1 СНР С 4,30 3,17	SV 0 H 103 75 178 APP 16 APP 14 18 32 SV 7 14	CG 0 AVG .353 .339 .347 GS 16 GS 14 17 31 CG 0 0	2 SH0 0 2B 13 13 26 CG 0 CG 1 2 3 SH0 0 0 0	1 IP 69.0 3B 3 0 3 SHO 0 1 0 1 IP 67 48.1	2 H 67 HR 17 14 31 CBO 0 CBO 0 2 2 2 H 81 37	6 R 47 RBI 64 50 114 SV 0 0 0 0 R 42 19	311.2 ER 42 BB 41 40 81 IP 87.1 IP 89.2 123.2 213.1 ER 32 17	308 BB 31 \$0 65 45 110 H 104 H 70 106 176 BB 28 23	156 S0 62 SB-ATT 8-9 7-11 15-20 R 63 R 37 42 79 S0 38 51	ER 48 ER 35 38	76 BB 37 BB 23 28	303 50 88 50 86 135
Roy C (rear 2001 Mike 2000 2000 2000 2000 Charl Charl Charl Charl Charl Cear 2007 Kevii Cear 2001 Cortal Rick (Fear 1990 1991 1992 Cortals	Corcor 6-65 28-3 Fonte 69-65 59-57 128-126 Lie Fur ERA 4.95 Gauss ERA 3.51 2.77 3.08 Green 6-65 34-2 41-0 28-0 103-2	an RH W-L 8-4 792 221 513 bust w 3 man w 5 12 17 8 RHP W-L 1-3 7-2 5-3 13-8	ERA 5.48 8 8 93 64 157 6 1 157 6 1 157 6 2 8 8 8 8 8 8 8 8 8 8 8 8 8 8 8 8 8 8	SV 0 H 103 75 178 APP 16 APP 14 18 32 SV 7 14 8	CG 0 .353 .339 .347 GS 16 GS 14 17 31 CG 0 0 0	2 SH0 0 2B 13 13 26 CG 0 CG 1 2 3 SH0 0 0 0 0	1 IP 69.0 3B 3 0 3 SHO 0 SHO 0 1 0 1 IP 67 67.6 48.1 53.2	2 H 67 HR 17 14 31 CBO 0 2 2 2 2 H 81 81 37 38	6 R 47 RBI 64 50 114 SV 0 SV 0 0 0 0 0 0 0 R 42 19 19	311.2 ER 42 BB 41 40 81 IP 87.1 IP 87.1 IP 87.2 123.2 213.1 ER 32 17 18	308 BB 31 SO 65 45 110 H 104 H 70 106 176 BB 28 23 25	156 S0 62 SB-ATT 8-9 7-11 15-20 R 63 R 63 R 42 79 S0 38 51 62	ER 48 ER 35 38	76 BB 37 BB 23 28	303 50 88 50 86 135
Roy (rear 2001 Mike rear 2000 2000 2000 Charl Contal Rick (rear 1990 1991 1992 Cotals Nick	Corcor 6-65 28-3 Fonte 69-65 59-57 128-126 Lie Fur ERA 4.95 Gause ERA 3.51 2.77 3.08 Green 6-65 34-2 41-0 28-0	an RH W-L 8-4 792 221 513 bust w 3 man w 5 12 17 8 RHP W-L 1-3 7-2 5-3 13-8	ERA 5.48 8 8 93 64 157 6 1 157 6 1 157 6 2 8 8 8 8 8 8 8 8 8 8 8 8 8 8 8 8 8 8	SV 0 H 103 75 178 APP 16 APP 14 18 32 SV 7 14 8	CG 0 .353 .339 .347 GS 16 GS 14 17 31 CG 0 0 0	2 SH0 0 2B 13 13 26 CG 0 CG 1 2 3 SH0 0 0 0 0	1 IP 69.0 3B 3 0 3 SHO 0 SHO 0 1 0 1 IP 67 67.6 48.1 53.2	2 H 67 HR 17 14 31 CBO 0 2 2 2 2 H 81 81 37 38	6 R 47 RBI 64 50 114 SV 0 SV 0 0 0 0 0 0 0 R 42 19 19	311.2 ER 42 BB 41 40 81 IP 87.1 IP 87.1 IP 87.2 123.2 213.1 ER 32 17 18	308 BB 31 SO 65 45 110 H 104 H 70 106 176 BB 28 23 25	156 S0 62 SB-ATT 8-9 7-11 15-20 R 63 R 63 R 42 79 S0 38 51 62	ER 48 ER 35 38	76 BB 37 BB 23 28	303 50 88 50 86 135
Roy ((rear) 2001 Mike (rear) 20001 rotal Charl Charl Charl Charl (rear) 2001 rotal Charl (rear) 10012 rotal Rick (rear) 1990 1991 1992 rotals Nick (rear)	Corcor 6-65 28-3 Fonte 69-69 59-57 128-126 Lie Fur ERA 4.95 n Gauss ERA 4.95 n Gauss 6-65 34-2 41-0 28-0 103-2 Goody	an RH W-L 8-4 not 2 221 513 bust w 3 man W 5 12 17 e RHP W-L 1-3 17-2 5-3 13-8 v RHP	ERA 5.48 B R 93 64 157 h LHP L 6 2 8 R HHP L 6 2 8 8 FRA 4.30 3.17 3.02 3.57	SV 0 H 103 75 178 APP 16 APP 14 18 32 SV 7 14 8 29	CG 0 .353 .339 .347 .347 GS 16 GS 14 17 31 CG 0 0 0 0 0	2 SHO 0 2B 13 13 26 CG 0 CG 1 2 3 SHO 0 0 0 0 0	1 IP 69.0 3B 3 0 3 SHO 0 1 0 1 IP 67 48.1 53.2 169	2 H HR 17 14 31 CBO 0 CBO 0 2 2 2 2 H H 81 37 38 156	6 R 47 RBI 64 50 114 SV 0 0 0 0 0 0 R 42 19 19 80	311.2 ER 42 BB 41 40 81 IP 87.1 IP 89.2 123.2 213.1 ER 82 17 18 67	308 BB 31 S0 65 45 110 H 104 H 70 106 176 BB 28 23 25 76	156 S0 62 SB-ATT 8-9 7-11 15-20 R 63 R 37 42 79 S0 38 51 62 151	138 ER 48 55 38 73	76 BB 37 BB 23 28 51	303 S0 88 S0 86 135 221
Roy ((rear) 2001 Mike (rear) 2000 (rotal) Charl Charl Charl Charl Charl (rear) 2001 Total Kevii (rear) 1990 1991 1992 Totals Nick (rear) 1012	Corcor 6-65 28-3 Fonte 69-65 59-57 128-126 Lie Fur ERA 4.95 Gauss ERA 3.51 2.77 3.08 Green 6-65 34-2 41-0 28-0 103-2 Goody ERA 2.67	an RH W-L 8-4 1000 2 221 513 513 513 513 513 513 513 513 513 51	HP ERA 5.48 B R 93 64 157 LHP L 6 2 8 ERA 4.30 3.17 3.02 3.57 L 2	SV 0 H 103 75 178 APP 16 APP 14 18 32 SV 7 14 8 29 APP	CG 0 .353 .339 .347 GS 16 GS 14 17 31 CG 0 0 0 0 0 0 0	2 SH0 0 28 13 13 26 CG 0 CG 0 CG 0 0 0 0 CG CG CG CG CG CG CG CG CG CG	1 IP 69.0 38 3 0 3 SHO 0 1 IP 67.1 53.2 169 SHO	2 H 17 14 31 CBO 0 CBO 0 2 2 2 H 81 37 38 156 CBO	6 R 47 RBI 64 50 114 SV 0 SV 0 0 0 0 0 R 42 19 19 80 SV SV	311.2 ER 42 BB 41 40 81 IP 87.1 IP 89.2 123.2 213.1 ER 32 17 18 67 IP	308 BB 31 \$0 65 45 110 H 104 H 104 106 176 BB 28 23 25 76 H	156 S0 62 SB-ATT 8-9 7-11 15-20 R 63 R 37 42 79 S0 38 51 62 151 R	138 ER 48 ER 35 38 73 73	BB 37 BB 23 28 51 BB B	303 S0 88 S0 86 135 221 S0
Roy (rear 2001 Mike rear 2000 rotal Charl Charl Charl 2007 Kevin rear 2007 Kevin 2011 2012 rotal Rick (rear 1990 1992 rotals Nick (rear 2012 rotals Nick (rear 2012 rotals Nick	Corcor 6-65 28-3 Fonte 69-69 59-57 128-126 Lie Fur ERA 4.95 Gauss ERA 3.08 Green 6-65 34-2 28-0 103-2 Goody ERA	an RH W-L 8-4 1000 2 221 513 513 513 513 513 513 513 513 513 51	HP ERA 5.48 B R 93 64 157 LHP L 6 2 8 ERA 4.30 3.17 3.02 3.57 L 2	SV 0 H 103 75 178 APP 16 APP 14 18 32 SV 7 14 8 29 APP	CG 0 .353 .339 .347 GS 16 GS 14 17 31 CG 0 0 0 0 0 0 0	2 SH0 0 28 13 13 26 CG 0 CG 0 CG 0 0 0 0 CG CG CG CG CG CG CG CG CG CG	1 IP 69.0 38 3 0 3 SHO 0 1 IP 67.1 53.2 169 SHO	2 H 17 14 31 CBO 0 CBO 0 2 2 2 H 81 37 38 156 CBO	6 R 47 RBI 64 50 114 SV 0 SV 0 0 0 0 0 R 42 19 19 80 SV SV	311.2 ER 42 BB 41 40 81 IP 87.1 IP 89.2 123.2 213.1 ER 32 17 18 67 IP	308 BB 31 \$0 65 45 110 H 104 H 104 106 176 BB 28 23 25 76 H	156 S0 62 SB-ATT 8-9 7-11 15-20 R 63 R 37 42 79 S0 38 51 62 151 R	138 ER 48 ER 35 38 73 73	BB 37 BB 23 28 51 BB B	303 S0 88 S0 86 135 221 S0
Roy (YEAR 2001 Mike YEAR 2000 2000 TOTAL Charl C	Corcor 6-65 28-3 Fonte 69-69 59-57 128-126 lie Fur ERA 4.95 Gause ERA 3.51 2.77 3.08 Green 6-65 41-0 28-0 103-2 Goody ERA 2.67 Gothr 6-65 10-3	an RH W-L 8-4 not 2 AB 292 221 513 bush w 3 man w 5 12 17 e RHP W-L 1 7 7 1 8 7 1 1 1 1 1 1 1 1	HP ERA 5.48 C C C C C C C C C C C C C	SV 0 H 103 75 178 APP 16 8 APP 14 18 32 SV 7 14 8 29 SV 7 14 8 29 SV 7 14 8 29 SV 29 8 29 8 29 8 29 8 20	CG 0 AVG .353 .339 .347 GS 16 GS 14 17 31 CG 0 0 0 0 0 0 0 0 0 0 0 0 0	2 SH0 0 2B 13 13 26 CG 0 CG 1 2 3 SH0 0 0 0 0 0 CG 0 B CG 0 B CG 0 B CG 0 B CG 0 B CG 0 B CG 0 CG CG 0 CG CG CG CG CG CG CG CG CG CG	1 IP 69.0 3B 3 0 3 SHO 0 1 0 1 0 1 0 1 0 1 53.2 169 SHO 0 R 15	2 H 67 HR 17 14 31 CBO 0 2 2 H 81 37 38 156 CBO 3 ER 8	6 R 47 RBI 64 50 114 SV 0 0 0 0 0 0 0 0 0 0 0 0 0	311.2 ER 42 BB 41 40 81 IP 87.1 IP 89.2 123.2 213.1 ER 32 17 18 67 IP 33.2 S0 46	308 BB 31 SO 65 45 110 H 104 H 70 106 176 BB 23 25 76 H 28 HB 0	156 S0 62 SB-ATT 8-9 7-11 15-20 R 63 R 37 42 79 S0 38 51 62 151 R 11 WP 2	138 ER 48 35 38 73 73 ER 10 0	BB 37 BB 23 28 51 51 8 BB 4 SV 1	303 S0 88 S0 86 135 221 S0
Roy (rear 2001 Mike rear 2000 2000 2000 FOTAL Charl Contal Rick 1990 1991 1992 Cotals Nick Cear 2012 Mark 1984 1985	Corcor 6-65 28-3 Fonte 69-65 69-65 69-57 128-126 Lie Fur ERA 4.95 Gause 69-65 34-2 41-0 28-0 103-2 Goody ERA 2.67 Guthr 6-65 34-2 41-0 28-0 103-2 Goody ERA 2.67 Guthr 6-65 103-2 10	an RH W-L 8-4 not 2 AB 292 221 513 bush w 3 man W 5 12 17 e RHP W-L 1-3 1-2 5-3 13-8 V RHP W 1 ie LH CG 1 0	HP ERA 5.48 B R 93 64 157 L 4 2 8 FRA 4.30 2.357 L 2 W-L 3.02 3.02 3.02 3.02 4.57 V W-L 3.0 6-8	SV 0 H 103 75 178 APP 16 APP 14 18 32 SV 7 14 8 29 SV 7 14 8 29 SV 7 4 8 29 SV 8 29 SV 8 29 SV 8 29 SV 8 29 SV 8 20 8 20 8 20 8 20 20 20 20 20 20 20 20 20 20 20 20 20	CG 0 .353 .339 .347 GS 16 GS 14 17 31 CG 0 0 0 0 0 0 0 0 0 0 0 0 0 0 0 0 0	2 SHO 0 2B 13 13 26 CG 0	1 IP 69.0 3B 3 0 3 SH0 0 I IP 67 1 I IP 67 53.2 169 R R 15 37	2 H 67 HR 17 14 31 CBO 0 CBO 0 2 2 2 H 81 37 38 156 CBO 3 ER 8 29	6 R 47 RBI 64 50 114 SV 0 SV 0 0 0 0 0 0 0 0 R 42 19 19 19 19 80 SV 11 BB 18 32	311.2 ER 42 BB 41 40 81 IP 87.1 IP 87.2 123.2 213.1 ER 32 17 18 67 IP 33.2 S0 46 76	308 BB 31 \$0 65 45 110 H 104 H 104 106 176 BB 28 23 25 76 H 28 HB 0 0	156 S0 62 SB-ATT 8-9 7-11 15-20 R 63 R 37 42 79 S0 38 51 62 151 R 11 WP 2 4	138 ER 48 ER 38 73 ER 10 SHO 0 0	BB 37 BB 23 28 S1 51 51	303 S0 88 S0 86 135 221 S0
Roy (rear 2001 Mike rear 2001 rotal Charl Rick Pontals Nick Pontals Nick Park Pash Pash Pash Pash Pash	Corcor 6-65 28-3 Fonte 69-69 59-57 128-126 Lie Fur ERA 4.95 Gause 64-69 103-2 Goody 103-2 Goody ERA 2.67 Cutor 103-2 Control 103-2 Contr	an RH W-L 8-4 not 2 AB 292 221 513 bush w 3 man w 5 12 17 e RHP W-L 1 7 7 1 8 7 1 1 1 1 1 1 1 1	HP ERA 5.48 C C C C C C C C C C C C C	SV 0 H 103 75 178 APP 16 APP 14 18 32 SV 7 14 8 29 SV 7 14 8 29 SS ERA 2.00 3.39 3.39	CG 0 AVG .353 .339 .347 GS 16 GS 16 GS 14 17 31 CG 0 0 0 0 0 0 0 0 0 0 0 0 0 0 0 0 0 0	2 SH0 0 28 13 13 26 CG 0 CG 0 CG 0 CG 0 0 0 0 0 0 0 0 0 0 0 0 0	1 IP 69.0 3B 3 0 3 SH0 0 SH0 1 IP 67 48.1 53.2 169 SH0 0 R 15 37 70	2 H 67 HR 17 14 31 CBO 0 2 2 CBO 0 2 2 H 81 37 38 37 38 37 56 CBO 3 ER 8 29 558	6 R 47 RBI 64 50 114 SV 0 0 0 0 0 0 0 0 0 0 0 0 0	311.2 ER 42 BB 41 40 81 P 87.1 P 87.1 123.2 213.1 ER 32 17 18 67 F 33.2 S0 46 76 122	308 BB 31 S0 65 45 110 H 104 H 104 H 70 106 176 BB 28 23 25 76 H 28 HB 0 0 3 3	156 S0 62 SB-ATT 8-9 7-11 15-20 R 63 R 37 42 79 S0 38 51 62 151 R 11 WP 2 4 7	138 ER 48 35 38 73 73 ER 10 0	BB 37 BB 23 28 51 51 8 BB 4 SV 1	303 S0 88 S0 86 135 221 S0
Roy (rear 0001 Mikee rear 0000 0001 rotal Charl rear 0007 Kevin 0010 0011 rotal Rick 990 991 992 007 Kear 001 Rick Rick Rear 0012 Marks Marks 986 987	Corcor 6-65 28-3 Fonte 69-65 69-65 69-57 128-126 Lie Fur ERA 4.95 Gause 69-65 34-2 41-0 28-0 103-2 Goody ERA 2.67 Guthr 6-65 34-2 41-0 28-0 103-2 Goody ERA 2.67 Guthr 6-65 103-2 10	an RH W-L 8-4 Not 2 AB 292 221 513 busi w 3 5 12 17 C RHP W-L 1-3 7-2 5-3 13-8 V RHP W 1 5 1 0 4	IP ERA 5.48 5.48 B 93 64 157 1 157 1 1.14 9 1 1 1.17 3.02 3.57 L 2 P W-L 3-0 6-8 9-2 9-2	SV 0 H 103 75 178 APP 16 APP 14 18 32 SV 7 14 8 29 SV 7 14 8 29 SV 7 4 8 29 SV 8 29 SV 8 29 SV 8 29 SV 8 29 SV 8 20 8 20 8 20 8 20 20 20 20 20 20 20 20 20 20 20 20 20	CG 0 .353 .339 .347 GS 16 GS 14 17 31 CG 0 0 0 0 0 0 0 0 0 0 0 0 0 0 0 0 0	2 SHO 0 2B 13 13 26 CG 0	1 IP 69.0 3B 3 0 3 SH0 0 I IP 67 1 I IP 67 53.2 169 R R 15 37	2 H 67 HR 17 14 31 CBO 0 CBO 0 2 2 2 H 81 37 38 156 CBO 3 ER 8 29	6 R 47 RBI 64 50 114 SV 0 SV 0 0 0 0 0 0 0 0 R 42 19 19 19 19 80 SV 11 BB 18 32	311.2 ER 42 BB 41 40 81 IP 87.1 IP 87.2 123.2 213.1 ER 32 17 18 67 IP 33.2 S0 46 76	308 BB 31 \$0 65 45 110 H 104 H 104 106 176 BB 28 23 25 76 H 28 HB 0 0	156 S0 62 SB-ATT 8-9 7-11 15-20 R 63 R 37 42 79 S0 38 51 62 151 R 11 WP 2 4	138 ER 48 ER 35 38 73	76 BB 37 BB 23 28 51 51 51 BB 4 SV 1 3 3	303 S0 88 S0 86 135 221 S0
Roy (rear 2001 Mike 7674 2000 1074L Charl Charl 7074L Charl 7674L Charl 7674L Charl 7674L Charl 7674L	Corcor 6-65 28-3 Fonte 69-65 69-65 69-57 128-126 Lie Fur ERA 4.95 Gause 69-65 34-2 4.95 Green 6-65 34-2 41-0 28-0 103-2 Goody ERA 2.67 Goth 82-2 21-14 82-47	an RH W-L 8-4 not 2 AB 292 221 513 busi w 3 man W 5 12 17 e RHP W-L 1-3 17-2 5-3 13-8 7 RHP W 1 1 6	HP ERA 5.48 C C C C C C C C C C C C C	SV 0 H 103 75 178 APP 16 8 APP 14 18 32 SV 7 14 8 29 SV 7 14 8 29 SV 7 14 20 339 4.24 2.61	CG 0 AVG .353 .339 .347 GS 16 GS 16 CG 0 0 0 0 0 0 0 0 0 0 0 0 0 0 0 0 0 0	2 SH0 0 28 13 13 26 CG 0 CG 1 2 3 SH0 0 0 0 0 CG CG 0 CG 0 CG 0 CG 0 CG 0 CG 0 CG 0 CG 0 CG 0 CG 0 CG 0 CG 0 CG CG 0 CG 0 CG CG 0 CG CG CG 0 CG CG CG CG CG CG CG CG CG CG	1 IP 69.0 3B 3 0 3 SHO 0 1 0 1 0 1 0 1 0 1 1 53.2 169 SHO 0 R 15 37 70 38	2 H HR 17 14 31 CBO 0 CBO 0 2 2 2 H 81 37 38 156 CBO 3 ER 8 29 58 22 4	6 R 47 RBI 64 50 114 SV 0 0 0 0 0 0 0 0 0 0 0 0 0	311.2 ER 42 BB 41 40 81 IP 87.1 IP 87.1 IP 89.2 123.2 213.1 ER 32 17 18 67 IP 33.2 SO 46 76 122 69	308 BB 31 SO 65 45 110 H 104 H 70 106 176 BB 28 23 25 76 H 28 HB 0 0 0 3 5 5	156 S0 62 SB-ATT 8-9 7-11 15-20 R 63 8 37 42 79 S0 38 51 62 151 R 11 WP 2 4 7 4 2 4 7 4 2	138 ER 48 35 38 73 73 ER 10 0 0 0 1 0	76 BB 37 BB 23 28 51 51 51 BB 4 4 SV 1 3 3 0	303 S0 88 S0 86 135 221 S0
Roy (rear 2001 Mike rear 2000 rotal Charl Contal Rick (rear 1990 1991 1992 Cotals Nick rear 1991 1992 Cotals Nick rear 1984 1985 1986 1987 Cotals Will<1	Corcor 6-65 28-3 Fonte 69-65 69-65 69-57 128-126 Lie Fur ERA 4.95 n Gauss ERA 4.95 n Gauss 6-65 34-2 41-0 28-0 103-2 Goody ERA 2.67 Goody ERA 2.67 Gothr 103-2 Goody ERA 2.67 Harris	an RH W-L 8-4 not 2 AB 292 221 513 busi w 3 man W 5 12 17 e RHP W-L 1-3 12- 17 e RHP W 1 ie LH CG 4 RHP	IP ERA 5.48 5.48 B R 93 64 157 1 h LHP 2 8 FRA 4.30 4.30 6 3.17 3.02 3.17 3.02 3.17 3.02 3.17 3.02 3.17 3.02 3.17 3.02 3.17 3.02 3.17 3.02 3.17 3.02 3.17 3.02 3.20 6-8 9-2 8-4 26-14 26-14	SV 0 H 103 75 178 APP 16 APP 14 18 32 SV 7 14 8 29 SV 7 14 8 29 SV 7 14 8 29 SV 6 29 SV 8 29 SV 8 29 SV 8 29 SV 8 29 SV 8 29 SV 8 20 8 20 8 20 8 20 8 20 8 20 8 20 8 2	CG 0 AVG .353 .339 .347 GS 16 GS 14 17 31 CG 0 0 0 0 0 0 0 0 0 0 0 0 0 0 0 0 0 0	2 SH0 0 2B 13 13 26 CG 0 CG 0 CG 0 CG 0 0 0 0 CG CG 0 CG CG CG CG CG CG CG CG CG CG	1 IP 69.0 38 3 0 3 SHO 0 1 1 IP 67 1 67 1 5 5 2 SHO 0 1 1 8 SHO 0 1 1 1 5 3 3 1 1 1 1 1 1 1 1 1 1 1 1 1	2 H 67 HR 17 14 31 CBO 0 CBO 0 2 2 2 H 81 37 38 156 CBO 3 ER 8 22 58 24 119	6 R 47 RBI 64 50 114 SV 0 0 0 0 0 0 0 0 0 0 0 0 0	311.2 ER 42 BB 41 40 81 IP 87.1 123.2 213.1 ER 32 17 18 67 IP 33.2 SO 46 76 122 69 313	308 BB 31 SO 65 45 110 H 104 H 104 106 1776 BB 28 23 25 76 H 28 HB 0 0 3 3 5 8	156 S0 62 SB-ATT 8-9 7-11 15-20 R 63 R 37 42 79 S0 38 51 62 151 R 11 WP 2 4 7 4 17	ER 48 ER 38 73 73 ER 10 SHO 0 1 0 1 0 1 0	BB 37 BB 28 51 BB 4 51 BB 4 51 BB 3 0 7	SO 88 SO 86 135 221 SO 45
Roy (YEAR 2001 Mike YEAR 2000 2001 TOTAL Charl YEAR 2007 Kevin YEAR 2011 2012 TOTAL Rick YEAR 2011 1990 1991 1992 TOTALS Will 1985 1986 1987 TOTALS Will 1	Corcor 6-65 28-3 Fonte 69-65 69-69 59-57 128-126 lie Fur ERA 4.95 Gause 6-65 3.51 2.77 3.08 Green 6-65 3.4-2 41-0 103-2 Goody ERA 2.67 Guthr 6-65 10-3 25-22 21-14 82-47 Harris ERA	an RH W-L 8-4 not 2 AB 292 221 513 busi w 3 5 12 17 17 17 17 17 17 17 17 17 17	HP ERA 5.48 5.48 B R 93 64 157 1 157 1 1 157 1 1.14 9 1 1 1.14 9 1 1 1.14 9 1 1 1.14 9 1 1 1.14 9 1 1 1.14 1 1.17 3.02 3.57 1 2 9 2 8 4.30 3.17 3.02 3.57 2 8 4.2 9 2 8 4.4 2.6 1.4 2.6 1.4	SV 0 H 103 75 178 APP 16 8 APP 14 18 32 SV 7 14 8 29 8 7 14 8 29 8 7 14 8 29 8 7 14 8 29 8 7 14 8 29 8 5 5 8 7 8 7 8 7 8 7 8 8 7 7 8 8 8 7 8 7	CG 0 AVG .353 .339 .347 GS 16 GS 14 17 31 CG 0 0 0 0 0 0 0 0 0 0 0 0 0 0 0 0 0 0	2 SH0 0 28 13 13 26 CG 0 CG 0 CG 0 CG 0 0 0 0 0 0 0 0 0 0 0 0 0	1 IP 69.0 3B 3 0 3 SH0 0 SH0 1 IP 67 48.1 53.2 169 SH0 0 R 15 37 70 38 160 SH0	2 H 67 HR 17 14 31 CBO 0 2 2 CBO 0 2 2 H 81 37 38 37 38 37 56 CBO 3 ER 8 29 58 24 119 CBO	6 R 47 RBI 64 50 114 SV 0 0 0 0 0 0 0 0 0 0 0 0 0	311.2 ER 42 BB 41 40 81 P 87.1 P 87.1 123.2 213.1 ER 32 17 18 67 F 33.2 SO 46 76 122 69 313 IP	308 BB 31 S0 65 45 110 H 104 H 104 H 70 106 176 BB 28 23 25 76 H 28 BB 28 23 55 8 H B 0 0 3 55 8 H	156 S0 62 SB-ATT 8-9 7-11 15-20 R 63 8 7 42 79 S0 38 51 62 151 R 11 WP 2 4 7 4 17 R	138 ER 48 ER 35 38 73 ER 10 SHO 0 1 0 1 ER	BB 37 BB 23 28 51 51 51 BB 4 SV 1 3 0 7 BB BB 4 51 51	303 50 88 50 86 135 221 50 50
Roy C YEAR 2001 Mike YEAR 2000 2001 FOTAL Charl Charl YEAR 2007 Kevin YEAR 2007 Kevin YEAR 2001 TOTAL Rick YEAR 1990 1991 1992 TOTALS Nick YEAR 2012 TOTALS Nick YEAR 2012 Mark 1984 1984 1985 1986 1987 TOTALS Will 1	Corcor 6-65 28-3 Fonte 69-65 69-65 69-57 128-126 Lie Fur ERA 4.95 n Gauss ERA 4.95 n Gauss 6-65 34-2 41-0 28-0 103-2 Goody ERA 2.67 Goody ERA 2.67 Gothr 103-2 Goody ERA 2.67 Harris	an RH W-L 8-4 not 2 AB 292 221 513 busi w 3 man W 5 12 17 e RHP W-L 1-3 17-2 5-3 13-8 V RHP W 1 6 RHP	IP ERA 5.48 5.48 B R 93 64 157 1 h LHP 2 8 FRA 4.30 4.30 6 3.17 3.02 3.17 3.02 3.17 3.02 3.17 3.02 3.17 3.02 3.17 3.02 3.17 3.02 3.17 3.02 3.17 3.02 3.17 3.02 3.20 6-8 9-2 8-4 26-14 26-14	SV 0 H 103 75 178 APP 16 APP 14 18 32 SV 7 14 8 29 SV 7 14 8 29 SV 7 14 8 29 SV 6 29 SV 8 29 SV 8 29 SV 8 29 SV 8 29 SV 8 29 SV 8 20 8 20 8 20 8 20 8 20 8 20 8 20 8 2	CG 0 AVG .353 .339 .347 GS 16 GS 14 17 31 CG 0 0 0 0 0 0 0 0 0 0 0 0 0 0 0 0 0 0	2 SH0 0 2B 13 13 26 CG 0 CG 0 CG 0 CG 0 0 0 0 CG CG 0 CG CG CG CG CG CG CG CG CG CG	1 IP 69.0 38 3 0 3 SHO 0 1 1 IP 67 169 SHO 0 R R 15 37 70 38 160	2 H 67 HR 17 14 31 CBO 0 CBO 0 2 2 2 H 81 37 38 156 CBO 3 ER 8 29 58 24 119	6 R 47 RBI 64 50 114 SV 0 0 0 0 0 0 0 0 0 0 0 0 0	311.2 ER 42 BB 41 40 81 IP 87.1 123.2 213.1 ER 32 17 18 67 IP 33.2 SO 46 76 122 69 313	308 BB 31 SO 65 45 110 H 104 H 104 106 1776 BB 28 23 25 76 H 28 HB 0 0 3 3 5 8	156 S0 62 SB-ATT 8-9 7-11 15-20 R 63 R 37 42 79 S0 38 51 62 151 R 11 WP 2 4 7 4 17	ER 48 ER 38 73 73 ER 10 SHO 0 1 0 1 0 1 0	BB 37 BB 28 51 BB 4 51 BB 4 51 BB 3 0 7	SO 88 SO 86 135 221 SO 45



Kurt Ainsworth



Mark Guthrie




Trey Hodges

LSU Stats of MLB Players (Since 1987)

INTRO



Curtis Leskanic



Mikie Mahtook



Warren Morris

/EAR	G	DE OF/ Ab	R	н	AVG.	2B	3B	HR	RBI	BB	SO	SB-SB/			
1999	31	117	27	38	.325	8	0	12	30	8	25	0-0			
2000	69	287	71	104	.362	36	1	12	84	42	44	1-1			
TOTALS	100	404	98	142	.351	44	1	24	114	50	69	1-1			
	Hetze														
/EAR 1985	A G 23 1		CG 2	W 10	L 4		р н 105 86	R ER 53 44	BB 60	SO 99	НВ 2	WP 8	BK 1	SHO O	SV O
	n Hill														
YEAR	G-GS	AB 124	R 27	H	AVG.	2B	3B	HR	RBI	BB 15	SO 17	SB-SBA			
2001 2002	46-34 56-54	134	27 46	40 73	.299	5 18	2	5 9	36 47	15 20	17 20	6-7 10-11			
2002	68-68	265	68	95	.358	27	4	9	67	47	20	9-11			
TOTAL	170-156	621	141	208	.335	50	7	23	150	82	58	25-29			
	Hodg														
YEAR	G-GS	W-L	ERA	sv	CG	SHO	IP	H	R	ER	BB	SO			
1999 2000	13-7 20-6	3-2 5-2	7.08 5.25	0	0	0	34.1 60.0	50 79	31 42	27 35	8 23	38 52			
TOTALS	33-13	3-2 8-4	5.92	2	0	0	94.1	129	73	62	31	90			
Ducc	John	60N	cc												
YEAR	G	AB	ออ R	H	AVG.	2B	3B	HR	RBI	BB	SO	SB			
1992	63	240	61	81	.338	16	3	7	49	29	35	16			
1993	71	259	83	92	.355	18	3	8	58	67	24	19			
1994 TOTALS	66 200	234	72	96	.410	26	4	17 32	74	67	25	26			
TOTALS	200	733	216	269	.367	60	10	32	181	163	84	61			
JaCo YEAR	by Jo	nes _{GP}	INF GS	AB	R	н	2B	3B	HR	RBI	BB	SO	SB	ATT	
tear 2011	.338	56	63 56	ав 195	ж 36	n 66	2 6 11	3 6 1	nk 4	32	BB 12	30 37	эв 12	20	
2012	.253	64	62	245	42	62	13	1	4	29	15	47	11	16	
2013	.294	59	57	201	42	59	11	1	6	31	30	44	12	15	
TOTAL	.292	179	175	641	120	187	35	3	14	92	57	128	35	51	
куап	Jorg	ense AB	en C R	н	AVG.	2B	3B	HR	RBI	BB	S 0	SB-A			
	44	116	23	35	.302	13	1	4	23	15	27	3-4			
2000				35	.302	13	1	4	23	15	27	3-4			
2000 Rand	44 y Kei			35 GS	.302 CG	13 Sho	1 SV	4 IP	23 H	15 R	27 ER	3-4 BB	SO		
YEAR 2000 Rand YEAR 1998	y Kei	sler	LHP										SO 135		
2000 Rand YEAR 1998	y Kei	sler W-L 9-5	LHP G 27	GS	CG	SHO	SV	IP	H	R	ER	BB			
Rand YEAR 1998 Bran YEAR	era 4.61 don L G	sler W-L 9-5 arso AB	LHP G 27 Dn INF R	GS	CG	SHO	SV 2 3B	IP	H	R 65 BB	ER 51 S0	BB			
Rand YEAR 1998 Bran YEAR	y Kei ERA 4.61 don L	sler W-L 9-5	LHP G 27	GS 12	CG 2	SHO 1	SV 2	IP 99.2	H 97	R 65	ER 51	BB 33			
2000 Rand YEAR 1998 Bran YEAR 1997	era 4.61 don L G	sler W-L 9-5 arso AB 289	LHP G 27 Pn INF R 82	GS 12 H	CG 2 AVG.	SHO 1 2B	SV 2 3B	IP 99.2 HR	H 97 RBI	R 65 BB	ER 51 S0	BB 33 SB			
2000 Rand Year 1998 Bran YEAR 1997 Brett YEAR	era 4.61 don L 6 69 : Laxte 6-65	Sler W-L 9-5 arso AB 289 Dn RH W-L	LHP G 27 ON INF R 82 P ERA	GS 12 H 110 SV	CG 2 AVG. .381 CG	SHO 1 2B	SV 2 3B 2	IP 99.2 HR 40	H 97 RBI 118 R	R 65 BB 21 ER	ER 51 S0 57 BB	BB 33 SB 9 S0			
2000 Rand Year 1998 Bran Year 1997 Brett Year 1993	by Kei ERA 4.61 don L 6 69 : Laxt (6-65 19-17	Sler W-L 9-5 arso AB 289 Dn RH W-L 12-1	LHP G 27 P R 82 P ERA 1.98	GS 12 H 110 SV 0	CG 2 AVG. .381 CG 5	SHO 1 2B 16 SHO 1	SV 2 3B 2 IP 109	IP 99.2 HR 40 H 67	H 97 RBI 118 R 32	R 65 BB 21 ER 24	ER 51 50 57 BB 47	BB 33 SB 9 SO 98			
2000 Rand YEAR 1998 Bran YEAR 1997 Brett YEAR 1993 1994	by Kei ERA 4.61 don L 6 69 : Laxt (6-6S 19-17 14-14	Sler W-L 9-5 arso AB 289 On RH W-L 12-1 4-5	LHP G 27 D INF R 82 P ERA 1.98 4.36	GS 12 H 110 SV 0 0	CG 2 AVG. .381 CG 5 1	SHO 1 2 B 16 SHO 1 0	SV 2 3B 2 IP 109 66	IP 99.2 HR 40 H 67 63	H 97 RBI 118 R 32 46	R 65 BB 21 ER 24 32	ER 51 50 57 BB 47 38	BB 33 SB 9 SO 98 54			
2000 Rand YEAR 1998 Bran YEAR 1997 Brett 1993 1994 1995	y Kei ERA 4.61 don L 6 69 : Laxte 6-65 19-17 14-14 13-13	Sler W-L 9-5 arso AB 289 DRRH W-L 12-1 4-5 4-4	LHP G 27 D INF R 82 P ERA 1.98 4.36 4.37	65 12 H 110 SV 0 0	CG 2 AVG. .381 CG 5 1 0	SHO 1 2B 16 5HO 1 0 0	SV 2 3B 2 IP 109 66 68	IP 99.2 HR 40 H 67 63 63 65	H 97 RBJ 118 R 32 46 44	R 65 BB 21 ER 24 32 33	ER 51 \$0 57 BB 47 38 42	BB 33 SB 9 9 80 98 54 65			
2000 Rand YEAR 1998 Bran YEAR 1997 Brettt YEAR 1993 1994 1995 1996	by Kei ERA 4.61 don L 6 69 : Laxt (6-6S 19-17 14-14	Sler W-L 9-5 arso AB 289 On RH W-L 12-1 4-5	LHP G 27 D INF R 82 P ERA 1.98 4.36 4.37 3.54	GS 12 H 110 SV 0 0	CG 2 AVG. .381 CG 5 1	SHO 1 2 B 16 SHO 1 0	SV 2 3B 2 IP 109 66	IP 99.2 HR 40 H 67 63	H 97 RBI 118 R 32 46	R 65 BB 21 ER 24 32	ER 51 50 57 BB 47 38	BB 33 SB 9 SO 98 54			
2000 Rand YEAR 1998 Bran YEAR 1997 Brett YEAR 1995 1996 1996 TOTALS	y Kei ERA 4.61 don L 6 69 : Laxt (6-6S 19-17 14-12 60-56	Sler W-L 9-5 arso AB 289 Dn RH W-L 12-1 4-5 4-4 8-2 28-12	LHP G 27 D INF R 82 P ERA 1.98 4.36 4.37 3.54 2 3.34	GS 12 H 110 SV 0 0 0 0 0	CG 2 AVG. .381 CG 5 1 0 0	SHO 1 2B 16 SHO 1 0 0 0	SV 2 3B 2 109 66 68 56	IP 99.2 HR 40 H 67 63 65 50	H 97 RBI 118 R 32 46 44 29	R 65 BB 21 ER 24 32 33 22	ER 51 SO 57 BB 47 38 42 28	BB 33 SB 9 9 54 65 55			
2000 Rand YEAR 1998 Brand YEAR 1997 Brett YEAR 1995 1996 1996 1996 TOTALS DJ Le	y Kei ERA 4.61 don L 6 69 : Laxte 6-65 19-17 14-14 13-13 14-12	Sler W-L 9-5 arso AB 289 Dn RH W-L 12-1 4-5 4-4 8-2 28-12	LHP G 27 D INF R 82 P ERA 1.98 4.36 4.37 3.54 2 3.34	GS 12 H 110 SV 0 0 0 0 0	CG 2 AVG. .381 CG 5 1 0 0	SHO 1 2B 16 SHO 1 0 0 0	SV 2 3B 2 109 66 68 56	IP 99.2 HR 40 H 67 63 65 50	H 97 RBI 118 R 32 46 44 29	R 65 BB 21 ER 24 32 33 22	ER 51 SO 57 BB 47 38 42 28	BB 33 SB 9 9 54 65 55		SB	ATT
2000 Rand YEAR 1998 Bran YEAR 1997 Brett YEAR 1995 1996 1995 1996 DJ Le YEAR 2008	y Kei era 4.61 don L 6 69 : Laxto 6-65 19-17 14-14 13-13 14-12 60-56 eMahi	SLEF W-L 9-5 AF SO AB 289 DON RH W-L 12-1 4-5 4-4 8-2 28-12 28-12	LHP 6 27 011 INF 8 82 P ERA 1.98 4.36 4.37 3.54 2 3.54 4 1 7 8 2	GS 12 H 110 SV 0 0 0 0 0 0 0 0	CG 2 AVG. .381 CG 5 1 0 0 6	SHO 1 2B 16 1 1 0 0 0 1 1	SV 2 3B 2 1P 109 66 68 56 299	IP 99.2 HR 40 H 67 63 65 50 245	H 97 RBI 118 R 32 46 44 29 151	R 65 BB 21 ER 24 32 33 22 111	ER 51 \$0 57 BB 47 38 42 28 155	BB 33 SB 9 % % % % 50 % % % 55 55 55 272	135	SB 10	ATT 11
2000 Rand YEAR 1998 Bran YEAR 1997 Brett YEAR 1993 1994 1995 1996 TOTALS DJLC YEAR 2008 2009	y Kei era 4.61 don L 6 69 : Laxto 6-65 19-17 14-14 13-13 14-12 60-56 eMahi AVG .337 .350	Sler W-L 9-5 arso AB 289 DDN RH W-L 12-1 4-5 4-4 8-2 28-12 28-12 CP 68 72	LHP 6 27 011 INF 82 P ERA 4.36 4.37 3.54 4.37 3.54 4.37 3.54 4.37 3.54 4.37 7.2	65 12 H 110 0 0 0 0 0 0 0 0 0 0 0 0 0 0 0 0 0	CG 2 AVG. .381 CG 5 1 0 0 6 R 8 56 57	SHO 1 2B 16 1 3 5HO 1 0 0 0 1 1 87 96	SV 2 3B 2 1P 109 66 68 56 299 2B 11 13	P 99.2 HR 40 H 67 63 65 50 245 38 1	H 97 RBI 118 R 32 46 44 29 151 151	R 65 BB 21 ER 24 32 33 22 111 RBI 44 43	ER 51 50 57 88 47 28 42 28 155 88 88 20 31	BB 33 SB 9 9 8 54 65 55 55 272 HBP 3 5	135 50 31 41	10 12	11 16
2000 Rand YEAR 1998 Bran YEAR 1997 Brett YEAR 1993 1994 1995 1995 1996 TOTALS	y Kei era 4.61 don L 6 69 : Laxte 6-65 19-17 14-14 13-13 14-12 60-56 eMahi AVG .337	Sler w-L 9-5 arso AB 289 DNRH 12-1 4-5 4-4 8-2 28-12 28-12 CH 6P 68	LHP 6 27 P ERA 1.98 4.36 4.37 3.54 2 3.34	65 12 H 110 SV 0 0 0 0 0 0 0 0 0 0 0 0 0 0 0 0 0 0	CG 2 AVG. .381 CG 5 1 0 0 0 6 8 8 8 56	SHO 1 28 16 3 5 40 0 0 0 1 1 87	SV 2 3B 2 109 66 68 56 299 2B 11	IP 99.2 HR 40 H 67 63 65 50 245 3B 1	H 97 RBI 118 R 32 46 44 29 151 HR 6	R 65 BB 21 ER 24 32 33 22 111 RBI 44	ER 51 57 57 88 47 38 42 28 155 88 20	BB 33 SB 9 9 8 54 65 55 272 HBP 3	135 50 31	10	11
2000 Rand YEAR 1998 Bran YEAR 1997 Brett YEAR 1993 1994 1995 1996 TOTALS DJ LC YEAR 2008 2009 TOTAL Curti	y Kei era 4.61 don L 6 69 : Laxto 6-65 19-17 14-14 13-13 14-12 60-56 eMahi AVG .337 .350 .344 s Les	sler w-L 9-5 arso AB 289 DN RH w-L 12-1 28-12 28-12 28-12 28-12 28-12 28-12 28-12 28-12 28-12 28-12 28-12 28-14 0 5 5 4-4 8-2 28-1 28-1 5 5 5 5 8 7 5 5 8 7 5 7 5 8 7 5 7 5 8 7 5 7 5	LHP 6 27 PN INF 8 28 P ERA 4.36 4.37 3.54 4.36 4.37 3.54 2 3.34 IF 6 5 67 72 139	65 12 H 110 0 0 0 0 0 0 0 0 0 0 0 0 0 0 0 0 0	CG 2 AVG. .381 CG 5 1 0 0 6 R 8 56 57	SH0 1 2B 16 3 5H0 1 0 0 0 1 1 1 87 96 183	SV 2 3B 2 1P 109 66 68 56 299 2B 11 13 24	IP 99.2 HR 40	H 97 RBI 1118 R 82 46 44 29 151 HR 6 5 11	R 65 BB 21 ER 24 32 33 22 111 RBI 44 43	ER 51 50 57 88 47 28 42 28 155 88 88 20 31	BB 33 SB 9 9 8 54 65 55 55 272 HBP 3 5	135 50 31 41	10 12	11 16
2000 Rand YEAR 1998 Bran YEAR 1997 Brett YEAR 1993 1994 1995 TOTALS DJ Le YEAR 2008 TOTAL Curti YEAR	y Kei ERA 4.61 don L 6 69 : Laxto 6-65 i9-17 14-14 13-13 14-14 13-13 14-12 60-56 eMahi AVG .337 .344 s Les 6-65	sler w-L 9-5 arso AB 289 DDN RH w-L 12-1 4-5 4-4 28-12 28-12 28-12 149 Kani w-L	LHP 6 27 27 27 27 27 27 82 82 82 82 82 82 82 82 82 82 82 82 82	65 12 H 110 SV 0 0 0 0 0 0 0 0 0 0 0 0 0 0 0 0 0 0	CG 2 AVG. .381 CG 5 1 0 0 6 8 8 8 57 113	SHO 1 2B 16 1 0 0 0 0 1 1 H 87 87 83 83 SHO	SV 2 3B 2 1P 109 66 68 58 58 299 2B 11 13 24	IP 99.2 HR 40 67 63 65 50 245 245 38 1 4 5 5	H 97 RBI 118 R 32 46 44 44 29 7 5 151 HR 6 5 11	R 65 BB 21 ER 24 32 33 22 111 111 RBI 44 43 87 ER	ER 51 50 57 88 47 38 42 20 88 20 31 51 51 88	BB 33 58 9 54 65 55 55 272 HBP 3 5 8 8	135 50 31 41	10 12	11 16
2000 Rand YEAR 1998 Bran YEAR 1997 Brett YEAR 1993 1994 1995 1996 TOTALS DJ Le YEAR 2008 2009 TOTAL Curti YEAR 1988	y Kei era 4.61 don L 6 69 : Laxte G-65 19-17 14-14 13-13 14-12 60-56 eMahi AVG .337 .350 .344 s Les 6-65 2-0	sler w-L 9-5 arso AB 289 DN RH w-L 4-5 4-4 8-2 28-12 28-12 28-12 28-12 28-12 28-14 4-5 4-4 8-2 28-12 28-14 4-5 4-5 4-4 8-2 28-14 289 289 289 289 289 289 289 289	LHP 6 27 01 INF 8 27 01 INF 8 27 8 2 8 2 9 8 2 7 2 3.54 3.54 1.98 4.36 4.37 3.54 2.334 1.98 6.5 67 72 1.39 8 6 7 7 2 7 3.54 8 2 8 2 8 2 8 2 8 2 8 2 7 7 8 2 7 8 2 8 2	65 12 H 110 0 0 0 0 0 0 0 0 0 0 0 0 0 0 0 0 0	CG 2 AVG. .381 0 0 6 8 8 6 8 7 113	SHO 1 28 16 1 0 0 0 0 1 1 87 96 183 3 8HO 0	SV 2 3B 2 109 66 68 56 299 2B 11 13 24 11 13 24	 IP 99.2 HR 40 63 65 50 245 38 1 4 5 H 1 	H 97 RB1 1118 R 32 46 44 29 151 151 HR 6 5 11	R 65 BB 21 ER 24 32 33 22 111 11 RBI 44 43 87 ER 0	ER 51 57 88 47 38 42 28 42 28 155 88 88 51	BB 33 58 9 9 54 65 55 272 HBP 3 5 8 8 5 5 2 72 2 72	135 50 31 41	10 12	11 16
2000 Rand YEAR 1998 Bran YEAR 1997 Brett YEAR 1993 1994 1995 1996 TOTALS DJ LC YEAR 2008 2009 TOTAL Curti YEAR 1989	y Kei ERA 4.61 don L 6 69 : Laxto 6-65 i9-17 14-14 13-13 14-12 60-56 eMahi AVG .337 .344 s Les 6-65	sler w-L 9-5 arso AB 289 DDN RH w-L 12-1 4-5 4-4 28-12 28-12 28-12 149 Kani w-L	LHP 6 27 27 27 27 27 27 82 82 82 82 82 82 82 82 82 82 82 82 82	65 12 H 110 SV 0 0 0 0 0 0 0 0 0 0 0 0 0 0 0 0 0 0	CG 2 AVG. .381 CG 5 1 0 0 6 8 8 8 57 113	SHO 1 2B 16 1 0 0 0 0 1 1 H 87 87 83 83 SHO	SV 2 3B 2 1P 109 66 68 58 58 299 2B 11 13 24	IP 99.2 HR 40 67 63 65 50 245 245 38 1 4 5 5	H 97 RBI 118 R 32 46 44 44 29 7 5 151 HR 6 5 11	R 65 BB 21 ER 24 32 33 22 111 111 RBI 44 43 87 ER	ER 51 50 57 88 47 38 42 20 88 20 31 51 51 88	BB 33 58 9 54 65 55 272 HBP 3 5 8 8	135 50 31 41	10 12	11 16
2000 Rand YEAR 1998 Bran YEAR 1997 Brett YEAR 1993 1994 1995 1996 TOTALS DJ LC YEAR 1988 1989 TOTALS	y Kei era 4.61 don L 6 69 Laxt (6-65 19-17 14-14 13-13 14-12 60-56 Mahi AVG .337 .350 .344 S Les 6-65 2-0 29-15 31-15	Sler W-L 9-5 arso AB 287 DD RH W-L 12-1 4-5 4-5 4-5 4-6 8-2 28-12 28-12 CP 68 72 140 Kani W-L 12-5 15-2 15-2	LHP 6 27 PININF 8 82 P ERA 4.36 4.37 3.54 4.37 3.54 2.3.34 IF 6S 67 72 139 C RHP ERA 0.0.3.19	65 12 H 110 0 0 0 0 0 0 0 0 0 0 0 0 0 0 0 0 0	CG 2 381 0 0 6 8 8 5 5 7 113 2 CG 0 1	SH0 1 28 16 16 0 0 0 1 1 87 96 183 87 96 183 810 0 0	SV 2 3B 2 1P 109 66 68 56 299 2B 11 13 24 11 13 24 115.7	 IP 99.2 HR 40 40 67 65 50 245 38 1 4 5 H 1 102 	H 97 RBI 1118 R 22 46 44 29 151 HR 6 5 11 R 0 54	R 65 BB 21 ER 24 32 33 22 111 RBI 44 43 87 ER 0 41	ER 51 57 57 8B 47 38 42 28 155 8B 20 31 51 8B 81 51	BB 33 58 9 9 8 54 65 55 272 HBP 3 5 8 8 5 8 8 5 2 2 120	135 50 31 41	10 12	11 16
2000 Rand YEAR 1998 Bran YEAR 1997 Brett YEAR 1993 1994 1995 1996 TOTALS DJ Le YEAR 2008 2009 TOTAL Curti YEAR 1989 TOTALS Todd	Laxto Gon L G G S S Laxto G-GS 19-17 14-14 13-13 14-12 60-56 C C Mahi Avg .350 .344 S Les G-GS 2-0 29-15 31-15	sler y-1 y-5 arso AB 289 DN RH W-L 12-1 4-5 4-4 8-2 28-12 28-12 28-12 140 Kani W-L 15-2 En OF En OF	LHP 6 27 P 82 P ERA 1.98 4.36 4.37 3.54 2 3.54 2 3.54 2 3.34 F 65 67 72 139 C C RHP ERA 0.00 0.319 3.15	65 12 H 110 0 0 0 0 0 0 0 0 0 0 0 0 0 0 0 0 0	CG 2 AVG. .381 0 0 6 8 8 8 5 7 113 2 CG 0 1 1 1	SHO 1 2B 16 1 0 0 0 0 1 1 H 87 76 183 87 96 183 5HO 0 0 0 0	SV 2 3B 2 109 66 68 56 299 28 11 11 13 24 IP 1.3 115.7 117.0	 IP 99.2 HR 40 67 63 65 50 245 38 1 4 5 H 1 102 103 	H 97 RBI 118 8 22 46 44 44 29 151 151 HR 6 5 11 1 1 1 1 1 1 1 5 4 5 4	R 65 BB 21 ER 24 32 33 32 22 111 81 44 43 87 ER 0 41 41	ER 51 50 57 88 47 38 42 28 155 88 80 31 51 51 51 52	BB 33 58 9 54 65 55 272 HBP 3 5 8 8 5 5 8 8 2 2 2 2 120 122	50 31 41 72	10 12	11 16
2000 Rand YEAR 1998 Bran YEAR 1997 Brett YEAR 1993 1994 1995 TOTALS DJ Le YEAR 1988 1988 1988 1988 1988 1988 1988 TOTALS TOTALS TOTALS	y Kei era 4.61 don L 6 69 Laxt (6-65 19-17 14-14 13-13 14-12 60-56 Mahi AVG .337 .350 .344 S Les 6-65 2-0 29-15 31-15	Sler W-L 9-5 arso AB 287 DD RH W-L 12-1 4-5 4-5 4-5 4-6 8-2 28-12 28-12 CP 68 72 140 Kani W-L 12-5 15-2 15-2	LHP 6 27 PININF 8 82 P ERA 4.36 4.37 3.54 4.37 3.54 2.3.34 IF 6S 67 72 139 C RHP ERA 0.0.3.19	65 12 H 110 0 0 0 0 0 0 0 0 0 0 0 0 0 0 0 0 0	CG 2 381 0 0 6 8 8 5 5 7 113 2 CG 0 1	SH0 1 28 16 16 0 0 0 1 1 87 96 183 87 96 183 810 0 0	SV 2 3B 2 1P 109 66 68 56 299 2B 11 13 24 11 13 24 115.7	 IP 99.2 HR 40 40 67 65 50 245 38 1 4 5 H 1 102 	H 97 RBI 1118 R 22 46 44 29 151 HR 6 5 11 R 0 54	R 65 BB 21 ER 24 32 33 22 111 RBI 44 43 87 ER 0 41	ER 51 57 57 8B 47 38 42 28 155 8B 20 31 51 8B 81 51	BB 33 58 9 9 8 54 65 55 272 HBP 3 5 8 8 5 8 8 5 2 2 120	50 31 41 72	10 12	11 16
2000 Rand VEAR 1998 Bran VEAR 1997 Brett VEAR 1993 1994 1995 1996 TOTALS DJ Le VEAR 2009 TOTAL Curti VEAR 1988 1989 1988 1989 TOTALS Todd VEAR 2001	y Kei era 4.61 don L 6 69 Laxt (G-65 19-17 14-14 13-13 14-12 60-56 Call Allow ave .337 .350 .344 S Les 6-65 6-65 6-65	Sler W-L 9-5 arso AB 289 DN RH W-L 14-5 4-4 8-2 28-12 28-12 28-12 28-12 28-12 140 Kani W-L 1-5 5- 5- 6- 8- 28- 28- 28- 28- 28- 28- 28-	LHP 6 27 P R 82 P ERA 1.98 4.36 4.37 3.54 2.3.34 IF 6S 67 72 139 C RHP ERA 0.00 3.19 3.15 R 65	65 12 H 110 0 0 0 0 0 0 0 0 0 0 0 0 0 0 0 0 0	CG 2 AVG. .381 0 0 6 8 8 5 7 113 8 CG 0 1 1 1 8 4 VG.	SH0 1 28 16 1 0 0 0 0 1 1 87 96 183 880 0 0 0 0 0 0 28	SV 2 3B 2 1P 109 66 68 56 56 299 2B 11 13 24 11 13 24 115.7 117.0 3B	P 99.2 HR 40 63 65 50 245 245 38 1 4 5 7 8 8 7 8 7 8 7 8 7 8 7 8 7 8 7 8 7 8	H 97 RBI 118 R 32 46 44 29 151 151 HR 6 5 5 11 1 1 1 1 1 1 1 1 1 1 1 1 1 1 1	R 65 BB 21 ER 24 32 33 22 111 111 RBI 44 43 87 ER 0 41 41 41	ER 51 S0 57 88 42 28 42 28 155 88 80 31 51 51 51 52 50	BB 33 58 9 9 54 65 55 272 HBP 3 5 8 8 5 5 8 8 5 5 5 5 272 272 120 122 5 8 5 5 5 5 5 5 5 5 5 5 5 5 5 5 5 5 5	50 31 41 72	10 12	11 16
2000 Rand YEAR 1998 Bran YEAR 1997 Brett YEAR 1995 1995 1995 1995 1995 1995 1995 199	y Kei ERA 4.61 don L 6 69 : Laxto 6-65 19-17 14-14 13-13 14-12 60-56 eMahi AVG .337 .350 .344 s Les 6-65 2-0 29-15 31-15 Lindo 6-65	Sler W-L 9-5 arso AB 289 DN RH W-L 14-5 4-4 8-2 28-12 28-12 28-12 28-12 28-12 140 Kani W-L 1-5 5- 5- 6- 8- 28- 28- 28- 28- 28- 28- 28-	LHP 6 27 P R 82 P ERA 1.98 4.36 4.37 3.54 2.3.34 IF 6S 67 72 139 C RHP ERA 0.00 3.19 3.15 R 65	65 12 H 110 0 0 0 0 0 0 0 0 0 0 0 0 0 0 0 0 0	CG 2 AVG. .381 0 0 6 8 8 5 7 113 8 CG 0 1 1 1 8 4 VG.	SH0 1 28 16 1 0 0 0 0 1 1 87 96 183 880 0 0 0 0 0 0 28	SV 2 3B 2 1P 109 66 68 56 56 299 2B 11 13 24 11 13 24 115.7 117.0 3B	P 99.2 HR 40 63 65 50 245 245 38 1 4 5 7 8 8 7 8 7 8 7 8 7 8 7 8 7 8 7 8 7 8	H 97 RBI 118 R 32 46 44 29 151 151 HR 6 5 5 11 1 1 1 1 1 1 1 1 1 1 1 1 1 1 1	R 65 BB 21 ER 24 32 33 22 111 111 RBI 44 43 87 ER 0 41 41 41	ER 51 S0 57 88 42 28 42 28 155 88 80 31 51 51 51 52 50	BB 33 58 9 9 54 65 55 272 HBP 3 5 8 8 5 5 8 8 5 5 5 5 272 272 120 122 5 8 5 5 5 5 5 5 5 5 5 5 5 5 5 5 5 5 5	50 31 41 72	10 12	11 16
2000 Rand YEAR 1998 Bran YEAR 1997 Brett YEAR 1993 1994 1995 TOTALS DJ Le YEAR 2008 2009 TOTAL Curti YEAR 2008 TOTALS	y Kei ERA 4.61 don L 6 69 : Laxto G-65 19-17 14-14 13-13 14-12 60-56 eMahi AVG .337 .350 .344 s Les 6-65 2-0 29-15 31-15 Lindo G-65 6-65 6-65 2-0 29-15 31-15	Sler W-L 9-5 arso AB 289 DN RH W-L 12-1 4-5 4-6 8-2 28-12 28-12 C 140 Kani W-L 0-0 15-2 15-2 15-2 5-5 Kook 6P 63	LHP 6 27 P ERA 4.36 4.37 3.54 2 3.34 2 3.34 2 3.34 2 3.34 2 3.34 2 3.34 2 3.34 2 3.34 2 3.34 2 3.34 2 3.34 2 3.54 3.54 3.54 3.54 3.54 3.54 3.54 3.54	65 12 H 110 0 0 0 0 0 0 0 0 0 0 0 0 0 0 0 0 0	CG 2 AVG. .381 0 0 6 8 8 5 7 113 CG 0 1 1 1 8 4 1 8 8 4 1	SHO 1 28 16 1 0 0 0 0 1 1 87 96 183 8 8 0 0 0 0 0 0 0 0 0 0 0 0 28 14 14	SV 2 3B 2 1P 109 66 68 56 56 299 2B 11 13 24 11 13 24 115.7 117.0 3B 1 1 28 8	 IP 99.2 HR 40 63 65 50 245 38 3 	H 97 RBI 118 R 22 46 44 29 9 151 151 HR 6 5 5 11 1 8 0 5 5 4 5 5 8 8 11 76 8 76	R 65 BB 21 32 33 22 111 111 RBI 44 43 87 ER 0 41 41 41 8B 26 RBI 38	ER 51 S0 57 88 42 28 42 28 155 88 80 31 51 51 51 51 51 51 51 51 51 51 51 51 51	BB 33 58 9 9 54 65 55 272 HBP 3 5 8 8 5 8 8 5 5 5 5 7 272 120 122 120 122 5 8 8 9-11	135 SO 31 41 72 SO 41	10 12 22 SB 9	11 16 27 27 ATT 13
2000 Rand YEAR 1998 Bran YEAR 1997 Brett YEAR 1995 1995 1996 TOTALS DJ Le YEAR 2009 TOTAL Curti YEAR 1988 1989 TOTALS To	y Kei ERA 4.61 don L 6 69 : Laxto 6-65 Mahi 341 341 3413 3412 60-55 Mahi SLes 6-65 29-15 31-15 Lindo 6-65 Mahi Avg	sler y-L y-5 arso AB 289 DN RH W-L 12-1 4-5 4-4 8-2 28-12 28-12 28-12 28-12 140 Kani W-L 15-2 15-2 25-5 15-2 25-5 15-2	LHP 6 27 P R 82 P ERA 1.98 4.36 4.37 2 3.54 2 3.54 2 3.54 2 3.54 2 3.54 2 3.54 2 3.54 2 3.54 2 72 139 C RHP ERA 65 0 0 F 65	65 12 H 110 0 0 0 0 0 0 0 0 0 0 0 0 0 0 0 0 0	CG 2 AVG. .381 CG 5 1 0 0 6 8 8 8 5 7 113 1 1 1 1 1 8 VG. .312 R	SHO 1 2B 16 1 0 0 0 1 1 H 87 76 183 183 SHO 0 0 0 0 2B 14 H	SV 2 3B 2 109 66 68 56 299 28 21 11 13 24 11 13 24 11 5.7 117.0 3B 1 22 38	P 99.2 HR 40 H 67 63 55 245 245 38 1 4 5 5	H 97 RBI 118 R 32 46 44 44 44 29 151 151 HR 6 5 11 11 R 0 54 54 54 RBI 76 HR	R 65 BB 21 32 33 32 22 111 RBi 44 43 87 ER 0 41 41 41 BB 26 RBi	ER 51 SO 57 8B 47 38 42 28 155 8B 82 31 51 51 51 52 8D 49 8B	BB 33 58 9 9 55 55 272 HBP 3 5 8 8 8 5 5 8 8 5 2 2 2 2 2 2 2 120 122 5 8 8 5 8 8	50 31 41 72 50	10 12 22 SB	11 16 27



LSU Stats of MLB Players (Since 1987)

YEAR	y Man	W-L	ERA	SV	CG	SHO	IP	H	R	ER	BB	SO				
1985	1-0	0-0	0.00	0	0	0	2.0	0	0	0	5	2				
1986	41-0	10-3	2.37	9	0	0	72.7	41	23	19	46	91				
1987	32-0	5-2	2.83	9	0	0	60.3	39	23	19	43	72				
TOTALS	74-0	15-5	2.53	18	0	0	135.0	80	46	38	94	165				
Ben I	McDo	nald	RHP													
YEAR	G-GS	W-L	ERA	SV	CG	SHO	IP	H	R	ER	BB	SO				
1987	14-4	2-3	4.06	1	0	0	37.7	43	19	17	4	27				
1988	22-14	13-7	2.65	1	10	0	118.7	96	46	35	27	144				
1989 Totals	26-21 62-39	14-4 29-14	3.49 3.24	4 6	8 18	3 3	152.3 308.7	124 263	68 133	59 111	40 71	202 373				
				0	18	3	308.7	203	133		/1	3/3				
	en Mo															
YEAR	G	AB	R	H	AVG.	2B	3B	HR	RBI	BB	SO	SB				
1994 1995	64 64	229 252	58 70	65 93	.284 .369	7	0	4	33 50	51 49	45 31	9 18				
1996	28	75	24	30	.400	3	0	1	19	11	12	4				
TOTALS	156	556	152	188	.338	27	3	13	102	111	88	31				
	Mout	00 OF														
YEAR	AB	R	н	RBI	AVG.	2B	3B	HR	ТВ	SPCT.	BB	SO	SB			
1990	АВ 174	к 44	61	кы 41	.351	23	30 6	n r. 9	111	.638	33	30 39	30 5			
1991	249	78	88	62	.355	17	2	13	148	.030	52	44	20			
TOTALS	422	122	149	103	.353	40	8	22	259	.614	85	83	25			
					-	-			-							
	n Nol															
YEAR	ERA	W	L	APP	GS	CG	SHO	CBO	SV	IP	H	R	ER	BB	SO	
2012	3.61	7	4	19	16	0	0	4	0	89.2	88	39	36	7	89	
2013 2014	1.57 1.47	12 11	1	17 16	17 16	5 2	3 1	2	0	126.0 116.1	83 69	30 19	22 19	18 27	122 134	
TOTAL	2.09	30	6	52	49	7	4	12	0	332.0	240	88	77	52	345	
						,	-		•	002.0	240				040	
	O'Do															
YEAR	G-GS	W-L	ERA	SV	CG	SHO	IP	H	R	ER	BB	SO				
1988 1989	10-2 12-6	1-0 3-1	3.78	3	0	0	16.7 30.7	12 34	13 23	7	23	21 32				
1990	20-18	12-3	2.88	0	2	1	109.3	118	46	35	27	85				
TOTALS	42-26	16-4	3.39	4	2	1	156.7	164	82	59	77	138				
Chad	Ogea	RHP														
YEAR	G-GS	W-L	ERA	SV	CG	SHO	IP	H	R	ER	BB	SO				
1989	16-2	2-0	2.56	0	0	0	31.7	19	11	9	15	33				
1990	23-20	14-2	3.62	0	5	0	131.7	100	64	53	44	123				
1991	25-20	14-5	3.08	1	1	0	131.3	117	59	45	48	140				
TOTALS	64-42	30-7	3.27	1	6	0	294.7	236	134	107	107	296				
	ı Osik															
YEAR	AB	R	н	RBI	AVG.	2B	3B	HR	TB	SPCT.	BB	SO	SB			
1988	145	18	27	23	.186	7	1	2	42	.290	24	22	2			
1989 1990	262	58 60	78 91	37	.298	14	4	3	103	.393	39 45	27	4			
TOTALS	268 675	136	196	65 125	.340 .290	23	4	8 13	146 291	.545 .431	40 108	35 84	15 21			
IUTALS	0/5	150	170	125	.270		v	15	2/1	.451	100	04	21			
Clav	Parke	ar DUD	,													
YEAR	A	GS	CG	w	L	ERA	IP	H	R	ER	BB	SO	HB	WP	BK SHO	SV
1982	18	9	4	4	4	4.96	65.3	61	50	36	50	42	1	4	- 1	
1983	13	8	1	0	5	8.20	45	58	48	41	35	40	3	1	- 0	-
1984	21	13	4	7	5	4.04	91.3	95	56	41	30	67	2	6	- 0	-
									54		0.1	98	5	9	1 1	
	21	15	4	8	2	4.13	94.3	99	J4	43	34	/0	0	'		1
1985 Totals	21 73	15 45	4 13	8 19	16	4.13 4.90	94.3 296	99 313	208	43 161	34 149	247	11	20	1 2	1
1985			-	•	-								-	'	12	1
1985 Totals	73	45	13	•	-								-	'	1 2	1
1985 TOTALS	73 Rebou	45 Ilet I	13 NF	19	16	4.90	296	313	208	161	149	247	11	'	1 2	1
1985 Totals Jeff Year	73 Rebou	45 Ilet II R	13 NF H	19 RBI	16 AVG.	4.90 2B	296 3B	313 HR	208 TB	161 SPCT.	149 BB	247 S0	11 SB	'	1 2	1
1985 TOTALS Jeff I YEAR 1985	73 Rebou AB 211	45 Ilet II R 58	13 NF H 65	19 RBI 33	16 AVG. .308	4.90 2B 11	296 3B 2	313 HR 5	208 TB 95	161 SPCT. .450	149 BB 46	247 S0 33	11 SB 34	'	1 2	1
1985 TOTALS Jeff YEAR 1985 1986	73 Rebou	45 Ilet II R	13 NF H	19 RBI	16 AVG.	4.90 2B	296 3B	313 HR	208 TB	161 SPCT.	149 BB	247 S0	11 SB	'	1 2	1
1985 TOTALS Jeff YEAR 1985 1986	73 Rebou AB 211 254	45 Jlet II R 58 63	13 NF H 65 74	19 RBI 33 38	AVG. .308 .291	4.90 2B 11 19	38 2 4	313 HR 5 2	208 TB 95 107	161 SPCT. .450 .421	BB 46 47	247 SO 33 29	SB 34 24	'	1 2	1
1985 TOTALS Jeff YEAR 1985 1986 TOTALS	73 Rebou AB 211 254 465	45 Jlet II R 58 63 121	13 NF H 65 74 139	RBI 33 38 71	AVG. .308 .291	4.90 2B 11 19	38 2 4	313 HR 5 2	208 TB 95 107	161 SPCT. .450 .421	BB 46 47	247 SO 33 29	SB 34 24	'	1 2	1
1985 TOTALS Jeff I YEAR 1985 1986 TOTALS Anth	73 Rebou AB 211 254 465 ony R	45 Jlet II R 58 63 121	13 NF H 65 74 139	19 RBI 33 38 71 HP	16 AVG. .308 .291 .299	4.90 2B 11 19 30	296 3B 2 4 6	313 HR 5 2 7	208 TB 95 107 202	161 SPCT. .450 .421 .434	BB 46 47 93	247 247 33 29 62	11 SB 34 24 58	20		1
1985 TOTALS Jeff YEAR 1985 1986 TOTALS Anth YEAR	73 Rebou AB 211 254 465 ony R ERA	45 Jlet II R 58 63 121 21	13 NF H 65 74 139 Ido R L	19 RBI 33 38 71 HP APP	16 AVG. .308 .291 .299 GS	4.90 2B 11 19 30 CG	296 3B 2 4 6 SHO	313 HR 5 2 7 CB0	208 TB 95 107 202 SV	161 SPCT. .450 .421 .434	149 BB 46 47 93 H	247 S0 33 29 62 R	11 SB 34 24 58 ER	20 20 BB	50	1
1985 TOTALS Jeff I YEAR 1985 1986 TOTALS Anth YEAR 2008	73 Rebou AB 211 254 465 Ony R ERA 0.00	45 Jlet II R 58 63 121 anau W 1	13 NF H 65 74 139 Ido R L 0	19 RBI 33 38 71 HP APP 8	AVG. .308 .291 .299 GS 1	4.90 2B 11 19 30 CG 0	3B 2 4 6 SHO 0	313 HR 5 2 7 CB0 1	208 TB 95 107 202 SV 0	161 SPCT. .450 .421 .434 IP 12.0	149 BB 46 47 93 H 5	247 S0 33 29 62 R 3	11 SB 34 24 58 ER 0	20 20 BB 6	SO 13	1
1985 TOTALS Jeff I YEAR 1985 1986 TOTALS Anth YEAR 2008 2009	73 Rebou AB 211 254 465 ONY R ERA 0.00 3.04	45 Jlet II R 58 63 121 Canau W 1 12	13 H 65 74 139 ICOR L 0 3	19 RBI 33 38 71 HP APP 8 19	AVG. .308 .291 .299 GS 1 19	 4.90 2B 11 19 30 CG 0 0 	3B 2 4 6 SHO 0	313 HR 5 2 7 7 CB0 1 0	208 TB 95 107 202 SV 0 0	161 SPCT. .450 .421 .434 IP 12.0 124.1	149 BB 46 47 93 H 5 93	247 50 33 29 62 R 3 49	11 SB 34 24 58 ER 0 42	20 20 BB 6 50	SO 13 159	1
1985 Jeff I YEAR 1985 TOTALS Anth YEAR 2008 2009 2010	73 Rebou AB 211 254 465 Ony R ERA 0.00	45 Jlet II R 58 63 121 anau W 1	13 NF H 65 74 139 Ido R L 0	19 RBI 33 38 71 HP APP 8	AVG. .308 .291 .299 GS 1	4.90 2B 11 19 30 CG 0	3B 2 4 6 SHO 0	313 HR 5 2 7 CB0 1	208 TB 95 107 202 SV 0	161 SPCT. .450 .421 .434 IP 12.0	149 BB 46 47 93 H 5	247 S0 33 29 62 R 3	11 SB 34 24 58 ER 0	20 20 BB 6	SO 13	1
1985 TOTALS Jeff I YEAR 1985 TOTALS Anth YEAR 2008 2010 TOTAL	73 Rebou AB 211 254 465 ONY R ERA 0.00 3.04 7.32 4.02	45 Jlet II R 58 63 121 Vanau W 1 12 5 18	13 NF H 65 74 139 Ido R L 0 3 3 6	19 RBI 33 38 71 HP APP 8 19 15	AVG. .308 .291 .299 GS 1 19 11	 4.90 2B 11 19 30 CG 0 0 0 	3 B 2 4 6 SHO 0 0	313 HR 5 2 7 7 CBO 1 0	208 TB 95 107 202 SV 0 0 0	161 SPCT. .450 .421 .434 IP 12.0 124.1 51.2	149 BB 46 47 93 H 5 93 60	247 50 33 29 62 R 3 49 45	SB 34 24 58 ER 0 42 42	20 BB 6 50 27	SO 13 159 54	1
1985 TOTALS Jeff I YEAR 1985 TOTALS Anth YEAR 2008 2010 TOTAL	73 Rebou AB 211 254 465 Ony R ERA 0.00 3.04 7.32	45 Jlet II R 58 63 121 Vanau W 1 12 5 18	13 NF H 65 74 139 Ido R L 0 3 3 6	19 RBI 33 38 71 HP APP 8 19 15	AVG. .308 .291 .299 GS 1 19 11	 4.90 2B 11 19 30 CG 0 0 0 	3 B 2 4 6 SHO 0 0	313 HR 5 2 7 7 CBO 1 0	208 TB 95 107 202 SV 0 0 0	161 SPCT. .450 .421 .434 IP 12.0 124.1 51.2	149 BB 46 47 93 H 5 93 60	247 50 33 29 62 R 3 49 45	SB 34 24 58 ER 0 42 42	20 BB 6 50 27	SO 13 159 54	1
1985 TOTALS YEAR 1985 1986 TOTALS Anth YEAR 2008 2009 2010 TOTAL Arma	73 Rebou AB 211 254 465 ONY R ERA 0.00 3.04 7.32 4.02	45 Jlet II R 58 63 121 Vanau W 1 12 5 18	13 NF H 65 74 139 Ido R L 0 3 3 6	19 RBI 33 38 71 HP APP 8 19 15	AVG. .308 .291 .299 GS 1 19 11	 4.90 2B 11 19 30 CG 0 0 0 	3 B 2 4 6 SHO 0 0	313 HR 5 2 7 7 CBO 1 0	208 TB 95 107 202 SV 0 0 0	161 SPCT. .450 .421 .434 IP 12.0 124.1 51.2	149 BB 46 47 93 H 5 93 60	247 50 33 29 62 R 3 49 45	SB 34 24 58 ER 0 42 42	20 BB 6 50 27	SO 13 159 54	1
1985 TOTALS Jeff I YEAR 1986 TOTALS Anth YEAR 2008 2009 2010 TOTAL Arma YEAR 1991	73 Rebou AB 211 254 465 Cony R ERA 0.00 3.04 7.32 4.02 Cony	45 Jlet II R 58 63 121 2 anau W 1 12 5 18 Rios AB 136	13 NF H 65 74 139 139 L 0 3 3 6 OF R 40	19 RBI 33 38 71 HP APP 8 19 15 42	AVG. .308 .291 .299 GS 1 19 11 31 AVG.	 4.90 2B 11 19 30 CG 0 0 0 0 0 2B 11 	296 3B 2 4 6 SHO 0 0 0 0 0	313 HR 5 2 7 CBO 1 0 0 1 HR 4	208 TB 95 107 202 SV 0 0 0 0 0 0 8 8 8 1 20	161 SPCT. 450 421 -434 IP 12.0 124.1 51.2 188.0 BB 33	149 BB 46 47 93 H 5 93 60 158	247 S0 33 29 62 R 3 49 45 97 SB 4	SB 34 24 58 ER 0 42 42	20 BB 6 50 27	SO 13 159 54	1
1985 TOTALS Jeff I 1986 TOTALS Antho YEAR 2009 2010 TOTAL Arma YEAR 1991	73 Rebou AB 211 254 465 Cony R ERA 0.00 3.04 7.32 4.02 Cony Cony 6 59 58	45 Jlet II R 58 63 121 Canau W 1 12 5 18 Rios AB 136 197	13 NF H 65 74 139 Ido R L 0 3 3 6 OF R 40 49	19 RBI 33 38 71 HP APP 8 19 15 42 H 41 41 47	AVG. .308 .291 .299 GS 1 19 11 31 AVG. .301 .239	2B 11 19 30 CG 0 0 0 0 0 0 0 0 0 0 0 0	296 38 2 4 6 5 8 0 0 0 0 0 0 0 0 0 0 0 0 0 0 0 0 0 0	313 HR 5 2 7 7 CBO 1 0 0 1 1 HR 4 7	208 TB 95 107 202 SV 0 0 0 0 0 0 0 8 BI 20 40	I61 SPCT. .450 .421 .434 IP 12.0 124.1 51.2 188.0 BB 33 46	H 5 93 60 158 S0 21 41 </td <td>247 50 33 29 62 R 3 49 45 97 5B 4 12</td> <td>SB 34 24 58 ER 0 42 42</td> <td>20 BB 6 50 27</td> <td>SO 13 159 54</td> <td>1</td>	247 50 33 29 62 R 3 49 45 97 5B 4 12	SB 34 24 58 ER 0 42 42	20 BB 6 50 27	SO 13 159 54	1
1985 TOTALS Jeff I YEAR 1985 1986 TOTALS Antho YEAR 2008 2009 2010 TOTAL	73 Rebou AB 211 254 465 Cony R ERA 0.00 3.04 7.32 4.02 Cony	45 Jlet II R 58 63 121 2 anau W 1 12 5 18 Rios AB 136	13 NF H 65 74 139 139 L 0 3 3 6 OF R 40	19 RBI 33 38 71 HP 8 19 15 42 H 41	AVG. .308 .291 .299 GS 1 19 11 31 AVG.	 4.90 2B 11 19 30 CG 0 0 0 0 0 2B 11 	296 3B 2 4 6 SHO 0 0 0 0 3B 0	313 HR 5 2 7 CBO 1 0 0 1 HR 4	208 TB 95 107 202 SV 0 0 0 0 0 0 8 8 8 1 20	161 SPCT. 450 421 -434 IP 12.0 124.1 51.2 188.0 BB 33	H 5 93 60 158 SO 21	247 S0 33 29 62 R 3 49 45 97 SB 4	SB 34 24 58 ER 0 42 42	20 BB 6 50 27	SO 13 159 54	1



Keith Osik



Russ Springer



Brian Tallet

H R

11 22

24

57 31

27

, 10 12

SO 57 BB

ER

, 10 12

29

3.31 3.71

 Billy
 Sadler
 RHP

 YEAR
 G-GS
 W-L

 2003
 28-1
 1-2

 Nick
 Rumbelow
 RHP

 YEAR
 ERA
 W
 L

 2011
 4.85
 2
 0

 2012
 3.65
 0
 0

2013

TOTAL

APP 10 29 GS

31

70

SV 4 **ERA** 3.89

CG O

CG

SHO O IP **H** 36

SHO

44.0

CBO

SV

R 27

IP

13.0 24.2

32.2

70.1


ER 19



Ryan Theriot



Eddie Yarnall




Shane Youman

nvdfl	Schi	mpf	INF													
YEAR	AVG	GP	GS	AB	R	H 21	3 3B	HR	RBI	BB	SO	SB	ATT			
2007	.262	42	31	107	16	28 2	2	4	11	16	34	3	5			
008	.320	67	65	250	57	80 18		12	54	32	51	16	20			
009 'OTAL	.336 .317	73 182	72	262 619	73 146	88 19 196 39		22 38	70 135	44 92	50 135	18 37	25 50			
				017	140	170 33	10	30	133	12	133	37	30			
	Shee															
	AB	R	H	RBI	AVG.	2B 3I		TB	SPCT.	BB	SO	SB				
1991 1992	238 265	48 54	65 85	42	.273	11 4 17 1	3	93 125	.391 .472	39 29	45 50	9				
TOTALS	503	102	150	45 85	.321	28 5	10	218	.472	68	95	16				
Mike	Sirot	ka L	HP													
YEAR	G-65		W-L	ERA	SV	CG	SHO	IP	н	R		ER	BB	SO		
1990	21-1		1-2	3.12	1	0	0	49.0	51	22		17	24	53		
1991 1992	31-1 22-1		11-0 6-3	2.80 4.48	1	2 0	1	99.7 78.3	86 77	41 50		31 39	43 26	96 72		
1993	13-1		12-6	1.99	0	10	2	145.0	121	42		32	35	105		
TOTALS	97-4		30-11	2.88	4	12	3	372.0	335	15	5	119	128	326		
Grog	Smit	h i un														
YEAR	ERA	W	L	APP	GS	CG	SHO	SV	IP		H	R	ER	BB	SO	
2003	4.01	0	2	17	0	0	0	1	33.2		3 9	26	15	7	30	
2004	2.35	2	0	22	0	0	0	1	30.2		26	8	8	13	35	
2005	2.60	10	3	17	16	3	2	0	104.0		99	40	30	25	82	
TOTAL	2.83	12	5	56	16	3	2	2	168.1		164	74	53	45	147	
Russ	Sprii	naer	RHP													
YEAR	G-65		W-L	ERA	SV	CG	SHO	IP	н	R		ER	BB	SO		
1987	14- 6		3-0	4.43	0	0	0	42.7	33	28		21	28	68		
1988	21-1		7-7	2.95	4	4	0	119	98	48		39	73	156		
1989	21-1		9-3	3.49	2	1	0	90.3	75	43		35	40	89		
TOTALS	56-3		19-10	3.39	6	5	0	252	206	11	7	95	141	313		
Nick	Stavi	noh	a OF													
YEAR	AVG	GP	GS	AB	R	н	2B	3B	HR		RBI	BB	SO	SB	ATT	
2004	.323	59	58	232	46	75	17	1	8		42	16	33	3	5	
2005 Total	.370 .348	62 121	60 118	257 489	50 96	95 170	23 40	1	18 26		65 107	17 33	20 53	5	6 11	
	_				70	1/0	40	2	20		107	33	53	ð		
	ew Si															
YEAR	AVG	GP	GS	AB	R	H	2B	3B	HR		RBI	BB	SO	SB	ATT	
2013 2014	.193 .335	54 61	33 59	119 203	22	23	0	0 5	1		14 32	11	25 29	5	7	
2014	.333	62	62	203	53	86	13	5	1		24	14	29	26	33	
TOTAL	.311	177	154	569	116	177	20	10	2		70	41	83	40	54	
Brian										_						
YEAR 1999	G-GS 19-1:		W-L	ERA 5.01	SV O	CG 0	SHO O	IP 59.1	H 59	R 41		ER 33	BB 30	SO 60		
2000	25-2		3-4 15-3	3.52	1	3	3	143.1	132	74		56	57	134		
TOTALS	44-3		18-7	3.95	1	3	3	202.2	191	11		89			,	
-						3	3					0/	87	194		
Duan	Thor	int c	c			3	3				•	07	87	174		
	Ther			AD											ATT	
YEAR	AVG		GP-GS	AB 242	R	H	2B	3B	HR	RB	I	BB	SO	SB-	ATT 20	
YEAR 1999				AB 242 275							I				20	
YEAR 1999 2000 2001	AVG .322 .305 .353		GP-GS 65-65 69-69 67-67	242 275 266	R 55 68 67	H 78 84 94	2B 11 14 18	3B 3 3 3	HR 2 2 1	RB 41 41 48	1	BB 52 57 48	SO 33 30 35	SB- 13- 7-1 17-1	20 D 20	
YEAR 1999 2000	AVG .322 .305		GP-GS 65-65 69-69	242 275	R 55 68	H 78 84	2B 11 14	3B 3 3	HR 2 2	RB 41 41	1	BB 52 57	SO 33 30	SB- 13-1 7-1	20 D 20	
YEAR 1999 2000 2001 TOTAL	AVG .322 .305 .353 .327		GP-GS 65-65 69-69 67-67 201-201	242 275 266	R 55 68 67	H 78 84 94	2B 11 14 18	3B 3 3 3	HR 2 2 1	RB 41 41 48	1	BB 52 57 48	SO 33 30 35	SB- 13- 7-1 17-1	20 D 20	
YEAR 1999 2000 2001 TOTAL Ryan	AVG .322 .305 .353 .327 Verd		GP-GS 65-65 69-69 67-67 201-201 LHP	242 275 266 783	R 55 68 67 190	H 78 84 94	2B 11 14 18 43	3B 3 3 3	HR 2 2 1	RB 41 41 48 13	0	BB 52 57 48	SO 33 30 35	SB- 13-1 7-11 17-1 37-	20 D 20	
YEAR 1999 2000 2001 TOTAL Ryan YEAR	AVG .322 .305 .353 .327	ugo	GP-GS 65-65 69-69 67-67 201-201	242 275 266	R 55 68 67	H 78 84 94 256	2B 11 14 18 43	3B 3 3 3 9	HR 2 2 1 5	RB 41 41 48	1	BB 52 57 48 157	SO 33 30 35 98	SB- 13- 7-1 17-1	20 D 20	
YEAR 1999 2000 2001 TOTAL Ryan YEAR 2008	AVG .322 .305 .353 .327 Verd ERA 4.12	ugo w 9	GP-GS 65-65 69-69 67-67 201-201 LHP L	242 275 266 783 APP	R 55 68 67 190 GS	H 78 84 94 256 CG SI	2B 11 14 18 43 10 CB0	3B 3 3 9 5V	HR 2 1 5	RB 41 41 48 13 H	il O R	BB 52 57 48 157 ER	SO 33 30 35 98 BB	SB- 13-1 7-1 17- 37- S0	20 D 20	
YEAR 1999 2000 2001 TOTAL Ryan YEAR 2008 Jack	AVG .322 .305 .353 .327 Verd ERA 4.12 Voigt	ugo w 9 OF	GP-GS 65-65 69-69 67-67 201-201 LHP L 4	242 275 266 783 APP 20	R 55 68 67 190 GS 18	H 78 84 94 256 CG SI 1 0	2B 11 14 18 43 10 CB0 1	3B 3 3 9 SV 0	HR 2 1 5 1P 96.0	RB 41 48 13 H 95	0 R 51	BB 52 57 48 157 ER 44	SO 33 30 35 98 BB 37	SB- 13- 7-11 17- 37- \$0 85	20 D 20	SP
YEAR 1999 2000 2001 TOTAL Ryan YEAR 2008 Jack YEAR	AVG .322 .305 .353 .327 Verd ERA 4.12	ugo w 9 t OF	GP-GS 65-65 69-69 67-67 201-201 LHP L	242 275 266 783 APP	R 55 68 67 190 GS	H 78 84 94 256 CG SI	2B 11 14 18 43 10 CB0	3B 3 3 9 5V	HR 2 1 5	RB 41 41 48 13 H	0 R 51	BB 52 57 48 157 ER	SO 33 30 35 98 BB	SB- 13-1 7-1 17- 37- S0	20 D 20	SB
YEAR 1999 2000 2001 TOTAL Ryan YEAR 2008 Jack YEAR 1985	AVG .322 .305 .353 .327 Verd ERA 4.12 Voigt AB	ugo w 9 t OF	GP-GS 65-65 69-69 67-67 201-201 LHP L 4 R	242 275 266 783 APP 20	R 55 68 67 190 GS 18 RBI	H 78 84 94 256 CG SI 1 0 AVG.	2B 11 14 18 43 10 CB0 1 2B	3B 3 3 9 SV 0 3B	HR 2 2 1 5 96.0 HR	RB 41 41 48 13 H 95	0 R 51	BB 52 57 48 157 ER 44 SPCT.	SO 33 30 35 98 BB 37 BB	SB- 13-: 7-11 17- 37- 85 85	20 D 20	
YEAR 1999 2000 2001 TOTAL Ryan YEAR 2008 Jack YEAR 1985 1986 1987	AVG .322 .305 .353 .327 Verd ERA 4.12 Voigt AB 8 128 248	ugo w 9 t OF	GP-GS 65-65 69-69 67-67 201-201 LHP L 4 R 2 28 63	242 275 266 783 APP 20 H 2 37 73	R 55 68 67 190 65 18 8 8 8 3 32 61	H 78 84 94 256 CC SI 1 0 AVG. .250 .289 .294	28 11 14 18 43 10 CBO 1 1 28 0 8 12	3B 3 3 9 5V 0 3B 0 0 3	HR 2 2 1 5 5 96.0 HR 0 9	RB 41 48 13 13 H 95 TB 2 72 72 13	80 R 51 9	BB 52 57 48 157 ER 44 44 SPCT. .250 .563 .560	SO 33 30 35 98 BB 37 BB 1 28 42	SB - 13- 7-11 17-: 37- SO 85 SO 3 28 62	20 D 20	0 6 12
YEAR 1999 2000 2001 TOTAL Ryan YEAR 2008 Jack YEAR 1985 1986 1987	AVG .322 .305 .353 .327 Verd ERA 4.12 Voigt AB 8 128	ugo w 9 t OF	GP-GS 65-65 69-69 67-67 201-201 LHP L 4 R 2 28	242 275 266 783 APP 20 H 2 37	R 55 68 67 190 65 18 8 8 8 8 18 3 32	H 78 84 94 256 CG SI 1 0 AVG. .250 .289	28 11 14 18 43 10 CB0 1 1 28 0 8	3B 3 3 9 5V 0 3B 0 0	HR 2 2 1 5 5 96.0 HR 0 9	RB 41 48 13 H 95 TB 2 72	80 R 51 9	BB 52 57 48 157 ER 44 5PCT. .250 .563	SO 33 30 35 98 BB 37 BB 1 28	SB - 13- 7-11 17- 37- SO 85 SO 3 28	20 D 20	0 6
YEAR 1999 2000 2001 TOTAL Ryan YEAR 2008 Jack YEAR 1985 1986 1987 TOTALS	AVG .322 .305 .353 .327 Verd ERA 4.12 Voigt AB 8 128 248	ugo w 9 OF	GP-GS 65-65 69-69 67-67 201-201 LHP L 4 8 2 28 63 93	242 275 266 783 APP 20 H 2 37 73	R 55 68 67 190 65 18 8 8 8 3 32 61	H 78 84 94 256 CC SI 1 0 AVG. .250 .289 .294	28 11 14 18 43 10 CBO 1 28 0 8 12	3B 3 3 9 5V 0 3B 0 0 3	HR 2 2 1 5 5 96.0 HR 0 9	RB 41 48 13 13 H 95 TB 2 72 72 13	80 R 51 9	BB 52 57 48 157 ER 44 44 SPCT. .250 .563 .560	SO 33 30 35 98 BB 37 BB 1 28 42	SB - 13- 7-11 17-: 37- SO 85 SO 3 28 62	20 D 20	0 6 12
YEAR 1999 2000 2001 TOTAL Ryan YEAR 2008 Jack YEAR 1985 1986 1987 TOTALS TOTALS TODALS	AVG .322 .305 .353 .327 Verd ERA 4.12 Voigt AB 8 128 248 384 Wall AB	ugo w 9 t OF (er 2	GP-GS 65-65 67-67 201-201 LHP L 4 R 2 28 63 93 28 R R	242 275 266 783 APP 20 H 2 37 73	R 55 68 67 190 65 18 8 8 8 3 32 61	H 78 84 94 256 CC SI 1 0 AVG. .250 .289 .294	28 11 14 18 43 10 CBO 1 28 0 8 12	3B 3 3 9 9 5 7 0 3 3 3 3 3 3 3	HR 2 2 1 5 5 96.0 HR 0 9	RB 41 48 13 13 H 95 TB 2 72 72 13	N 0 51 9 3	BB 52 57 48 157 ER 44 44 SPCT. .250 .563 .560	50 33 30 35 98 BB 37 BB 1 28 42 71 BB	SB - 13- 7-11 17-: 37- SO 85 SO 3 28 62	20 D 20	0 6 12 18 SB
YEAR 1999 2000 2001 TOTAL Ryan YEAR 2008 Jack YEAR 1985 1986 1987 TOTALS TOTALS TOTALS	AVG .322 .305 .353 .327 Verd ERA 4.12 Voigt AB 8 128 248 8 128 248 384 Walk AB 250	ugo w 9 t OF	GP-GS 65-65 69-69 67-67 201-201 LHP L 4 R 2 28 63 93 28 R 72	242 275 266 783 APP 20 H 2 37 73 112 H 100	R 55 68 67 190 GS 18 RBI 3 32 61 96 RBI 76	H 78 84 94 256 256 1 0 AVG. 250 .289 .294 .292 .294 .292 .400	28 11 14 43 43 60 CB0 1 28 0 8 12 20 28 21	3B 3 3 9 9 5V 0 3B 0 0 3 3 3 3 8 3B 3	HR 2 2 5 96.0 HR 0 9 16 25 HR 12	RB 41 41 48 13 13 95 TB 2 72 13 21 21 TB 16	8 0 8 5 7 3 3	BB 52 57 48 157 ER 44 5PCT. .250 .563 .560 .555 SPCT. .652	SO 33 30 35 98 BB 37 BB 1 28 42 71 BB 38	SB- 13- 7-11 17- 37- SO 85 SO 3 28 50 3 28 62 22 93 SO 28	20 D 20	0 6 12 18 SB 18
YEAR 1999 2000 2001 TOTAL Ryan YEAR 2008 Jack YEAR 1985 1986 1987 TOTALS TOTALS TOTALS TOTALS 1992	AVG .322 .353 .353 Verd ERA 4.12 Voigt AB 8 128 248 384 Walk AB 250 276	ugo w 9 t OF	GP-GS 65-65 69-69 201-201 LHP L 4 R 2 28 63 93 28 R 72 85	242 275 266 783 APP 20 H 2 37 73 112 H 100 109	R 55 68 67 190 65 18 8 8 8 3 32 61 96 8 8 1 9 6 1 96 8 8 102	H 78 84 256 256 1 0 AVG. .289 .294 .294 .294 .292 .294 .292 .294 .295	28 11 14 13 43 10 CBO 1 28 0 8 12 20 28 21 17	3B 3 3 9 9 5V 0 3B 0 0 3 3 3 3 3 3 3 3 3 3 1	HR 2 2 5 5 96.0 9 9 16 25 HR 12 22	RB 41 41 48 13 H 95 TB 2 72 13 21 TB 16 21	11 10 8 51 3 3 4	BB 52 57 48 157 ER 44 5PCT. .250 .563 .560 .555 SPCT. .652 .775	SO 33 30 35 98 BB 37 BB 1 28 42 71 BB 88 38 49	\$8- 13- 7-11 17- 37- \$0 85 \$0 3 28 62 93 \$0 28 62 93 \$0 28 35	20 D 20	0 6 12 18 58 18 18
YEAR 1999 2000 2001 TOTAL Ryan YEAR 2008 Jack YEAR 1986 1987 TOTALS TOTALS TOTALS TOTALS 1992 1993 1994	AVG .322 .305 .353 .327 Verd ERA 4.12 Voigt AB 8 8 8 8 8 8 8 8 8 8 248 384 Wall AB 250 276 257	y 9 CoF	GP-GS 65-65 69-69 201-201 LHP L 4 R 2 28 63 93 28 R R 72 28 53 77	242 275 266 783 APP 20 H 2 37 73 112 H 100 109 101	R 55 68 67 190 65 18 RBI 32 61 96 RBI 76 102 68	H 78 84 94 256 51 CE SI 1 0 AVE. .250 .289 .292 .294 .292 AVG. .395 .393 .393	28 11 14 18 43 10 CB0 1 28 0 8 12 20 28 21 17 23	3B 3 3 9 9 5 7 0 3 8 0 0 0 3 3 3 3 3 3 1 1 1	HR 2 2 1 5 F 96.0 HR 0 9 16 25 HR 12 25 HR 12 22 22 22 21	RB 41 41 48 13 H 95 TB 2 72 13 21 TB 16 21 18	10 R 51 9 3 4 0	BB 52 57 48 157 ER 44 57 563 .560 .563 .560 .555 SPCT. .652 .775 .700	SO 33 30 35 98 BB 37 BB 1 28 42 71 BB 88 38 49 52	\$8- 13- 7-11 17- 37- \$0 85 \$0 3 28 62 93 \$0 28 35 28	20 D 20	0 6 12 18 58 18 18 14 19
YEAR 1999 2000 2001 TOTAL Ryan YEAR 1985 1986 1987 TOTALS TOTALS TOTALS 1992 1993 1994 TOTALS	AVG .322 .305 .353 .327 Verd ERA 4.12 Voigt AB 8 128 248 8 128 248 384 Walk AB 250 276 257 783	ugo w ? t OF	GP-GS 65-65 69-69 201-201 LHP L 4 R 22 28 63 93 28 R R 72 28 53 77 234	242 275 266 783 APP 20 H 2 37 73 112 H 100 109	R 55 68 67 190 65 18 8 8 8 3 32 61 96 8 8 1 9 6 1 96 8 8 102	H 78 84 256 256 1 0 AVG. .289 .294 .294 .294 .292 .294 .292 .294 .295	28 11 14 13 43 10 CBO 1 28 0 8 12 20 28 21 17	3B 3 3 9 9 5V 0 3B 0 0 3 3 3 3 3 3 3 3 3 3 1	HR 2 2 5 5 96.0 9 9 16 25 HR 12 22	RB 41 41 48 13 H 95 TB 2 72 13 21 TB 16 21	10 R 51 9 3 4 0	BB 52 57 48 157 ER 44 5PCT. .250 .563 .560 .555 SPCT. .652 .775	SO 33 30 35 98 BB 37 BB 1 28 42 71 BB 88 38 49	\$8- 13- 7-11 17- 37- \$0 85 \$0 3 28 62 93 \$0 28 62 93 \$0 28 35	20 D 20	0 6 12 18 58 18 18
YEAR 1999 2000 2001 TOTAL Ryan YEAR 2008 Jack YEAR 1985 1986 1987 TOTALS TOTALS TOTALS Brian	AVG .322 .305 .353 .327 Verd ERA 4.12 Voigt AB 8 128 248 248 248 248 248 248 248 248 248 2	ugo w ? : OF ker 2	GP-GS 65-65 69-69 67-67 201-201 LHP L 4 R 2 28 63 93 28 R 72 28 85 77 234 HP	242 275 266 783 APP 20 H 2 37 73 112 H 100 109 101 310	R 55 68 77 190 65 18 8 8 8 3 32 61 96 76 76 76 102 68 246	H 78 84 94 256 1 0 AVG. .250 289 .294 .292 .294 .292 .294 .393 .395 .393 .396	28 11 14 18 43 10 28 0 8 12 20 28 21 17 23 61	3B 3 3 9 SV 0 3B 0 0 3 3 3 3 11 1 1 5	HR 2 2 5 FP 96.0 HR 0 9 16 25 HR 12 22 18 52	RB2 41 41 48 13 13 72 2 72 2 13 21 21 72 21 32 13 21 8 55	10 R 51 9 3 4 0	BB 52 57 48 157 ER 44 550 .563 .560 .555 SPCT. .652 .775 .700 .700 .711	SO 33 30 35 35 98 BB 37 BB 1 28 42 71 BB 38 49 52 139 52 139	SB- 13-; 7-11 17-; 37- SO 85 SO 3 28 62 93 SO 28 62 93 SO 28 55 28 91	20 D 20	0 6 12 18 58 18 18 14 19
YEAR 1999 2000 2001 TOTAL Ryan YEAR 2008 Jack YEAR 1985 1986 1987 TOTALS TOTALS TOTALS TOTALS By 1994 1993 1994 1993 1994 Brian YEAR	AVG .322 .305 .353 .327 Verd ERA 4.12 Voigt AB 8 248 .248 .384 Walk AB 250 276 257 783 Wills G-65	y v cor cor cor cor cor cor cor cor cor cor	GP-GS 65-65 69-69 67-67 201-201 LHP L 4 R 2 28 63 93 28 R 72 28 55 77 234 HP W-L	242 275 266 783 APP 20 H 20 H 2 37 73 112 H 100 109 101 310 ERA	R 55 68 67 190 GS 18 RBI 3 32 61 96 81 76 102 68 246 88	H 78 84 94 256 256 1 0 AVG. 250 .289 .294 .292 .294 .292 .294 .292 .293 .393 .395 .393 .396 CG	28 11 14 43 43 60 CB0 1 28 0 8 12 20 28 21 17 23 61 SH0	3B 3 3 9 SV 0 3B 0 0 3 3 3 3 11 1 15 IP	HR 2 2 5 5 96.0 HR 0 9 16 25 HR 12 22 18 52 H	RBB 41 41 48 13 13 95 702 13 21 702 13 21 16 16 21 21 18 55 55 R	10 R 51 9 3 4 0	BB 52 57 48 157 ER 44 560 .563 .560 .555 SPCT. .652 .775 .700 .711 ER	S0 33 30 57 98 BB 37 BB 1 28 42 71 88 42 71 88 88 49 52 139 BB	SB- 137-11 37- 37- 37- 37- 37- 37- 37- 37- 37- 37-	20 D 20	0 6 12 18 58 18 18 14 19
YEAR 1999 2000 2001 TOTAL Ryan YEAR 2008 Jack YEAR 1985 1986 1987 TOTALS TOTALS TOTALS Brian YEAR Brian YEAR Brian	AVG .322 .305 .353 .327 Verd ERA 4.12 Voigt AB 8 128 248 384 Walk AB 250 257 783 Wils 6-65 20-4	y y t OF cer 2	GP-GS 65-65 65-69 67-67 201-201 LHP L 4 8 8 8 8 93 28 63 93 28 63 93 28 85 77 234 4 W-L 3-2	242 275 266 783 APP 20 H 2 37 73 112 H 100 109 101 310 ERA 5.67	R 55 68 67 190 65 18 88 3 32 61 3 32 61 96 88 76 76 102 68 246 87 3	H 78 84 94 256 CG SI 1 0 AVG. .250 .289 .294 .292 AVG. .395 .393 .395 .393 .396 CG 0	28 11 14 18 43 10 CBO 1 28 0 8 0 8 12 20 20 28 21 17 23 61 SHO 0	3B 3 3 9 5V 0 3B 0 0 3 3 3 3 3 3 11 1 1 5 19 39.2	HR 2 1 5 1 96.0 HR 0 9 6 25 HR 12 25 HR 12 22 18 52 H 40	RB 41 41 48 13 13 14 95 72 22 22 23 33 21 16 6 21 18 55 55 R 8 28	10 R 51 9 3 4 0	BB 52 57 48 157 ER 44 557 560 563 555 555 555 555 555 5775 700 7711 ER 25	S0 33 30 35 98 BB 37 BB 1 28 42 71 BB 88 38 49 52 139 BB 20	SB- 13- 7-11 17- 37- S0 85 S0 85 S0 3 28 85 S0 93 35 S0 83 5 28 835 S0 28 S0 93 S0 28 S0 93 S0 93 S0 85 S 85 S	20 D 20	0 6 12 18 58 18 18 14 19
YEAR 1999 2000 2001 TOTAL Ryan YEAR 2008 Jack YEAR 1985 1986 1987 TOTALS TOTALS TOTALS TOTALS TOTALS Brian YEAR 1993 1994 1993 1994 TOTALS Brian YEAR 2001 2001 2001 2001 2001 2001 2001 2001 2001 2001 2001 2001 2001 2001 2001 2001 2001 2000 2001 2000 2001 2000 2001 2000 2001 2000 2001 2000 2001 2000 2001 2000 2001 2000 2000 2001 2000 2000 2000 2000 2000 2008 200	AVG .322 .305 .353 .327 Verd ERA 4.12 Voigt AB 8 8 128 248 384 Wall AB 250 276 277 783 Wils 6-65 20-4 20-4 23-11	vy vy cor cor cor cor cor cor cor cor cor cor	GP-GS 65-65 69-69 67-67 201-201 LHP L 4 R 2 28 63 93 28 88 77 234 HP W-L 3-2 10-5	242 275 266 783 APP 20 H 20 H 20 H 20 H 20 H 20 H 20 H 20 H 20 H 20 H 20 H 20 H 20 5 H 20 5 H 20 5 H 20 5 H 20 5 H 20 5 H 20 5 H 20 5 H 20 5 H 20 5 H 20 5 H 20 5 H 20 5 H 20 5 H 20 5 H 20 5 H 20 5 H 20 5 H 20 5 H 20 5 H 20 5 H 20 5 H 20 5 H 20 5 H 20 5 H 20 5 H 20 5 H 20 5 H 20 5 H 20 5 H 20 5 H 20 5 H 20 5 H 20 20 7 20 7 20 7 20 10 20 20 20 7 20 20 20 20 20 20 20 20 20 20 20 20 20	R 55 68 67 190 65 18 8 8 8 3 32 61 3 32 61 96 8 8 102 68 246 8 8 5 7 6 3 2	H 78 84 94 94 256 CE SI 1 0 AVE. .250 .289 .292 AVG. .292 AVG. .393 .396 CG 0 2	28 11 14 18 43 10 28 0 8 12 20 20 28 21 17 23 61 SHO 0 1	3B 3 3 9 5V 0 3B 0 0 3 3B 0 0 3 3 3 3 3 11 1 1 5 15 11 1 5 9 4.0	HR 2 1 5 F 96.0 HR 0 9 16 25 HR 12 25 HR 12 25 HR 12 25 H 40 112	RB 4.1 <	10 R 51 3 9 3 3 4 0 7 7	BB 52 57 48 157 ER 44 SPCT. .250 .563 .560 .555 SPCT. .652 .775 .700 .700 .711 ER 25 37	S0 33 30 35 98 BB 37 BB 1 28 42 71 BB 38 49 52 139 BB 20 31	\$8- 13- 7-11 17- 37- \$0 85 \$0 85 \$0 3 28 62 93 \$0 28 80 28 83 5 5 28 91 \$0 22 27 1	20 D 20	0 6 12 18 58 18 18 14 19
YEAR 1999 2000 2001 TOTAL Ryan YEAR 2008 Jack YEAR 1985 1986 1987 TOTALS TOTALS TOTALS Brian YEAR 2001 2002 2003	AVG .322 3055 .353 .327 Verd ERA 4.12 Voigt AB 8 128 248 384 Walk AB 250 276 257 783 Wils 6-65 20-4 23-4 23-4 8-8	lugo w ? : of cer 2	GP-GS 65-65 69-69 67-67 201-201 LHP L 4 R 2 28 63 93 28 R 72 28 85 77 234 HP W-L 3-2 10-5 5-3	242 275 266 783 APP 20 H 2 37 73 112 H 100 109 009 101 310 ERA 5.67 3.54 3.38	R 55 68 67 190 65 18 88 3 32 61 3 32 61 96 88 76 76 102 68 246 87 3	H 78 84 94 256 CG SI 1 0 AVG. .250 .289 .294 .292 AVG. .400 .395 .393 .395 .393 .396 CG 0	28 11 14 18 43 10 CBO 1 28 0 8 0 8 12 20 20 28 21 17 23 61 SHO 0	3B 3 3 3 9 9 5 7 0 3 8 0 0 3 3 3 3 3 3 3 3 11 1 5 15 19 39.2 94.0 50.2	HR 2 2 1 5 5 96.0 HR 0 9 16 25 HR 12 22 22 8 52 H 4 0 9 112 60	RB 41 41 48 13 13 14 95 72 22 22 23 33 21 16 6 21 18 55 55 R 8 28	11 10 10 10 11 11 11 11 11 11	BB 52 57 48 157 ER 44 557 560 563 555 555 555 555 555 5775 700 7711 ER 25	\$0 33 30 55 98 BB 37 BB 1 28 42 71 88 42 71 88 38 49 52 139 BB 20 31 13	SB- 13- 7-11 17- 77- 37- SO 85 SO 28 85 82 83 5 28 83 5 28 83 5 28 83 5 28 80 28 83 5 28 80 28 83 5 28 80 28 80 28 80 28 80 28 80 28 80 85 80 80 80 80 80 80 80 80 80 80 80 80 80	20 D 20 50	0 6 12 18 58 18 18 14 19
YEAR 1999 2000 2001 TOTAL Ryan YEAR 2008 Jack YEAR 1985 1986 1987 TOTALS TOTALS TOTALS TOTALS YEAR 2001 2002 2003 TOTAL	AVG .322 .305 .353 .327 Verd ERA 4.12 Voigt AB 8 248 384 Walk AB 250 276 257 783 Wills Ges 20-4 23-11 8-88 51-2	y y y y y y y y y y y y y y y y y y y	GP-GS 65-65 65-69 67-67 201-201 LHP L 4 8 8 2 28 63 93 28 63 93 28 85 77 72 28 63 93 28 75 75 75 75 75 75 75 75 75 75 75 75 75	242 275 266 783 APP 20 H 20 H 20 H 20 H 20 H 20 H 20 H 20 H 20 H 20 H 20 H 20 H 20 5 H 20 5 H 20 5 H 20 5 H 20 5 H 20 5 H 20 5 H 20 5 H 20 5 H 20 5 H 20 5 H 20 5 H 20 5 H 20 5 H 20 5 H 20 5 H 20 5 H 20 5 H 20 5 H 20 5 H 20 5 H 20 5 H 20 5 H 20 5 H 20 5 H 20 5 H 20 5 H 20 5 H 20 5 H 20 5 H 20 5 H 20 5 H 20 5 H 20 20 7 20 7 20 7 20 10 20 20 20 7 20 20 20 20 20 20 20 20 20 20 20 20 20	R 55 68 67 190 GS 18 RBI 3 32 61 96 88 76 102 68 8246 8246 85 7 3 2 2 0	H 78 84 94 256 1 0 AVG. .250 .289 .294 .292 .294 .292 .294 .292 .294 .293 .395 .395 .396 CG 0 2 1	28 11 14 18 43 10 28 0 8 12 20 28 21 17 23 61 5H0 0 1 1	3B 3 3 9 5V 0 3B 0 0 3 3B 0 0 3 3 3 3 3 11 1 1 5 15 11 1 5 9 4.0	HR 2 1 5 F 96.0 HR 0 9 16 25 HR 12 25 HR 12 25 HR 12 25 H 40 112	R86 41 48 48 13 13 13 21 2 72 72 72 72 72 72 72 72 72 72 72 72 7	11 10 10 10 11 11 11 11 11 11	BB 52 57 48 157 ER 44 SPCT. .250 .563 .563 .560 .555 SPCT. .652 .775 .775 .775 .775 .775 .771 ER 25 .771 .711 ER .711	S0 33 30 35 98 BB 37 BB 1 28 42 71 BB 38 49 52 139 BB 20 31	\$8- 13- 7-11 17- 37- \$0 85 \$0 85 \$0 3 28 62 93 \$0 28 80 28 83 5 5 28 91 \$0 22 27 1	20 D 20 50	0 6 12 18 58 18 18 14 19
YEAR 1999 2000 2001 TOTAL Ryan Year 2008 Jack Year 1985 1986 1987 TOTALS TOTALS TOTALS Brian YEAR 2001 2002 2003 TOTAL Eddie	AVG .322 .305 .353 .327 Verd ERA 4.12 Voigt AB 8 288 288 288 288 288 288 288 288 288	ugo y s cer 2 cer 2 a con R	GP-GS 65-65 65-67 201-201 LHP L 4 R 2 28 63 93 28 72 88 75 75 75 75 75 75 75 75 75 75 75 75 75	242 275 266 783 APP 20 H 2 37 73 112 H 100 109 101 310 ERA 5.67 3.38 3.38 3.95	R 55 68 7 190 GS 18 RBI 3 32 61 96 83 26 102 88 68 68 266 88 26 5	H 78 84 94 256 1 0 AVG. 250 .289 .294 .294 .292 AVG. 400 .395 .393 .396 CG 0 2 1 3	28 11 14 43 43 10 28 0 8 12 20 28 21 17 23 61 5H0 0 1 1 2	3B 3 3 9 SV 0 3B 0 0 3 3B 3 3B 3 11 1 15 IP 39.2 94.1	HR 2 2 3 5 96.0 HR 0 9 16 25 HR 12 22 18 52 H 40 112 60 212	RB 41 48 13 H 95 TB 2 722 133 21 16 21 18 55 R 28 500 23 10	11 10 10 10 11 11 11 11 11 11	BB 52 57 48 157 ER 44 SPCT. .250 .563 .560 .555 SPCT. .652 .775 .700 .711 ER 25 37 19 81	S0 33 30 35 98 BB 37 BB 1 28 42 71 BB 38 49 52 139 BB 20 31 13 64	SB- 37- 7-1-1 7- 37- 37- SO 85 SO 3 28 62 93 35 SO 28 35 28 SO 28 SO 28 93 50 28 91 SO 22 711 35 128 128	20 D 20 50	0 6 12 18 58 18 18 14 19
YEAR 1999 2000 2001 TOTAL Ryan YEAR 2008 Jack YEAR 1985 1986 1987 TOTALS TOTALS TOTALS Brian YEAR 2001 2002 2003 2001 Eddie YEAR	AVG .322 .305 .353 .327 Verd ERA 4.12 Voigt AB 8 128 248 384 Walk AB 250 257 783 SV6 257 783 Wils 6 -65 20-4 23-11 8-8 51-2 9 Yart	ugo w ? t of cer 2 con R	GP-GS 65-65 65-67 201-201 LHP L 4 8 8 7 28 63 93 28 85 77 234 HP W-L 3-2 10-5 5-3 18-10 LHP W-L	242 275 266 783 APP 20 H 20 H 20 T 112 H 100 100 100 100 101 310 ERA 3.56 3.38 3.95 ERA	R 55 68 67 190 65 18 8 8 8 3 3 2 61 3 3 2 61 96 8 8 8 8 8 8 8 8 8 8 8 8 8 8 8 8 9 6 9 6	H 78 84 94 256 1 0 AVG. .250 .289 .294 .292 AVG. .393 .395 .393 .395 .393 .395 .393 .395 .393 .395 .393 .395 .393 .396 CG 0 2 1 3 CG 5 CG 5 CG 5 CG 5 CG 5 CG 5 CG 5 CG	28 11 14 18 43 10 28 0 8 12 20 28 21 17 23 61 17 23 61 11 2 SHO 0 1 1 2 SHO	38 3 3 9 5 5 0 3 8 0 0 3 3 8 3 3 3 3 8 3 3 11 1 1 5 5 9 4,0 50.2 184.1 1 P	HR 2 2 1 5 5 HR 0 9 6 0 9 6 2 5 2 5 2 5 2 18 5 2 2 2 2 2 2 2 18 5 5 40 112 60 2 12 8 H	RB 41 41 48 48 13 73 72 72 72 72 72 72 72 72 72 72 72 72 72	11 10 10 10 11 11 11 11 11 11	BB 52 57 48 157 ER 44 555 563 .565 555 SPCT. .655 .775 .700 .711 ER 25 37 19 81 ER	S0 33 30 35 98 BB 37 BB 1 28 42 71 BB 88 38 49 52 139 BB 20 31 13 64 BB	SB- 13- 7-11 17- 37- 37- 37- 37- 37- 37- 37- 37- 37- 3	20 D 20 50	0 6 12 18 58 18 18 14 19
YEAR 1999 2000 2001 TOTAL Ryan YEAR 2008 Jack YEAR 1985 1986 1987 TOTALS TOTALS TOTALS Brian YEAR 2001 2002 2003 TOTAL EEddie YEAR 1994	AVG .322 .305 .353 .327 Verd ERA 4.12 Voigt AB 8 8 128 248 384 Walk AB 250 276 277 783 Wils 6-65 20-4 23-11 8-8 5-5-5	ugo wy cof cor 2 con R con R	GP-GS 65-65 69-69 67-67 201-201 LHP L 4 R 2 28 63 93 28 8 77 234 HP W-L 3-2 10-5 5-3 18-10 LHP W-L 0-0	242 275 266 783 APP 20 H 2 37 73 112 H 100 109 101 310 ERA 3.54 3.38 3.95 ERA 10.95	R 55 68 67 190 65 18 8 8 8 3 32 61 9 6 8 7 6 7 6 8 8 7 6 7 6 8 8 8 7 6 102 6 8 2 4 6 8 2 4 6 8 2 2 0 5 5 8 7 9 6 7 7 9 0	H 78 84 94 256 1 0 AVG. .250 289 .294 .292 .294 .292 .294 .292 .293 .294 .293 .395 .395 .395 .395 .395 .395 .395 .3	28 11 14 18 43 10 28 0 8 12 20 28 21 17 23 61 5H0 0 1 1 2 5H0 0	3B 3 3 3 9 SV 0 3B 0 0 3 3B 0 0 3 3B 3 3 3 3 11 1 15 IP 39.2 94.0 50.2 184.1 IP	HR 2 2 5 F 96.0 HR 0 9 16 25 HR 12 22 18 52 H 40 112 60 212 H 12	RB 41 41 41 41 41 41 41 41 41 41 41 41 41	11 10 10 10 11 11 11 11 11 11	BB 52 57 48 157 ER 44 SPCT. .250 .563 .560 .555 SPCT. .652 .775 SPCT. .652 .770 .700 .711 ER 25 37 19 81 ER 15	S0 33 30 35 98 BB 37 BB 1 28 42 71 BB 38 49 52 139 BB 20 31 13 64 BB 10	SB- 13- 7-11 17- 37- S0 85 S0 85 S0 3 28 62 93 8 8 8 8 8 91 35 5 8 91 35 5 128 8 91 35 5 22 27 11 35 5 80 8 91 7 7 8 91 8 91 8 91 8 91 8 91 8 91	20 D 20 50	0 6 12 18 58 18 18 14 19
YEAR 1999 2000 2001 TOTAL Ryan YEAR 2008 Jack YEAR 1985 1986 1987 TOTALS TOTALS TOTALS Brian YEAR 2001 2002 2003 TOTAL Eddie YEAR Eddie YEAR	AVG .322 .305 .353 .327 Verd ERA 4.12 Voigt AB 8 128 248 384 Walk AB 250 257 783 SV6 257 783 Wils 6 -65 20-4 23-11 8-8 51-2 9 Yart	iugo w 9 t OF cer 2 con R 5 0 2 2 nall	GP-GS 65-65 65-67 201-201 LHP L 4 8 8 7 28 63 93 28 85 77 234 HP W-L 3-2 10-5 5-3 18-10 LHP W-L	242 275 266 783 APP 20 H 20 H 20 T 112 H 100 100 100 100 101 310 ERA 3.56 3.38 3.95 ERA	R 55 68 67 190 65 18 8 8 8 3 3 2 61 3 3 2 61 96 8 8 8 8 8 8 8 8 8 8 8 8 8 8 8 8 9 6 9 6	H 78 84 94 256 1 0 AVG. .250 .289 .294 .292 AVG. .393 .395 .393 .395 .393 .395 .393 .395 .393 .395 .393 .395 .393 .396 CG 0 2 1 3 CG 5 CG 5 CG 5 CG 5 CG 5 CG 5 CG 5 CG	28 11 14 18 43 10 28 0 8 12 20 28 21 17 23 61 17 23 61 11 2 SHO 0 1 1 2 SHO	38 3 3 9 5 5 0 3 8 0 0 3 3 8 3 3 3 3 8 3 3 11 1 1 5 5 9 4,0 50.2 184.1 1 P	HR 2 2 1 5 5 HR 0 9 6 0 9 6 2 5 2 5 2 5 2 18 5 2 2 2 2 2 2 2 18 5 5 40 112 60 2 12 8 H	RB 41 41 48 48 13 73 72 72 72 72 72 72 72 72 72 72 72 72 72	11 10 10 10 11 11 11 11 11 11	BB 52 57 48 157 ER 44 555 563 .565 555 SPCT. .655 .775 .700 .711 ER 25 37 19 81 ER	S0 33 30 35 98 BB 37 BB 1 28 42 71 BB 88 38 49 52 139 BB 20 31 13 64 BB	SB- 13- 7-11 17- 37- 37- 37- 37- 37- 37- 37- 37- 37- 3	20 0 0 50 50	0 6 12 18 58 18 18 14 19
YEAR 1999 2000 2001 TOTAL Ryan YEAR 2008 Jack YEAR 1985 1986 1987 TOTALS TOTALS Brian YEAR 2001 2002 2003 TOTAL Eddic YEAR 1994 1995 1996	AVG .322 .305 .353 .327 Verd ERA 4.12 Voigt AB 8 250 276 257 783 Wills 6-65 5-5 5-5 16-11	ugo w 9 : OF cer 2 ; ; ; ; ; ; ; ; ; ; ; ; ; ; ; ; ; ; ;	GP-GS 65-65 65-67 201-201 LHP L 4 R 2 28 63 93 28 85 77 233 4 HP W-L 3-2 10-5 5-3 18-10 LHP W-L 0-0 5-0	242 275 266 783 APP 20 H 2 37 73 112 H 100 109 310 ERA 5.67 3.54 3.54 3.54 3.54 3.54 3.54 3.54 3.54 3.54 3.54 3.54 3.54 3.54 3.55	R 55 68 67 190 GS 18 RBI 32 61 96 RBI 76 102 68 246 SV 3 2 0 5 SV 0 0 5 SV 0	H 78 84 94 256 1 0 AVG. .250 .289 .294 .292 .294 .292 .294 .292 .294 .293 .294 .293 .294 .293 .294 .293 .294 .293 .294 .294 .292 .294 .295 .297 .297 .299 .294 .297 .297 .297 .297 .297 .297 .297 .297	28 11 14 18 43 10 28 0 8 12 20 28 21 17 23 61 5H0 0 1 1 2 5H0 0 0 0 0 0 0 0 0 0 0 0 0 0	3B 3 3 3 9 SV 0 3B 0 0 3 3B 3 3 3B 3 11 15 IP 39.2 94.0 50.2 184.1 IP 12.1 60	HR 2 2 3 5 96.0 HR 0 9 16 25 HR 12 22 2 2 5 2 H 40 212 H 12 246	R86 41 48 48 13 72 72 72 72 72 72 72 72 72 72 72 72 72	8 8 8 9 3 4 0 7 7 1	BB 52 57 48 157 ER 44 SPCT. .250 .563 .563 .560 .555 SPCT. .652 .775 .775 .775 .775 .775 .711 ER 25 37 19 81 ER .53	S0 33 30 35 98 BB 37 BB 1 28 42 71 BB 38 49 52 139 BB 20 31 13 64 BB 10 36	SB- 13- 7-11 17- 77- 37- SO 85 SO 28 85 82 83 55 80 28 83 55 80 28 83 55 80 28 83 55 80 28 83 55 80 28 83 55 80 28 83 55 80 80 80 80 80 80 80 80 80 80 80 80 80	20 0 50 50	0 6 12 18 58 18 18 14 19
YEAR 1999 2000 2001 TOTAL Ryan YEAR 2008 Jack YEAR 1985 1986 1987 TOTALS TOTALS Brian YEAR 2001 2002 2003 TOTAL Eddie YEAR 1994 1994 TOTALS	AVG .322 .305 .353 .327 Verd ERA 4.12 Voigt AB 8 128 248 384 Wall AB 250 6 257 783 Wall 6 257 783 Wall 8 8 4 8 51-2 276 257 783 Wall 8 51-2 20-4 257 783 Wall 8 51-2 20-5 5 5-5 5 16-11 19-11 40-3	2 2 3 3 3 3 3 3 3 3 3 3 3 3 3 3 3 3 3 3	GP-GS 65-65 65-65 67-67 201-201 LHP L 4 R 2 28 63 93 28 85 77 234 W-L 3-2 18-10 LHP W-L 0-0 5-0 11-1 16-1	242 275 266 783 APP 20 H 2 37 73 112 H 100 100 100 100 101 310 ERA 3.54 3.38 3.95 ERA 10.95 3.45 2.38	R 55 68 67 190 65 18 88 3 32 61 61 96 76 102 68 246 88 246 55 5 5 5 5 5 5 0 0	H 78 84 94 94 256 1 0 AVE. 250 .289 .292 AVE. .292 AVE. .393 .395 .393 .396 C6 0 2 1 3 C66 0 1 3	28 11 14 18 43 10 CB0 1 28 0 8 12 20 20 28 21 17 23 61 17 23 61 5H0 0 1 1 2 SH0 0 0 0 0 0 0 0 0 0 0 0 0 0	3B 3 3 3 9 SV 0 3B 0 0 3 3B 3 3B 3 3 3B 3 3 111 1 15 IP 39.2 94.0 50.2 184.1 IP 12.1 60 124.2	HR 2 2 1 5 F 96.0 HR 0 9 6 6 25 HR 12 22 18 52 HR 112 60 212 H 12 60 212 H 12 60 89	RB 41 41 48 48 13 H 95 TB 211 18 555 R 28 50 23 10 R 16 67 772 10 R 16 69 37	8 8 8 9 3 4 0 7 7 1	BB 52 57 48 157 ER 44 550 .560 .560 .555 SPCT. .652 .775 .700 .711 ER 25 37 19 81 ER 15 23 33	S0 33 30 35 98 BB 37 BB 42 71 BB 38 49 52 139 BB 20 31 13 64 BB 10 36 52	SB- 13- 7-11 17- 37- SO 85 SO 85 SO 93 88 85 SO 93 85 93 85 93 85 93 85 93 85 93 93 93 93 93 93 93 93 93 93 93 93 93	20 0 50 50	0 6 12 18 58 18 18 14 19
YEAR 1999 2000 2001 TOTAL Ryan YEAR 1985 1986 1987 TOTALS TOTALS TOTALS Brian YEAR 1992 1993 1994 TOTALS Brian YEAR 2001 2002 2003 TOTALS Brian YEAR 1995 1994 TOTALS Shan	AVG .322 .305 .353 .327 Verd ERA 4.12 Voigt AB 8 128 248 384 Walk AB 250 257 783 Wils 5 20-4 257 783 Wils 5 20-4 257 783 Wils 5 5-5 5 16-11 19-11 9 40-3 25 20-4 25 20-4 20-5 20-5 20-5 20-5 20-5 20-5 20-5 20-5	ugo w 9 : of cer 2 ; ; ; ; ; ; ; ; ; ; ; ; ; ; ; ; ; ; ;	GP-GS 65-65 65-67 67-67 201-201 LHP L 4 R 2 28 63 93 28 85 77 234 HP W-L 3-2 10-5 5-3 18-10 LHP W-L 0-0 5-0 11-1 16-1 NLHP	242 275 266 783 APP 20 H 20 H 20 H 20 H 20 H 20 H 20 H 20 H 20 H 20 H 20 H 20 H 20 H 20 H 20 H 20 H 20 H 20 H 20 H 20 H 20 H 20 H 20 H 20 H 20 H 20 H 20 H 20 H 20 H 20 H 20 H 20 H 20 H 20 H 20 H 20 H 20 H 20 H 20 H 20 H 20 H 20 H 20 H 20 H 20 H 20 H 20 H 20 H 20 H 20 H 20 H 20 H 20 H 20 H 20 H 20 H 20 H 20 H 20 H 20 H 20 H 20 H 20 H 20 H 20 H 20 H 20 H 20 H 20 H 20 H 20 H 20 H 20 H 20 H 20 H 20 H 20 H 20 H 20 H 20 H 20 H 20 H 20 H 20 H 20 H 20 H 20 H 20 H 20 H 20 H 20 H 20 H 20 H 20 H 20 H 20 H 20 H 20 H 20 H 20 H 20 H 20 H 20 H 20 H 20 H 20 H 20 H 20 H 20 H 20 H 20 H 20 H 20 H 20 H 20 H 20 H 20 H 20 H 20 H 20 H 20 H 20 H 20 H 20 H 20 H 20 H 20 H 20 H 20 H 20 H 20 H 20 H 20 H 20 H 20 H 20 H 20 H 20 H 20 H 20 H 20 H 20 H 20 H 20 H 20 H 20 H 20 H 20 H 20 H 20 H 20 H 20 H 20 H 20 H 20 H 20 H 20 H 20 H 20 H 20 H 20 H 20 H 20 H 20 H 20 H 20 H 20 H 20 H 20 H 20 H 20 H 20 H 20 H 20 H 20 H 20 H 20 H 20 H 20 H 20 H 20 H 20 H 20 H 20 H 20 H 20 H 20 H 20 H 20 H 20 H 20 H 20 H 20 H 20 H 20 H 20 H 20 H 20 H 20 H 20 H 20 H 20 H 20 H 20 H 20 H 20 H 20 H 20 H 20 H 20 H 20 H 20 H 20 H 20 H 20 H 20 H 20 H 20 H 20 H 20 H 20 H 20 H 20 H 20 H 20 H 20 H 20 H 20 H 20 H 20 H 20 H 20 H 20 H 20 H 20 H 20 H 20 H 20 H 20 H 20 H 20 H 20 H 20 H 20 H 20 H 20 H 20 H 20 H 20 H 20 H 20 H 20 H 20 H 20 H 20 H 20 H 20 H 20 H 20 H 20 H 20 H 20 H 20 H 20 H 20 H 20 H 20 H 20 H 20 H 20 H 20 H 20 H 20 H 20 H 20 H 20 H 20 H 20 H 20 H 20 H 20 H 20 H 20 H 20 H 20 H 20 H 20 H 20 H 20 H 20	R 55 68 67 190 CS 18 RBI 3 3 32 61 61 76 76 76 76 76 88 76 88 76 5 5 5 5 5 0 0 0 0 0 0 0 0 0 0 0 0 0	H 78 84 94 94 256 1 0 AVG. .250 .289 .292 AVG. .292 AVG. .393 .393 .396 CG 0 2 1 3 3 CG 0 1 3 4	28 11 14 18 43 10 28 0 8 12 20 28 21 17 23 61 17 23 61 5HO 0 1 1 2 5HO 0 0 0 0 0 0 0 0 0 0 0 0 0	38 3 3 9 SV 0 38 0 0 3 38 3 3 3 3 3 3 3 11 1 15 19 9 4.0 50.2 184.1 19 124.2 197	HR 2 2 1 5 5 HR 0 9 16 25 HR 12 25 HR 12 25 H 40 112 60 212 H 12 46 8 9 147	RB 411 411 48 13 H 95 TB 2 72 13 2 72 72 73 82	8 8 8 9 3 4 0 7 7 1	BB 52 57 48 157 ER 44 SPCT. .250 .563 .560 .555 SPCT. .652 .775 .700 .711 ER 25 37 19 81 ER 15 23 33 71	S0 33 30 35 98 BB 37 BB 1 28 42 71 BB 38 49 52 139 BB 20 31 13 64 BB 10 36 52 98	SB- 13- 7-11 17- 37- 37- 37- 37- 37- 37- 37- 37- 37- 3	20 0 50 50	0 6 12 18 58 18 18 14 19
YEAR 1999 2000 2001 TOTAL Ryan YEAR 2008 Jack YEAR 1985 1986 1987 TOTALS TOTALS Brian YEAR 2001 2002 2003 TOTAL EEddie YEAR 1994 1994 STOTALS Shan YEAR	AVG .322 3055 .353 .327 Verd ERA 4.12 Voigt AB 8 8 128 248 384 Wall AB 250 276 257 783 Wils 6-65 20-4 23-11 8-8 51-2 20-4 23-11 8-8 51-2 20-5 51-6 5-5 16-11 19-1 40-3 8	ugo wy cor cor cor cor cor cor cor cor cor cor	GP-GS 65-65 65-67 67-67 201-201 LHP L 4 R 2 2 2 8 7 7 2 2 8 7 7 2 3 4 8 7 7 2 3 4 8 7 7 2 3 4 8 7 7 2 3 4 8 7 7 2 3 4 8 5 5 3 1 8 5 5 3 1 8 1 1 1 1 1 1 1 1 1 1 1 1 1	242 275 266 783 APP 20 H 2 37 73 112 H 100 101 310 ERA 5.67 3.54 3.54 3.54 3.54 3.54 3.54 3.54 3.54	R 55 68 67 190 65 18 8 8 8 3 32 61 9 6 8 7 6 7 6 8 7 6 8 7 6 8 8 7 6 7 6 8 8 7 6 7 6	H 78 84 94 256 1 0 AVG. .250 289 .294 .292 .294 .292 .294 .292 .294 .293 .294 .295 .294 .295 .294 .295 .295 .294 .295 .295 .295 .297 .294 .297 .294 .297 .297 .297 .297 .297 .297 .297 .297	28 11 14 18 43 10 28 0 8 12 20 28 21 17 23 61 1 1 2 SHO 0 0 0 0 0 0 0 0 0 0 0 0 0	38 3 3 9 5 5 7 0 3 8 0 0 3 3 3 3 3 3 3 3 3 3 3 3 3 3 3	HR 2 2 1 5 5 HR 0 9 6 0 9 16 25 HR 12 22 18 52 H 40 0 112 60 212 H 12 46 89 147 H	RB 41 41 41 41 41 41 41 41 41 41 41 41 41 95 TB 16 21 21 70 70 82 8 40 70 82 8 16 16 29 37 77 82 8 40 41 41 41 41 41 41 41 41 41 41 41 41 41 42 43 44 44 <t< td=""><td>8 8 8 9 3 4 0 7 7 1</td><td>BB 52 57 48 157 ER 44 SPCT. .250 .563 .560 .555 SPCT. .652 .775 SPCT. .652 .770 .700 .711 ER 25 37 19 81 ER 15 23 33 71 ER</td><td>S0 33 30 35 98 BB 37 BB 1 28 42 71 BB 38 42 71 BB 38 49 52 139 BB 20 31 13 64 BB 10 36 52 98 BB BB 10 36 52 98 BB BB 10 36 52 98 BB BB 10 36 52 98 BB BB 10 52 52 52 52 52 52 52 52 52 52</td><td>SB- 3- 7-11 17- 37- 37- S0 85 S0 3 28 62 93 28 S0 28 S0 28 S0 28 S0 28 91 50 22 71 35 128 S0 22 71 35 126 50 177 87 156 2660 260 50</td><td>20 0 50 50</td><td>0 6 12 18 58 18 18 14 19</td></t<>	8 8 8 9 3 4 0 7 7 1	BB 52 57 48 157 ER 44 SPCT. .250 .563 .560 .555 SPCT. .652 .775 SPCT. .652 .770 .700 .711 ER 25 37 19 81 ER 15 23 33 71 ER	S0 33 30 35 98 BB 37 BB 1 28 42 71 BB 38 42 71 BB 38 49 52 139 BB 20 31 13 64 BB 10 36 52 98 BB BB 10 36 52 98 BB BB 10 36 52 98 BB BB 10 36 52 98 BB BB 10 52 52 52 52 52 52 52 52 52 52	SB- 3- 7-11 17- 37- 37- S0 85 S0 3 28 62 93 28 S0 28 S0 28 S0 28 S0 28 91 50 22 71 35 128 S0 22 71 35 126 50 177 87 156 2660 260 50	20 0 50 50	0 6 12 18 58 18 18 14 19
YEAR 1999 2000 2001 TOTAL Ryan YEAR 2008 Jack YEAR 1985 1986 1987 TOTALS TOTALS YEAR 2001 2002 2003 TOTALS Brian YEAR 1994 1995 1996 TOTALS Shan YEAR	AVG .322 .305 .353 .327 Verd ERA 4.12 Voigt AB 8 128 248 384 Walk AB 250 257 783 Wils 5 20-4 257 783 Wils 5 20-4 257 783 Wils 5 5-5 5 16-11 19-11 9 40-3 25 20-4 25 20-4 20-5 20-5 20-5 20-5 20-5 20-5 20-5 20-5	ugo w 9 cer 2 cer 2 cer 2 cer 2 cer 2 cer 2 cer 2 cer 2 cer 2 cer 2 cer 2 cer 2 cer 2 cer 2 cer 2 cer 2 cer 2 cer 2 cer 2 cer 2 cer 2 cer 2 cer 2 cer 2 cer 2 cer 2 cer 2 cer 2 cer 2 cer 2 cer 2 cer 2 cer 2 cer 2 cer 2 cer 2 cer 2 cer 2 cer 2 cer 2 cer 2 cer 2 cer 2 cer 2 cer 2 cer 2 cer 2 cer 2 cer 2 cer 2 cer 2 cer 2 cer 2 cer 2 cer 2 cer 2 cer 2 cer 2 cer 2 cer 2 cer 2 cer 2 cer 2 cer 2 cer 2 cer 2 cer 2 cer 2 cer cer cer cer cer cer cer cer cer cer cer cer cer cer cer cer cer cer cer cer cer cer cer cer cer cer cer cer cer cer cer cer cer cer cer cer cer cer cer cer cer cer cer cer cer cer cer cer cer cer cer cer cer cer cer cer cer cer cer cer cer cer cer cer cer cer cer cer cer cer cer cer cer cer cer cer cer cer cer cer cer cer cer cer cer cer cer cer cer cer cer cer cer cer cer cer cer cer cer cer cer cer cer cer cer cer cer cer cer cer cer cer cer cer cer cer cer cer cer cer cer cer cer cer cer cer cer cer cer cer cer cer cer cer cer cer cer cer cer cer cer cer cer cer cer cer cer cer cer cer cer cer cer cer cer cer cer cer cer cer cer cer cer cer cer cer cer cer cer cer cer cer cer cer cer cer cer cer cer cer cer cer cer cer cer cer cer cer cer cer cer cer cer	GP-GS 65-65 65-67 67-67 201-201 LHP L 4 R 2 28 63 93 28 85 77 234 HP W-L 3-2 10-5 5-3 18-10 LHP W-L 0-0 5-0 11-1 16-1 NLHP	242 275 266 783 APP 20 H 2 37 73 112 H 100 109 101 310 ERA 5.67 3.54 3.54 3.54 3.54 3.54 3.54 3.28 3.24 ERA 3.24 ERA	R 55 68 67 190 CS 18 RBI 3 3 32 61 61 76 76 76 76 76 88 76 88 76 5 5 5 5 5 0 0 0 0 0 0 0 0 0 0 0 0 0	H 78 84 94 94 256 1 0 AVG. .250 .289 .292 AVG. .292 AVG. .393 .393 .396 CG 0 2 1 3 3 CG 0 1 3 4	28 11 14 18 43 10 28 0 8 12 20 28 21 17 23 61 17 23 61 5HO 0 1 1 2 5HO 0 0 0 0 0 0 0 0 0 0 0 0 0	38 3 3 9 SV 0 38 0 0 3 38 3 3 3 3 3 3 3 11 1 15 19 9 4.0 50.2 184.1 19 124.2 197	HR 2 2 1 5 5 HR 0 9 16 25 HR 12 25 HR 12 25 H 40 112 60 212 H 12 46 8 9 147	RB 411 411 48 13 H 95 TB 2 72 13 2 72 72 73 82	8 8 8 9 3 4 0 7 7 1	BB 52 57 48 157 ER 44 SPCT. .250 .563 .560 .555 SPCT. .652 .775 .700 .711 ER 25 37 19 81 ER 15 23 33 71	S0 33 30 35 98 BB 37 BB 1 28 42 71 BB 38 49 52 139 BB 20 31 13 64 BB 10 36 52 98	SB- 13- 7-11 17- 37- 37- 37- 37- 37- 37- 37- 37- 37- 3	20 0 50 50	0 6 12 18 58 18 18 14 19
YEAR 1999 2000 2001 TOTAL Ryan YEAR 2008 JJack YEAR 1985 1986 1987 TOTALS TOTALS Brian YEAR 2001 2002 2003 TOTAL Eddice YEAR 1994 1995 1994	AVG .322 .305 .353 .327 Verd ERA 4.12 Voigt AB 8 280 286 204 2371 8 40 257 783 Wills 6-65 20-4 23-11 8-88 51-2 20-4 23-11 8-88 51-2 20-4 23-11 9-11 40-3 6-65 5-5 51-6-11 19-11 40-3 20-65 20-4 20-11 20-5 20-65 2	ugo w 9 : OF cer 2 : : : : : : : : : : : : : : : : : : :	GP-GS 65-65 65-67 201-201 LHP L 4 R 2 28 63 93 28 63 93 28 85 77 234 HP W-L 3-2 10-5 5-3 18-10 LHP W-L 0-0 5-0 11-1 16-1 HP W-L 0-0	242 275 266 783 APP 20 H 2 37 73 112 H 100 101 310 ERA 5.67 3.54 3.54 3.54 3.54 3.54 3.54 3.54 3.54	R 55 68 67 190 GS 18 RBI 32 61 96 RBI 76 102 68 246 SV 3 2 0 5 SV 0 0 0 0 0 0 0 0 0 0 0 0 0 0	H 78 84 94 256 1 0 AVG. .250 .289 .294 .294 .292 AVG. .400 .395 .396 CG 0 1 1 3 CG 0 1 1 3 4	28 11 14 18 43 10 28 0 8 12 20 28 21 17 23 61 5H0 0 0 0 0 0 0 0 0 0 0 0 0 0	3B 3 3 3 9 SV 0 3B 0 0 3 3B 3 3 3 3 3 11 15 IP 39.2 94.0 50.2 184.1 IP 12.1 60 124.2 197 IP	HR 2 2 3 5 5 96.0 HR 0 9 16 25 HR 12 22 22 18 52 H 40 212 60 212 H 12 46 89 147 H 7	RB 41 48 48 13 H 95 TBB 2 722 133 21 16 505 R 233 100 R 16 29 37 82 R 8 5	8 8 8 9 3 4 0 7 7 1	BB 52 57 48 157 ER 44 SPCT. .250 .563 .563 .563 .560 .555 SPCT. .652 .775 .775 .775 .775 .775 .775 .775 .711 ER 25 37 19 81 ER 15 23 33 71 ER 3	S0 33 30 35 98 BB 37 BB 1 28 42 71 BB 38 49 52 139 BB 20 31 13 64 BB 10 36 52 98 BB 8 8 8 8 8 8 8 8 8 8 8 8 8	SB- 13- 7-11 17- 17- 37- SO 85 SO 3 28 62 93 28 35 50 28 35 28 35 28 35 28 35 28 91 SO 22 21 128 SO 17 156 260 SO 4	20 0 50 50	0 6 12 18 58 18 18 14 19

LSU in the Major League Draft

YEAR 1965	PLAYER Joe Moock	Position SS	ROUND 3rd	TEAM New York Mets
1966	Bruce Baudier	RHP	31st	Washington Senators
1967	Bruce Baudier	RHP	5th	New York Yankees
	Richard Hicks	RHP	6th	Washington Senators
1968	Richard Hicks	RHP	4th *	Houston Astros
	William Hunt	SS	7th *	Baltimore Orioles
1969	William Hunt	SS	9th *	Cleveland Indians
1970	Bill Bright	OF	2nd *	St. Louis Cardinals
1972	Joel Sexton	RHP	27th	Pittsburgh Pirates
1973	Randy Wiles	LHP	5th	St. Louis Cardinals
1974	Mike Miley	SS	1st	California Angels
1975	Guy Hollingsworth	LHP	16th	San Diego Padres
	Pat Moock	RHP	22nd	Texas Rangers
1976	Wally McMakin	RHP	23rd	Minnesota Twins
	Paul Stefan	RHP INF	24th 26th	Chicago White Sox Cleveland Indians
1979	Frank Toups Duane Dewey	C/1B	2011 1st *	Kansas City Royals
1982	Billy Wiesler	OF	14th	California Angels
1702	Billy Donathon	RHP	15th	St. Louis Cardinals
1983	Cal Santarelli	RHP	3rd	Cleveland Indians
1700	Ronnie Robbins	RHP	14th	Toronto Blue Jays
1984	Mark Howie	SS	3rd	Oakland Athletics
	Tim Sossamon	OF	12th	St. Louis Cardinals
	Tim Schneider	3B	15th	Seattle Mariners
	Mark Cooper	С	16th	Toronto Blue Jays
	Clay Parker	RHP	21st	Minnesota Twins
1985	Eric Hetzel	RHP	1st *	Boston Red Sox
	Robbie Smith	RHP	4th	Minnesota Twins
	Marty Lanoux	3B	13th	Minnesota Twins
	Clay Parker	RHP	15th	Seattle Mariners
	Jeff Reboulet	SS	26th	Houston Astros
1986	Mark Guthrie	LHP	4th	St. Louis Cardinals
	Jeff Reboulet	SS	10th	Minnesota Twins
	Rob Leary	C 3B	12th	Montreal Expos
	Jeff Yurtin Jim Bowie	3B 1B	12th 12th	San Diego Padres
1987	Albert Belle	OF	2nd	Seattle Mariners Cleveland Indians
170/	Barry Manuel	RHP	2nd 2nd	Texas Rangers
	Gregg Patterson	LHP	5th	Chicago Cubs
	Mark Guthrie	LHP	7th	Minnesota Twins
	Jack Voigt	OF	9th	Baltimore Orioles
	Stan Loewer	RHP	16th	San Francisco Giants
1988	Dan Kite	RHP	4th	Boston Red Sox
1989	Ben McDonald	RHP	1st	Baltimore Orioles
	Russ Springer	RHP	7th	New York Yankees
	Curtis Leskanic	RHP	8th	Cleveland Indians
	Mike Bianco	С	40th	Detroit Tigers
1990	Tim Clark	OF	8th	Milwaukee Brewers
	Wes Grisham	OF	14th	Pittsburgh Pirates
	Keith Osik	C	23rd	Pittsburgh Pirates
1001	Scott Bethea	SS	28th	Boston Red Sox
1991	Chad Ogea	RHP RHP	3rd	Cleveland Indians
	Paul Byrd Lyle Mouton	OF	4th 5th	Cleveland Indians New York Yankees
	Mark LaRosa	LHP	8th	Montreal Expos
	Gary Hymel	C	14th	Montreal Expos
		RHP	1st	Detroit Tigers
1992	Rick Greene		150	Detroit rigers
1992	Rick Greene		4th	Colorado Rockies
1992	Lloyd Peever	RHP	4th 4th	Colorado Rockies Seattle Mariners
	Lloyd Peever Andy Sheets	RHP SS	4th	Seattle Mariners
1992 1993	Lloyd Peever Andy Sheets Harry Berrios	RHP SS OF		Seattle Mariners Baltimore Orioles
	Lloyd Peever Andy Sheets	RHP SS	4th 8th	Seattle Mariners
	Lloyd Peever Andy Sheets Harry Berrios Matt Chamberlain	RHP SS OF RHP	4th 8th 11th	Seattle Mariners Baltimore Orioles Pittsburgh Pirates
	Lloyd Peever Andy Sheets Harry Berrios Matt Chamberlain Mike Sirotka	RHP SS OF RHP LHP	4th 8th 11th 15th	Seattle Mariners Baltimore Orioles Pittsburgh Pirates Chicago White Sox
	Lloyd Peever Andy Sheets Harry Berrios Matt Chamberlain Mike Sirotka Mike Neal	RHP SS OF RHP LHP OF	4th 8th 11th 15th 16th	Seattle Mariners Baltimore Orioles Pittsburgh Pirates Chicago White Sox Cleveland Indians
	Lloyd Peever Andy Sheets Harry Berrios Matt Chamberlain Mike Sirotka Mike Neal Trey Rutledge	RHP SS OF RHP LHP OF RHP	4th 8th 11th 15th 16th 19th	Seattle Mariners Baltimore Orioles Pittsburgh Pirates Chicago White Sox Cleveland Indians Cincinnati Reds
1993 1994	Lloyd Peever Andy Sheets Harry Berrios Matt Chamberlain Mike Sirotka Mike Neal Trey Rutledge Will Hunt	RHP SS OF RHP LHP OF RHP LHP	4th 8th 11th 15th 16th 19th 31st	Seattle Mariners Baltimore Orioles Pittsburgh Pirates Chicago White Sox Cleveland Indians Cincinnati Reds Detroit Tigers
1993	Lloyd Peever Andy Sheets Harry Berrios Matt Chamberlain Mike Sirotka Mike Neal Trey Rutledge Will Hunt Todd Walker Russ Johnson Scott Schultz	RHP SS OF RHP LHP OF RHP LHP 2B	4th 8th 11th 15th 16th 19th 31st 1st	Seattle Mariners Baltimore Orioles Pittsburgh Pirates Chicago White Sox Cleveland Indians Cincinnati Reds Detroit Tigers Minnesota Twins
1993 1994	Lloyd Peever Andy Sheets Harry Berrios Matt Chamberlain Mike Sirotka Mike Neal Trey Rutledge Will Hunt Todd Walker Russ Johnson Scott Schultz Mike Klostermeyer	RHP SS OF RHP LHP OF RHP LHP 2B SS SS RHP 1B	4th 8th 11th 15th 16th 19th 31st 1st 1st 5th 18th	Seattle Mariners Baltimore Orioles Pittsburgh Pirates Chicago White Sox Cleveland Indians Cincinnati Reds Detroit Tigers Minnesota Twins Houston Astros Cleveland Indians Oakland Athletics
1993 1994	Lloyd Peever Andy Sheets Harry Berrios Matt Chamberlain Mike Sirotka Mike Neal Trey Rutledge Will Hunt Todd Walker Russ Johnson Scott Schultz Mike Klostermeyer Scott Fitterer	RHP SS OF RHP LHP OF RHP LHP 2B SS SS RHP 1B RHP	4th 8th 11th 15th 16th 19th 31st 1st 1st 5th 18th 22nd	Seattle Mariners Baltimore Orioles Pittsburgh Pirates Chicago White Sox Cleveland Indians Cincinnati Reds Detroit Tigers Minnesota Twins Houston Astros Cleveland Indians Oakland Athletics Toronto Blue Jays
1993 1994	Lloyd Peever Andy Sheets Harry Berrios Matt Chamberlain Mike Sirotka Mike Neal Trey Rutledge Will Hunt Todd Walker Russ Johnson Scott Schultz Mike Klostermeyer	RHP SS OF RHP LHP OF RHP LHP 2B SS SS RHP 1B	4th 8th 11th 15th 16th 19th 31st 1st 1st 5th 18th	Seattle Mariners Baltimore Orioles Pittsburgh Pirates Chicago White Sox Cleveland Indians Cincinnati Reds Detroit Tigers Minnesota Twins Houston Astros Cleveland Indians Oakland Athletics



Former Tigers Albert Belle and Ben McDonald enjoyed stellar major league careers.



Former Tigers (I-r) Nick Rumbelow, Kevin Gausman and Nick Goody met prior to a Yankees-Orioles game during the 2015 season.




Mike Fontenot was a 2001 first-round selection of the Baltimore Orioles and made his MLB debut with the Chicago Cubs.

LSU in the Major League Draft

INTRO

1996	Eddie Yarnall	LHP	3rd	New York Mets
	Nathan Dunn	3B	4th	San Diego Padres
	Warren Morris	2B	5th	5
				Texas Rangers
	Tim Lanier	C	10th	San Diego Padres
	Justin Bowles	OF	16th	Oakland Athletics
	Jason Williams	SS	16th	Cincinnati Reds
	Brett Laxton	RHP	24th	Oakland Athletics
	Patrick Coogan	RHP	48th	Arizona Diamondbacks
1997	Brandon Larson	SS	1st	Cincinnati Reds
	Patrick Coogan	RHP	3rd	St. Louis Cardinals
	Casey Cuntz	INF	10th	Arizona Diamondbacks
	Mike Koerner	OF	11th	Oakland Athletics
			14th	
	Eddy Furniss	1B		Minnesota Twins
	Kevin Shipp	RHP	33rd	Philadelphia Phillies
	Tom Bernhardt	OF	45th	Chicago Cubs
1998	Randy Keisler	LHP	2nd	New York Yankees
	Eddy Furniss	1B	4th	Pittsburgh Pirates
	Jake Esteves	RHP	6th	San Francisco Giants
	Doug Thompson	RHP	19th	Colorado Rockies
	Chris Demouy	LHP	24th	Anaheim Angels
	Dan Guillory	RHP	40th	Cleveland Indians
1999	Kurt Ainsworth	RHP	1st	San Francisco Giants
1777	Jeff Leaumont	1B	9th	New York Yankees
		SS	12th	
	Josh Dalton			Los Angeles Dodgers
	Bryan Grace	RHP	16th	New York Yankees
	Brian Tallet	LHP	19th	Pittsburgh Pirates
	Brandon Bowe	RHP	30th	Florida Marlins
2000	Brian Tallet	LHP	2nd	Cleveland Indians
	Brad Cresse	С	5th	Arizona Diamondbacks
	Ryan Jorgensen	С	7th	Chicago Cubs
	Cedrick Harris	OF	10th	Arizona Diamondbacks
	Brad Hawpe	1B	11th	Colorado Rockies
	Heath McMurray	RHP	12th	Milwaukee Brewers
	•			
	Trey Hodges	RHP	17th	Atlanta Braves
	Billy Brian	RHP	25th	Kansas City Royals
2001	Mike Fontenot	2B	1st	Baltimore Orioles
	Todd Linden	OF	1st	San Francisco Giants
	Ryan Theriot	SS	3rd	Chicago Cubs
	Jason Scobie	RHP	15th	New York Mets
	Bryan Moore	1B	22nd	St. Louis Cardinals
	Shane Youman	LHP	43rd	Pittsburgh Pirates
	Sean Barker	OF	46th	Toronto Blue Jays
	Billy Brian	RHP	47th	Cleveland Indians
2002	Sean Barker	OF	6th	Colorado Rockies
2002	Bo Pettit	RHP	13th	Minnesota Twins
	Brad David	LHP	17th	Atlanta Braves
	Wally Pontiff	3B	21st	Oakland Athletics
	Jake Tompkins	RHP	28th	Texas Rangers
2003				
2003	Aaron Hill	SS	1st	Toronto Blue Jays
2003	Aaron Hill Billy Sadler	SS RHP	6th	Toronto Blue Jays San Francisco Giants
2003				
2003	Billy Sadler	RHP	6th	San Francisco Giants
2003	Billy Sadler Brian Wilson Bo Pettit	RHP RHP	6th 24th	San Francisco Giants San FranciscoGiants Minnesota Twins
	Billy Sadler Brian Wilson Bo Pettit Jake Tompkins	RHP RHP RHP RHP	6th 24th 29th 32nd	San Francisco Giants San FranciscoGiants Minnesota Twins Philadelphia Phillies
2003	Billy Sadler Brian Wilson Bo Pettit Jake Tompkins Jon Zeringue	RHP RHP RHP RHP OF	6th 24th 29th 32nd 2nd	San Francisco Giants San FranciscoGiants Minnesota Twins Philadelphia Phillies Arizona Diamondbacks
	Billy Sadler Brian Wilson Bo Pettit Jake Tompkins Jon Zeringue J.C. Holt	RHP RHP RHP OF OF	6th 24th 29th 32nd 2nd 3rd	San Francisco Giants San FranciscoGiants Minnesota Twins Philadelphia Phillies Arizona Diamondbacks Atlanta Braves
	Billy Sadler Brian Wilson Bo Pettit Jake Tompkins Jon Zeringue J.C. Holt Nate Bumstead	RHP RHP RHP OF OF RHP	6th 24th 29th 32nd 2nd 3rd 32nd	San Francisco Giants San FranciscoGiants Minnesota Twins Philadelphia Phillies Arizona Diamondbacks Atlanta Braves Detroit Tigers
2004	Billy Sadler Brian Wilson Bo Pettit Jake Tompkins Jon Zeringue J.C. Holt Nate Bumstead Blake Gill	RHP RHP RHP OF OF RHP INF	6th 24th 29th 32nd 2nd 3rd 32nd 37th	San Francisco Giants San FranciscoGiants Minnesota Twins Philadelphia Phillies Arizona Diamondbacks Atlanta Braves Detroit Tigers Cleveland Indians
	Billy Sadler Brian Wilson Bo Pettit Jake Tompkins Jon Zeringue J.C. Holt Nate Bumstead Blake Gill Ryan Patterson	RHP RHP RHP OF OF RHP INF OF	6th 24th 29th 32nd 2nd 3rd 32nd 37th 4th	San Francisco Giants San FranciscoGiants Minnesota Twins Philadelphia Phillies Arizona Diamondbacks Atlanta Braves Detroit Tigers Cleveland Indians Toronto Blue Jays
2004	Billy Sadler Brian Wilson Bo Pettit Jake Tompkins Jon Zeringue J.C. Holt Nate Bumstead Blake Gill Ryan Patterson Greg Smith	RHP RHP RHP OF OF RHP INF OF LHP	6th 24th 29th 32nd 2nd 3rd 32nd 37th 4th 6th	San Francisco Giants San FranciscoGiants Minnesota Twins Philadelphia Phillies Arizona Diamondbacks Atlanta Braves Detroit Tigers Cleveland Indians Toronto Blue Jays Arizona Diamondbacks
2004	Billy Sadler Brian Wilson Bo Pettit Jake Tompkins Jon Zeringue J.C. Holt Nate Bumstead Blake Gill Ryan Patterson Greg Smith Nick Stavinoha	RHP RHP RHP OF OF RHP INF OF LHP OF	6th 24th 29th 32nd 2nd 3rd 32nd 37th 4th 6th 7th	San Francisco Giants San FranciscoGiants Minnesota Twins Philadelphia Phillies Arizona Diamondbacks Atlanta Braves Detroit Tigers Cleveland Indians Toronto Blue Jays Arizona Diamondbacks St. Louis Cardinals
2004	Billy Sadler Brian Wilson Bo Pettit Jake Tompkins Jon Zeringue J.C. Holt Nate Bumstead Blake Gill Ryan Patterson Greg Smith Nick Stavinoha Clay Harris	RHP RHP RHP OF OF RHP INF OF LHP OF INF	6th 24th 29th 32nd 3rd 3rd 37th 4th 6th 7th 9th	San Francisco Giants San FranciscoGiants Minnesota Twins Philadelphia Phillies Arizona Diamondbacks Atlanta Braves Detroit Tigers Cleveland Indians Toronto Blue Jays Arizona Diamondbacks St. Louis Cardinals Philadelphia Phillies
2004	Billy Sadler Brian Wilson Bo Pettit Jake Tompkins Jon Zeringue J.C. Holt Nate Bumstead Blake Gill Ryan Patterson Greg Smith Nick Stavinoha	RHP RHP RHP OF OF RHP INF OF LHP OF	6th 24th 29th 32nd 2nd 3rd 32nd 37th 4th 6th 7th	San Francisco Giants San FranciscoGiants Minnesota Twins Philadelphia Phillies Arizona Diamondbacks Atlanta Braves Detroit Tigers Cleveland Indians Toronto Blue Jays Arizona Diamondbacks St. Louis Cardinals
2004	Billy Sadler Brian Wilson Bo Pettit Jake Tompkins Jon Zeringue J.C. Holt Nate Bumstead Blake Gill Ryan Patterson Greg Smith Nick Stavinoha Clay Harris	RHP RHP RHP OF OF RHP INF OF LHP OF INF	6th 24th 29th 32nd 3rd 3rd 37th 4th 6th 7th 9th	San Francisco Giants San FranciscoGiants Minnesota Twins Philadelphia Phillies Arizona Diamondbacks Atlanta Braves Detroit Tigers Cleveland Indians Toronto Blue Jays Arizona Diamondbacks St. Louis Cardinals Philadelphia Phillies
2004	Billy Sadler Brian Wilson Bo Pettit Jake Tompkins Jon Zeringue J.C. Holt Nate Bumstead Blake Gill Ryan Patterson Greg Smith Nick Stavinoha Clay Harris Matt Liuzza	RHP RHP RHP OF OF INF OF LHP OF INF C	6th 24th 29th 32nd 3rd 37td 37th 4th 6th 7th 9th 30th	San Francisco Giants San FranciscoGiants Minnesota Twins Philadelphia Phillies Arizona Diamondbacks Atlanta Braves Detroit Tigers Cleveland Indians Toronto Blue Jays Arizona Diamondbacks St. Louis Cardinals Philadelphia Phillies Chicago Cubs
2004	Billy Sadler Brian Wilson Bo Pettit Jake Tompkins Jon Zeringue J.C. Holt Nate Bumstead Blake Gill Ryan Patterson Greg Smith Nick Stavinoha Clay Harris Matt Liuzza Jason Determann	RHP RHP RHP OF RHP INF OF LHP OF INF C LHP	6th 24th 29th 32nd 3rd 32nd 37th 4th 6th 7th 9th 30th 35th	San Francisco Giants San FranciscoGiants Minnesota Twins Philadelphia Phillies Arizona Diamondbacks Atlanta Braves Detroit Tigers Cleveland Indians Toronto Blue Jays Arizona Diamondbacks St. Louis Cardinals Philadelphia Phillies Chicago Cubs Boston Red Sox
2004	Billy Sadler Brian Wilson Bo Pettit Jake Tompkins Jon Zeringue J.C. Holt Nate Bumstead Blake Gill Ryan Patterson Greg Smith Nick Stavinoha Clay Harris Matt Liuzza Jason Determann Will Harris Matt Liuzza	RHP RHP RHP OF OF RHP INF OF LHP OF LHP C LHP RHP C	6th 24th 29th 32nd 3rd 32nd 37th 4th 6th 7th 9th 30th 35th 9th 19th	San Francisco Giants San FranciscoGiants Minnesota Twins Philadelphia Phillies Arizona Diamondbacks Atlanta Braves Detroit Tigers Cleveland Indians Toronto Blue Jays Arizona Diamondbacks St. Louis Cardinals Philadelphia Phillies Chicago Cubs Boston Red Sox Colorado Rockies Toronto Blue Jays
2004 2005 2006	Billy Sadler Brian Wilson Bo Pettit Jake Tompkins Jon Zeringue J.C. Holt Nate Bumstead Blake Gill Ryan Patterson Greg Smith Nick Stavinoha Clay Harris Matt Liuzza Jason Determann Will Harris Matt Liuzza Edgar Ramirez	RHP RHP RHP OF OF RHP INF OF LHP OF LHP C RHP C RHP	6th 24th 29th 32nd 3rd 32nd 37th 4th 6th 7th 9th 35th 9th 19th 36th	San Francisco Giants San FranciscoGiants Minnesota Twins Philadelphia Phillies Arizona Diamondbacks Atlanta Braves Detroit Tigers Cleveland Indians Toronto Blue Jays Arizona Diamondbacks St. Louis Cardinals Philadelphia Phillies Chicago Cubs Boston Red Sox Colorado Rockies Toronto Blue Jays New York Mets
2004	Billy Sadler Brian Wilson Bo Pettit Jake Tompkins Jon Zeringue J.C. Holt Nate Bumstead Blake Gill Ryan Patterson Greg Smith Nick Stavinoha Clay Harris Matt Liuzza Jason Determann Will Harris Matt Liuzza Edgar Ramirez Charlie Furbush	RHP RHP RHP OF OF RHP INF OF LHP OF LHP C RHP C RHP LHP	6th 24th 29th 32nd 2nd 3rd 32nd 37th 4th 6th 7th 9th 30th 35th 9th 19th 36th 4th	San Francisco Giants San FranciscoGiants Minnesota Twins Philadelphia Phillies Arizona Diamondbacks Atlanta Braves Detroit Tigers Cleveland Indians Toronto Blue Jays Arizona Diamondbacks St. Louis Cardinals Philadelphia Phillies Chicago Cubs Boston Red Sox Colorado Rockies Toronto Blue Jays New York Mets Detroit Tigers
2004 2005 2006 2007	Billy Sadler Brian Wilson Bo Pettit Jake Tompkins Jon Zeringue J.C. Holt Nate Bumstead Blake Gill Ryan Patterson Greg Smith Nick Stavinoha Clay Harris Matt Liuzza Jason Determann Will Harris Matt Liuzza Edgar Ramirez Charlie Furbush J.T. Wise	RHP RHP RHP OF OF RHP INF OF LHP OF INF C LHP C RHP C RHP LHP INF	6th 24th 29th 32nd 2nd 3rd 32nd 37th 4th 6th 7th 9th 30th 35th 9th 30th 35th 9th 36th 4th 4th	San Francisco Giants San FranciscoGiants Minnesota Twins Philadelphia Phillies Arizona Diamondbacks Atlanta Braves Detroit Tigers Cleveland Indians Toronto Blue Jays Arizona Diamondbacks St. Louis Cardinals Philadelphia Phillies Chicago Cubs Boston Red Sox Colorado Rockies Toronto Blue Jays New York Mets Detroit Tigers Oakland Athletics
2004 2005 2006	Billy Sadler Brian Wilson Bo Pettit Jake Tompkins Jon Zeringue J.C. Holt Nate Bumstead Blake Gill Ryan Patterson Greg Smith Nick Stavinoha Clay Harris Matt Liuzza Jason Determann Will Harris Matt Liuzza Edgar Ramirez Charlie Furbush J.T. Wise Ryan Verdugo	RHP RHP RHP OF RHP INF OF LHP OF LHP C LHP C RHP C RHP C RHP LHP INF LHP	6th 24th 29th 32nd 3rd 32nd 37th 4th 6th 9th 35th 9th 19th 36th 4th 4th 6th 7th 9th 35th 9th 19th 36th 4th 45th 9th	San Francisco Giants San FranciscoGiants Minnesota Twins Philadelphia Phillies Arizona Diamondbacks Atlanta Braves Detroit Tigers Cleveland Indians Toronto Blue Jays Arizona Diamondbacks St. Louis Cardinals Philadelphia Phillies Chicago Cubs Boston Red Sox Colorado Rockies Toronto Blue Jays New York Mets Detroit Tigers Oakland Athletics San Francisco Giants
2004 2005 2006 2007	Billy Sadler Brian Wilson Bo Pettit Jake Tompkins Jon Zeringue J.C. Holt Nate Bumstead Blake Gill Ryan Patterson Greg Smith Nick Stavinoha Clay Harris Matt Liuzza Jason Determann Will Harris Matt Liuzza Edgar Ramirez Charlie Furbush J.T. Wise Ryan Verdugo Matt Clark	RHP RHP RHP OF OF RHP INF OF LHP OF LHP C RHP C RHP C RHP LHP INF LHP 1B	6th 24th 29th 32nd 3rd 32nd 37th 4th 6th 7th 30th 35th 9th 19th 36th 4th 4th 9th 19th 36th 4th 4th 9th 19th 36th 4th 4th 4th 4th 4th 4th 4th 4th 4th 12th	San Francisco Giants San Francisco Giants Minnesota Twins Philadelphia Phillies Arizona Diamondbacks Atlanta Braves Detroit Tigers Cleveland Indians Toronto Blue Jays Arizona Diamondbacks St. Louis Cardinals Philadelphia Phillies Chicago Cubs Boston Red Sox Colorado Rockies Toronto Blue Jays New York Mets Detroit Tigers Oakland Athletics San Francisco Giants San Diego Padres
2004 2005 2006 2007	Billy Sadler Brian Wilson Bo Pettit Jake Tompkins Jon Zeringue J.C. Holt Nate Bumstead Blake Gill Ryan Patterson Greg Smith Nick Stavinoha Clay Harris Matt Liuzza Jason Determann Will Harris Matt Liuzza Edgar Ramirez Charlie Furbush J.T. Wise Ryan Verdugo Matt Clark Louis Coleman	RHP RHP RHP OF OF RHP INF OF LHP OF LHP C RHP C RHP LHP INF LHP INF LHP INF	6th 24th 29th 32nd 3rd 3rd 32nd 37th 4th 6th 7th 9th 35th 9th 19th 36th 4th 4th 9th 19th 36th 9th 12th 14th	San Francisco Giants San FranciscoGiants Minnesota Twins Philadelphia Phillies Arizona Diamondbacks Atlanta Braves Detroit Tigers Cleveland Indians Toronto Blue Jays Arizona Diamondbacks St. Louis Cardinals Philadelphia Phillies Chicago Cubs Boston Red Sox Colorado Rockies Toronto Blue Jays New York Mets Detroit Tigers Oakland Athletics San Francisco Giants San Diego Padres Washington Nationals
2004 2005 2006 2007	Billy Sadler Brian Wilson Bo Pettit Jake Tompkins Jon Zeringue J.C. Holt Nate Bumstead Blake Gill Ryan Patterson Greg Smith Nick Stavinoha Clay Harris Matt Liuzza Jason Determann Will Harris Matt Liuzza Edgar Ramirez Charlie Furbush J.T. Wise Ryan Verdugo Matt Clark Louis Coleman Blake Martin	RHP RHP RHP OF OF RHP INF OF LHP OF LHP C RHP C RHP LHP INF LHP IB RHP LHP	6th 24th 29th 32nd 3rd 3rd 32nd 37th 4th 6th 7th 9th 35th 9th 19th 36th 4th 4th 12th 14th 17th	San Francisco Giants San FranciscoGiants Minnesota Twins Philadelphia Phillies Arizona Diamondbacks Atlanta Braves Detroit Tigers Cleveland Indians Toronto Blue Jays Arizona Diamondbacks St. Louis Cardinals Philadelphia Phillies Chicago Cubs Boston Red Sox Colorado Rockies Toronto Blue Jays New York Mets Detroit Tigers Oakland Athletics San Francisco Giants San Diego Padres Washington Nationals Minnesota Twins
2004 2005 2006 2007	Billy Sadler Brian Wilson Bo Pettit Jake Tompkins Jon Zeringue J.C. Holt Nate Bumstead Blake Gill Ryan Patterson Greg Smith Nick Stavinoha Clay Harris Matt Liuzza Jason Determann Will Harris Matt Liuzza Edgar Ramirez Charlie Furbush J.T. Wise Ryan Verdugo Matt Clark Louis Coleman Blake Martin Jared Bradford	RHP RHP RHP OF OF RHP INF OF LHP OF LHP C RHP C RHP LHP INF LHP IB RHP LHP RHP	6th 24th 29th 32nd 3rd 3rd 32nd 37th 4th 6th 7th 9th 35th 9th 19th 36th 4th 45th 9th 12th 14th 17th 18th	San Francisco Giants San Francisco Giants Minnesota Twins Philadelphia Phillies Arizona Diamondbacks Atlanta Braves Detroit Tigers Cleveland Indians Toronto Blue Jays Arizona Diamondbacks St. Louis Cardinals Philadelphia Phillies Chicago Cubs Boston Red Sox Colorado Rockies Toronto Blue Jays New York Mets Detroit Tigers Oakland Athletics San Francisco Giants San Diego Padres Washington Nationals Minnesota Twins St. Louis Cardinals
2004 2005 2006 2007	Billy Sadler Brian Wilson Bo Pettit Jake Tompkins Jon Zeringue J.C. Holt Nate Bumstead Blake Gill Ryan Patterson Greg Smith Nick Stavinoha Clay Harris Matt Liuzza Jason Determann Will Harris Matt Liuzza Edgar Ramirez Charlie Furbush J.T. Wise Ryan Verdugo Matt Clark Louis Coleman Blake Martin	RHP RHP RHP OF OF RHP INF OF LHP OF LHP C RHP C RHP LHP INF LHP IB RHP LHP	6th 24th 29th 32nd 3rd 3rd 32nd 37th 4th 6th 7th 9th 35th 9th 19th 36th 4th 4th 12th 14th 17th	San Francisco Giants San FranciscoGiants Minnesota Twins Philadelphia Phillies Arizona Diamondbacks Atlanta Braves Detroit Tigers Cleveland Indians Toronto Blue Jays Arizona Diamondbacks St. Louis Cardinals Philadelphia Phillies Chicago Cubs Boston Red Sox Colorado Rockies Toronto Blue Jays New York Mets Detroit Tigers Oakland Athletics San Francisco Giants San Diego Padres Washington Nationals Minnesota Twins
2004 2005 2006 2007	Billy Sadler Brian Wilson Bo Pettit Jake Tompkins Jon Zeringue J.C. Holt Nate Bumstead Blake Gill Ryan Patterson Greg Smith Nick Stavinoha Clay Harris Matt Liuzza Jason Determann Will Harris Matt Liuzza Edgar Ramirez Charlie Furbush J.T. Wise Ryan Verdugo Matt Clark Louis Coleman Blake Martin Jared Bradford	RHP RHP RHP OF OF RHP INF OF LHP OF LHP C RHP C RHP LHP INF LHP IB RHP LHP RHP	6th 24th 29th 32nd 3rd 3rd 32nd 37th 4th 6th 7th 9th 35th 9th 19th 36th 4th 45th 9th 12th 14th 17th 18th	San Francisco Giants San Francisco Giants Minnesota Twins Philadelphia Phillies Arizona Diamondbacks Atlanta Braves Detroit Tigers Cleveland Indians Toronto Blue Jays Arizona Diamondbacks St. Louis Cardinals Philadelphia Phillies Chicago Cubs Boston Red Sox Colorado Rockies Toronto Blue Jays New York Mets Detroit Tigers Oakland Athletics San Francisco Giants San Diego Padres Washington Nationals Minnesota Twins St. Louis Cardinals
2004 2005 2006 2007	Billy Sadler Brian Wilson Bo Pettit Jake Tompkins Jon Zeringue J.C. Holt Nate Bumstead Blake Gill Ryan Patterson Greg Smith Nick Stavinoha Clay Harris Matt Liuzza Jason Determann Will Harris Matt Liuzza Edgar Ramirez Charlie Furbush J.T. Wise Ryan Verdugo Matt Clark Louis Coleman Blake Martin Jared Bradford Michael Hollander	RHP RHP RHP OF OF RHP INF OF LHP OF LHP C RHP C RHP LHP INF LHP 1B RHP LHP INF	6th 24th 29th 32nd 3rd 32nd 32nd 37th 4th 6th 7th 9th 19th 36th 4th 45th 9th 12th 14th 17th 18th 20th	San Francisco Giants San FranciscoGiants Minnesota Twins Philadelphia Phillies Arizona Diamondbacks Atlanta Braves Detroit Tigers Cleveland Indians Toronto Blue Jays Arizona Diamondbacks St. Louis Cardinals Philadelphia Phillies Chicago Cubs Boston Red Sox Colorado Rockies Toronto Blue Jays New York Mets Detroit Tigers Oakland Athletics San Francisco Giants San Diego Padres Washington Nationals Minnesota Twins St. Louis Cardinals Texas Rangers
2004 2005 2006 2007 2008	Billy Sadler Brian Wilson Bo Pettit Jake Tompkins Jon Zeringue J.C. Holt Nate Bumstead Blake Gill Ryan Patterson Greg Smith Nick Stavinoha Clay Harris Matt Liuzza Jason Determann Will Harris Matt Liuzza Edgar Ramirez Charlie Furbush J.T. Wise Ryan Verdugo Matt Clark Louis Coleman Blake Martin Jared Bradford Michael Hollander Jordan Brown	RHP RHP RHP OF RHP INF OF LHP OF LHP C LHP C RHP C RHP LHP INF LHP 1B RHP LHP INF RHP INF RHP	6th 24th 29th 32nd 3rd 32nd 37th 4th 6th 9th 35th 9th 19th 36th 4th 4th 9th 19th 36th 4th 45th 9th 12th 14th 17th 18th 20th 39th	San Francisco Giants San FranciscoGiants Minnesota Twins Philadelphia Phillies Arizona Diamondbacks Atlanta Braves Detroit Tigers Cleveland Indians Toronto Blue Jays Arizona Diamondbacks St. Louis Cardinals Philadelphia Phillies Chicago Cubs Boston Red Sox Colorado Rockies Toronto Blue Jays New York Mets Detroit Tigers Oakland Athletics San Francisco Giants San Diego Padres Washington Nationals Minnesota Twins St. Louis Cardinals Texas Rangers Chicago Cubs
2004 2005 2006 2007 2008	Billy Sadler Brian Wilson Bo Pettit Jake Tompkins Jon Zeringue J.C. Holt Nate Bumstead Blake Gill Ryan Patterson Greg Smith Nick Stavinoha Clay Harris Matt Liuzza Jason Determann Will Harris Matt Liuzza Edgar Ramirez Charlie Furbush J.T. Wise Ryan Verdugo Matt Clark Louis Coleman Blake Martin Jared Bradford Michael Hollander Jordan Brown	RHP RHP RHP OF OF RHP INF OF LHP OF LHP C RHP C RHP LHP INF LHP 1B RHP LHP INF RHP C RHP OF	6th 24th 29th 32nd 3rd 32nd 37th 4th 6th 9th 30th 35th 9th 19th 36th 4th 4th 9th 19th 36th 4th 4th 4th 20th 39th 1st	San Francisco Giants San FranciscoGiants Minnesota Twins Philadelphia Phillies Arizona Diamondbacks Atlanta Braves Detroit Tigers Cleveland Indians Toronto Blue Jays Arizona Diamondbacks St. Louis Cardinals Philadelphia Phillies Chicago Cubs Boston Red Sox Colorado Rockies Toronto Blue Jays New York Mets Detroit Tigers Oakland Athletics San Francisco Giants San Diego Padres Washington Nationals Minnesota Twins St. Louis Cardinals Texas Rangers Chicago Cubs

	Ryan Schimpf	INF	5th	Toronto Blue Jays
	Blake Dean	OF	10th	Minnesota Twins
	Sean Ochinko	C	11th	Toronto Blue Jays
2010	Anthony Ranaudo	RHP	Comp A	Boston Red Sox
	Micah Gibbs	C	3rd	Chicago Cubs
	Leon Landry	OF	3rd	Los Angeles Dodgers
	Austin Ross	RHP	8th	Milwaukee Brewers
	Blake Dean	1B	8th	Los Angeles Dodgers
	Johnny Dishon	OF	42nd	Milwaukee Brewers
	Chad Jones	OF/LHP	50th	Milwaukee Brewers
2011	Mikie Mahtook Tyler Jones Matty Ott Ben Alsup Austin Nola Raph Rhymes Tyler Hanover	OF RHP RHP SS OF INF	1st 11th 13th 18th 31st 40th 40th	Tampa Bay Rays Minnesota Twins Boston Red Sox Colorado Rockies Toronto Blue Jays Pittsburgh Pirates New York Yankees
2012	Kevin Gausman	RHP	1st	Baltimore Orioles
	Austin Nola	SS	5th	Miami Marlins
	Nick Goody	RHP	6th	New York Yankees
	Raph Rhymes	OF	30th	New York Yankees
	Tyler Hanover	INF	33rd	Detroit Tigers
2013	Ryan Eades JaCoby Jones Mason Katz Nick Rumbelow Will LaMarche Chad Jones Ty Ross Chris Cotton Raph Rhymes Christian Ibarra	RHP OF INF RHP LHP C LHP OF INF	2nd 3rd 4th 7th 9th 12th 12th 14th 15th 32nd	Minnesota Twins Pittsburgh Pirates St. Louis Cardinals New York Yankees Detroit Tigers Cincinnati Reds San Francisco Giants Houston Astros Detroit Tigers Pittsburgh Pirates
2014	Aaron Nola	RHP	1st	Philadelphia Phillies
	Tyler Moore	INF	6th	New York Mets
	Joe Broussard	RHP	15th	Los Angeles Dodgers
	Sean McMullen	OF	30th	Houston Astros
	Nate Fury	RHP	36th	Detroit Tigers
2015	Alex Bregman	SS	1st	Houston Astros
	Andrew Stevenson	OF	2nd	Washington Nationals
	Kade Scivicque	C	4th	Detroit Tigers
	Jared Foster	INF	5th	Los Angeles Angels
	Zac Person	LHP	9th	Houston Astros
	Mark Laird	OF	9th	Philadelphia Phillies
	Conner Hale	INF	9th	Seattle Mariners
	Chris Chinea	1B	17th	St. Louis Cardinals



Paul Byrd recorded 108 career wins in 13 MLB seasons.

LSU in the Major League Draft

OF

LHP

RHP

INF

RHP

1B

RHP

INF

RHP

0F

INF

INF

LHP

RHP

RHP

С

2nd

14th

15th

18th

24th

26th

27th

32nd

1st

2nd

4th

4th

9th

9th

18th

25th

2016	Jake Fraley
	Jared Poche'
	Jesse Stallings
	Cole Freeman
	Riley Smith
	Greg Deichmann
	Parker Bugg
	Kramer Robertson
2017	Alex Lange
	Greg Deichmann
	Cole Freeman
	Kramer Robertson
	Michael Papierski
	Jared Poche
	Hunter Kiel
	Doug Norman

Tampa Bay Rays San Diego Padres Cincinnati Reds Los Angeles Dodgers Arizona Diamondbacks Minnesota Twins Miami Marlins **Cleveland Indians** Chicago Cubs **Oakland Athletics** Washington Nationals St. Louis Cardinals Houston Astros **Oakland Athletics** Chicago White Sox Cincinnati Reds

LSU Draft Summary

LSU players have been selected in the MLB Draft on 190 occasions - 91 pitchers and 99 position players - since 1984, an average of over five players per season. LSU has produced 16 first-round picks in the past 29 seasons.



Alex Bregman was the No. 2 overall choice in the 2016 MLB Draft.



Ryan Schimpf debuted with the San Diego Padres in 2016.



Aaron Nola was a first-round selection in 2014.



LSU produced billboards that were displayed in Denver to recognize DJ LeMahieu's 2016 MLB batting title with the Colorado Rockies.



JaCoby Jones made his first major league appearance in 2016.





LSU's profound success in Olympic competition began in 1988, when head coach Skip Bertman and right-hander Ben McDonald helped lead the United States to the gold medal in Seoul, South Korea. Bertman served as the pitching coach of the 1988 U.S. squad, and McDonald pitched the Americans to complete-game victories over Korea and Puerto Rico. In the two wins, McDonald allowed just two earned runs in 18 innings, recording 17 strikeouts and four walks.

Reliever Rick Greene, LSU's all-time saves leader (29), continued the Tigers' Olympic tradition by pitching for the 1992 U.S. squad which competed in Barcelona, Spain. The '92 team, however, failed to advance to the medal round.

Skip Bertman served as head coach of the 1996 United States Olympic team, guiding the Americans to the bronze medal in Atlanta. LSU standouts Warren Morris (second base) and Jason Williams (shortstop) were the starting middle infielders for Team USA, which defeated Nicaragua for the bronze medal in Atlanta's Fulton County Stadium. Morris and Williams each enjoyed a spectacular summer of 1996 which culminated in the bronze-medal triumph. Morris was Team USA's leading hitter at the Olympics, batting .409 (9-for 22) in nine games with one double, five homers, 11 RBI and 10 runs. Williams hit .367 (11-for-30) with three homers, nine RBI and 10 runs.

Team USA's '96 pre-Olympic tour was highlighted by a stop at LSU's Alex Box Stadium on June 20. The game served as a homecoming for Bertman, Morris and Williams, as the Americans defeated Australia, 11-6, before a standing-room only crowd of 6,926.

LSU right-hander Kurt Ainsworth pitched the U.S. to two wins at the 2000 Olympics in Sydney, Australia, en route to the gold medal. Ainsworth defeated Holland and Australia with a pair of dominating performances. In the victories, Ainsworth worked a total of 11.2 innings, allowing just two earned runs on 10 hits with three walks and 10 strikeouts.



Ben McDonald 1988 U.S. Olympic Gold Medalist




Rick Greene 1992 U.S. Olympian



Skip Bertman 1996 U.S. Olympic Head Coach Bronze Medalist



Warren Morris 1996 U.S. Olympic Bronze Medalist



Jason Williams 1996 U.S. Olympic Bronze Medalist



Kurt Ainsworth 2000 U.S. Olympic Gold Medalist



2018 OUTLOOK

Lettermen Returning/Lost:	16/16
Pos. Players w/Starting Experience	
Returning/Lost:	8/8
Pitchers Returning/Lost:	8/8
Newcomers:	17
(11 high school players; 6 JUCO tr	ansfers)

LSU is ranked as high as No. 9 in the 2018 preseason polls, marking the seventh straight year the Tigers will begin the year among the Top 10 teams in the nation. LSU coach Paul Mainieri, a four-time National Coach of the Year, welcomes the expectations and challenges assigned to a preseason Top 10 club.

"To see 'LSU' as the 10th ranked team in the country going into the season is exciting, however, we are not satisfied with that ranking. It just means we only have nine spots to go to get to where we want to be, which is No. 1," said Mainieri, who has directed the Tigers to one national championship, five College World Series appearances, four SEC overall titles, six SEC division titles and six SEC tournament championships in 11 seasons. "We realize that nothing will be handed to us. It will take an unbelievable amount of hustle and hard work, a tough attitude, unwavering confidence, and clutch play for us to achieve our goals."

LSU is the nation's leader in wins (301) over the past six years, and the Tigers are the only team in the country to have earned an NCAA Tournament National Seed in each of the last six seasons (2012-17). Last season, the Tigers won five separate championships – the SEC regular-season title, the SEC Tournament title, the SEC Western Division championship, an NCAA Regional title and an NCAA Super Regional championship. The Tigers advanced all the way to the College World Series Finals and finished as the 2017 national runners-up.

Mainieri is eager to mold the 2018 club into another national championship contender. "This will be a unique season for us in the sense that if you have a 32-man roster with 17 new players, literally more than half of your entire roster will be brand new," Mainieri explained. "We have a lot of work to do, and we won't enter the season as highly-touted as we were last year. I feel very confident about this group, though, and I'm really looking forward to working with them."

LSU returns six players who filled everyday starting roles on last season's College World Series runners-up team, including junior outfielder Antoine Duplantis, sophomore outfielder Zach Watson, sophomore shortstop Josh Smith, senior outfielder/DH Beau Jordan, sophomore third baseman Jake Slaughter and senior catcher/first baseman Nick Coomes. The Tigers are bolstered by the return of junior first baseman Bryce Jordan, a 2016 All-SEC designated hitter that missed the 2017 season due to a knee injury, and junior infielder Chris Reid is another returning player with starting experience.

On the mound, LSU will have to replace its entire weekend starting pitching rotation as Alex Lange and Jared Poche' have moved on to professional baseball, and right-hander Eric Walker, a 2017 Freshman All-American, will be sidelined in 2018 after undergoing Tommy John surgery.

Junior right-hander Caleb Gilbert (7-1, 2.16 ERA in 2017) and sophomore right-hander Zack Hess (7-1, 3.12 ERA, four saves in 2017) are the top returning members of the LSU staff, which also includes veteran pitchers Austin Bain, Nick Bush, Matthew Beck, Todd Peterson and Will Reese. The Tigers' talented group of 17 newcomers consists of 11 pitchers and six position players. The class contains four players that were selected in the 2018 MLB Draft – right-handed pitcher AJ Labas, right-handed pitcher Cam Sanders, outfielder/left-handed pitcher Daniel Cabrera and right-handed pitcher Nick Storz. Other new players to watch include catcher Hunter Feduccia, infielders Hal Hughes, Brandt Broussard and Nick Webre, and pitchers Ma'Khail Hilliard and Devin Fontenot.

Antoine Duplantis

The class was rated as high as No. 5 in the nation in the annual recruiting rankings.

"With 11 new pitchers and two new catchers on the roster, our two biggest priorities going are determining who will fill roles on the mound and behind the plate," Mainieri said. "Our expectation will be, as it always is at LSU, to have our team in position to play for championships at the end of the year."



Zach Watson



PREVIEW

PREVIEW

PRIMARY RETURNING POSITION STARTERS

PLAYER	POS.	CLEXP.	B/T	AVG.	HR	RBI	NOTABLE
Zach Watson	OF	So1L	R/R	.317	9	37	2017 Freshman All-American
Antoine Duplantis	OF	Jr2L	L/L	.316	2	61	2017 CWS All-Tournament Team
Josh Smith	INF	So1L	L/R	.281	5	48	2017 Freshman All-American
Bryce Jordan*	DH	Jr2L	R/R	.293	5	33	*2016 stats listed; missed '17 season due to injury
Beau Jordan	OF	Sr2L	R/R	.268	4	29	1 HR, 4 RBI in 2017 College World Series
Jake Slaughter	INF	So1L	R/R	.257	5	26	1 HR. 3 RBI in 2017 College World Series

SCHOOL) Parkview Baptist HS)

LSU-Eunice) eurlings Catholic HS)

rman North HS)

TOP NEWCOMERS—POSITION PLAYERS

PLAYER	POS.	EXP.	B/T	HOMETOWN (2017 SCHOOL)
Daniel Cabrera	OF	Fr.	L/L	Baton Rouge, La. (Parkview Bap
Hunter Feduccia	C	Jr.	L/R	Lake Charles, La. (LSU-Eunice)
Nick Webre	INF/OF	Fr.	L/R	Youngsville, La. (Teurlings Catho
Brandt Broussard	INF	Jr.	R/R	Baton Rouge, La. (Delgado CC)
Hal Hughes	INF	Fr.	R/R	Norman, Okla. (Norman North HS

PRIMARY STARTING POSITION PLAYER LOST

PLAYER	POS.	CLEXP.	B/T	AVG.	HR	RBI	NOTABLE
Cole Freeman	2B	2L	R/R	.315	2	41	4th-round draft choice of Washington Nationals
Greg Deichmann	OF	3L	L/R	.308	19	73	2nd-round draft choice of Oakland Athletics
Kramer Robertson	SS	4L	R/R	.307	8	43	4th-round draft choice of St. Louis Cardinals
Michael Papierski	C	3L	S/R	.256	11	39	9th-round draft choice of Houston Astros

Position Players

The LSU outfield is led by junior rightfielder Antoine Duplantis, who begins his third season in the Tigers' starting lineup. The Lafayette, La., native, batted .316 (90-for-285) last season with 14 doubles, two triples, two homers, 61 RBI, 50 runs and 19 stolen bases. He was named to the 2017 College World Series All-Tournament Team and to the SEC All-Tournament Team, and he was LSU's leading hitter in the Tigers' 16 postseason games, batting .333 (22-for-66) with three doubles, one homer, 13 RBI, nine runs and three steals. Duplantis finished No. 2 in the SEC in stolen bases with 19. No. 4 in base hits with 90 and No. 8 in RBI with 61.

Sophomore Zach Watson returns as the Tigers' starting centerfielder after a stellar freshman season in which he batted a team-best .317 (70-for-221) with nine doubles, three triples, nine homers, 37 RBI, 42 runs and 12 stolen bases. Watson, a Freshman All-American, was LSU's leading hitter in NCAA Tournament games, batting .333 (16-for-48) with one double, five homers, 10 RBI, 12 runs and four steals. He was voted to the 2017 College World Series All-Tournament squad after batting .346 (9-for-26) in seven games with one double, one homer, two RBI, five runs and two steals

Freshman Daniel Cabrera, a product of Parkview Baptist High School in Baton Rouge, La., is the leading candidate for the starting leftfielder role. Cabrera, selected in last summer's MLB Draft by the San Diego Padres, enjoyed a spectacular summer in the Cal Ripken Collegiate League, batting .339 with seven doubles, three homers, 21 RBI, 22 runs and 11 stolen bases.

Senior Beau Jordan, who has started 111 games as an outfielder/DH over the past two seasons, will contend for significant playing time. He batted .268 (45-for-168) last season with seven doubles, four homers, 29 RBI and 30 runs and provided four hits in the College World Series, including one double, one homer and four RBI. Jordan's CWS home run – a solo shot – came in LSU's 6-1 semifinal win over Oregon State, a game in which he also doubled and scored two runs.

Freshman Nick Webre, a product of Teurlings Catholic High School in Lafayette, La., should also make an impact in the outfield after a productive

summer in the Prospect Collegiate League, where he hit 324 (58-for-179) with nine doubles, nine homers, 40 RBI, 47 runs and 20 stolen bases.

Sophomore Josh Smith, who earned Freshman All-America honors last season at third base, takes over the starting shortstop role in 2018. Smith, a member of the SEC All-Defensive Team, batted .281 (68-for-242) on the year with 16 doubles, five homers, 52 runs, 48 RBI and five steals. He collected five hits in the College World Series, including one double, one homer, three runs and five RBI.

Sophomore Jake Slaughter, who started 40 games at first base in 2017, will move to third base this season. Slaughter batted 257 (38-for-148) last year with five doubles, three homers, 26 RBI. 22 runs and two stolen bases ... He started four games in the College World Series and launched a three-run CWS homer versus Florida State in the Tigers' 7-4 win over the Seminoles.

Junior Bryce Jordan, who had to miss all of the 2017 season due to a knee injury, returns this season as the top contender for the starting job at first base. Jordan was a 2016 first-team all-SEC selection at designated hitter after batting .293 (55-for-188) with seven doubles, five homers, 33 RBI and 40 runs. He batted .333 (28-for-84) in SEC regular-season games with three doubles, four homers, 14 RBI and 18 runs, and he led the SEC in hit-by-pitch as he was struck 23 times.

Junior Brandt Broussard, a Baton Rouge native and a transfer from Delgado Community College in New Orleans, will likely begin the season as the starter at second base. Broussard. the son of LSU's 1986 CWS second baseman Burke Broussard, batted .429 with two home runs, 16 doubles, three triples and 15 stolen bases with a .531 on-base percentage last season at Delgado while committing only six errors during the year.

Excellent infield depth will be provided by junior Chris Reid, who has 50 career starts at LSU, and by freshman Hal Hughes, a product of Norman (Okla.) North High School.

Junior Hunter Feduccia, a Lake Charles, La., native who transferred from LSU-Eunice, projects as the Tigers' starting catcher. Feduccia batted .394 (65-for-165) in 2017 at LSU-E with 11 doubles, three triples, six homers, 47 RBI and nine steals.

2018 BASEBALL OFFICIAL YEARBOOK

Senior Nick Coomes will also contribute behind the plate after batting .303 (40-for-132) last season with seven doubles, two homers, 24 RBI, 20 runs and a .401 on-base percentage. Braden Doughty, a freshman from Denham Springs (La.) High School, brings quality depth to the catching corps.



Josh Smith



Beau Jordan

2018 Outlook

PRIMARY PITCHERS RETURNING

PLAYER	R/L	CLEXP.	W-L	ERA	IP	BB	SO	NOTABLE
Caleb Gilbert	R	Jr2L	7-1	2.16	58.1	12	67	5-0, 0.84 ERA in fin
Zack Hess	R	So1L	7-1	3.12	60.2	30	83	3 saves in 2017 Col
Todd Peterson	R	So1L	3-1	4.19	34.1	16	21	22 appearances, th

TOP NEWCOMERS - PITCHERS

PLAYER	R/L	CL.	HOMETOWN (2017 SCHOOL)
Cam Sanders	R	Jr.	Thibodaux, La. (Northwest Florida State CC)
Devin Fontenot	R	Fr.	The Woodlands, Texas (The Woodlands HS)
Ma'Khail Hilliard	R	Fr.	Central, La. (Central HS)
Brandon Nowak	L	Jr.	Chicago, III. (Oakton CC)

PLAYER	R/L	EXP.	W-L	ERA	SV	
Alex Lange	R	3L	10-5	2.97	0	
Jared Poche'	L	4L	12-4	3.17	0	
Harrison Marrison and		41	4 4	0 5 1	10	

nal 12 appearances ollege World Series hree starts in 2017

PLAYER	R/L	EXP.	W-L	ERA	SV	IP	BB	SO	NOTABLE
Alex Lange	R	3L	10-5	2.97	0	124.1	48	150	1st-round draft choice of Chicago Cubs
Jared Poche'	L	4L	12-4	3.17	0	113.2	39	76	9th-round draft choice of Oakland Athletics
Hunter Newman	R	4L	1-1	2.51	10	28.2	20	27	22 career saves at LSU

Pitchers

Junior right-hander Caleb Gilbert enters the season as the top candidate for the No. 1 weekend starting role. He appeared in 28 games (five starts) last season, posting a 7-1 mark and a 2.16 ERA in 58.1 innings with 12 walks, 67 strikeouts and a .190 opponent batting average. In his last 12 appearances of 2017, Gilbert was 5-0 with a 0.84 ERA in 32.2 innings while allowing three earned runs on 17 hits with seven walks and 36 strikeouts. He recorded a 4-0 mark and a 0.77 ERA in LSU's postseason games (five appearances, two starts), allowing just two earned runs in 23.1 innings with five walks and 26 strikeouts.

Gilbert is expected to be joined in the weekend rotation by sophomore right-hander Zack Hess, a 2017 Freshman All-American. Hess made a team-high 30 appearances (six starts) on the mound in 2017, posting a 7-1 record and a 3.12 ERA in 60.2 innings with 30 walks, 83 strikeouts,



Caleb Gilbert

four saves and a .182 opponent batting average. He worked the first two months of the season as the Tigers' mid-week starter, but moved to the bullpen in early April. Hess pitched brilliantly in the 2017 College World Series as a reliever, appearing in five of the Tigers' seven games while recording three saves and 11 strikeouts in seven innings.

Sophomore right-hander Todd Peterson is a candidate for the No. 3 position in the weekend starting rotation. Peterson appeared in 22 games (three starts) last season, posting a 3-1 mark and a 4.19 ERA in 34.1 innings with 16 walks and 21 strikeouts. He defeated Northwestern State on May 16 in his final start of the season, allowing just one run on four hits in five innings with six strikeouts.

Another strong contender for a weekend or mid-week starting role is



Zack Hess

junior right-hander Cam Sanders, the son of former Major League pitcher Scott Sanders. Cam Sanders was a 2017 MLB Draft selection by the San Diego Padres, and he recorded 59 strikeouts in 43 innings last season at Northwest Florida State College.

Freshmen right-handers Devin Fontenot and Ma'Khail Hilliard impressed the LSU staff during fall practice and could play significant relief roles this season. Fontenot, a product of The Woodlands, Texas, fired 207.2 innings in his career high school career, recording a 2.99 ERA with 57 walks and 265 strikeouts. Hilliard was the 2017 Baton Rouge Metro Area Player of the Year after leading Central High School to the Class 5A state championship.

LSU should also receive bullpen support from sophomore left-hander Nick Bush, who recorded 23 relief appearances last season, posting a 1-1 mark and a 3.75 ERA in 24.0 innings with 19 walks and 22 strikeouts. Senior right-hander Austin Bain is another accomplished reliever who has 120 strikeouts in 108.2 LSU career innings.

Freshman left-hander Daniel Cabrera, also the Tigers' projected starter in left field, should contend for mound appearances, as will freshman right-handers AJ Labas and Nick Storz, both MLB Draft selections that were affected by injuries in the fall.

The bullpen will be bolstered by more newcomers like junior lefthanders Brandon Nowak and Taylor Petersen, freshman left-hander John Kodros, junior right-hander Clay Moffitt and freshman right-handers Trent Vietmeier and Matt Schroer.

Sophomore right-handers Matthew Beck and Will Reese will lend veteran depth to the LSU staff.

2018 Depth Chart • Preseason Polls

Depth Chart

FIRST BAS	E				
25	Bryce Jordan	R-R	5-9	214	Jr.
13	Nick Coomes	R-R	5-11	202	Sr.
23	Nick Webre	L-R	5-10	193	Fr.
SECOND B	ASE				
16	Brandt Broussard	R-R	5-10	165	Jr.
3	Hal Hughes	R-R	5-11	171	Fr.
	-				
SHORTSTO	Р				
4	Josh Smith	L-R	5-10	174	So.
3	Hal Hughes	R-R	5-11	171	Fr.
	-				
THIRD BAS	SE				
5	Jake Slaughter	R-R	6-2	217	So.
17	Chris Reid	L-R	5-9	182	Jr.
3	Hal Hughes	R-R	5-11	171	Fr.
	Ū				
CATCHER					
7	Hunter Feduccia	L-R	6-2	196	Jr.
13	Nick Coomes	R-R	5-11	202	Sr.
20	Braden Doughty	R-R	6-1	175	Fr.
OUTFIELD	(POSITIONS TBD)				
8	Antoine Duplantis	L-L	5-11	182	Jr.
9	Zach Watson	S-R	6-0	164	So.
2	Daniel Cabrera	L-L	6-1	187	Fr.
24	Beau Jordan	R-R	5-9	214	Sr.
23	Nick Webre	L-R	5-10	193	Fr.
20			0 10	200	
DESIGNAT	ED HITTER				
24	Beau Jordan	R-R	5-9	214	Sr.
23	Nick Webre	L-R	5-10	193	Fr.
2	Daniel Cabrera	L-L	6-1	187	Fr.
-			• -	207	
PROIFCTE	D STARTING PITCHERS				
41	Caleb Gilbert	RH	6-2	200	Jr.
38	Zack Hess	RH	6-6	218	So.
43	Todd Peterson	RH	6-5	220	So.
49	Cam Sanders	RH	6-2	172	Jr.
10			02	172	51.
PROIFCTF	D RELIEVERS				
28	Devin Fontenot	RH	6-1	180	Fr.
52	Ma'Khail Hilliard	RH	6-0	156	Fr.
29	Nick Bush	LH	6-1	196	So.
2	Daniel Cabrera	LH	6-1	187	Fr.
18	Austin Bain	RH	6-1	190	Sr.
47	Brandon Nowak	LH	6-4	184	Jr.
32	Taylor Petersen	LH	6-1	183	Jr.
30	Trent Vietmeier	RH	6-3	217	Fr.
21	Nick Storz	RH	6-6	257	Fr.
26	AJ Labas	RH	6-3	217	Fr.
27	Matthew Beck	RH	6-7	235	So.
37	Will Reese	RH	6-4	198	So.
40	John Kodros	LH	6-4	170	Fr.
35	Clay Moffitt	RH	6-4	241	Jr.
44	Matt Schroer	RH	6-4	215	Fr.
77	matt Junivel	INTE CONTRACTOR	U- 1	210	

2018 Preseason Polls

Collegiate Baseball (2017 Record)

- 1. Florida (52-19)
- 2. Oregon State (56-6)
- 3. Arkansas * (45-19)
- 4. Florida State (46-23)
- 5. Texas Tech (45-17)
- 6. Vanderbilt * (36-25-1)
- 7. North Carolina (49-14)
- 8. Kentucky (43-23)
- 9. Texas Christian (50-18)
- 10. LSU (52-20)
- 11. Dallas Baptist (42-21)
- 12. Cal State Fullerton (39-24)
- 13. Mississippi State * (40-27)
- 14. UCLA (30-27)
- 15. Clemson (42-21)
- 16. Virginia (43-16)
- 17. South Alabama * (40-21)
- 18. Louisiana-Lafayette * (35-21-1)
- 19. South Carolina * (35-25)
- 20. Miami, Fla. (32-27)
- 21. Louisville (53-12)
- 22. Missouri State (43-20)
- 23. North Carolina State (36-25)
- 24. Stanford (42-16)
- 25. Southern Mississippi (50-16)

USA Today (2017 Record)

- 1. Florida (52-19)
- 2. Oregon State (56-6)
- 3. Texas Tech (45-17)
- 4. TCU (50-18)
- 5. Florida State (46-23)
- 6. Arkansas * (45-19)
- 7. North Carolina (49-14)
- 8. Kentucky (43-23)
- 9. LSU (52-20)
- 10. Vanderbilt * (36-25-1)
- 11. (Tie) Texas A&M * (41-23)
- 11. (Tie) Cal State Fullerton (39-24)
- 13. Louisville (53-12)
- 14. UCLA (30-27)
- 15. Mississippi State * (40-27)
- 16. Stanford (42-16)
- 17. Dallas Baptist (42-21)
- 18. Virginia (43-16)
- 19. Mississippi * (32-25)
- 20. Texas * (39-24)
- 21. Clemson (42-21)
- 22. Houston (42-21)
- 23. South Alabama * (40-21)
- 24. Miami (Fla.) (32-27)
- 25. North Carolina State (36-25)

* - 2018 LSU Opponent

SEC Opponents

Alabama

May 11-13 (Baton Rouge, La.) Location: Tuscaloosa. Ala. Colors: Crimson and White Conference: Southeastern (SEC West) Website: RollTide com Head Coach: Brad Bohannon Record at School: 0-0 (1st Season) Career Record: 0-0 (1st season) 2017 Record: 19-34-1 2017 Postseason: N/A Letter winners Returning/Lost: 21/11 Media Relations Contact: Alex Thompson Email: athompson@ia.ua.edu

Arkansas

May 4-6 (Baton Rouge, La.)

Location: Fayetteville, Ark. Colors: Cardinal and White Conference: Southeastern (SEC West) Website: ArkansasRazorbacks.com Head Coach: Dave Van Horn Record at School: 595-343 (15th Season) Career Record: 1180-583 (29th Season) 2017 Record: 45-19 2017 Postseason: NCAA Fayetteville Regional Media Relations Contact: John Thomas Email: jfthomas@uark.edu

Auburn

May 17-19 (Auburn, Ala.) Location: Auburn, Ala. Colors: Burnt Orange and Navy Blue Conference: Southeastern (SEC West) Website: AuburnTigers.com Head Coach: Butch Thompson Record at School: 60-29 (3nd Season) Career Record: 99-71 (4th Season) 2017 Record: 37-26 2017 Postseason: NCAA Tallahassee Regional Letterwinners Returning/Lost 14/12 Media Relations Contact: George Nunnelley Email gwn0001@auburn.edu

Florida

No Regular Season Meetings

Location: Gainesville Fla. Colors: Orange and Blue Conference: Southeastern (SEC East) Website: FloridaGators.com Head Coach: Kevin O'Sullivan Record at School: 448-208 (10th Season) Career Record: 448-208 (10th Season) 2017 Record: 52-19 2017 Postseason: National Champions Media Relations Contact: Dan Apple Email: daniela@gators.ufl.edu

Georgia

No Regular Season Meetings

Location: Athens, Ga. Colors: Red and Black Conference: Southeastern (SEC East) Website: georgiadogs.com Head Coach: Scott Stricklin Record at School: 104-119-1 (4th Season) Career Record: 454-307-1 (13th Season) 2017 Record: 25-32 2017 Postseason: SEC Tournament Media Relations Contact: Christopher Lakos Email: clakos@sports.uga.edu



Kentucky **No Regular Season Meetings**

Location: Lexington, Ky. Colors: Blue and White Conference: Southeastern (SEC East) Website: UKathletics.com Head Coach: Nick Mingione Record at School: 43-23 (2nd Season) Career Record: 43-23 (2nd Season) 2017 Record: 43-23 2017 Postseason: NCAA Louisville Super Regional Letter winners Returning/Lost: 18/14 Media Relations Contact: Matt May Email: matt.may@uky.edu

Mississippi State

March 29-31 (Baton Rouge, La.) Location: Starkville, Miss. Colors: Maroon and White Conference: Southeastern (SEC West) Website: HailState.com Head Coach: Andy Cannizaro Record at School 40-27 (2nd Season) Career Record 40-27 (2nd Season) 2017 Record 40-27 2017 Postseason: NCAA Baton Rouge Super Regional Media Relations Contact: Andrew Piper Email: apiper@athletics.msstate.edu

Missouri

March 16-18 (Baton Rouge, La.) Location: Columbia, Mo. Colors: Cardinal Black and Gold Conference: Southeastern (SEC East) Website: mutigers.com Head Coach: Steve Bieser Record at School: 36-23 (2nd Season) Career Record: 174-120 (4th Season) 2017 Record: 36-23 2017 Postseason: SEC Tournament Media Relations Contact: Shawn Davis Email: davisshaw@missouri.edu

Ole Miss

April 26-28 (Oxford, Miss.)

Location: Oxford, Miss. Colors: Cardinal Red and Navy Blue Conference: Southeastern (SEC West) Website: OleMissSports.com Head Coach: Mike Bianco Record at School: 662-395-1 (18th Season) Career Record: 762-466-1 (21st Season) 2017 Record: 32-25 2017 Postseason: SEC Tournament Media Relations Contact: Brandon Lee Email: bmlee@olemiss.edu

South Carolina

April 20-22 (Columbia, S.C.) Location: Columbia, S.C. Colors: Garnet and Black Conference: Southeastern (SEC East) Website: GamecocksOnline.com Head Coach: Mark Kingston Record at School: 0-0 (1st Season) Career Record: 253-180-1 (9th Season) 2017 Record: 35-25 2017 Postseason: SEC Tournament Letter winners Returning/Lost: 17/17 Media Relations Contact: Kent Reichert Email: kentr2@mailbox.sc.edu



Tennessee

April 13-15 (Baton Rouge, La.) Location: Knoxville. Tenn. **Colors: Orange and White** Conference: Southeastern (SEC East) Website: UTSports.com Head Coach: Tony Vitello Record at School: 0-0 (1st Season) Career Record: 0-0 (1st Season) 2017 Record: 27-25 2017 Postseason: N/A Media Relations Contact: Sean Barows Email: sbarows@utk.edu

Texas A&M

April 5-7 (College Station, Texas) Location: College Station, Texas Colors: Maroon and White Conference: Southeastern (SEC West) Website: www.12thMan.com Head Coach: Rob Childress Record at School: 499-261-2 (13th Season) Career Record: 458-261-2 (13th Season) 2017 Record: 41-23 2017 Postseason: College World Series Media Relations Contact: Thomas Dick Email: tddick@athletics.tamu.edu



March 23-25 (Nashville, Tenn.) March 23-25 (Nashville, Tenn.) Location: Nashville. Tenn. Colors: Black and Gold Conference: Southeastern (SEC East) Website: vucommodores.com Head Coach: Tim Corbin Record at School: 646-315-1 (16TH Season) Career Record: 752-453-1 (20th Season) 2017 Record: 36-25-1 2017 Postseason: NCAA Nashville Regional Media Relations Contact: Andrew Pate Email: andrew.pate@vanderbilt.edu

SEC MEDIA RELATIONS 2201 Richard Arrington Blvd. North Birmingham, AL 35203-1103 Phone: 205.458.3010



Fax: 205.458.3030 Baseball Contact: Ben Beaty (bbeaty@sec.org)

2018 SEC Tournament May 22-27 • Hoover Metropolitan Stadium Hoover. Ala.

The Southeastern Conference Baseball Tournament returns for a 20th straight year to Hoover Metropolitan Stadium in Hoover, Ala.

Located eight miles south of Birmingham, the Hoover Metropolitan Stadium is regarded by many sports experts as one of the best of its kind in the nation. It seats 10,800 for baseball, but can accommodate over 16,000 when the patio, banquet and side grassy areas are used. The stadium also houses 12 suites and state-of-the-art dressing and training rooms.

Wireless internet access was added in 2004, concourse and signage renovation was done in 2005 and a second-level press box expansion, new stadium seating and an exterior facelift in 2007 completed a \$4.5 million renovation project. A new video scoreboard was added for 2008. LSU has played in the SEC Tournament title game in nine of the past

18 seasons. The Tigers have won 12 tournament titles (1986, '90, '92, '93, '94, 2000, 2008, 2009, 2010, 2013, 2014, 2017) and have finished as runners-up on six occasions (1987, '91, '95, '97, 2001, 2003).









Grambling

February 27 (Baton Rouge, La.) Location: Grambling, La. Colors. Black and Gold Conference: Southwestern Athletic Conference Website: asutiaers.com Head Coach: James Cooper 2017 Record: 22-30 2017 Postseason: SWAC Tournament Media Relations Contact: TBA

Hawaii

March 9-11 (Baton Rouge, La.) Location: Honolulu. Hawaii Colors: Green, Black, Silver, and White **Conference: Big West Conference** Website: hawaiiathletics.com Head Coach: Mike Trapasso Record at School: 454-445 (17th Season) Career Record: 454-445 (17th Season) 2017 Record: 28-23 2017 Postseason: N/A Media Relations Contact: Michael Stambaugh Email: mstambau@hawaii.edu

Lamar

April 24 (Baton Rouge La.) Location: Beaumont, Texas Colors: Red White Conference: Southland Conference Website: lamarcardinals.com Head Coach: Will Davis Record at School: 33-25 (2nd Season) Career Record 33-25 (2nd Season) 2017 Record: 33-25 2017 Postseason: Southland Tournament Media Relations Contact: Cooper Welch

UL-Lafayette

Email: awelch2@lamar.edu

- March 7 (Lafayette, La.) March 27 (Metairie, La., Shrine on Airline)
- Location: Lafayette, La. Colors: Vermillion and White Conference: Sun Belt Conference Website: RajunCajuns.com Head Coach: Tony Robichaux Record at School: 852-534-2 (23rd Season) Career Record: 1,115-711-2 (31st Season) 2017 Record: 35-21-1 2017 Postseason: Sun Belt Conference Tournament Media Relations Contact: Jeff Schneider Email: Schneider@louisiana.edu

Louisiana Tech

April 10 (Baton Rouge, La.) Location: Ruston, Louisiana Colors: Red and Blue **Conference: Conference USA** Website: latechsports.com Head Coach: Lane Burroughs Record at School: 36-20 (2nd Season) Career Record: 149-80 (6th Season) 2017 Record: 36-20 2017 Postseason: Conference USA Tournament Media Relations Contact: Brock McKee Email: bmckee@latech.edu



McNeese May 9 (Baton Rouge, La.) Location: Lake Charles, La. Colors: Blue and Gold Conference: Southland Website: mcneesesports.com Head Coach: Justin Hill Record at School: 130-98 (5th Season) Career Record: 130-98 (5th Season) 2017 Record: 37-20

2017 Postseason: Southland Conference Tournament Media Relations Contact: Matthew Bonnette Email: wbonnette@mcneese.edu

New Orleans

February 21 (Baton Rouge, La.) Location: New Orleans, La. Colors: Royal Blue, Navy, and Silver Conference: Southland Website: UNOprivateers.com Head Coach: Blake Dean Record at School: 61-54-1 (3rd Season) Career Record: 61-54-1 (3rd Season) 2017 Record: 30-28-1 2017 Postseason: Southland Tournament Media Relations Contact: TBA

Nicholls

April 3 (Baton Rouge, La.)

Location: Thibodaux. La. Colors: Red and Grav Conference: Southland Website: geauxcolonels.com Head Coach: Seth Thibodeaux Record at School: 201-188 (8th Season) Career Record: 201-188 (8th Season) 2017 Record: 29-27 2017 Postseason: NA Media Relations Contact: Jordan Bergeron Email: jordan.bergeron@nicholls.edu

Northwestern State

May 15 (Baton Rouge, La.) Location: Natchitoches, La. Colors: Purple, White, and Orange trim **Conference: Southland Conference** Website: NSUDemons.com Head Coach: Bobby Barbier Record at School: 20-34 (2nd Season) Career Record: 20-34 (2nd Season) 2017 Record: 20-43 2017 Postseason: Southland Tournament Media Relations Contact: Jason Pugh Email: pughj@nsula.edu

Notre Dame

Feb 16-18 (Baton Rouge La.) Location: South Bend, Ind.) Colors: Navy and Gold Conference: Atlantic Coast Conference Website: UND.com Head Coach: Mik Aoki Record at School: 200-193-1 (8th season) Career Record: 351-441-1 (17th season) 2017 Record: 26-32 2017 Postseason: ACC Tournament Media Relations Contact: Michael Scholl Email: mscholl@nd.edu

Sacred Heart

March 3 (Baton Rouge, La.) Location: Fairfield. Connecticut Colors: Red and White Conference: Northeast Conference Website: sacredheartpioneers.com Head Coach: Nick Restaino Record at School: 0-0 (1st Season) Career Record: 196-189-2 (8th Season) 2017 Record: 23-26 2017 Postseason: Northeast Conference Tournament Media Relations Contact: Brian Duane Email: duaneb@mail.sacredheart.edu

Non-Conference Opponents

South Alabama March 14 (Baton Rouge, La.)

Location: Mobile, Ala. Colors: Blue, Red, and White Conference: Sun Belt Website: usajaguars.com Head Coach: Mark Calvi Record at School: 207-150 (6th Season) Career Record: 207-150 (7th Season) 2017 Record: 40-21 2017 Postseason: NCAA Hattiesburg Regional Media Relations Contact: Charlie Nichols Email: charlesnichols@southalabama.edu



March 6 (Baton Rouge, La.)

Location: Baton Rouge, La. Colors: Light Blue, Yellow, and Navy Conference: Southwestern Athletic Conference Website: gojagsports.com Head Coach: Kerrick Jackson Record at School: 0-0 (1st Season) Career Record: 0-0 (1st Season) 2017 Record: 17-27 2017 Postseason: SWAC Tournamnent Media Relations Contact: Christopher Jones Email: Christopher_jones@subr.com

Southeastern Louisiana February 28 (Hammond, La.) March 4 (Baton Rouge, La.)

Location: Hammond, La. Colors: Green and Gold **Conference: Southland Conference** Website: LionSports.net Head Coach: Matt Riser Record at School: 157-85 (5th Season) Career Record: 157-85 (5th Season) 2017 Record: 37-22 2017 Postseason: NCAA Baton Rouge Regional Media Relations Contact: Damon Sunde Email: Damon.Sunde@Southeastern.edu

Texas

February 23-25 (Baton Rouge, La.) Location: Austin, Texas Colors: Burnt Orange and White Conference: Big-12 Website: texassports.com Head Coach: David Pierce Record at School: 39-24 (2nd Season) Career Record: 197-109 (7th Season) 2017 Record: 39-24 2017 Postseason: NCAA Long Beach Regional Letter winners Returning/Lost: Media Relations Contact: Carli Todd Email: carli.todd@athletic.utexas.edu



PREVIEW









Non-Conference Opponents • NCAA Tournament

Toledo

March 2 (Baton Rouge, La.)

Location: Toledo. Ohio Colors: Navy and Gold

Conference: Mid-American Conference

Website: utrockets.com Head Coach: Corey Mee Record at School: 305-398-1 (18th Season) Career Record: 305-398-1 (18th Season) 2017 Record: 17-//1 2017 Postseason: Mid-American Conference Tournament Media Relations Contact: Chris Cullum Email: chris.cullum@utoledo.edu

Tulane March 21 (Baton Rouge, La.)

April 18 (New Orleans, La.) Location: New Orleans. La. Colors: Olive Green and Sky Blue **Conference: American Athletic Conference** Website: tulanegreenwave.com Head Coach: Travis Jewett Record at School: 0-0 (1st Season)

Career Record: 0-0 (1st Season) 2017 Record: 27-31 2017 Postseason: American Athletic Conference Tournament Media Relations Contact: Eric Hollier Email: ehollier1@tulane.edu



The 2018 NCAA Tournament will feature a 64-team field for the 20th straight season, as the tournament was expanded from 48 to 64 participants in 1999. The teams selected for the tournament will be placed in 16 four-team NCAA Regional brackets at campus sites across the country, June 1-4.

The brackets are set up like the NCAA basketball tournament with the top eight teams in the country earning "National Seeds." The brackets will be used to



Above: LSU captured the 2016 Regional title.

Right: LSU advanced in 2017 to its 18th College World Series.



2018 NCAA Tournament

Regional Tournaments: June 1-4 (sites TBA) Super Regional Series: June 8-11 (sites TBA) College World Series: June 16-27 (TD Ameritrade Park - Omaha, Neb.)

determine Super Regional pairings as well as the two brackets for the College World Series.

The 16 winners of the Regionals advance to the Super Regionals, where teams will be matched up for best-of-three series at eight sites, June 8-10 and June 9-11. The eight winners of the Super Regionals advance to the College World Series, June 16-27, at Omaha's TD Ameritrade Park.

The eight CWS teams compete in two four-team

brackets. From 1988-2002, the bracket champions met in a single game to determine the national champion; however, the bracket champions now meet in a best two-of-three series to determine the national champion.

LSU has made 18 CWS appearances, winning the national championship six times. LSU is one of only eight schools to have earned at least 18 CWS berths.



LSU Bat Girls perform a variety of duties during the Tigers' home games.



The Alex Box Stadium grounds crew entertains fans with its dance routines.



LSU salutes local military personnel at all Saturday and Sunday home games.

2018 BASEBALL OFFICIAL YEARBOOK

Player Profiles



18 Austin Bain

RH Pitcher 6-1, 190, R-R, Sr., 3L Geismar, La. (Dutchtown HS)

2016 SEC Academic Honor Roll SEC Co-Freshman of the Week (April 6, 2015)

Talented player who has been a significant starter/reliever since his freshman season \dots has excellent stuff, as his fastball consistently sits in the 90 mph range, and he features a plus breaking ball that he commands \dots a fiery competitor who will fill up the zone and go right after hitters \dots a member of the 2016 SEC Academic Honor Roll as a sport administration major.



2017 Season

Made 20 appearances out of the bullpen, posting a 1-0 mark and a 4.74 ERA in 24.2 innings with 19 walks and 32 strikeouts ... worked 0.1 inning in the College World Series versus Oregon State (June 19), recording one strikeout ... posted an outstanding relief effort vs. Lamar (April 18), limiting the Cardinals to no runs and no hits in 2.1 innings with two walks and three strikeouts ... earned a relief win on March 17 vs. Georgia, working 2.2 innings and limiting the Bulldogs to one run on four hits with two walks and three strikeouts ... pitched effectively on March 15 vs. New Orleans, firing two shutout innings with no walks and three strikeouts ... longest outing of the season came vs. TCU at Minute Maid Park in Houston (March 3), as he worked 3.1 innings and allowed one run on three hits with two walks and three strikeouts.

2016 Season

Appeared in 20 games (two starts), posting a 4-0 mark and a 4.60 ERA in 29.1 innings with 14 walks and 32 strikeouts ... pitched two relief innings in SEC Tournament opener versus Tennessee (May 24), allowing one run on two hits ... earned win in Game 1 of doubleheader at Notre Dame (May 11), recording two scoreless innings while allowing one hit with two walks and one strikeout ... fired two scoreless innings in May 7 relief appearance versus Arkansas, allowing one hit with one walk and three strikeouts ... excellent relief outing vs. Grambling (April 13), firing two scoreless innings with no hits, one walk and six strikeouts ... pitched one scoreless relief inning vs. Southern (April 5), allowing one hit with no walks and two strikeouts ... earned relief win over Louisiana Tech (March 8), allowing one run on three hits in three innings with no walks and four strikeouts.

2015 Season

Appeared in 21 games (six starts), recording a 2-3 mark and a 3.95 ERA in 54.2 innings with 23 walks and 56 strikeouts ... limited opponents to a .216 cumulative batting average... registered a 3.18 ERA in 11 SEC appearances (four starts) with 44 strikeouts in 39.2 innings ... posted first SEC career win at South Carolina (May 15), allowing just two runs on four hits in 6.1 innings with one walk and seven strikeouts ... excellent relief outing versus Missouri (May 10), working 5.1 innings and allowing one run on two hits with no walks and seven strikeouts; he entered the game in the top of the first inning with one out and LSU trailing 3-0, and he struck out the first six batters he faced - LSU went on to win the game, 6-5 ... pitched 5.1 innings in first career collegiate start vs. Auburn (April 11), allowing four runs on six hits with three walks and seven strikeouts ... named SEC Co-Freshman of the Week on April 6, as he pitched brilliantly in relief on April 4 to help lead LSU to a 13-inning win over Alabama ... Bain entered the game in the bottom of the first inning with LSU trailing 4-2 and the bases loaded with one out; he retired the first two batters he faced to end the threat and pitched all

the way through the seventh inning ... Bain worked a career-long 6.2 shutout innings against the Crimson Tide and he threw 93 pitches in the outing; he allowed just three hits with one walk and a career-high nine strikeouts ... excellent relief outing at Arkansas (March 19); 3.1 scoreless innings allowing one hit with four strikeouts ... worked one scoreless relief inning in SEC debut vs. Ole Miss (March 14), allowing one hit with two strikeouts ... pitched two innings versus Grambling on March 4, allowing no runs, no hits and no walks with three strikeouts.

Prior to LSU

A 2014 1st team All-District utility player and 2014 All-District MVP at Dutchtown High School ... batted .374 in 2014 with 11 doubles, five triples, three homers and 39 RBI; posted a 2.85 ERA on the mound with 64 strikeouts in 46.2 innings ... also earned 2014 All-State honorable mention and was a First Team All-Metro utility player ... named 2013 1st team All-District utility player and 2013 1st team All-Metro utility player

Personal

Full name is Austin Jimmy Bain ... parents are Pete and Keippi Bain ... has two older sisters, Amanda and Haley ... his grandfather, Jim Bain, played football at Mississippi State ... chose to attend LSU because "being around LSU baseball my whole life; it has always been a dream to play here" ... majoring in sport administration at LSU ... born May 2, 1995 in Baton Rouge.

Bain's LSU Career Statistics

YEAR	ERA	W-L	APP	GS	CG	SHO/ CBO	SV	IP	H	R	ER	BB	SO	2B	3B	HR	BF	B/ AVG	WP	HBP	BK	SFA	SHA
2015	3.95	2-3	21	6	0	0/2	0	54.2	45	29	24	23	56	8	2	4	235	.216	5	3	1	0	1
2016	4.60	4-0	20	2	0	0/1	0	29/1	27	15	15	14	32	7	0	2	125	.250	4	2	0	1	0
2017	4.31	1-0	20	0	0	0/1	0	24.2	21	13	13	19	32	6	0	0	115	.228	5	3	0	0	1
TOTAL	4 74	7-3	61	8	n	n/4	n	108.2	93	57	52	56	120	21	2	6	475	228	14	8	1	1	2

Bain's LSU Career Highs

	0
INNINGS	6.2 at Alabama (4/4/15)
STRIKEOUTS	9 at Alabama (4/4/15)
HITS ALLOWED	6 vs. Auburn (4/11/15)
RUNS	5 vs. Texas A&M (4/25/15)
EARNED RUNS	4 twice; most recently vs. Arkansas (5/21/15)
WALKS	4 twice; most recently vs. Texas A&M (4/25/15)



Excellent pitcher with a fastball that sits in the 90 mph range ... fired significant relief innings for the Tigers in 2017 and should be a contributor on the mound again this season ... as a high school senior, chose to play baseball at LSU over continuing his football career at a number of Division I football programs as a quarterback.

2017 Season

Made 20 appearances (two starts) on the mound, posting a 1-0 mark and a 3.65 ERA in 24.2 innings with 11 walks, 21 strikeouts and a .167 opponent batting average ... began the season with 11 straight scoreless innings before allowing his first run versus Texas A&M on March 30 ... worked 1.2 scoreless innings versus Northwestern State (May 16), allowing one hit with one walk and a season-high three strikeouts ... fired a perfect ninth inning to close out an 8-2 win over Alabama (April 27), recording two strikeouts ... recorded two scoreless innings in his first career collegiate start vs. Louisiana-Lafayette (April 11), allowing one hit with no walks and two strikeouts ... fired 1.2 scoreless innings at Florida (March 26), allowing no hits and no walks with one strikeout ... fired 1.2 scoreless innings versus Southeastern La. (March 22) with no hits, no walks and two strikeouts ... made two appearances in the Georgia series (March 17 and 19), working a combined three shutout innings with no hits, one walk and one strikeout ... protect 2.1 shutout innings vs. New Orleans (March 15), allowing just one hit with

Prior to LSU

A three-year starter at pitcher, third base and shortstop at Alexandria Senior High School ... collected 225 strikeouts on the mound in 128 innings during his career at Alexandria Senior High ... was ranked as the No. 8 college prospect in the state of Louisiana ... voted the District Pitcher of the Year in 2016 and was a three-time All-State, All-District and All-Central Louisiana selection ... posted a 4-2 record in his senior year with a 2.10 ERA and 87 strikeouts in 56 innings; also batted .427 on the year ... named All-State at quarterback for the Alexandria High football team, throwing for over 3,300 yards and 40 TDs in 2015 ... the All-Central Louisiana MVP in both football and baseball in 2015-16 ... graduated in the National Honor Society with a 4.0 GPA



Player Profiles



Personal

Full name is Matthew Coates Beck ... parents are Rick and Debbie Beck ... father is in sales; mother, who attended LSU, is a teacher at Alexandria Senior High School ... has one younger brother, Michael ... on attending LSU – "It was the only thing I imagined myself doing growing up, and it's a great place for my family to be" ... majoring in sport administration at LSU ... born February 16, 1998, in Alexandria, La.

Beck's LSU Career Statistics

YEAR ERA W.L APP 65 C6 550 SY IP H R ER 68 S0 28 38 HR 6F Mr WP H8P 8K S7A SNA 2017 3.65 1-0 20 2 0 0/0 00 24.2 14 11 10 11 21 4 0 3 100 .167 2 3 0 0 1 1

Beck's LSU Career Highs

	-
INNINGS	2.1 vs. New Orleans (3/15/17)
STRIKEOUTS	3 vs. Northwestern State (5/16/17)
HITS ALLOWED	5 vs. Lamar (4/18/17)
RUNS	3 twice; most recently at Tulane (4/25/17)
EARNED RUNS	3 twice; most recently at Tulane (4/25/17)
WALKS	3 at Tulane (4/25/17)



Brandt Broussard

16

Infielder 5-10, 165, R-R, Jr., JC Baton Rouge, La. (University HS/Delgado CC)

Talented players that is a strong contender for the starting role at second base ... knows the game inside and out and should make an immediate impact upon the LSU program ... hit .294 (30-for-102) in the summer of 2017 for thve Danville (III.) Dans of the Prospect League – a summer collegiate league – with seven doubles, two homers, 16 RBI and 15 stolen bases ... product of the same Delgado Community College program that produced Cole Freeman, LSU's second baseman in 2016 and 2017 ... Brandt is the son of Burke Broussard, the starting second baseman for LSU's first College World Series team in 1986.

Prior to LSU

Batted .429 with two home runs, 16 doubles, three triples, two home runs and 15 stolen bases with a .531 on-base percentage last season at Delgado CC ... committed only six errors during the year ... named the National Junior College Athletic Association Player of the Week during the 2017 season, when batted .567 in one week with 17 hits ... named to the Dean's List at Delgado with a 3.8 cumulative GPA ... batted .404 with 43 stolen bases (school record) and a .991 fielding percentage (only four errors) in his senior year of high school at University High ... an all-state, two-time all-district and two-time all-metro selection in high school ... also a first-team all-district selection in football (wide receiver) at University HS ... earned Academic All-State recognition in both baseball and football.

Personal

Full name is Brandt Andrew Broussard ... parents are Burke and Myra Broussard ... father played second base at LSU in 1985 and 1986 and now works as a teacher and coach at the LSU Laboratory School ... mother is the elementary school principal at the LSU Laboratory School ... has two older sisters, Blakeley and Brooke, and one younger sister, Brittany... on attending LSU – "My family has always had very strong ties to LSU since my father played here, and it's always been a dream of mine to get to play in my hometown at LSU." ... majoring in general business at LSU ... born September 1, 1995, in Baton Rouge, La.



29 Nick Bush

LH Pitcher 6-1, 196, L-L, So., 1L Leesburg, Ga. (Lee County HS)

Outstanding left-handed pitcher that loves to compete and has a strong presence on the mound ... works in the upper 80s to low 90s ... best pitch is a tight-spinning, late-breaking curveball that has big swing-and-miss capabilities ... received a medical redshirt in 2016 after undergoing Tommy John surgery on his pitching elbow ... returned to the mound in 2017 and made 23 relief appearances as a vital contributor out of the bullpen.



2017 Season

Recorded 23 relief appearances, posting a 1-1 mark and a 3.75 ERA in 24.0 innings with 19 walks and 22 strikeouts ... pitched 3.1 innings against Florida in Game 1 of the College World Series Finals (June 26), limiting the Gators to one run on three hits with no walks and two strikeouts ... pitched two scoreless innings in SEC Tournament versus Missouri (May 24), allowing three hits with one strikeout ... fired two scoreless innings against South Carolina (May 7), allowing no hits with no walks and one strikeout ... made three appearances during the week of April 25-29 vs. Tulane and Alabama (two games), working a combined 3.1 innings and allowing no runs on one hit with one walk and three strikeouts ... credited with a relief win at Florida (March 26), as he worked one scoreless inning with one strikeout.

2016 Season

Did not pitch in 2016 and received a medical redshirt after Tommy John surgery was performed on his left elbow.

Prior to LSU

A 2015 Perfect Game and Under Armour All-American ... rated No. 224 among Perfect Game Top High School Prospects ... worked 25 innings as a senior in 2015, allowing just 12 hits and recording a 1.12 ERA with 39 strikeouts ... recorded a 0.33 ERA as a junior in 2014 ... earned 2014 first-team all-Region honors ... represented Team Georgia during his junior year at the Sunbelt Classic in Oklahoma ... participated in the East Coast Pro Showcase.

Personal

Full name is Nicklaus Conner McLeod Bush ... parents are Chad and Tracy Bush ... father is a dentist, mother is a homemaker ... has three older siblings ... on his decision to attend LSU – "I chose LSU because of its rich tradition, great fan support and unmatched facilities. I also feel that (pitching) coach (Alan) Dunn would best prepare me for professional baseball" ... majoring in sport administration at LSU ... born August 23, 1996.

Bush's LSU Career Statistics

 YEAR
 EBA
 W-L
 APP
 65
 C6
 580'
 SV
 IP
 H
 R
 ER
 B8
 S0
 28
 38
 HR
 BF
 #/r
 WP
 HBP
 EX
 SIA

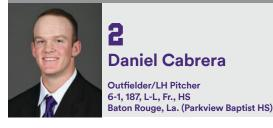
 2017
 3.75
 1-1
 23
 0
 0
 0/1
 0
 24.0
 20
 11
 10
 19
 22
 6
 0
 1
 110
 .235
 2
 0
 0
 3
 3

Bush's LSU Career Highs

3.1 vs. Florida (6/26/17)
2 four times; most recently vs. Florida (6/26/17)
3 three times; most recently vs. Florida (6/26/17)
3 twice; most recently at Mississippi State (5/20/17)
3 twice; most recently at Mississippi State (5/20/17)
3 twice; most recently vs. South Alabama (5/9/17)



Player Profiles



MLB Draft: 26th Round in 2017 (San Diego Padres)

A very developed hitter who rarely strikes out and hits the ball with authority... an outstanding defensive outfielder that possesses a strong and accurate arm ... also capable of being a good left-handed pitcher and may help the Tigers this season as a reliever.

Prior to LSU

Rated the No. 82 prospect in the 2017 MLB Draft by Baseball America and named the top player in Louisiana by Max Preps ... played last summer in the Cal Ripken League – a collegiate summer league - for the Gaithersburg (Md.) Giants, and he batted .339 (38-for-107) with seven doubles, three homers, 21 RBI, 22 runs and 11 stolen bases \ldots was voted Baseball America's No. 2 pro prospect in the Cal Ripken League ... earned 2017 first-team all-state recognition, batting .510 on the year at Parkview Baptist High School with 25 RBI ... played his first three high school seasons at John Curtis HS in River Ridge, La., where he was named the Outstanding Player in the New Orleans Metro Area in 2015 and 2016 ... batted .393 in 2016 at John Curtis with 13 doubles, one triple, three homers, 20 RBI and 21 runs; also pitched 23 innings, recording 36 strikeouts and a 1.22 ERA.

Personal

Parent are Lenny and Nancy Cabrera ... majoring in general business at LSU... born September 5, 1998.



13 Nick Coomes

Infielder/Catcher 5-11, 202, R-R, Sr., 1L Baton Rouge, La. (Catholic HS/LSU-Eunice)

2017 SEC Academic Honor Roll

An excellent offensive player that put up tremendous numbers in junior college and hit over .300 for the Tigers in 2017 ... provides veteran experience and right-handed power to the Tigers' lineup ... a member of the 2017 Southeastern Conference Academic Honor Roll as a general business major ... helped lead LSU-Eunice during the 2015 and 2016 seasons to a 100-16 record, serving as the team captain in 2016.



2017 Season

Played in 46 games (37 starts), batting .303 (40-for-132) with seven doubles, two homers, 24 RBI, 20 runs and a .401 on-base percentage ... started 30 games at first base and seven games at catcher ... batted .284 (23-for-81) in SEC games with seven doubles, one homer, 11 RBI and 12 runs ... started in three games at first base during the College World Series, delivering three singles in six at-bats with one walk ... provided five RBI in LSU's four games at the SEC Tournament (May 24-28) ... collected a team-high four RBI in a three-game sweep of

Mississippi State, including a two-run double in the first inning of Game 2 ... batted .333 (4for-12) in Alabama series (April 27-29) with one double, two RBI and two runs ... recorded an 11-game hit streak that ended on April 25 at Tulane - Coomes batted .375 (15-for-40) during the streak with four doubles, two homers, eight RBI and eight runs ... produced four hits and four RBI in series at Kentucky (April 21-23), collecting one double, one homer and three runs scored ... belted first career LSU home run on April 18 versus Lamar, a two-run blast ... 3-for-6 at the plate in the final two games of the Arkansas series (April 8-9) with two doubles, one RBI and two runs scored; delivered RBI double in second inning at Arkansas (April 9) to give the Tigers a 1-0 lead and LSU went on to a 2-0 victory.

Prior to LSU

Batted .359 in 2016 at LSU-Eunice with 13 homers, 25 doubles, 81 RBI, 76 runs and 15 stolen bases ... named 2016 JUCO All-American and All-Region and was ranked No. 18 among Top 100 JUCO prospects ... helped lead LSU-Eunice to the 2015 JUCO national championship, batting .299 with five homers and 18 doubles ... earned All-State, All-Metro and All-District honors at Catholic High School; helped lead the Bears to the 2013 state championship received high school Gold Glove recognition at catcher in 2014 ... also played quarterback for the Catholic High football team.

Personal

Full name is Nicholas James Coomes ... parents are Richard and Tracy Coomes, who are both in the sales profession ... has one older sister, Taylor ... chose to attend LSU "to get an education and to be a part of the winning tradition of LSU Baseball" ... majoring in general business at LSU ... born March 22, 1996, in Edmond, Okla.

Coomes' LSU Career Statistics

YEAR ANG 6P-65 AB R H 28 38 HR RBI TB 5L5% BB HBP 50 60P 06% 5F 5H 58-ATT PO A E FLD% 2017 3303 46-37 132 20 40 7 0 2 24 53 402 18 5 23 1 4.01 2 0 1-2 261 19 5 .982

Coomes' LSU Career Highs

AT-BATS	6 at Mississippi State (5/20/17)
HITS	2 several times; most recently vs. Florida State (6/17/17)
RUNS SCORED	2 several times; most recently vs. Texas Southern (6/2/17)
DOUBLES	1 several times; most recently vs. Mississippi State (5/19/17)
TRIPLES	none
HOME RUNS	1 twice; most recently at Kentucky (4/23/17)
RBI	3 at Mississippi State (5/19/17)



Denham Springs, La. (Denham Springs HS)

Second-generation LSU player that has the potential to be a very valuable catcher for the LSU program ... very good defensive catcher who has great leadership skills ... a very unselfish and team-oriented player who will do anything to help make the Tigers into a championship team ... son of Richard Doughty, who lettered at LSU as a catcher in 1989.

Prior to LSU

An all-metro, two-time all-district and two-time all-parish selection at Denham Springs High School ... named to the Perfect Game all-Southeast honorable mention squad ... batted .305 in 2017 with 36 hits, six doubles, one triple, one homer and 30 RBI ... led Denham Springs HS in 2017 in RBI, home runs and doubles ... was second on the team in batting average, second in runs scored and second in slugging percentage ... a 2015 and 2016 Perfect Game all-tournament selection.

Personal

Parents and Richard and Jennifer Doughty ... father was a catcher on the 1989 LSU team that advanced to the College World Series ... has four siblings, one older and three younger ... majoring in general business at LSU ... born September 4, 1998, in Baton Rouge, La.

2018 BASEBALL OFFICIAL YEARBOOK



Antoine Duplantis

Outfielder 5-11, 182, L-L, Jr., 2L Lafayette, La. (Lafayette HS)

2017 College World Series All-Tournament Team 2017 SEC All-Tournament Team 2017 Collegiate Baseball National Player of the Week & SEC Player of the Week (March 20) 2017 Second-Team All-Louisiana 2017 SEC Academic Honor Roll 2016 Freshman All-American (Collegiate Baseball, NCBWA, Perfect Game) 2016 Freshman All-SEC SEC Freshman of the Week (May 23, 2016) 2016 First-Team All-Louisiana

Exceptional player who has enjoyed two stellar seasons at LSU, starting in right field in 2016 and in left field in 2017 ... projected to be LSU's starting rightfielder in 2018 ... will wear jersey No. 8 for the 2018 season; the No. 8 jersey is given each year to the upperclassman who exemplifies the spirit of LSU Baseball through his leadership and dedication to the program ... the No. 8 tradition was started by outfielder Mikie Mahtook (2009-11) and has since been continued by first baseman Mason Katz (2012-13), shortstop Alex Bregman (2014-15), outfielder Jake Fraley (2016) and second baseman Cole Freeman (2017) ... Duplantis is a member of the 2017 SEC Academic Honor Roll as a sport administration major ... has a sweet swing to hit the ball with authority and is a speedy playmaking outfielder ... comes from a storied family lineage of track athletes - his father, Greg, mother, Helena, and older brother, Andreas, all enjoyed distinguished careers as part of the LSU Track and Field program ... his younger brother, Armand, is one of the top junior pole vaulters in the world and will join the LSU program in the fall of 2018.

2017 Season



Played in 71 of LSU's 72 games (70 starts), batting .316 (90-for-285 with 14 doubles, two triples, two homers, 61 RBI, 50 runs and 19 stolen bases ... batted .291 in SEC games with six doubles, one homer, 26 RBI, 20 runs and seven steals ... named to the 2017 College World Series All-Tournament Team with seven hits, including a homer, four RBI, four runs and one steal ... LSU's leading hitter in the Tigers' 16 postseason games, batting .333 (22-for-66) with three doubles, one homer, 13 RBI, nine runs and three steals ... finished No. 2 in the SEC in stolen bases with 19, No. 4 in base hits with 90 and No. 8 in RBI with 61 ... helped lead LSU to wins in 25 of its last 30 games, batting .325 (40-for-123) with seven 2Bs, one HR, 25 RBI, 15 runs and seven steals ... batted .400 (4-for-10) in NCAA Super Regional vs. Mississippi State (June 10-11) with three RBI and one run scored ... named to the SEC All-Tournament team after hitting .563 (9-for-16) with three doubles, four RBI, three runs and two steals ...batted .500 (6-for-12) in LSU's series victory over South Carolina (May 5-7) with one double, two RBI, a .500 on-base percentage, two stolen bases and an outfield assist ... Duplantis turned in a brilliant effort in the May 7 victory over South Carolina, going 5-for-6 at the plate with a double and the game-winning RBI, a walk-off single in the bottom of the 10th inning ... the outing marked the second time in 2017 that Duplantis recorded at least five hits in game; he was 6-for-6 on March 17 versus Georgia ... provided the game-winning hit in the Tigers' April 21 win at Kentucky, delivering a one-out single in the top of the eighth inning to break a 3-3 tie and lift LSU to a 4-3 victory

... earned National Player of the Week and SEC Player of the Week recognition on March 20 after enjoying a remarkable week, batting .425 (10-for-23) in five games with two doubles, one homer, 14 RBI, seven runs and a .536 on-base percentage ... in LSU's three-game SEC

series sweep of Georgia, Duplantis batted .615 (8-for-13) with one double, one homer, 10 RBI, six runs and a .688 on-base percentage ... set the LSU single-game record for hits on March 17 versus Georgia when he went 6-for-6 at the plate with one double and a career-high seven RBI ... in Game 2 of the Georgia series on March 18, Duplantis launched a solo homer in the fourth inning to break a 1-1 tie before extending the Tigers' lead in the fifth to 4-1 with a bases-loaded, two-RBI single on a 3-2 count after fouling off several pitches ... hit .444 (8-for-18) in four games the week of March 8-12 with one double, six RBI and four runs scored ... collected four RBI in a March 12 win over Wichita State.

2016 Season

Started all 66 of LSU's games in right field, batting .327 (89-for-272) with nine doubles, five triples, two homers, 39 RBI, 45 runs and 13 stolen bases ... finished No. 2 in the SEC in base hits with 89, trailing only SEC Player of the Year Boomer White of Texas A&M, who had 100 ... Duplantis also finished No. 5 in the league in triples (5) ... posted a 14-game hit streak that ended on April 24 vs. Miss. State; also had a 19-game streak to start the season ... batted .400 (8-for-20) in the SEC Tournament with one double, one RBI and one run scored ... named SEC Freshman of the Week on May 23 after batting .455 (5-for-11) in the Tigers' series victory over top-ranked Florida (May 19-21) with one RBI, one run, three walks and a .571 on-base percentage ... 3-for-5 with a triple, one RBI and two runs in win over Northwestern State (May 17) ... unloaded a three-run dinger in the eighth inning at Tennessee (May 15), increasing LSU's lead from 7-6 to 10-6 in an eventual 10-7 LSU victory; Duplantis was 2-for-5 in the game with four RBI ... launched his first career home run on April 22 versus Mississippi State, a grand slam in the seventh inning that reduced a 9-4 deficit to 9-8 ... finished with a careerbest five RBI in the April 22 Miss. State contest ... hit .500 (6-for-12) in the Vanderbilt series (April 7-9) with three RBI, five runs, two steals and a .571 on-base percentage ... posted a 19game hitting streak to start the season; the streak was the third-longest by an LSU freshman over the past 20 seasons (SS Alex Bregman - 23 games in 2013; OF Blake Dean - 20 games in 2007) ... Duplantis hit .397 during the 19-game streak with six doubles, two triples, 10 RBI, 14 runs and seven steals in seven attempts ... led LSU to a series victory over Sacramento State (Feb. 26-28), batting .545 (6-for-11) with two doubles, two RBI and three runs scored ... he also walked once and did not strike out in 11 at-bats in the series ... 4-for-5 in Feb. 27 game vs. Sacramento State with two doubles, one RBI and one run

Prior to LSU

Earned first-team All-State, All-Acadiana and All-District honors during his high school career at Lafayette High ... batted .453 in 2015 with 11 doubles, five triples, six homers, 51 runs, 30 RBI, 27 steals, a .559 on-base percentage and 22 extra-base hits ... struck out only five times in 145 plate appearances

Personal

Full name is Antoine Gregory Duplantis ... parents are Greg and Helena Duplantis ... both parents were student-athletes at LSU - mother Helena Duplantis, a native of Sweden, competed in the heptathlon and played volleyball; father Greg Duplantis was an All-SEC and All-American pole vaulter for the Tigers, competing from 1982-86; brother Andreas Duplantis competed as a pole vaulter for LSU from 2012-15 ... also has a younger brother, Armand -- a pole vaulter who will join the LSU track and field program in the fall of 2018 -- and a younger sister, Johanna ... upon joining the LSU program, Antoine said, "My family all went to school here, and, of course, LSU is the best program in the country with the best fan base" ... majoring in sport administration at LSU ... born September 9, 1996 in Lafayette, La.

Duplantis' LSU Career Statistics

YEAR	AVG	GP-GS	AB	R	H	2B	3B	HR	RBI	TB	SLG%	BB	HBP	SO	GDP	0B%	SF	SH	SB-ATT	PO	A	E	FLD%
2016	.327	66-66	272	45	89	9	5	2	39	114	.419	33	2	25	2	.404	0	4	13-20	148	9	2	.987
2017	.316	71-70	285	50	90	14	2	2	61	114	.400	16	6	31	8	.358	6	1	19-23	116	2	1	.992
TOTAL	.321	137-136	557	95	179	23	1	4	100	228	.409	49	8	56	10	.381	6	5	32-43	264	11	3	.989

Duplantis' LSU Career Highs

7 twice; most recently vs. New Orleans (3/15/17)
6 vs. Georgia (3/17/17)
4 vs. Georgia (3/17/17)
2 three times; most recently vs. Kentucky (5/25/17)
1 seven times; most recently vs. Maryland (2/25/17)
1 four times; most recently vs. Florida (6/26/17)
7 vs. Georgia (3/17/17)



Hunter Feduccia

7

Catcher 6-2, 196, L-R, Jr., JC Lake Charles, La. (Barbe HS/LSU-Eunice)

An impact player projected to be the Tigers' starting catcher this season enjoyed an excellent summer in the Northwoods League at the plate while playing outstanding defense ... played in the Northwoods League for the Rockford (III.) Rivets and batted .348 (64-for-184) with 18 doubles, one triple, seven homers, 41 RBI and 43 runs ... was voted the No. 4 pro prospect in the Northwoods League by Baseball America magazine ... experienced player who will be a mature leader for the LSU squad this season.

Prior to LSU

Named to the 2017 National Junior College Athletic Association Division II All-Region Team ... voted the 2016 & 2017 LSU-Eunice Defensive Player of the Year ... batted .394 (65-for-165) in 2017 at LSU-Eunice with 11 doubles, three triples, six homers, 47 RBI and nine steals named the 2016 Gold Glove Award winner as a catcher with a fielding percentage of .997; also batted .385 in 2016 ... batted .353 in his senior season at Barbe High School, earning all-district recognition ... played with Barbe HS teams that won three state championships ... was a teammate at Barbe High with current LSU teammates Beau Jordan and Bryce Jordan.

Personal

Parents are Greg and Minette Feduccia... majoring in sport administration at LSU \ldots born June 5, 1997.



Outstanding pitcher who should make significant contributions early in his career because he is a classic strike thrower with a good feel for his secondary pitches ... fastball will sit in the upper 80s to low 90s with solid arm-side life ... has a loose arm action and is also very much a fierce competitor on the mound.

Prior to LSU

2017 Rawlings-Perfect Game Honorable Mention All-American ... fired 207.2 innings in his career, recording a 2.99 ERA with 57 walks and 265 strikeouts ... a 2017 all-Houston first-team Class 6A pitcher and a third-team all-state selection in 6A ... a 2017 Texas all-region first-team selection ... named first-team all-Montgomery County ... also a two-time all-district selection ... helped lead The Woodlands High to four straight district championships and state playoff appearances.

Personal

Full name is Devin Joseph Fontenot ... parents are Kenny and Stacie Fontenot ... has one younger brother, Trevor ... on choosing to attend LSU – "What influenced my decision the most had to be the atmosphere here. There is something about LSU that all of the people around here love so much. LSU has always felt like my home away from home, and that's really special!" ... majoring in sport administration at LSU ... born October 3, 1998, in Humble, Texas.



Caleb Gilbert

RH Pitcher 6-2, 200, R-R, Jr., 2L Hoover, Ala. (Hoover HS)

2017 SEC Academic Honor Roll 2016 SEC First-Year Academic Honor Roll

Versatile performer who has excelled both as a starter and reliever during his career; projected to move into the LSU weekend starting rotation on a full-time basis in 2018 ... throws in the 92-94 mph range, and his slider is a plus strikeout pitch ... a member of the 2017 SEC Academic Honor Roll and the 2016 SEC First-Year Academic Honor Roll as a civil engineering major.



2017 Season

Appeared in 28 games (five starts), posting a 7-1 mark and a 2.16 ERA in 58.1 innings with 12 walks, 67 strikeouts and a .190 opponent batting average ... in his last 12 appearances of 2017, Gilbert was 5-0 with a 0.84 ERA in 32.2 innings while allowing three earned runs on 17 hits with seven walks and 36 strikeouts ... recorded a 4-0 mark and a 0.77 ERA in LSU's postseason games (five appearances, two starts), allowing just two earned runs in 23.1 innings with five walks and 26 strikeouts ... defeated Oregon State (June 24) in the College World Series to send LSU into the CWS Finals - Gilbert worked 7.1 innings in the contest, limiting the top-ranked Beavers to one run on two hits with one walk and seven strikeouts ... earned relief win over Mississippi State in Game 2 of NCAA Super Regional (June 11), blanking the Bulldogs through 5.2 innings with two hits, one walk and six strikeouts ... recorded relief win over Texas Southern in NCAA Regional (June 2), allowing two hits in 2.2 shutout innings with six strikeouts ... posted win over Missouri (May 24) in SEC Tournament as a starter - 5.0 innings, three hits, one run, one walk and three strikeouts ... earned the win in relief at Miss. State (May 20) to clinch a share of the SEC regular-season title - worked 1.2 scoreless innings with no hits, no walks and four strikeouts ... excellent relief outing at Alabama (April 29), entering the game with one out in the fifth inning and firing three shutout innings with no hits, one walk and two strikeouts ... earned win in starting role vs. Lamar (April 18), allowing one run on three hits in two innings with no walks and one strikeout ... recorded a save with two perfect innings at Florida (March 26), recording one strikeout and throwing 15 pitches in two innings ... earned two saves in back-to-back appearances vs. Georgia (March 18 and 19); for the first save, he worked two innings, allowing no runs on two hits with no walks and four strikeouts; for the second save, he allowed two runs on three hits in one inning, but struck out the final Georgia batter with the tying run at third base to preserve a 7-6 win ... dominating relief effort vs. Maryland on Feb. 26 as he struck out all six batters he faced in two perfect innings ... strong outing as a starter at New Orleans on Feb. 21 - allowed one run on four hits in four innings with no walk and five strikeouts.

2016 Season

Appeared in 25 games (five starts), posting a 4-4 mark and a 5.04 ERA in 44.2 innings with 22 walks and 43 strikeouts ... pitched effectively in SEC Tournament start vs. Florida (May 28), allowing just one run on five hits in a career-high 5.2 innings with three walks and three strikeouts ... earned win in first career college start vs. Arkansas (May 8), allowing no runs on five hits in five innings with one walk and two strikeouts ... picked up relief win on March 25, blanking Texas A&M over the final 1.1 innings with one hit, one walk and three strikeouts ... Gilbert fanned Texas A&M rightfielder Nick Banks for the final out in the bottom of the ninth with runners on the corners to secure the 3-2 LSU victory ... earned a relief win on March 20

versus Alabama in SEC career debut ... Gilbert fired 46 pitches over 2.1 innings, limiting the Crimson Tide to one run on three hits with two walks and four strikeouts ... earned his first collegiate win on March 5 over Fordham, as he worked 2.1 shutout innings in relief ... entered the game in the seventh inning with the bases loaded and LSU trailing 7-3; struck out the first batter he faced to end the inning ... allowed two hits in the March 5 outing with one walk and two strikeouts as he finished the game and preserved the 10-7 victory.

Prior to LSU

Named at 2015 Perfect Game All-American ... voted to the 2015 Birmingham News All-Metro Team; also earned All-District recognition ... posted an 8-2 record in 2015 with a 1.22 ERA and 68 strikeouts in 57 innings ... completed his career as the all-time wins leader at Hoover HS with 16 victories ... recorded a combined 150 strikeouts in his sophomore and senior seasons (missed junior season due to Tommy John surgery) ... recorded an 8-2 mark as a sophomore in 2013 with a 1.54 ERA and 84 strikeouts in 68 innings ... member of the National Honor Society with a 4.0 GPA

Personal

FIGERS

Full name is Caleb Coors Gilbert ... parents are Paul and Lynda Gilbert ... father is head of sales in the steel business ... both father and mother attended LSU ... on joining the LSU program – "It has always been a dream of mine to play for LSU, I grew up a huge LSU sports fan. Once they started recruiting me, the fans, coaches, and the tradition of this program really solidified my decision" ... majoring in civil engineering at LSU ... born February 10, 1997, in Houston, Texas.

Gilbert's LSU Career Statistics

YEAR	ERA	W-L	APP	GS	CG	SHO/ CBO	SV	IP	H	R	ER	BB	SO	2B	3B	HR	BF	B/ AVG	WP	HBP	BK	SFA	SHA
2016	5.04	4-4	25	5	0	0/1	1	44.2	55	30	25	22	43	9	0	2	203	.313	6	0	0	2	3
2017	2.16	7-1	28	5	0	0/2	3	58.1	40	17	14	12	67	3	2	5	225	.190	5	1	1	0	1
TOTAL	3.41	11-5	53	10	0	0/3	4	103.0	95	47	39	34	110	12	2	1	428	.245	11	1	1	2	4

Gilbert's LSU Career Highs

	5
INNINGS	7.1 vs. Oregon State (6/24/17)
STRIKEOUTS	7 vs. Oregon State (6/24/17)
HITS ALLOWED	5 four times; most recently vs. Florida (5/28/16)
RUNS	4 three times; most recently vs. Texas A&M (4/1/17)
EARNED RUNS	4 three times; most recently vs. Texas A&M (4/1/17)
WALKS	3 twice; most recently vs. Florida (5/28/16)



MLB Draft: 35th Round in 2016 (New York Yankees)

One of the top power arms in America that came to LSU in the fall of 2016 after being drafted by the New York Yankees ... enjoyed a tremendous 2017 freshman season for the Tigers, working the early part of the year as a mid-week starter, before making a move to the Tigers' bullpen on April 4 ... Hess is scheduled to move into LSU's weekend starting rotation in 2018 ... has two plus pitches -- his fastball which has been up to 96 mph and a wipeout slider that gives him the potential to be in the same conversation as LSU greats like Kevin Gausman, Aaron Nola and Alex Lange by the time he finishes his college career ... works on the mound with intense focus and a lot of competitive zeal ... a member of the 2017 SEC First-Year Academic Honor Roll as an interdisciplinary studies major ... voted the No. 10 pro prospect in the 2017 Cape Cod Summer League by Baseball America magazine.



2017 Season

Made a team-high 30 appearances (six starts) on the mound, posting a 7-1 record and a 3.12 ERA in 60.2 innings with 30 walks, 83 strikeouts and a .182 opponent batting average ... worked the first two months of the 2017 season as the Tigers' mid-week starter, but moved to the bullpen in early April ... after moving to the bullpen -- beginning with LSU's April 4 game vs. Grambling -- he worked 32.1 innings in 22 appearances and allowed nine earned runs (2.51 ERA) on 19 hits with 18 walks and 48 strikeouts ... pitched brilliantly in the 2017 College World Series as a reliever, appearing in five of the Tigers' seven games while recording three saves and $11\ {\rm strikeouts}\ {\rm in}\ {\rm seven}\ {\rm innings}\ \ldots\ {\rm recorded}\ {\rm a}\ {\rm strikeout}\ {\rm in}\ {\rm the}\ {\rm ninth}\ {\rm inning}\ {\rm seven}\ {\rm inth}\ {\rm seven}\ {\rm$ with two runners on in LSU's 5-4 CWS-opening win over Florida State (June 17) to earn a save ... earned second CWS save on June 21 versus Florida State, firing one scoreless inning with three strikeouts in 7-4 win ... earned third CWS save on June 23 versus Oregon State, firing 1.2 scoreless innings with four strikeouts in 3-1 win ... worked the final 1.2 scoreless innings in 6-1 CWS semifinal win versus Oregon State (June 24) to send LSU into the CWS Finals ... picked up relief win in Game 1 of NCAA Super Regional vs. Mississippi State (June 10), blanking the Bulldogs over final 1.1 innings with one hit, no walks and one strikeout ... recorded the strikeout to end the game and preserve the 4-3 win with the tying run at third base ... pitched a combined three innings in two NCAA Regional appearances, allowing one run on one hit with one walk and seven strikeouts ... pitched a shutout ninth inning versus Rice in Regional title game (June 4), allowing no hits with three strikeouts ... worked a combined 1.1 innings in two SEC Tournament appearances vs. Missouri and Arkansas, allowing on unearned run on one hit with one walk and two strikeouts ... named SEC Co-Freshman of the Week on May 22 after making two appearances in LSU's three-game sweep of Mississippi State (May 18-20), working a combined 4.2 shutout innings with two hits, one walk and eight strikeouts ... he earned the save in LSU's Game 2 victory, which clinched the SEC Western Division title for the Tigers, by firing 3.2 shutout innings with two hits, one walk and six strikeouts ... Hess also worked the eighth inning in Game 1 of the series, retiring all three batters he faced with two strikeouts to hold a 3-1 LSU lead ... credited with relief win on May 12 vs. Auburn, working 1.1 innings and allowing one unearned run on two hits with one walk and two strikeouts ... earned relief win in LSU's 10-inning victory over South Carolina (May 7), firing1.1 scoreless innings while allowing one hit ... excellent relief effort at Alabama (April 28), working 2.2 scoreless innings with no hits, one walk and five strikeouts ... picked up relief win at Kentucky (April 21), working 3.1 shutout innings with one hit, two walks and one strikeout ... solid relief effort versus Ole Miss (April 15) in LSU's 3-2 victory – entered the game in the seventh inning and worked 1.1 scoreless innings, allowing two hits with no walks and three strikeouts ... fired 1.2 shutout innings vs. Louisiana-Lafayette (April 11), allowing one hit with no walks and four strikeouts; entered the game in the sixth inning with runners at second and third and one out, and he recorded two straight Ks to end the UL-Lafavette threat ... tied his season high with seven strikeouts in five innings of work versus Tulane (March 28); fired a season-high 87 pitches in that outing ... earned win over Southeastern Louisiana (March 22), limiting the Lions to one run on two hits in four innings with two walks and four strikeouts ... defeated Louisiana College (March 14), firing six scoreless innings with one hit, no walks and seven strikeouts; threw 5.2 perfect innings before allowing an infield single ... picked up first collegiate win vs. Hofstra (Feb. 22), firing five shutout innings and allowing two hits with two walks and strikeouts

Prior to LSU

Named a 2016 Perfect Game first-team All-American ... rated among Baseball America's Top 400 college prospects ... posted a 7-1 record in his senior year at Liberty Christian Academy with a 0.60 ERA, 110 strikeouts and 11 walks in 58.2 innings .. a two-time first-team all-state selection in Virginia.

Personal

Full name is Zachary Tyler Hess ... parents are Karl and April Hess ... father is a family and marriage counselor, and he works as an NCAA Division I basketball official; mother is a real estate agent ... father played basketball at Liberty University from 1976-80 ... has one older brother, Nate ... says he chose to attend LSU for the opportunity to work with pitching coach Alan Dunn and the chance to win a national championship ... majoring in interdisciplinary studies at LSU ... born February 25, 1997, in Lynchburg, Va

Hess' LSU Career Statistics

YEAR	ERA	W-L	APP	GS	CG	SHO/ CBO	SV	IP	H	R	ER	BB	SO	2B	3B	HR	BF	B/ AVG	WP	HBP	BK	SFA	SHA
2017	3.12	7-1	30	6	0	0/2	4	60.2	39	23	21	30	83	6	1	6	255	.182	5	1	0	1	3
les	s' L	SU C	are	er H	lighs	S																	
			INNI	NGS	6.0	vs. L	ouis	iana (Colle	ge (3	/14/1	7)											
		SI	INNI Trikec					iana (t rec					8/17)									

INNINGS	6.0 vs. Louisiana College (3/14/17)
STRIKEOUTS	7 twice; most recently vs. Tulane (3/28/17)
HITS ALLOWED	5 vs. Tulane (3/28/17)
RUNS	4 three times; most recently vs. Texas A&M (4/1/17)
EARNED RUNS	4 twice; most recently vs. Florida (6/27/17)
WALKS	4 at McNeese State (3/8/17)



52 Ma'Khail Hilliard

RH Pitcher 6-0, 156, R-R, Fr., HS Central, La. (Central HS)

Talented pitcher that capped off his high school career by leading Central High School (located just north of Baton Rouge) to the state championship last spring ... has loose arm action with a very good 12-to-6 curveball that displays a lot of bite ... also has a good downhill angle with his fastball because of his overhand delivery ...fastball sits in the upper 80s and touches the low 90s, and numbers could get higher as his body develops.

Prior to LSU

Three-time all-district pitcher at Central High School; led the Wildcats to the 2017 state championship ... 2017 Baton Rouge Metro Player of the Year ... 2017 first-team all-state and all-metro selection ... participated in the 2017 Louisiana High School Athletic Association All-Star game ... posted a 7-4 record and a 1.09 ERA in his senior season, allowing just nine earned runs in 57.2 innings ... recorded 30 walks and 71 strikeouts ... fired a three-hitter in Central High's state semifinal win over Sam Houston High.

Personal

Full name is Ma'Khail Johnathan Hilliard ... parents are Keith and Lisa Hilliard ... has two older siblings, Jabori and Christian ... on choosing to attend LSU – "I love the atmosphere, the coaches and the chance that I have to become a better baseball player." ... majoring in sport administration at LSU ... born August 25, 1998, in Baton Rouge, La.



The son of an outstanding college coach who has been around the game his whole life ... a terrific defensive player that can play anywhere on the infield ... very solid fundamentally at the plate and will gain more strength to become a productive and consistent hitter ... son of former Virginia Tech and Oklahoma head baseball coach Pete Hughes.

Prior to LSU

Selected as first-team all-state Oklahoma by USA Today ... named the starting shortstop in the 2017 Oklahoma All-State Game ... voted 2017 Defensive Player of the Year in the state of Oklahoma ... batted .360 last season with one homer, 17 RBI and 25 steals ... posted a .995 fielding percentage, committing just one error on the year ... four-year letterman at Norman North HS, where he became the winningest player in school history ... helped lead Norman North HS to district titles in 2014 and 2017, and regional championships in 2016 and 2017 ... a member of the National Honor Society.

Personal

Full name is Hal Kent Hughes ... parents are Pete and Debby Hughes ... Pete Hughes is the former head baseball coach at Virginia Tech and at Oklahoma, and he currently works as an assistant coach at Georgia ... Pete played college baseball and football and Davidson, and Debby played tennis at Davidson ... Hal has four siblings, one older and three younger ... on attending LSU – "I chose to come to LSU to play for the best program in coaches in college baseball." ... majoring in sport administration at LSU ... born September 3, 1998, in Boston, Mass.



Beau Jordan

Outfielder 5-9, 214, R-R, Sr., 3L Lake Charles, La. (Barbe HS)

2017 SEC Academic Honor Roll

Has started 111 games for the Tigers over the past two seasons and will contend for starting roles in the outfield and at DH again this season ... plays a winning brand of baseball and impacts the lineup because of his versatility; greatest attribute is his offensive talent and knack for making things happen, reaching base safely and driving in runs ... has an aggressive approach with a compact swing that also exhibits extension through the zone which allows him to drive the ball ... a member of the 2017 SEC Academic Honor Roll as a general business major.



2017 Season

Played in 55 games (48 starts), batting .268 (45-for-168) with seven doubles, four homers, 29 RBI and 30 runs ... started 38 games at designated hitter and 10 games in left field ... provided four hits in the College World Series, including one double, one homer and four RBI ... his CWS home run – a solo shot – came in LSU's 6-1 semifinal win over Oregon State (June 24); he also doubled in that game and scored two runs ... batted .333 (2-for-6) in NCAA Super Regional versus Mississippi State (June 10-11), scoring one run ... provided a key base hit on a hit-and-run that put the go-ahead run at third base during the eighth inning of Game 1 ... the run later scored on a sac fly to cap a four-run rally, and LSU went on to a 4-3 victory ... blasted a two-run homer in second inning of Game 3 at Mississippi State (May 20), giving the Tigers a 2-0 lead in a game LSU would win to clinch a share of the SEC regular-season title ... launched a solo home run on April 25 at Tulane ... 2-for-3 with two RBI and two runs in win over Auburn (May 13) ... led the Tigers' 12-hit attack in March 26 win at Florida, as he was 2-for-4 with a bases-loaded, two-out, two-run single in the sixth inning and a two-run homer in the eighth; the home run tied the game at 6-6 and LSU went on to a 10-6 win ... 2-for-4 with two RBI and three runs scored in win over Louisiana College (March 14) ... 3-for-3 in win over Nicholls (Feb. 28) with one double and one run scored.

2016 Season

Played in 65 games (63 starts), batting .286 (64-for-224) with nine doubles, four homers, 39 RBI, 31 runs and five stolen bases ... hit .291 (32-for-110) in SEC regular-season games with three doubles, three homers, 16 RBI and 13 runs ... LSU's leading hitter in the SEC Tournament, batting .462 (6-for-13) with one run scored and a .533 on-base percentage ... provided a two-run double in six-run LSU first inning in win at Tennessee (May 14) ... launched the first grand slam of his college career on April 16 at Missouri; posted a career-high five RBI in the game ... 3-for-5 in Game 1 of Vanderbilt series (April 7) with one homer, two RBI, and one run scored 4-for-5 with two RBI and two doubles in win over Fordham (March 5) ... collected a double and three RBI in win over Sacramento State (Feb. 28).

2015 Season

Played in 20 games (four starts), batting .219 (7-for-32) with one double, four RBI and three runs scored ... started three games in left field and one game in right field ... contributed a double and an RBI in LSU's 8-5, 16-inning win at Alabama on April 2; made a game-saving defensive play in the bottom of the 14th, snaring a deep line drive above his head and doubling off a Bama base runner at first base to keep the scored tied at 5-5.

TIGERS

Prior to LSU

A 2014 Baseball America and Louisville Slugger All-American ... helped lead Barbe High School to the 2012 and 2014 state championships ... named state tournament MVP in 2014 ... a 2013 and 2014 All-State selection ... batted .398 in 2014 with 57 hits, 58 runs, 12 doubles, 12 homers, 43 RBI and 37 stolen bases ... a .379 career hitter in high school (182for-480) with 46 doubles, 27 homers, 147 RBI, 163 runs and 102 stolen bases ... a 2012, 2013 and 2014 All-Southwest Louisiana and All-District selection ... also played linebacker for the Barbe High football team.

Personal

Full name is Beau James Jordan ... parents are Brad and Lori Jordan ... twin brother, Bryce, is his LSU teammate ... also has a younger brother, Brock ... grandfather, Joe Jordan, played football at Ole Miss and Southeastern Louisiana ... cousin, Pete Young, played baseball at Mississippi State and for the Montreal Expos ... chose to attend LSU because "it has always been a dream of mine to wear the purple and gold" ... majoring in general business at LSU ... born September 5, 1995, in Lake Charles, La.

Beau Jordan's LSU Career Statistics

YEAR	AVG	GP-GS	AB	R	H	2B	3B	HR	RBI	TB	SLG%	BB	HBP	SO	GDP	OB%	SF	SH	SB-ATT	PO	A	E	FLD%
2015	.219	20-4	32	3	7	1	0	0	4	8	.250	5	2	9	1	.359	0	0	1-2	10	1	1	.917
2016	.286	65-63	224	31	64	9	0	4	39	85	.379	18	8	27	2	.354	4	2	5-6	85	1	1	.989
2017	.268	55-48	168	30	45	7	0	4	29	64	.381	18	5	31	3	.351	3	6	0-1	10	0	0	1.000
TOTAL	.274	140-115	424	64	116	17	0	8	72	157	.370	41	15	67	6	.353	1	8	6-9	105	2	2	.982

Beau Jordan's LSU Career H

lordan's LSU I	Career Highs
AT-BATS	7 at Alabama (4/2/15)
HITS	4 vs. Fordham (3/5/16)
RUNS SCORED	3 vs. Louisiana College (3/14/17)
DOUBLES	2 vs. Fordham (3/5/16)
TRIPLES	none
HOME RUNS	1 eight times; most recently vs. Oregon State (6/24/17)
RBI	5 at Missouri (4/16/16)



Bryce Jordan

Infielder/Catcher 5-9, 214, R-R, Jr., 2L Lake Charles, La. (Barbe HS)

2016 First-Team All-SEC 2016 Second-Team All-Louisiana

Outstanding power hitter that returns to action this season after missing the entire 2017 season due to a knee injury suffered in preseason practice ... a 2016 first-team All-SEC selection at the DH/Utility position ... a player that encompasses versatility, and he is an onbase machine, leading the SEC in hit-by-pitches in 2016 with 23 ... named an All-Star in the 2016 Cape Cod summer league as a member of the Brewster (Mass.) Whitecaps.



2017 Season

Received a medical redshirt in 2017 after suffering a knee injury in preseason practice that forced him to sit out the entire season.

2016 Season

Played in 58 games (54 starts), batting .293 (55-for-188) with seven doubles, five homers, 33 RBI and 40 runs ... started 39 games at DH and 15 at first base ... batted .333 (28-for-84) in SEC regular-season games (third on the team) with three doubles, four homers, 14 RBI and 18 runs ... led the SEC in hit-by-pitch as he was struck 23 times; the 23 HBP is the most by an LSU player since at least 1984 ... 5-for-11 in three games at Tennessee (May 13-15) with one homer, two RBI and two runs ... provided game-winning RBI at Notre Dame on May 11 (Game 2 of DH) with a two-run single in the top of the seventh inning to break a scoreless tie ... batted .455 (5-for-11) in Ole Miss series (April 28-30) with two doubles, one RBI and two runs scored

... 4-for-12 in Miss. State series (April 22-24); launched a two-run homer in Game 3 win over the Bulldogs ... batted .400 (4-for-10) in LSU's three-game sweep at Missouri (April 15-17) with two homers, eight RBI and three runs scored ... his three-run homer in the fifth inning in Game 1 highlighted a five-run inning as LSU erased a 2-1 deficit and went on to post a 7-5 victory ... Jordan drove in three runs in the Game 3 win at Mizzou with a two-run single and a solo homer ... batted .364 (4-for-11) in the Alabama series (March 19-20) with one double and two runs ... launched first career LSU home run on March 16 versus New Orleans.

2015 Season

Played in 21 games (three starts), batting .130 (3-for-23) with three doubles, six RBI and five runs scored ... posted back-to-back two-RBI games in LSU wins over Boston College (Feb. 20 and 21) ... collected a double and two RBI in LSU win at Georgia (April 18).

Prior to LSU

A 2014 Louisville Slugger All-American, a two-time Class 5A All-State selection and a threetime All-District selection ... helped lead Barbe HS to state titles in 2012 and 2014 ... batted .481 in 2014 with a .640 on-base percentage, 50 hits, 37 runs, 10 doubles, four homers, 29 RBI, 35 HBP and 21 stolen bases ... set high school national record for most times hit by pitch in a career (67) and in a season (35) ... MVP of 2012 State Championship Tournament ... also played defensive end for the Barbe High football team.

Personal

Full name is Bryce Ray Jordan ... parents are Brad and Lori Jordan ... twin brother, Beau, is his LSU teammate ... has one younger brother, Brock ... grandfather, Joe Jordan, played football for Ole Miss and Southeastern Louisiana ... chose to attend LSU because "it is one of the top programs in college baseball, and the atmosphere of 12,000 fans cheering you on every night is incredible" ... majoring in marketing at LSU ... born September 5, 1995, in Lake Charles, La.

Bryce Jordan's LSU Career Statistics

YEAR	AVG	GP-GS	AB	R	H	2B	3B	HR	RBI	TB	SLG%	BB	HBP	SO	GDP	OB%	SF	SH	SB-ATT	PO	A	E	FLD%
2015	.130	21-3	23	5	3	3	0	0	6	6	.261	3	3	10	0	.290	2	0	0-0	33	4	2	.949
2016	.293	58-54	188	40	55	1	0	5	33	11	.410	20	23	28	5	.419	3	3	0-2	109	10	0	1.000
TOTAL	.275	79-57	211	45	58	10	0	5	39	83	.393	23	26	38	5	.404	5	3	0-2	142	14	2	.987

Bryce Jordan's LSU Career Highs

AT-BATS	6 vs. Florida (5/25/16)
HITS	3 twice; most recently at Tennessee (5/15/16)
RUNS SCORED	3 twice; most recently vs. Grambling (4/13/16)
DOUBLES	1 several times; most recently vs. Tennessee (5/24/16)
TRIPLES	none
HOME RUNS	1 five times; most recently at Tennessee (5/15/16)
RBI	4 at Missouri (4/17/16)



40 John Kodros LH Pitcher 6-4, 170, L-L, Fr., HS Coppell, Texas (Coppell HS)

Excellent prospect that has a low arm angle that creates a lot of deception and solid action ... could be very difficult on left-handed hitters because of that arm angle ... throws a lot of strikes and has an out pitch in his curveball ... could potentially fill different roles for LSU either out of the bullpen as a situational pitcher or as a durable pitcher that can eat up innings.

Prior to LSU

Named a 2017 and 2016 Collegiate Baseball First-Team All American and a 2016 Louisville Slugger First-Team All-American ... posted a 10-2 record in 2017 with a 1.36 ERA, posting 108 strikeouts in 51.2 innings ... a 2017 Class 6A first-team all-state selection ... also named 2017 first-team all-area and District 9-6A Most Valuable Player ... fired a complete-game nohitter in the first round of the 2017 high school playoffs, recording 11 strikeouts and one walk; nearly pitched a perfect game as he faced just one batter over the minimum ... posted an 8-0



FIGERS

record with a 1.28 ERA and 62 strikeouts in 49.1 innings in 2016 as a junior ... voted the 2016 District 7-6A Pitcher of the Year ... registered a 3-0 mark with a 1.14 ERA and 31 strikeouts in 18 innings as a sophomore.

Personal

Full name is John Paul Kodros ... has one older sister, Julianne ... on choosing to attend LSU – "My grandparents and stepdad's family live in Louisiana, so I've rooted for the Tigers my whole life. From the facilities to the coaching staff, there couldn't have been a better fit for me. I wanted to go somewhere with a lot of fans as well, and what better place for that than Alex Box Stadium!" ... majoring in sport administration at LSU ... born June 3, 1999, in Richardson, Texas.





RH Pitcher 6-3, 217, R-R, Fr., HS Fleming Island, Fla. (Trinity Christian HS)

MLB Draft: 17th Round in 2017 (New York Mets)

Pitcher with the look of a premier pro prospect ... has excellent mound presence for a young pitcher and commands three pitches for strikes, including a low 90s fastball ... a strong candidate to make a significant impact on the mound for the Tigers.

Prior to LSU

Posted a 9-0 record in 2017 with a 0.50 ERA in 65 innings, firing 82 strikeouts with only 11 walks ... recorded a 25-4 win-loss mark during his high school career ... named to the Perfect Game Florida All Region 1st Team ... rated among Baseball America's Top 400 prospects in the nation ... received 2016 & 2017 first-team all-First Coast recognition ... helped lead his high school team to the 2015 Class 4A state championship as a sophomore.

Personal

Full name is Anthony James Labas ... parents are John and Janet Labas ... has a twin sister, Elizabeth, and a younger brother, Joseph ... father played baseball at Harding University ... on attending LSU – "The things that influenced me to come to LSU were the baseball history and experience that come with being a part of the team, and the fact that LSU is a great academic school." ... majoring in sport administration at LSU ... born December 8, 1998, in Plano, Texas.



Tremendous competitor who is ready to contribute significantly to the LSU program ... defines what a winner and a leader should be ... a physical presence on the mound who competes with great ferocity and pitches in the upper 80s to low 90s with his fastball.

Prior to LSU

Posted a 5-1 mark in 2017 at LSU-Eunice, recording a 3.61 ERA and 37 strikeouts in 42.1 innings ... helped lead LSU-Eunice to the JUCO national title in 2015 as a freshman ... two-time team captain, Coaches Award winner and Outstanding Male Athlete Award winner at LSU-Eunice ... led Catholic High School to the 2014 Class 5A state title and was named MVP of the state tournament ... a teammate of LSU coach Paul Mainieri's son, Tommy, at Catholic High School.

Personal

Full name is James Claiborne Moffitt ... son of LSU football strength and conditioning coordinator Tommy Moffitt and older brother of LSU football tight end Aaron Moffitt ... has another younger brother, Brady ... mother, Jill, was a swimmer at LSU ... grandfather, Bill Beron, was a football player at Mississippi State and uncle, Billy Beron, was a defensive tackle at Tennessee ... on attending LSU – "I bleed Purple and Gold, and it has been a lifelong dream to become at Tiger and compete for a national championship with Coach Mainieri and the special group of young men that this baseball team has every year. I love winning and competing at the highest level, and I felt that LSU gives me the best opportunity to do that." ... majoring in marketing at LSU ... born September 13, 1995, in Knoxville, Tenn.



Brandon Nowak

LH Pitcher 6-4, 184, L-L, Jr., JC Chicago, III. (Notre Dame Prep/Oakton CC)

Talented pitcher with a loose arm action, and his lower arm angle gives his fastball some armside run ... his slider is sweepy with good action, and can be especially tough on left-handed hitters ... displays good command and attacks the zone, and is very capable of striking out hitters with a great deal of frequency.

Prior to LSU

Named 2017 first-team all-Skyway Conference and first-team all-region at Oakton Community College in Des Plaines, Illinois ... posted a 2.11 season ERA in 2017, firing 66 strikeouts in 55.1 innings, a rate of 10.73 strikeouts per nine innings ... voted the 2016 Illinois Skyway Conference Pitcher of the Year while earning first-team all-region honors ... posted a 4-0 mark and a 2.40 ERA in 2016 conference games at Oakton CC ... played high school baseball at Notre Dame Prep in Niles, III. ... appeared in 19 games (four starts) as a high school senior, posting a 3-0 mark in 33 innings with a 1.70 ERA and 27 strikeouts ... also played basketball for two seasons in high school.

Personal

Father is John Nowak ... has an older brother, Jonathan ... Majoring in sport administration at LSU ... born February 20, 1997, in Chicago.



Terrific athlete that didn't really focus on baseball until later in his athletic career ... an outstanding football player in high school, he has dedicated himself to baseball and has shown remarkable development over the past two years in junior college ... brings a very aggressive mindset to the mound.

Prior to LSU

Recorded 63 strikeouts in 35.1 innings in 2017 (25 appearances) with a 3-1 mark, a 1.27 ERA and seven saves in 25 appearances ... earned 2017 all-conference recognition ... fired 49 strikeouts in 37.1 innings in 2016, making 31 appearances on the mound ... played three years of varsity football at Highland High School as a defensive back and outside linebacker.

Personal

Parents are Brian and Angela Petersen ... has one younger brother, Torrey ... says that LSU has "the best fans, the best stadium and the best baseball in the country ... majoring in sport administration at LSU ... born July 2, 1997, in Mesa, Ariz.

IIGERS







Strong right-handed pitcher that worked primarily as a reliever last season and could contend for a starting role in 2018 ... features a consistent low-to-mid 90s fastball and good feel for a curveball.



2017 Season

Appeared in 22 games (three starts), posting a 3-1 mark and a 4.19 ERA in 34.1 innings with 16 walks and 21 strikeouts ... fired one shutout relief inning vs. Texas Southern in NCAA Regional (June 2), allowing no hits with two strikeouts ... recorded win over Northwestern State (May 16) in a starting role, limiting the Demons to one run on four hits in five innings with one walk and a career-best six strikeouts ... posted a stretch of six straight shutout innings over three appearances from April 8-14 (two innings in each appearance), allowing just three hits with two walks and two strikeouts ... earned relief win vs. Louisiana-Lafayette (April 11), firing two scoreless innings with one hit and one strikeout ... entered April 8 game at Arkansas with LSU trailing, 8-1; fired two scoreless innings and helped lift the Tigers to a 10-8 comeback victory ... first career LSU win came on February 28 versus Nicholls when he pitched a scoreless relief inning in a 3-2 victory.

Prior to LSU

Named a 2016 Perfect Game All-American ... rated among the nation's Top 400 college prospects by Baseball America ... recorded a 0.74 ERA in 11 starts during his senior season at Lake Mary High School, posting 79 strikeouts in 57 innings with three complete games.

Personal

Parents are Hans and Cindi Peterson ... Dad is in computer engineering, Mom works in case management for Florida hospitals ... Dad played basketball at the University of South Florida ... has two younger brothers, Chad and Cade ... on his decision to attend LSU - "What influenced me the most was the hospitality from everyone in Louisiana and how great the coaches are. Also a determining factor was that I figured this was the best place to help me reach my full potential and be the best person and baseball player I can be. Another factor is that LSU has the best all-around sports program in the nation, giving me the best chance to help my team win a national championship for my school and state." ... majoring in sport administration at LSU ... born January 22, 1998, in St. Petersburg, Fla.

Peterson's LSU Career Statistics

YEAR	ERA	W-L	APP	GS	CG	CBO	SV	IP	н	R	ER	BB	S0	2B	3B	HR	BF	AVG	WP	HBP	BK	SFA	SHA
2017	4 19	3-1	22	3	0	0/1	Λ	341	32	17	16	16	21	8	1	2	150	248	4	1	1	0	3

Peterson's LSU Career Highs

INNINGS	5.0 vs. Northwestern State (5/16/17)
STRIKEOUTS	6 vs. Northwestern State (5/16/17)
HITS ALLOWED	4 vs. Northwestern State (5/16/17)
RUNS	3 vs. Texas Tech (3/5/17)
EARNED RUNS	3 vs. Texas Tech (3/5/17)
WALKS	3 twice; most recently vs. South Alabama (5/9/17)



RH Pitcher 6-4, 198, R-R, So., 1L Leesville, La. (Anacoco HS)

2017 SEC First-Year Academic Honor Roll

Talented all-around athlete who made seven appearances on the mound last season and will contend for more innings in 2018 ... was one of the top multi-sport high school athletes in Louisiana ... a three-time All-State selection in baseball and earned back-to-back Class B basketball state MVP honors as a guard ... turned down several D1 basketball scholarships to play baseball at LSU ... a member of the 2017 Southeastern Conference Academic Honor Roll as a finance major.



2017 Season

Appeared in seven games as a reliever, posting no decisions and a 4.05 ERA in 6.2 innings with four walks and seven strikeouts ... worked two shutout innings against Louisiana College on March 14, allowing one hit with four strikeouts ... recorded two strikeouts in a scoreless inning against South Alabama on May 9.

Prior to LSU

Listed among the Baseball America Top 400 prospects for the 2016 MLB Draft ... posted a 2.20 ERA his senior season at Anacoco High School with 61 strikeouts in 45 innings ... three-time baseball all-state selection ... led Anacoco High to two state basketball titles during his career ... also earned Academic All-State recognition.

Personal

Full name is Will Richard Reese ... parents are Ricky and Krista Reese ... father is an insurance agent, mother is a certified public accountant ... has older brother, John, and an older sister, Colleen ... brother, John, played basketball at the University of New Orleans, and his father, grandfather and uncle played basketball at Louisiana College ... chose to attend LSU for "the opportunity to play at the best program in the country and play for my state's school" ... majoring in finance at LSU ... born August, 8, 1997, in DeRidder, La.

Reese's LSU Career Statistics

YEAR ERA W-L APP GS CG SHØ/ SV IP H R ER BB SO 28 38 HR BF B/ AVS WP HBP BK SFA SHA 2017 4.05 0-0 7 0 0 0/1 0 6.2 4 3 3 4 7 0 0 1 27 .182 0

Reese's LSU Career Highs

INNINGS	2.0 vs. Louisiana College (3/14/17)
STRIKEOUTS	4 vs. Louisiana College (3/14/17)
HITS ALLOWED	2 at Kentucky (4/21/17)
RUNS	2 vs. Northwestern State (5/16/17)
EARNED RUNS	2 vs. Northwestern State (5/16/17)
WALKS	2 vs. Louisiana College (3/14/17)

2018 BASEBALL OFFICIAL YEARBOOK



Chris Reid Infielder 5-9, 182, L-R, Jr., 2L

17

Baton Rouge, La. (St. Michael HS)

Excellent player who started 47 games at third base in 2016 as a true freshman and performed as a valuable pinch hitter last season ... will contend for significant playing time again this season ... has a nice left-handed swing that makes consistent contact and uses the whole field ... versatile performer who also has the ability to play catcher ... was also a standout placekicker/punter at St. Michael High in Baton Rouge.



2017 Season

Played in 25 games (three starts), batting .208 (5-for-24) with three RBI and four runs scored ... provided two pinch-hit singles in the College World Series, one versus Oregon State (June 19) and one versus Florida (June 27) ... 1-for-3 with an RBI and one run scored in win over Wichita State (March 12) ... contributed a single and an RBI at McNeese State (March 8).

2016 Season

Played in 55 games (47 starts), batting .287 (48-for-167) with nine doubles, one triple, one homer, 14 RBI and 27 runs ... LSU's second-leading hitter in SEC games, batting .337 (31-for-92) with seven doubles, one triple, nine RBI and 15 runs ... hit .313 (5-for-16) in the NCAA Regional with one walk ... 3-for-7 in the Florida series (May 19-21) with two doubles, one RBI and one run scored ... hit .417 (5-for-12) in the Arkansas series (May 6-8) with one double, one RBI and two runs ... batted .556 in Ole Miss series (April 28-30) as he collected five hits in nine at-bats; Reid belted three doubles while scoring three runs and posting one RBI ... he recorded a career-best four hits – including two doubles – in Game 3 of the Ole Miss series on April 30 ... 3-for-5 in LSU win at Missouri (April 17) with one RBI and two runs ... hit .364 (4-for-11) at Auburn (April 1-3) with one triple, two RBI and two runs ... belted inside-the-park home run on March 5 versus Fordham in Game 1 of a doublehader.

Prior to LSU

Named a 2015 Perfect Game All-American ... a three-time All-State selection and was named All-Metro and All-District on four occasions ... hit .416 in 2015 with nine doubles, two triples, two homers and a .615 on-base percentage ... struck out only 11 times in 122 plate appearances ... batted .454 as a junior with 13 doubles and 29 RBI ... also earned all-state honors three times in football as the St. Michael punter.

Personal

Full name is Christopher Paul Reid ... parents are Jeff and Lisa Reid ... father is a paint contractor, mother is in sales ... father studied business at LSU ... grandfather, Dr. Roy Constantin, earned his master's in horticulture at LSU and became an LSU professor ... great uncle, Milton Constantin, earned a master's at LSU in agronomy ... cousin, Ronnie Reid, played football at LSU and another cousin, Sonny Reid, was an LSU gymnast ... majoring in sport administration at LSU ... born August 5, 1996 in Baton Rouge.

Reid's LSU Career Statistics

 YEAR
 ANG
 GP-GS
 AB
 R
 H
 28
 38
 HR
 REI
 TB
 SLS%
 BB
 HBP
 50
 GDP
 GB%
 SF
 SIB-AIT
 PO
 A
 E
 FLD%

 2016
 .287
 .55-471
 167
 27
 48
 9
 1
 1
 44
 52
 .371
 32
 5
 215
 .647
 10
 2
 0-0
 25
 75
 10
 .909

 2017
 .208
 25.53
 .21
 .5
 .417
 10
 2
 0-0
 .25
 .75
 10
 .909

 2017
 .208
 25.53
 .21
 .5
 .417
 10
 2
 0-0
 .2
 2
 2
 .667

 7017
 .207
 .00-50
 11
 .17
 .75
 .535
 .37
 .25
 .414
 1
 2
 .00
 .27
 .7
 .25
 .414
 1
 2
 .00
 .27
 .7

Reid's LSU Career Highs

AT-BATS	5 four times; most recently vs. Florida (5/25/16)
HITS	4 at Ole Miss (4/30/16)
RUNS SCORED	2 five times; most recently vs. Coastal Carolina (6/12/16)
DOUBLES	2 at Ole Miss (4/30/16)
TRIPLES	1 at Auburn (4/2/16)
HOME RUNS	1 vs. Fordham (3/5/16)
RBI	2 twice; most recently at Auburn (4/2/16)



MLB Draft: 18th Round in 2017 (San Diego)

Pitcher with electric stuff who should make an immediate impact on the mound ... his fastball will sit in the low to mid 90s and has a lot of life ... was selected in the 18th round of the MLB Draft because others in baseball see his potential as well ... son of a former Major League pitcher, and his mother was also a very athletic college softball player.

Prior to LSU

Ranked as the No. 10 JUCO prospect in the nation by Perfect Game ... posted a 6-3 mark in 2017 for Northwest Florida State College, recording 59 strikeouts in 43 innings ... had a 10-4 career mark in junior college with 84 strikeouts in 64 innings ... an all-state pitcher at E.D. White High School in Thibodaux, La.; recorded a 9-2 mark and a 1.07 ERA with 98 strikeouts in 72 innings as a senior in 2015 ... also played point guard for his high school basketball team.

Personal

Full name is Cameron Ronald Sanders ... parents are Scott and Linda Sanders ... father is a former Major League pitcher who played collegiately at Nicholls State before pitching in the MLB from 1993-99 with the Padres, Mariners, Tigers and Cubs ... mother was an All-American softball shortstop at Long Beach State who played in two Women's College World Series ... majoring in interdisciplinary studies at LSU ... born December 9, 1996, in San Diego, Calif.



Talented pitcher with a chance to compete for innings as a freshman ... his curveball has a tight spin with good down action for a put-away pitch ... has tremendous poise and mound presence and displays a great deal of self-confidence.

Prior to LSU

2017 Arizona Class 5A Player of the Year and Perfect Game first-team all-West Region ... 2017 Class 5A Northeast Valley Region Player of the Year ... recorded 18 wins and 229 strikeouts during his high school career ... posted a 7-2 mark in 2017 with a 1.79 ERA and a schoolrecord 92 strikeouts ... also played first base and led Arizona Class 5A by hitting 10 home runs; finished No. 2 in RBI with 39 while batting .398 on the year ... led Arcadia High School to the state semifinal game in 2017 ... awarded the 2017 Larry Hellestrae Memorial Scholarship for Scottsdale, Ariz., all-city student-athletes ... compiled a 4.39 high school GPA.

Personal

Parents are David and Laura Schroer ... has one older sister, Elizabeth ... father, David, played college baseball at the University of Denver ... uncle, Don, played college baseball at Illinois State ... on attending LSU – "I wanted to come to LSU because it felt like home when I first stepped on campus. With the unbelievable coaching staff and track record of LSU Baseball, it made my decision very easy." ... majoring in general business at LSU ... born March 24, 1999, in Winfield, Ill.





5 Jake Slaughter

Infielder 6-2, 217, R-R, So., 1L Choudrant, La. (Ouachita Christian HS)

2017 SEC First-Year Academic Honor Roll

MLB Draft: 36th Round in 2016 (Chicago Cubs)

Returns for his sophomore season after starting 40 games for LSU last season at first base ... projects as the Tigers' starter at third base in 2018 ... was one of the top two-sport high school athletes in America that received several offers from major Division I football programs after a very successful high school career at wide receiver at Ouachita Christian High in Monroe, La. ... compares favorably in size and athleticism to former LSU infielder and National League All-Star and Gold Glove recipient, DJ LeMahieu of the Colorado Rockies ... a tremendous offensive player with the ability to hit for power ... a member of the SEC First-Year Academic Honor Roll as a general business major.



2017 Season

Played in 53 games (40 starts at first base), batting .257 (38-for-148) with five doubles, three homers, 26 RBI, 22 runs and two stolen bases ... started four games at first base in the College World Series and was 4-for-15 at the plate with one homer, three RBI and one run scored launched a three-run CWS homer versus Florida State (June 21) in the Tigers' 7-4 win over the Seminoles; the homer highlighted a five-run LSU second inning that gave the Tigers a 5-0 lead ... provided an RBI single and scored a run in Game 2 of NCAA Super Regional vs. Miss. State (June 11) ... started at first base in final two games of NCAA Regional and was 2-for-7 at the plate, including an RBI single in the regional championship game vs. Rice (June 4) ... 2-for-3 with two doubles in win over Florida (March 26) ... launched a three-run homer versus New Orleans on March 15 ... 3-for-3 with a double, three RBI and one run scored vs. Maryland on Feb. 25 ... started his college career by hitting safely in the first eight games of this season.

Prior to LSU

Ranked as the 2016 No. 1 prospect in Louisiana by Prep Baseball Report ... batted .406 in his senior season at Ouachita Christian High School with 11 doubles, five triples, 48 runs and 33 RBI ... played in the Cal Ripken summer collegiate league in 2016 and was voted to the All-Star team ... voted the 2015 Prep Baseball Report Player of the Year ... a two-time all-state baseball selection who earned numerous all-parish, all-district and all-Northeast Louisiana accolades ... helped lead Ouachita Christian to the 2012 and 2014 state football championships as a wide receiver, earning all-state honors ... as a junior in 2014, caught 67 passes for 1,165 yards and 31 touchdowns and rushed for 559 yards

Personal

Full name is Jacob Michael Slaughter ... parents are Michael and Mary Slaughter ... father is a medical sales representative, mother is a homemaker ... has one older sister, Lauren ... his father, Michael, played defensive back at Louisiana Tech; grandfather, Mickey Slaughter, played quarterback for Louisiana Tech and the Denver Broncos; uncle, Bobby Slaughter, played wide receiver for Louisiana Tech and the San Francisco 49ers ... on what influenced him to attend LSU – "the chance to play at Alex Box Stadium in front of the best fans in college baseball. The atmosphere at LSU baseball games is like nothing I have ever experienced, and I knew this was the best place for me to play" ... majoring in general business at LSU ... born October 24, 1996, in West Monroe, La.

Slaughter's LSU Career Statistics

YEAR ANG GP-65 AB R H 28 38 HR HB 18 SIG.* BB HBP SO GOP 08% SF SI S38-AIT PO A E FLD% 2017 257 53-40 148 22 38 5 0 3 26 52 .351 10 15 45 3 .358 3 2 2-4 308 18 2 .994

Slaughter's LSU Career Highs

AT-BATS	6 vs. New Orleans (3/15/17)
HITS	3 twice; most recently vs. Baylor (3/4/17)
RUNS SCORED	3 vs. Ole Miss (4/13/17)
DOUBLES	2 at Florida (3/26/17)
TRIPLES	none
HOME RUNS	1 three times; most recently vs. Florida State (6/21/17)
RBI	3 three times; most recently vs. Florida State (6/21/17)



Josh Smith

Infielder 5-10, 174, L-R, So., 1L Greenwell Springs, La. (Catholic HS)

2017 Freshman All-American (Collegiate Baseball) 2017 SEC All-Defensive Team 2017 Freshman All-SEC 2017 SEC First-Year Academic Honor Roll

U

MLB Draft: 38th Round in 2016 (Detroit)

Projects as the Tigers' starting shortstop this season after working as the starting third baseman in 2017 ... an outstanding worker with great makeup that puts himself into position to impact the team in significant ways ... the smooth swinging left-handed hitter was a 2016 MLB draft pick by the Detroit Tigers ... high school teammate of LSU infielder/catcher Nick Coomes ... a member of the 2017 SEC First-Year Academic Honor Roll as a general business major ... enjoyed a phenomenal summer of 2017 for the Harwich (Mass.) Mariners of the Cape Cod League, batting .382 (29-for-76) with one double, three homers, 12 RBI and 12 runs.



2017 Season

Played in all 72 of the Tigers' games, starting 71 games at third base ... batted .281 (68-for-242) on the year with 16 doubles, five homers, 52 runs, 48 RBI and five steals ... collected five hits in the College World Series, including one double, one homer, three runs and five RBI ... his CWS homer was a solo shot in the top of the seventh inning to increase LSU's lead over Oregon State (June 23) from 2-1 to 3-1, the eventual final score ... the Tigers' secondleading hitter in their 12 NCAA Tournament games, batting .297 (11-for-37) with four doubles, two homers, nine RBI, 11 runs, 10 walks and a .469 on-base percentage ... 1-for-4 in NCAA Super Regional series vs. Miss. State (June 10-11), but walked five times and scored two runs ... LSU's leading hitter in the NCAA Regional, batting .556 (5-for-9) with three doubles, one homer, four RBI and six runs ... batted .333 (4-for-12) in sweep at Miss. State (May 18-20) with one double, two RBI and three runs ... produced a double, three RBI and two runs in LSU's series sweep at Alabama (April 27-29) ... 2-for-4 with a two-run homer and three RBI in win at Florida (March 26); the home run was the first of three two-run blasts in the eighth inning that erased a 6-2 deficit and powered LSU to a 10-6 win ... 4-for-4 vs. Southeastern Louisiana (March 22) with two doubles and a career-best four RBI ... 4-for-4 at McNeese State (March 8) with one RBI and two runs scored ... launched first career homer and collected three RBI in win over Air Force (Feb. 19).



Prior to LSU

Rated among the nation's Top 400 prospects by Baseball America ... earned 2016 Class 5A first-team all-state recognition ...batted .379 at Catholic High in 2016 with six homers and 28 RBI while committing just three errors ... recorded 32 stolen bases in 33 attempts in 2016 ... as a starter at third base in his freshman year, he helped lead Catholic to the 2013 state championship.

Personal

Full name is Josh Harris Smith ... parents are Scott and Jenny Smith ... father is a nurse anesthetist; mother is a mortgage underwriter ... has an older sister, Brett, and an younger sister, Carsyn ... his father and older sister both attended LSU ... says that "being from Louisiana, going to Alex Box Stadium while growing up and witnessing the support of the greatest fan base in the country" influenced his decision to come to LSU ... majoring in general business at LSU ... born August, 7, 1997 in Baton Rouge.

Smith's LSU Career Statistics

YEAR	AVG	GP-GS	AB	R	H	2B	3B	HR	RBI	TB	SLG%	BB	HBP	SO	GDP	OB%	SF	SH	SB-ATT	PO	A	E	FLD%
2017	.281	72-71	242	52	68	16	0	5	48	99	.409	39	17	33	3	.407	1	5	5-7	50	111	9	.947

Smith's LSU Career Highs

AT-BATS	5 three times; most recently at Mississippi State (5/19/17)
HITS	4 twice; most recently vs. Southeastern Louisiana (3/22/17)
RUNS SCORED	3 vs. Auburn (5/13/17)
DOUBLES	2 twice; most recently vs. Texas Southern (6/2/17)
TRIPLES	none
HOME RUNS	1 five times; most recently vs. Oregon State (6/23/17)
RBI	4 vs. Southeastern Louisiana (3/22/17)



Physical pitcher that is an imposing presence on the mound ... pitch regularly in the low to mid 90s and possesses a late-breaking slider as his put-away pitch ... projected to have a major influence on the LSU baseball program.

Prior to LSU

Listed among the Baseball America 2017 Top 100 Draft Prospects ... 2017 MaxPreps all-American and a 2016 Perfect Game all-American ... named first-team all-Metro in 2015, 2016 and 2017 ... posted a 2-1 record as a senior in 2017 with a 0.65 ERA and 32 strikeouts in 20 innings ... batted .354 in 2017 with a .486 on-base percentage, a .585 slugging percentage, six doubles, two triples and three homers ... also played tight end and defensive end for his high school football team.

Personal

Parents are Richard and Toni Storz ... had an older brother, Richie, and a younger sister, Samantha ... on choosing to attend LSU – "LSU has the best facilities, coaches, trainers and fans in all of college baseball. There is no other school that I personally can see myself playing for, and I am completely honored to wear the Purple and Gold every day." ... majoring in general business at LSU ... born January 23, 1998, in Brooklyn, N.Y.



Trent Vietmeier

RH Pitcher 6-3, 217, R-R, Fr., HS Pittsburgh, Pa. (Montour HS)

Athletic pitcher that is a fierce competitor and very tough-minded ... displays a toughness on the mound with his presence and aggressiveness ... works on a good downhill angle with a fastball in the upper 80s and low 90s ... curveball shows tight spin and late action down in the zone ... does a good job of filling up the strike zone with all of his pitches.

Prior to LSU

Recorded a 14-3 career mark, firing 174 strikeouts in 117 innings with a 0.63 ERA and eight saves ... posted a .437 career batting average in high school, also playing first base and third base ... 2017 Perfect Game 1st Team Atlantic Region; also named to the USA Today all-Pennsylvania team .. a three-time Big 5/6A All Conference and All Area selection ... a two-time Max Preps Player of the Year ... lettered in four high school sports (baseball, football, basketball, golf) and was an all-conference football defensive end.

Personal

Full name is Trent Jacob Vietmeier ... parents are Glenn and Kelly Vietmeier ... has two younger sisters, Brooke and Ava ... on choosing to attend LSU – "I wanted to be surrounded by the best coaches, players and fans in the country and win a National Championship! I love the people and their energy here at LSU!" ... majoring in management at LSU ... born October 3, 1998, in Pittsburgh, Pa.



2017 Freshman All-American (D1 Baseball, Baseball America, Perfect Game, NCBWA, Collegiate Baseball) 2017 Freshman All-SEC SEC Pitcher of the Week (April 10, 2017) 2017 SEC First-Year Academic Honor Roll 2017 Louisiana Freshman of the Year

Outstanding pitcher who enjoyed a tremendous freshman season at LSU; however, he suffered a tear in the ulnar collateral ligament of his right elbow near the end of the season and underwent Tommy John surgery over the summer ... Walker will miss the entire 2018 season, but will return to the mound in 2019 ... his elite pitchability, command of three pitches and his ability to fill up the zone with strike after strike is reminiscent of former LSU greats Aaron Nola and Jared Bradford ... in addition to his great high school baseball career, Walker was a three-year starting quarterback for an outstanding football team at the 6A level in Texas, and he is a tremendous leader ... a member of the 2017 SEC First-Year Academic Honor Roll as a general business major.



2017 Season

Started 17 games as a member of the Tigers' weekend rotation, posting an 8-2 mark and a 3.48 ERA in 95.2 innings with 23 walks and 78 strikeouts ... 2-1 record with a 1.02 ERA in three postseason starts (SEC and NCAA Tournaments combined), firing 16 strikeouts in 17.2 innings ... pitched two innings in College World Series second round game versus Oregon State (June 19) before having to leave the contest with a tear in the ulnar collateral ligament of his right elbow ... defeated Rice in the championship game of the NCAA Baton Rouge Regional (June 4), blanking the Owls through eight innings with seven hits, no walks and a career high-tying eight strikeouts ... brilliant outing in SEC Tournament championship game win over Arkansas (May 28), limiting the Razorbacks to one run on five hits in 7.2 innings with one walk and a career high-tying eight strikeouts ... Walker was only four outs away from throwing the first nine-inning no-hitter at LSU in 55 years before allowing a solo home run with two outs in the eighth inning on May 13 versus Auburn; he fired 7.2 hitless innings with three walks and three strikeouts before the no-hit bid ended in the eighth ... finished out the eighth inning by striking out the next Auburn batter after the home run, and he earned his sixth win in seven decisions as LSU completed a series sweep ... recorded a victory on April 15 over Ole Miss, limiting the Rebels to two runs on six hits in 6.2 innings with no walks and five strikeouts ... he increased his consecutive scoreless innings streak to 18 before the Rebels scored a run against him in the top of the third inning ... named the SEC Pitcher of the Week on April 10 after firing a shutout on April 9 at Arkansas, defeating the Razorbacks, 2-0, for his first career complete game in just his eighth collegiate start ... blanked Arkansas by limiting the Razorbacks to just four hits with two walks and four strikeouts and allowing just one player to advance beyond second base ... threw a career-high 119 pitches in the Arkansas game and extended his consecutive scoreless innings streak to 16 ... the shutout against Arkansas was the first recorded by an LSU pitcher since May 30, 2015, when Alex Lange blanked UNC Wilmington in the NCAA Baton Rouge Regional ... excellent outing versus Texas A&M (April 1) as he blanked the Aggies in seven innings of work, allowing just three hits with one walk and seven strikeouts ... fired a career-high 108 pitches in the outing, which was a no-decision after the Aggies rallied against the LSU bullpen ... defeated Georgia (March 19) in his first career SEC start, limiting the Bulldogs to three runs on five hits in six innings with no walks and a career-best eight strikeouts ... earned win over Wichita State (March 12), limiting the Shockers to no runs on three hits in six innings with two walks and three strikeouts ... fired seven strikeouts against Texas Tech (March 5), limiting the Red Raiders to one run on six hits with no walks.

Prior to LSU

Compiled a 27-5 record with 295 strikeouts in three seasons as a starting pitcher in high school ... posted a 7-3 mark his senior year with a 1.24 ERA and 95 strikeouts, and recorded 13, 14 and 15-strikeout games during the season ... posted a 14-0 mark in his junior season with a 0.85 ERA and 113 strikeouts; recorded 12 complete games and led team to state runners-up finish ... named 2015 Dallas/Fort Worth All-Area Pitcher of the Year ... also received numerous All-State, All-Dallas/Fort Worth Area and All-District accolades in his junior and senior seasons.

Personal

Parents are Dean and Tammy Walker ... father is a real estate appraiser, mother is a flight attendant ... has one older brother, Ryan, who played baseball at UT-Arlington and is now in Double-A with the Minnesota Twins organization ... on his decision to attend LSU – "I came to LSU to play for the best team in college baseball, and be a part of a city, community and group of friends that thrives on competition, winning and battling in tough situations, so that when I leave, if it's for baseball or for the real world, I'll be changed for the better." ... majoring in general business at LSU.

Walker's LSU Career Statistics

YEAR ERA W-L APP 65 C6 5847 SY IP H R ER BB 50 28 38 HR BF $\frac{M}{M^2}$ WP HBP EK SFA SHA 2017 3.48 8-2 17 17 1 1/1 0 95.2 83 38 37 23 78 19 0 12 393 .233 2 12 1 1 1

Walker's LSU Career Highs

INNINGS	9.0 at Arkansas (4/9/17)
STRIKEOUTS	8 three times; most recently vs. Rice (6/4/17)
HITS ALLOWED	7 five times; most recently vs. Rice (6/4/17)
RUNS	7 at Kentucky (4/23/17)
EARNED RUNS	7 at Kentucky (4/23/17)
WALKS	4 at Florida (3/26/17)



_ Zach Watson

Outfielder 6-0, 164, R-R, Fr., HS Ruston, La. (West Ouachita HS)

2017 College World Series All-Tournament Team 2017 Freshman All-American (Collegiate Baseball, Perfect Game, D1 Baseball, Baseball America) 2017 Freshman All-SEC SEC Freshman of the Week (May 8, 2017)

Extremely talented player who earned a starting role in center field on March 11 of last season and enjoyed a spectacular freshman campaign ... regarded in high school as the fastest player in the state of Louisiana ... can be an immediate game-changer on the base paths and has a quick bat with a very level swing that stays through the zone ... was an infielder throughout his high school career but adapted successfully to the outfield in 2017 ... named Baseball America's No. 1 pro prospect in last summer's Northwoods League, as he batted.342 (13-for-38) with four doubles, two homers, 14 RBI and 11 runs.



2017 Season

Batted a team-best .317 (70-for-221) on the year with nine doubles, three triples, nine homers, 37 RBI, 42 runs and 12 stolen bases ... the Tigers' second-leading hitter in SEC regular-season games, batting .298 (34-for-114) with six doubles, one triple, one homer, 13 RBI, 15 runs and three steals ... LSU's leading hitter in NCAA Tournament games, batting .333 (16-for-48) with one double, five homers, 10 RBI, 12 runs and four steals ... voted to the 2017 College World Series All-Tournament team after batting .346 (9-for-26) in seven games with one double, one homer, two RBI, five runs and two steals ... 3-for-5 in CWS win over Florida State (June 21) with one double, one RBI and one run; 3-for-3 in CWS win over Oregon State (June 23) with one run scored ... 2-for-8 in NCAA Super Regional versus Mississippi State (June 10-11) with one RBI and two runs; provided game-tying RBI single in bottom of 8th inning in Game 1 as LSU rallied from a 3-0 deficit to take a 4-3 lead ... blasted two home runs in consecutive games against Texas Southern and Southeastern Louisiana in the NCAA Baton Rouge Regional (June 2-3), becoming the first LSU player to homer four times in a regional since Zeph Zinsman in 2001 ... Watson hit .357 (5-for-14) in the NCAA Regional with four homers, seven RBI and five runs ...led LSU's offensive effort in the Auburn series (May 11-13), batting .545 (6-for-11) with one homer, two RBI and two runs ... named SEC Freshman of the Week on May 8 after batting .500 (5-for-10) with four RBI, two runs scored and a .583 on-base percentage to help lead LSU to an SEC series victory over South Carolina ... Watson was also 2-for-2 in stolen base attempts and he recorded an outfield assist ... in LSU's 10-inning win over South Carolina on May 7 to clinch the series, Watson was 2-for-4 with two RBI and one run ... his two-out RBI single in the bottom of the eighth inning tied the game at 5-5, and he then led off the bottom of the 10th inning with a single and later scored the game-winning run on leftfielder Antoine Duplantis' walk-off base hit ... Watson was also 2-for-3 with two RBI and one run in the May 6 victory over the Gamecocks ... Watson's 15-game hitting streak, the longest in 2017 by an LSU player, ended on April 25 at Tulane; he batted .351 (20-for-57) during the streak with two doubles, two triples, one homer, four RBI, seven runs and three stolen bases ... 3-for-3 vs. Grambling (April 4) with one triple, one homer, two RBI and two runs scored ... 2-for-5 with a double and a run scored in win at Florida (March 26) ... 3-for-6 on March 17 vs. Georgia with two doubles, two RBI and two runs scored ... earned full-time starting role in the outfield beginning with March 11 game vs. Wichita State...3-for-4 at the plate in that game with a home run and four RBI.



Prior to LSU

Ranked No. 1 in Louisiana and No. 139 in the Class of 2016 by Perfect Game ... named to the 2016 ABCA/Rawlings High School All-Region Team, Perfect Game All-Region Team and USA Today All-Louisiana Team ... four-year starter at West Ouachita High School in West Monroe, La., where he batted over .400 each year with 31 career homers ... batted .481 in 2016 with 18 doubles, four triples, 10 homers, 28 stolen bases and only eight strikeouts ... also pitched as a closer in 2016, recording seven saves and helping West Ouachita reach the state final game ... a three-time first team All-State selection and four-time All-District selection, and was named 2016 District MVP ... earned All-Northeast Louisiana Big School Player of the Year honors three years in a row, becoming the first player to receive the honor in multiple years.

Personal

Full name is Zachary Layne Watson \dots parents are Sonny and Stacey Watson \dots father is a self-employed painter, mother is a certified public accountant \dots has two older siblings, Kris and Marley \dots majoring in interdisciplinary studies at LSU \dots born June 25, 1997, in West Monroe, La.

Watson's LSU Career Statistics

YEAR ANG GP-65 AB R H 22 38 HR RBI TB 51.6% BB HBP 50 60P 68% SF SH 59-AT PO A E FLD% 2017 317 64-57 221 42 70 9 3 9 37 112 .507 17 5 42 6 .376 2 1 12-17 165 2 1 .994

Watson's LSU Career Highs

6 vs. Georgia (3/17/17)
3 eight times; most recently vs. Oregon State (6/23/17)
3 vs. Southeastern Louisiana (6/3/17)
2 vs. Georgia (3/17/17)
1 three times; most recently vs. South Carolina (5/27/17)
2 vs. Texas Southern (6/2/17); vs. Southeastern Louisiana (6/3/17)
4 twice; most recently vs. Texas Southern (6/2/17)



Nick Webre

Outfielder 5-10, 193, L-R, Fr., HS Youngsville, La. (Teurlings Catholic HS)

Excellent prospect that will hit the ball with authority and make an immediate impact upon the LSU lineup with his left-handed bat ... led Teurlings Catholic High School in Lafayette, La., to a 2017 state championship and was named Player of the Year in Louisiana in 2016.

Prior to LSU


Played in the summer of 2017 in the Prospect League – a collegiate summer league – for the Danville (III.) Dans, batting .324 (58-for-179) with nine doubles, nine homers, 40 RBI and 20 stolen bases ... named Baseball America's No. 10 pro prospect among 2017 Prospect League players ... voted 2017 first-team all-state and all-Acadiana, batting .451 (55-for-122) with 13 doubles, three triples, seven homers, 43 RBI and 26 stolen bases ... named 2016 Louisiana Mr. Baseball and the State MVP, batting .444 (52-for-117) with 11 doubles, six triples, six homers, 41 RBI and nine steals ... received all-America recognition during his high school career from Max Prep and from Rawlings/ABCA

Personal

Full name is Nicholas Thomas Webre \dots parents are Ben and Paula Webre \dots has one younger sister, Molly \dots majoring in sport administration at LSU \dots born May 17, 1999, in Thibodaux, La.



LSU won a 2017 Musial Award for Sportsmanship by conducting "Soldier Salutes" during the Tigers' games versus Army and Air Force.



Above Left: LSU coach Paul Mainieri (right) receives his American Baseball Coaches Association Hall of Fame plaque from Gene McArtor of the ABCA. Mainieri was inducted into the ABCA Hall of Fame on January 3, 2014 in Dallas. Above Right: Paul Mainieri (left) is presented with the 2015 Skip Bertman National Coach of the Year Award by the award's namesake at the College Baseball Hall of Fame in Lubbock, Texas, on June 29, 2015.

PAUL MAINIERI AT LSU

2015 National Coach of the Year (College Baseball Foundation, NCBWA) 2009 National Coach of the Year (ABCA, Baseball America, Collegiate Baseball, Rivals.com) 2008 National Coach of the Year (Rivals.com, College Baseball Insider) 2015 and 2009 SEC Coach of the Year

LSU BASEBALL UNDER PAUL MAINIERI

NCAA National Champions 2009 NCAA National Runners-Up 2017

College World Series Appearances 2008, 2009, 2013, 2015, 2017

NCAA Regional Champions 2008, 2009, 2012, 2013, 2015, 2016, 2017

NCAA Tournament National Seeds

2008, 2009, 2012, 2013, 2014, 2015, 2016, 2017 **Southeastern Conference Champions**

2009. 2012. 2015. 2017 **SEC Tournament Champions**

2008, 2009, 2010, 2013, 2014, 2017 **SEC Western Division Champions**

2008, 2009, 2012, 2013, 2015, 2017

PAUL MAIN Spanning 11 seasons, the Paul Mainieri Era at LSU has been distinguished by tremendous success in all facets of the

Fighting Tiger baseball program.

Mainieri has guided the Tigers to the 2009 College World Series national championship and five CWS appearances in the past 10 years. During Mainieri's tenure, LSU has captured a remarkable 29 team championships, including the 2009 NCAA title, seven NCAA Regional championships, five NCAA Super Regional championships, four Southeastern Conference championships, six SEC Tournament titles and six SEC Western Division crowns.

Most recently, Mainieri led the 2017 Tigers to a national runners-up finish at the College World Series. The '17 team also captured the Southeastern Conference championship, the SEC Tournament title and the SEC Western Division crown. The Tigers won 52 games, marking the 13th 50-win season in LSU history and the fourth during Mainieri's tenure.

Mainieri has a 512-202-3 (.716) mark at LSU, and he has the second-highest winning percentage in SEC history, trailing only former LSU coach Skip Bertman, who was 870-330-3 (.724) in 18 seasons from 1984-2001.

Under Mainieri, the Tigers have earned an NCAA Tournament National Seed in each of the past six seasons, making LSU and Stanford (1999-2004) the only schools in NCAA history to capture six straight National Seeds.

Mainieri has guided LSU to the nation's highest win total

HEAD COACH LSU Record (11 seasons): 512-202-3 (.716) Career Record (35 seasons): 1376-694-8 (.664)

over the past 10 seasons (484 wins from 2008-17). Since 2008, LSU has earned eight NCAA Tournament National Seeds. the best mark in the country over that 10-year span.

Mainieri has coached 11 first-team All-Americans at LSU, and 15 of his former Tigers have played Major League Baseball.

His sincere commitment to everyday excellence was recognized in a substantial way on January 3, 2014, in Dallas when he was inducted into the American Baseball Coaches Association Hall of Fame.

Mainieri, a four-time National Coach of the Year, joined in the Hall of Fame his father, Demie Mainieri, who coached Miami-Dade North Community College to 1,012 wins and a national title in his 30-year career. Demie and Paul Mainieri are the only father-son combination in the ABCA Hall of Fame.

Mainieri has a 1,376-694-8 (.664) record in 35 seasons of collegiate coaching at St. Thomas University (1984-88), Air Force (1989-94), Notre Dame (1995-2006) and LSU (2007-present). He is No. 4 on the career wins list for active NCAA coaches, No. 10 in all-time NCAA wins, and he is one of only seven coaches in NCAA history to have won over 1,300 games and a national championship.

He was appointed last fall as the head coach of the 2018 USA Collegiate National Team -- which will play an international tour this summer -- and he served as an assistant coach for Team USA in the summer of 2015.

"Pro ball wasn't a drastic change for me at all. Coach Mainieri and the way he runs the program is the same way the Royals teach. That told me I learned a lot while I was at LSU, and at the time I didn't even know how important that was. Pitching at LSU definitely helped prepare me for the next level."

- LOUIS COLEMAN, KANSAS CITY ROYALS/LOS ANGELES DODGERS; LSU PITCHER (2006-09)



Top Right: Coach Mainieri flew with the U.S. Air Force Thunderbirds in an F-16 fighter jet during a demonstration flight in October 2015 at Chennault International Airport in Lake Charles, La. Middle Right: Mainieri accepted the 2017 Stan Musial Award for Sportsmanship after the Tigers conducted "Soldier Salutes" during their games versus Army and Air Force. Bottom Right: Coach Mainieri (left) worked as an assistant coach for the 2015 USA Collegiate National Team, and he will serve as Team USA head coach in the summer of 2018.

Fifteen of Mainieri's LSU players have already reached the Major Leagues, including pitcher Louis Coleman (Royals, Dodgers), infielder DJ LeMahieu (Cubs/Rockies), pitcher Charlie Furbush (Tigers/Mariners), pitcher Ryan Verdugo (Royals), pitcher Kevin Gausman (Orioles), pitcher Anthony Ranaudo (Red Sox, Rangers, White Sox) infielder Matt Clark (Brewers), outfielder Mikie Mahtook (Rays, Tigers), pitcher Nick Rumbelow (Yankees), pitcher Nick Goody (Yankees, Indians), pitcher Aaron Nola (Phillies), infielder Ryan Schimpf (Padres), infielder Alex Bregman (Astros), outfielder JaCoby Jones (Tigers) and outfielder Andrew Stevenson (Nationals).

LSU players have been chosen in the Major League Baseball Draft on 73 occasions during Mainieri's tenure, including a first-round selection in seven of the past nine seasons - outfielder Jared Mitchell in 2009, pitcher Anthony Ranaudo in 2010, outfielder Mikie Mahtook in 2011, pitcher Kevin Gausman in 2012, pitcher Aaron Nola in 2014, shortstop Alex Bregman in 2015 and pitcher Alex Lange in 2017. The first six players developed into firstround selections under Mainieri after being drafted out of high school (Mitchell, 10th round; Ranaudo, 11th round; Mahtook, 39th round; Gausman, sixth round; Nola, 22nd round; and Bregman, 29th round). Lange was undrafted out of high school and developed into a first-round pick at LSU.

Mainieri's commitment to academic excellence has been

illustrated by the Tigers' performance in the classroom as 115 LSU players have received SEC Academic Honor Roll recoagnition over the past 11 seasons.

Mainieri has established an active community service function within the baseball program, as the Tigers regularly visit hospitals and schools in the Baton Rouge area. The team also participates in the ALS Walk -- promoting awareness of the treatment of Lou Gehrig's Disease -- and in the Buddy Walk, which is designed to encourage acceptance and inclusion of people with Down Syndrome.

Mainieri is personally involved in several philanthropic causes, including Cancer Services of Baton Rouge, the ALS Association, the Baton Rouge Children's Advocacy Center, Prostate Cancer Awareness and the Kelli Leigh Richmond Ovarian Cancer Foundation.

When Mainieri was hired as LSU's coach in June 2006, he expressed a clear vision for the future of the Fighting Tiger program.

"Make no mistake about it," he said. "The goal is to return LSU to the pinnacle position in college baseball. I have all the confidence in the world that we can do that here."

Just three years later, LSU did indeed occupy the pinnacle position in college baseball as the 2009 NCAA National Champions. Mainieri directed the '09 Tigers to the College World Series title, posting a 56-17 overall record,

"I've known Paul throughout his entire career, and he is the epitome of what a college coach should be. His players get better and maximize their talents on the field under his tutelage, but more importantly, the instruction and inspiration he gives them encourages them to become better young men. He makes a tremendous impact upon his players in all facets of their lives, and that's what makes him special. Any father would be proud to say that his son played for Paul Mainieri."

- JIM HENDRY, FORMER CHICAGO CUBS GM ON LSU COACH PAUL MAINIERI











Mainieri's Mentors

Paul Mainieri grew up around the game of baseball on a daily basis and, as the son of a Hall of Fame coach, had the good fortune to be exposed to several outstanding coaches.

Mainieri cites three primary influences in his development as a coach, headed by his father Demie Mainieri, who coached Miami-Dade North Community College to 1,012 wins and a national title in his 30-year career.

"My father laid the foundation for identifying the correct reasons to enter into the coaching profession," says Mainieri.

"Despite his success that he may have encountered, my father emphasized to me that a coach was a teacher first and foremost. Watching how he made such a positive impact on young people's lives was the greatest factor for me wanting to follow in his footsteps."

Mainieri spent his final two seasons as an infielder at the University of New Orleans, where he had the good fortune of playing for legendary UNO coach Ron Maestri. "Coach Maestri showed me how a high intensity level

"Coach Maestri showed me how a high intensity level and work ethic can translate into success," recalls Mainieri. "He used to do the little things-like drag the field and go into the community to raise support - and his charisma resulted in the construction of a beautiful ballpark for our team," says Mainieri.

"He pushed his team hard but would do anything for his players, and his players were very loyal to him. Coach Maestri also relayed to me the importance of recruiting the best athletes - meaning shortstops - and we had six or seven high school shortstops in our everyday lineup."

During his early days in coaching, Mainieri had the chance to meet former Los Angeles Dodgers manager Tommy Lasorda and has maintained a friendship with one of the game's greatest ambassadors.

"Tommy has advised me in so many areas, it's hard to specify any areas of emphasis," says Mainieri of Lasorda, the keynote speaker at the 2008 LSU First Pitch Banquet. "I think from him I really realized how important it is to bring joy to the ballpark every day. The players definitely follow your lead as the coach and the enthusiasm you show for your job will rub off on them."

Mainieri readily credits his success to the guidance of those three Hall of Famers. "To this day, I still regularly call each of these men to ask for their advice," he says. "I think it's safe to say I've learned from the best!"

Paul with his father Demie Mainieri (top) and Tommy Lasorda (bottom).

including a 10-1 mark in NCAA Tournament competition.

The Tigers defeated Texas in the CWS Championship Finals to win the national title, LSU's sixth CWS championship and its first since 2000. Mainieri also guided his squad to the 2009 Southeastern Conference regular-season and tournament titles.

Under Mainieri's leadership, LSU has 301 victories over the past six years and 483 wins over the past 10 seasons - the most in the nation in those spans - and the Tigers are the only team in the country to have earned an NCAA Tournament National Seed in each of the past six seasons. The streak of six straight National Seeds has been accomplished just one other time in NCAA history, by Stanford from 1999-2004. LSU has four Top 5 and six Top 10 finishes in the college baseball polls

over the past 10 seasons. Mainieri's 2017 squad advanced all the way to the College World Series Finals, where the Tigers were defeated by Florida and finished as national runners-up. LSU, a consensus No. 2 in the final rankings, won five championships in 2017 - the Tigers were SEC regular-season champions, SEC Western Division champions, SEC Tournament champions, NCAA Regional champions and NCAA Super Regional champions.

For the first time in its College World Series history, LSU won three straight elimination games in 2017, reaching the

CWS Finals by eliminating Florida State and top-ranked Oregon State, which had a 56-4 record before suffering two straight losses to the Tigers. The 2017 Tigers won 20 of their last 23 games and 25 of their last 30, and the squad compiled a 17-game win streak from May 11-June 17. LSU had a 27-15 record on April 25, but went 25-5 over its final 30 contests.

Six LSU players were selected in the first nine rounds of the 2017 MLB Draft, including pitcher Alex Lange, a first-round selection of the Chicago Cubs.

Despite returning just one starting position player from the previous season, Mainieri led the 2016 LSU squad to the Tigers' fifth straight NCAA Tournament National Seed. LSU and Stanford – which earned six in a row from 1999-2004 – are the only schools to secure five consecutive National Seeds. The '16 Tigers won the NCAA Baton Rouge Regional title, and LSU played host to a Super Regional for the fourth time in five seasons. Eight LSU players were selected in the 2016 MLB Draft, including outfielder Jake Fraley in the second round by the Tampa Bay Rays.

Mainieri was named in 2015 the winner of the Skip Bertman Award as the National Coach of the Year, as he led the Tigers to a nation's-best 54 wins, the SEC regular-season title and a berth in the College World Series. He also received 2015 National Coach of the Year recognition from the National Collegiate Baseball Writers Association.

The '15 Tigers, who were ranked No. 1 for 10 consecutive


weeks during the season, produced three first-team All-America players – shortstop Alex Bregman, pitcher Alex Lange and catcher Kade Scivicque – a mark that tied the school record set in 2013. LSU produced five first-team All-SEC performers, also tying a school record established in 2013. Eight Tigers were selected in the 2015 MLB Draft, including Bregman, the No. 2 overall pick by the Houston Astros.

Mainieri guided the 2014 squad to a 46-16-1 record and a No. 8 National Seed in the NCAA Tournament, marking the third consecutive season the Tigers have earned a National Seed. LSU also leads the nation with 150 victories over the last three years. The '14 Tigers claimed LSU's fifth SEC Tournament title in the past seven seasons, and the LSU pitching staff led the nation with a school-record 17 shutouts. The staff featured junior right-hander Aaron Nola, who earned National Pitcher of the Year recognition and was voted SEC Pitcher of the Year for the second straight season. Nola, who was 11-1 with a 1.47 ERA, was the first-round selection (seventh pick overall) by the Philadelphia Phillies in the 2014 MLB Draft.

Mainieri led the 2013 squad to an SEC record-tying 57 victories (57-11) and a berth in the College World Series. The '13 Tigers captured four championships during a remarkable year, winning the SEC Western Division, the SEC Tournament, an NCAA Regional and an NCAA Super Regional. LSU also established a school record for SEC regular-season victories with a 23-7 league mark.



Playing Days at LSU Mainieri began his collegiate playing career at LSU, earning a letter as a Tiger outfielder in 1976. From LSU, he transferred to Miami-Dade Junior College for a season and then played two seasons



Aim High Mainieri was the first civilian baseball coach at the Air Force Academy.



Fighting Irish Mainieri directed Notre Dame to nine conference titles and a 2002 College World Series appearance.

at the University of New Orleans.

The Paul Mainieri File Pronunciation: Muh-NAIR-ee

Career Record:	1376-694-8 (.664, 35 seasons)
at LSU:	512-202-3 (.716, 11 seasons)
at Notre Dame:	533-213-3 (.714, 12 seasons)
at Air Force:	152-158 (.490, six seasons)
at St. Thomas:	179-121-2 (.598, six seasons)
Birthdate:	August 29, 1957
	.
Hometown:	Miami, Florida
Education:	1980 - B.S. in physical education from Florida International
	1982 - M.S. in sports administration from St. Thomas (Fla.)
Wife:	Married to the former Karen Fejes of New Orleans, La.
Children:	Nicholas (33), Alexandra (32), Samantha (30) and
	Thomas (22)
Grandchildren:	Holden Brooks Roth; Jonathan Demie Mainieri;

Wren Violet Rauber

Coaching Awards

2018 U.S. Collegiate National Team Head Coach
2015 Skip Bertman Award - National Coach of the Year
2015 NCBWA National Coach of the Year
2015 Southeastern Conference Coach of the Year
2015 Louisiana Sportswriters Association Coach of the Year
2014 ABCA Hall of Fame Induction Class
2013 Louisiana Sportswriters Association Coach of the Year
2012 Louisiana Sportswriters Association Coach of the Year
2009 National Coach of the Year (ABCA, Baseball America, Collegiate
Baseball, Rivals.com)
Baseball, Rivals.com) 2009 Southeastern Conference Coach of the Year
2009 Southeastern Conference Coach of the Year
2009 Southeastern Conference Coach of the Year 2009 Louisiana Sportswriters Association Coach of the Year
2009 Southeastern Conference Coach of the Year 2009 Louisiana Sportswriters Association Coach of the Year 2008 National Coach of the Year (Rivals.com,
2009 Southeastern Conference Coach of the Year 2009 Louisiana Sportswriters Association Coach of the Year 2008 National Coach of the Year (Rivals.com, Collegebaseballinsider.com)
2009 Southeastern Conference Coach of the Year 2009 Louisiana Sportswriters Association Coach of the Year 2008 National Coach of the Year (Rivals.com, Collegebaseballinsider.com) 2008 Louisiana Sportswriters Association Coach of the Year
2009 Southeastern Conference Coach of the Year 2009 Louisiana Sportswriters Association Coach of the Year 2008 National Coach of the Year (Rivals.com, Collegebaseballinsider.com) 2008 Louisiana Sportswriters Association Coach of the Year 2001, 2002 & 2006 ABCA Mideast Region Coach of the Year

1984 Sunshine State Conference Coach of the Year

The 2013 team featured three first-team all-Americans, a first for the distinguished LSU Baseball program. Shortstop Alex Bregman was named National Freshman of the Year and the winner of the Brooks Wallace Award as the nation's best shortstop; SEC Pitcher of the Year Aaron Nola was 12-1 on the mound with a 1.57 ERA; and first baseman Mason Katz batted .370 and led the SEC with 16 homers and 70 RBI.

Mainieri was a finalist for the 2013 Skip Bertman National Coach of the Year award, and a school-record nine Tigers were selected in the '13 Major League Baseball Draft.

Mainieri guided the 2012 squad to LSU's second SEC championship in four seasons, as the Tigers posted $\ensuremath{\mathsf{a}}$ 47-18 overall mark and captured the league title with a 19-11conference record. LSU was named the No. 7 National Seed for the 2012 NCAA Tournament, and the Tigers won the NCAA Baton Rouge Regional before playing host to a Super



Top Row (I-r): son-in-law Greg, daughter Alex, son Tommy, daughter Samantha, son-in-law Nick, daughter-in-law Kate, grandson Jonathan, son Nick. Bottom Row (I-r): Coach Paul, granddaughter Wren, grandson Holden, wife Karen.

Regional in Alex Box Stadium.

The 2012 team featured two first-team all-Americans outfielder Raph Rhymes and pitcher Kevin Gausman. Rhymes led the nation in hitting with a .431 (100-for-232) average, and he was named SEC Player of the Year. Gausman was 12-2 on the mound with a 2.77 ERA, and he was the fourth overall selection in the 2012 MLB Draft by the Baltimore Orioles.

Mainieri guided a young 2011 LSU squad to a 36-20 mark, including a 12-3 record over the final 15 games of the season. Though the Tigers finished strong, LSU fell just short of qualifying for the NCAA Tournament. Despite not reaching the postseason, Mainieri and Tigers laid a solid foundation from which to build championship-caliber teams.

Outfielder Mikie Mahtook became the third first-team all-American of the Mainieri era in 2011, and two Tigers - pitcher Kurt McCune and second baseman JaCoby Jones - earned Freshman All-America recognition.

Mainieri's 2010 LSU squad won its third straight SEC Tournament title and advanced to an NCAA Regional for the third consecutive year. LSU posted a 41-22 overall mark that was highlighted by four straight victories in the SEC Tournament in Hoover, Ala. LSU became the first team to win three consecutive conference tournament titles in the format that was adopted by the league in 1996.

Mainieri reached a coaching milestone on the second playing date of the 2010 season, as he earned his 1,000th career victory when LSU defeated Centenary, 25-8, on February 20 in Alex Box Stadium.

2009 - The National Championship Season

LSU's magnificent 2009 season began with LSU ranked No. 1 in the polls and ended with the Tigers still occupying college baseball's summit.

LSU won its first Southeastern Conference regular-season title since 2003, posting a 20-10 SEC mark. The Tigers then became the first league school since Alabama in 2002-03 to win consecutive SEC Tournament titles.

LSU played host to the NCAA Baton Rouge Regional, where the Tigers defeated Southern, Baylor and Minnesota to set up a Super Regional matchup versus Rice in Alex Box Stadium. LSU swept two games from the Owls, earning a berth to the CWS for the second straight season and for the 15th time in school history.

The Tigers defeated Virginia in their CWS opener and recorded two wins over Arkansas to advance to the CWS Championship Finals versus Texas. Trailing 6-4 in the ninth inning of Game 1, the Tigers staged a dramatic two-run rally and eventually prevailed, 7-6, in 11 innings. The Longhorns posted a 5-1 win in Game 2; however, LSU overwhelmed UT, 11-4, in the deciding game to claim the NCAA championship trophy.

Thirteen LSU players received 2009 SEC Academic Honor Roll recognition, and six Tigers were selected in the 2009 Major League Baseball Draft, including four in the first five rounds. Outfielder Jared Mitchell was the first-round choice of the Chicago White Sox, as LSU produced a first-round selection for



National Champs Mainieri celebrates LSU's 2009 national championship on the Rosenblatt Stadium field with his wife, Karen.



7th Inning at Wrigley Mainieri sang "Take Me Out to the Ball Game" at Wrigley Field on July 26, 2009 during the Chicago Cubs' game with the Cincinnati Reds.



Mainieri Field St. Thomas University in Miami honored Paul Mainieri in March 2013 by naming its new baseball facility Paul Demie Mainieri Field. LSU played a game in Baton Rouge on the night of the ceremony, so Mainieri was represented by his dad, Demie.



Paul Mainieri and the '09 National Champions visited the U.S. Capitol and other Washington, D.C. landmarks on September 30, 2009.

the first time since 2003.

Also among the drafted players was Louis Coleman, a 2009 First-Team all-American and the SEC Pitcher of the Year chosen in the fifth round by the Kansas City Royals.

2008 - Return to Omaha

COACHES

Mainieri first guided LSU back into prominence in 2008 as the Tigers advanced to the College World Series, earning a berth to Omaha for the first time since 2004.

Mainieri, named 2008 National Coach of the Year by Rivals.com and by CollegeBaseballInsider.com, directed the Tigers to a 49-19-1 record. LSU, which was predicted to finish fifth in the SEC Western Division in the preseason league coaches' poll, won 26 of its final 29 games during a remarkable late-season surge.

Mainieri's promise to LSU fans to attract the nation's best players had been fulfilled during his staff's first recruiting season, as Collegiate Baseball magazine rated the Tigers' 2007 class No. 1 in the country. The recruiting class -- which included nine players selected in the Major League Baseball Draft -- combined with LSU's returning players to form an outstanding 2008 club.

With four weeks remaining in the regular season, the '08 LSU club was 23-16-1 overall and in 11th place in the overall SEC standings with a 6-11-1 record; however, the Tigers posted a conference-record 23-game win streak that saw LSU claim the SEC Western Division title, the SEC Tournament championship and the NCAA Baton Rouge Regional championship.

LSU's 23-game surge ended with a loss to UC Irvine in Game 1 of the NCAA Baton Rouge Super Regional, but the Tigers won the next two games over the Anteaters to advance to the College World Series for the 14th time in school history and for the first time since 2004. LSU placed fifth in Omaha with a 1-2 record, marking the Tigers' first Top 5 CWS finish since the 2000 squad claimed the national title.

Fourteen LSU baseball players - the most in the program's

history - were named to the 2008 Southeastern Conference Academic Honor Roll.

Building the LSU Foundation

It is Mainieri's goal to finish his collegiate baseball career in the same place it began 42 years ago. He earned a letter in 1976 as a freshman outfielder at LSU, where he also met his future wife, Karen, then a Fighting Tiger cheerleader. He completed his playing career at the University of New Orleans, and, after enjoying great success as a head coach at St. Thomas (Fla.) University, the Air Force Academy and Notre Dame, Mainieri returned to Baton Rouge for the 2007 season eager to enhance the Fighting Tigers' storied tradition.

Mainieri and his staff laid the foundation for the future of the LSU program during the '07 season, as the Tigers posted a 29-26-1 overall mark. Despite its inexperience -- the Tigers often featured four true freshmen in the batting order -- LSU was in contention for an NCAA Tournament bid through the final weekend of the regular season.

The '07 Tigers won four SEC series over Top 25 teams, as LSU posted series victories over No. 3 Arkansas, No. 13 Ole Miss, No. 15 Mississippi State (a 2007 CWS participant) and No. 25 Alabama.

LSU was led by junior right-hander Jared Bradford, a second-team All-SEC selection who posted either a win or a save in 10 of the Tigers' 12 SEC victories. Outfielder Blake Dean and catcher Sean Ochinko each received Freshman All-SEC recognition for their outstanding rookie seasons.

At Notre Dame (1995-2006)

Mainieri established an unparalleled standard of excellence during his tenure at Notre Dame (1995-2006), leading his teams to 11 40-win seasons, nine conference titles, nine NCAA Regional appearances and a berth in the 2002 College World Series, marking the school's first CWS trip since 1957.

Mainieri Proteges

Paul Mainieri's influence extends throughout the game of baseball, as several of his former assistant coaches and players presently work as coaches or administrators:





Virginia Coach Brian O'Connor

Al Avila	General Manager, Detroit Tigers; Former
	Head Coach, St. Thomas University
Eric Campbell	General Manager, Team USA
Brian O'Connor	Head Coach, Virginia
Mike Kazlausky	Head Coach, United States Air Force Academy
Cliff Godwin	Head Coach, East Carolina
Blake Dean	Head Coach, University of New Orleans
Will Davis	Head Coach, Lamar
Cory Mee	Head Coach, Toledo
Dave Schrage	Head Coach, Butler
Andy Cannizaro	Head Coach, Mississippi State
Terry Rooney	Asst. Coach, Houston; Former Head Coach, UCF
David Grewe	Former Head Coach, Michigan State

Former Players

Allen Greene	Director of Athletics, Auburn
Mike Kazlausky	Head Coach, United States Air Force Academy
Blake Dean	Head Coach, University of New Orleans
Will Davis	Head Coach, Lamar
Marty Smith	Head Coach, College of Central Florida
Rick Hitt	Head Coach, South Florida State College
Nolan Cain	Assistant Coach, LSU
Sean Ochinko	Assistant Coach, LSU
Micah Gibbs	Director of Player Development, LSU
Nate Fury	Coordinator of Operations, LSU
Eddie Smith	Assistant Coach, Tulane
Mitch Mormann	Assistant Coach, South Dakota State

"Paul was destined to be a baseball coach early on, as he learned from the best -- his Hall of Fame father, Demie. Over his coaching career, Paul has had the opportunity to impact hundreds of fortunate young men, who have learned firsthand about such values as teamwork, commitment, hard work and loyalty. He taught the very same lessons that he learned from his Dad and simply continued to pass them on to others. Paul Mainieri as a head coach embodies all that one could hope to instill in his players -- to be successful on the field and, even more importantly, to succeed at the game of life off the field."

- RANDY BUSH, CHICAGO CUBS ASSISTANT GENERAL MANAGER/TWO-TIME WORLD SERIES CHAMPION WITH MINNESOTA TWINS

2018 BASEBALL OFFICIAL YEARBOOK

Mainieri led to Notre Dame to an NCAA Regional in every season from 1999-2006, making the Irish one of 10 teams to appear in every NCAA Tournament in that eight-year span.

Sixty of Mainieri's Notre Dame players were drafted or signed free-agent contracts, and 19 were selected in the first 10 rounds of the Major League draft. His Irish players also combined for 14 All-America and 10 Academic All-America seasons.

Mainieri's Notre Dame teams combined for a 100-percent graduation rate (71 of 71) among players who completed their eligibility.

Seven of Mainieri's former Notre Dame players reached the Major League level, including six pitchers – Brad Lidge, Aaron Heilman, Jeff Samardzija, Jeff Manship , John Axford, and Christian Parker. Former Irish infielder Matt Macri made his big league debut in 2008.

In 12 seasons of Big East Conference play, the Irish won more league games (192-67-2, .740) than any other team in the conference.

Mainieri established in 2002 the Opening Night Dinner at Notre Dame, an event that he continues to hold each year at LSU. The event, now known as the First Pitch Banquet, has featured an impressive lineup of keynote speakers: Hall of Fame manager Tommy Lasorda, former Chicago Cubs GM Jim Hendry, Golden Spikes Award winner Ben McDonald, two-time MLB World Series champion Ryan Theriot, ESPN baseball analyst Kyle Peterson, award-winning author John Grisham and legendary pitcher Roger Clemens.

Mainieri's Early Years

A former Chicago White Sox farmhand, Mainieri was the first civilian baseball coach at Air Force and averaged 26 wins in six seasons (1989-'94) for a program that averaged just 15 wins in the six previous years. His 1994 squad led the nation in hitting (.360), slugging (.623) and triples (0.76 per game).

Mainieri coached six seasons at St. Thomas University in Miami, Fla. Four of Mainieri's teams at St. Thomas were ranked in the NCAA Division II Top 10 during the season. The 1984 Sunshine State Conference Coach of the Year saw his St. Thomas teams average 30 wins per season (after an average of just 18 wins in the six previous years). St. Thomas named its new baseball facility in Mainieri's honor in March 2013.

Fifteen of Mainieri's St. Thomas players entered pro baseball, with Joe Klink, Dane Johnson and Dan Rohrmeier each going on to appear on Major League rosters. Klink played with the 1987 Minnesota Twins and 1989 Oakland A's World Series championship teams while also pitching with the Florida Marlins Mainieri's coaching career began at his alma mater, Columbus High School in Miami, where he served as assistant baseball and football coach for three years before taking over at

in 1994.

St. Thomas in the fall of 1982. He also spent the final three years at St. Thomas as director of athletics.

Mainieri was inducted into the Columbus High School Sports Hall of Fame in October 2009.


A four-year letterwinner in college, Mainieri played one season at LSU, one season for his father, legendary JUCO coach Demie Mainieri, at Miami-Dade North Community College, and two seasons at the University of New Orleans. The second baseman helped the Privateers win two Sun Belt Conference titles and advance to the 1979 NCAA Tournament during his senior season.

After completing his undergraduate degree requirements at Florida International (1980), Mainieri played two minor-league seasons before earning a master's in sports administration from St. Thomas in 1982.

Born August 29, 1957, in Morgantown, W.Va., Mainieri and his wife, Karen, have four children – Nicholas (34), Alexandra (33), Samantha (31) and Thomas (23), and three grandchildren, Holden, Jonathan and Wren.

Mainieri Coaching Record

	IIIIEII CUALI			
YEAR	SCHOOL	RECORD	PCT.	NOTES/HONORS
1983	St. Thomas (Fla.)	19-25-1	.445	Cataghan regard for wing Curphing Chata Conference Count of V
1984	St. Thomas (Fla.)	37-14	.725	Set school record for wins, Sunshine State Conference Coach of Year
1985	St. Thomas (Fla.)	31-21	.596	
1986	St. Thomas (Fla.)	23-24	.489	Lad nation with 240 team betting ave
1987	St. Thomas (Fla.)	35-21 33-16-1	.625	Led nation with .340 team batting avg.
1988	St. Thomas (Fla.)	33-16-1 179-121-2	.670 .596	Winningsont sanah in St. Thomas history at the sanahysics of his target
3t. 110	omas Totals (6 years)	177-121-2	.370	Winningest coach in St. Thomas history at the conclusion of his tenure
1989	Air Force	27-27	.500	Set school records for Western Athletic Conference wins (13)
1990	Air Force	26-34	.433	
1991	Air Force	22-27	.449	
1992	Air Force	23-24	.489	
1993	Air Force	28-22	.560	Team led nation in triples, second-most wins in team history, best AFA record since '82
1994	Air Force	26-24	.520	Team led nation with .360 batting average
Air For	ce Totals (6 years)	152-158	.490	Second-winningest coach in Air Force history
1995	Notre Dame	40-21	.656	Midwestern Collegiate Conf. Western Div. champs, most wins by first-year ND coach
1996	Notre Dame	44-18	.710	Participated in NCAA South I Regional (Tuscaloosa, Ala.)
1997	Notre Dame	41-19	.683	BIG EAST National Division champions, top winning percentage (15-6) in Big East
1998	Notre Dame	41-17	.707	Notre Dame's 10th straight 40-win season; Irish finish 12th in nation for team ERA
1999	Notre Dame	43-18	.705	National Coach of the Year (CBI); BIG EAST regular-season champ (20-5); NCAA host
2000	Notre Dame	46-18	.719	Reached title game of NCAA Starkville Regional; fourth-most wins in school history
2001	Notre Dame	49-13-1	.786	Big East/Midwest Region Coach of the Year; #1 ranking; Big East champs; NCAA host
2002	Notre Dame	50-18	.735	Mideast Region Coach of the Year; Big East champs; College World Series participant
2003	Notre Dame	45-18	.714	First Big East Tournament repeat champion since 1986; NCAA Regional participant
2004	Notre Dame	51-12	.809	First team to win three straight BIG EAST Tournament titles; NCAA Regional participant; school-record win total for 3rd time in 4 years
2005	Notre Dame	38-24-1	.611	Extended unprecedented run of Big East Tournament titles to 4; NCAA Regional finalist
2006	Notre Dame	45-17-1	.722	ABCA Mideast Region Coach of the year; extended unprecedented run of Big East Tournament titles to 5; NCAA Regional participant; Big East regular-season champs;
				set ND record with 23-game win streak (nation's longest in '06)
UND To	otals (12 Years)	533-213-3	.714	60 of Mainieri's ND players were drafted or signed professional free-agent contracts during his tenure
2007	LSU	29-26-1	.527	LSU wins four SEC series against Top 25 teams
2008	LSU	49-19-1	.717	LSU wins SEC West and SEC Tournament; advances to CWS for first time since '04; No. 6 final national ranking
2009	LSU	56-17	.767	LSU wins College World Series title for first time since 2000; Tigers also claim SEC regular season and tournament crowns
2010	LSU	41-22	.651	LSU wins third consecutive SEC Tournament title and participates in NCAA Los Angeles Regional
2011	LSU	36-20	.643	LSU wins 12 of final 15 games and posts a 23-3 mark in non-conference action
2012	LSU	47-18	.723	LSU wins 2012 SEC championship and earns No. 7 National Seed for NCAA Tournament
2013	LSU	57-11	.838	LSU earns berth to 2013 College World Series; finishes season No. 5 in Baseball America rankings
2014	LSU	46-16-1	.738	LSU earns the NCAA Tournament No. 8 National Seed; Tigers win fifth SEC Tournament title in seven seasons
2015	LSU	54-12	.818	LSU wins SEC Championship and advances to the College World Series; Tigers lead the nation with 54 wins
2016	LSU	45-21	.692	LSU becomes just the second school in NCAA history to earn five straight NCAA Tournament National Seeds
2017	LSU	52-20	.722	LSU advances to the CWS Finals and finishes No. 2 in the nation; Tigers win SEC Regular Season, Tournament and Western Division titles
	tals (11 Years)	512-202-3		LSU enters the 2018 season ranked No. 9 in the USA Today preseason poll
	r Head Coaching Record:			



Mainieri Records vs. Opponents

"Paul's strong baseball pedigree is one of his most admirable and valuable traits. He has Louisiana roots. He played at LSU and at UNO. He understands our culture and he appreciates the nuances of our people."

> - SKIP BERTMAN, FORMER LSU ATHLETICS DIRECTOR AND HALL OF FAME COACH

LOSSES TIES

Λ 14 Λ 11 0 Λ

3 15

10

19

14 5

Λ 10 2

15 Λ

Mainieri in the NCAA Tournament

At LSU: 46-20 (.697) (24-5 in regionals, 11-5 in super regionals, 11-10 in CWS) At Notre Dame: 20-19 (.513) (17-16 in regionals, 2-1 in super regionals, 1-2 in CWS) CAREER TOTAL: 66-39 (.629) (41-21 in regionals, 13-6 in super regionals, 12-12 in CWS)

TEAM Air Force	WINS 6	LOSSES O	TIES O	TEAM IUPUI	WINS 5	LOSSES O	TIES O	TEAM Princeton	WII 5
Akron	1	0	0	Indiana State	2	1	0	Providence	7
Alabama	29	10	0	Indiana Tech	4	1	0	Purdue	11
Alcorn State	7	0	0	Indianapolis	2	0	0	Regis	2
Appalachian State	1	2	0	lowa	4	1	0	Rhodes College	1
Arizona	2	2	0	IPFW	3	0	0	Rice	7
Arizona State	1	2	0	Jackson State	1	0	0	Rochester	1
Arkansas	30	12	0	Jacksonville	0	1	0	Rutgers	23
Arkansas Little-Rock	1	0	0	James Madison	1	0	0	Sacred Heart	4
Army	10	3	0	Kansas	4	2	0	St. John's	20
Auburn	24	10	0	Kent State	1	1	0	St. Mary's (Calif.)	3
Ball State	5	5	0	Kentucky	15	12	1	St. Mary's (Texas)	1
			-				0		
Baylor	3	2	0	Lamar	5	1	· · · · · · · · · · · · · · · · · · ·	St. Norbert's	2
Binghamton	1	0	0	Lehigh	1	0	0	St. Thomas	1
Boston College	26	7	0	Lewis and Clark State	1	0	0	Sacramento State	2
Bowling Green	9	2	0	Lipscomb	1	2	0	Sam Houston State	2
Brown	4	0	0	Long Beach State	1	1	0	San Diego	1
Butler	7	0	0	Louisiana College	2	0	0	San Diego State	2
BYU	5	22	0	Louisiana-Lafayette	11	3	0	San Francisco	2
Cal State Fullerton	4	4	0	Louisiana-Monroe	2	0	0	Seton Hall	22
Cameron (OK)	1	0	0	Louisiana Tech	1	0	0	Siena Heights	2
	6	0	0	Louisville	2	2	0		2
Centenary Control Florida			-				-	South Alabama	
Central Florida	8	2	0	Loyola (LA)	3	0	0	South Carolina	16
Central Michigan	8	4	0	Manchester	6	0	0	South Connecticut	1
Chicago	1	0	0	Maryland	6	0	0	South Dakota State	0
Chicago State	11	1	0	McNeese State	10	2	0	South Florida	4
Christian Brothers	2	0	0	Memphis	2	5	0	Southeastern Louisiana	13
Cincinnati	7	0	0	Merchant Marines	3	0	0	Southern	11
Cleveland State	7	1	0	Metro State	7	2	0	Southern California	3
Coastal Carolina	0	2	0	Miami (FL)	2	6	0	Southern Colorado	2
							-		
College of Charleston	0	1	0	Miami (OH)	1	0	0	Southern Illinois	9
College of Southwest	4	2	0	Michigan	9	6	0	Southern Miss	9
Colorado College	19	0	0	Michigan State	2	1	0	Southern Utah	1
Colorado Mines	2	1	0	Minnesota	3	3	0	Southwest Missouri State	2
Colorado State	9	6	0	Mississippi State	30	13	0	(Southwest) Texas State	2
Connecticut	19	6	1	Mississippi Valley State	4	0	0	Stanford	0
Creighton	8	7	0	Missouri	11	1	0	Stephen F. Austin	2
Dallas	1	0	0	Navy	8	2	1	Stetson	4
	3	0	0			2	·		4
Dartmouth		-	-	Nebraska	2		0	Stony Brook	
Dayton	3	2	0	Nevada	1	0	0	Tennessee	14
Denver	8	2	0	New Mexico	9	18	0	Texas	2
Detroit	8	0	0	New Mexico Highlands	5	1	0	Texas A&M	8
Dominican College	1	0	0	New Mexico State	2	6	0	Texas Christian	0
Duke	1	1	0	New Orleans	15	12	0	Texas-Pan American	4
Duquesne	7	0	0	Newman	1	0	0	Texas-San Antonio	2
Eastern Illinois	4	0	0	Nicholls State	11	2	0	Texas Southern	3
Eastern Michigan	4	1	0	North Carolina	1	4	0	Texas Tech	2
		-	-		•	-	-		
Evansville	1	1	0	North Carolina State	0	1	0	Toledo	11
Fairfield	1	0	0	North Carolina Wilmington	2	0	0	Tulane	15
Florida	15	23	0	North Florida	1	1	0	UC Irvine	4
Florida A&M	2	0	0	Northern Colorado	10	3	0	UCLA	0
Florida Atlantic	2	0	0	Northern Illinois	4	2	0	UC Santa Barbara	1
Florida International	1	8	0	Northern Iowa	7	1	0	Utah	6
Florida Memorial	4	0	0	Northeastern	2	2	0	Utah Valley	1
Florida State	5	1	0	Northeastern Illinois	6	2	0	Valparaiso	12
	3		0		2	4	0	Vanderbilt	12
Fordham Ford Have Chate	-	0	-	Northwestern	-	-	-		
Fort Hays State	1	1	0	Northwestern State	12	1	0	Villanova	28
Fresno State	1	0	0	Notre Dame	2	5	0	Virginia	2
George Washington	1	0	0	Nova (FL)	1	1	0	Virginia Tech	7
Georgetown	30	3	0	Oakland (MI)	10	0	0	Wake Forest	5
Georgia	17	7	2	Ohio State	2	1	0	Washington	5
Georgia Tech	0	2	0	Oklahoma	2	1	0	Washington State	1
	7	0	0	Ole Miss	21	16	0	West Virginia	
Grambling State									23
Harvard	2	0	0	Oral Roberts	2	1	0	Western Michigan	8
Hawaii	4	11	0	Oregon State	4	1	0	Western New Mexico	2
Hillsdale	2	0	0	University of the Pacific	1	0	0	Wichita State	3
Hofstra	1	0	0	Penn State	5	2	0	William & Mary	3
Holy Cross	3	0	0	Pepperdine	3	0	0	Winthrop	1
Houston	2	2	0	Pittsburgh	21	8	0	Wisconsin-Milwaukee	7
Illinois	6	3	0		1	0	0	Wright State	1
				Portland	1	U	U		
Illinois-Chicago	4	1	0					Wyoming	10
Indiana	5	1	0					Xavier	1



Alan Dunn, who was named the 2015 National Pitching Coach of the Year by Collegiate Baseball newspaper, is in his seventh season as LSU's pitching coach.

During Dunn's six-season LSU tenure (2012-17), the Tigers have earned six NCAA Tournament National Seeds, three College World Series appearances, five NCAA Regional titles, three SEC championships, four SEC Western Division titles and three SEC Tournament crowns.

Dunn has coached four Major League Baseball pitchers at LSU, including starting pitchers Kevin Gausman of the Baltimore Orioles and Aaron Nola of the Philadelphia Phillies, both of whom were first-round draft choices. Dunn's other MLB products at LSU are Nick Goody, a reliever for the Cleveland Indians, and Nick Rumbelow, who pitched in the New York Yankees' bullpen.

Dunn has produced a total of 18 LSU pitchers that were selected in the Major League Baseball draft, including nine in the first 10 rounds.

Dunn was the minor league pitching coordinator for the Baltimore Orioles when he was hired in June 2011 as the pitching coach for the LSU program. He has 22 years of experience as a pitching coach on the professional level, and he has coached more than 25 pitchers that have advanced to Major League Baseball.

Dunn in 2017 guided an LSU staff that helped carry the Tigers to the SEC title and the national runners-up finish at the College World Series. The staff featured all-America right-hander Alex Lange, the first-round draft selection of the Chicago

Cubs, and left-hander Jared Poche', who set LSU career records for most victories (39) and most starts (70).

The 2017 Tigers finished No. 2 in the SEC in strikeouts (626) and No. 3 in the league in opponent batting average (.229) and in ERA (3.59). Poche' was No. 1 in the league with 12 wins, and Lange was No. 2 in the SEC with 150 strikeouts.


Dunn directed a Fighting Tiger staff in 2015 that



Alan Dunn with wife Jay and children Davis and Bailey.

#34 • ASSOCIATE HEAD COACH

ALAN DUNN 2015 National Pitching Coach of the Year



Alan Dunn (center) was the recipient of the 2015 National Pitching Coach of the Year Award. He was joined at the presentation by LSU coach Paul Mainieri (right) and John Pinkman (left) of Collegiate Baseball magazine.

helped lead the team to the SEC championship and a berth in the College World Series. The staff, which was No. 2 in the SEC in ERA (2.98) and in opponent batting average (.230), was led by right-hander Alex Lange, the National Freshman Pitcher of the Year and the SEC Freshman of the Year. Lange, a first-team all-American, was 12-0 with a 1.97 ERA and 131 strikeouts in 114 innings.

In 2014, Dunn directed an LSU staff that led the nation with a school-record 17 shutouts. LSU was No. 1 in the SEC in fewest runs allowed (180), No. 1 in WHIP (1.09), No. 2 in ERA (2.60) and No. 3 in hits allowed per nine innings (6.99). The Tigers ranked fifth in the nation in hits allowed per nine innings and sixth in WHIP.

Dunn supervised the development of LSU first-team all-American Aaron Nola, who was named 2014 National Pitcher of the Year by the College Baseball Foundation, and he was voted SEC Pitcher of the Year for the second straight season. Nola was the seventh overall selection in the 2014 MLB Draft by the Philadelphia Phillies.

Dunn in 2013 directed an LSU pitching staff that posted a 2.40 ERA, which ranked second in the SEC and No. 3 in the nation. The Tigers were also No. 2 in the league in opponent batting average (.218) and No. 3 in the conference in strikeouts (506). Four members of the 2013 LSU staff were selected in the first 14 rounds of the MLB Draft.

In 2012, Dunn coached LSU first-team all-American and current Major Leaguer Kevin Gausman, who led the SEC in wins (12) and strikeouts (135). Gausman was the No. 4 overall selection in the 2012 MLB Draft by the Orioles.

Prior to arriving at LSU, Dunn spent three full seasons and the end of 2007 as Baltimore's major league bullpen coach before becoming the Orioles' minor league pitching coordinator prior to the 2011 season. He served as pitching coach at every level from Class A to AAA in his 15 (1993-2007) with the Chicago Cubs.

Dunn pitched professionally for two years in the Detroit Tigers farm system. He was the Tigers' fourth-round selection (95th player overall) in the 1983 MLB Draft out of the University of Alabama, where he played for the Crimson Tide's '83 College World Series runners-up team.

He worked as an assistant coach at Vanderbilt in 1991 and 1992 prior to beginning his coaching career at the pro level.

Dunn earned a bachelor's of science degree in physical education from UAB in 1991. He and his wife, Jay, have two children – a son, Davis, and a daughter, Bailey.

The Dunn File

Birthdate: November 19, 1961 Hometown: Gadsden, Ala. Wife: Jay Children: Davis, Bailey Alma Mater: UAB, 1991	Year at LSU:	Seventh
Wife: Jay Children: Davis, Bailey	Birthdate:	November 19, 1961
Children: Davis, Bailey	Hometown:	Gadsden, Ala.
	Wife:	Jay
Alma Mater: UAB, 1991	Children:	Davis, Bailey
	Alma Mater:	UAB, 1991

Playing Career

 1981-83
 Alabama

 1983-84
 Detroit Tigers and New York Mets affiliates

Coaching Experience

2012-	LSU (pitching coach; associate head coach, 2017)
2011	Baltimore Orioles Minor League
	Pitching Coordinator
2007-2010	Baltimore Orioles Bullpen Coach
2007	Chicago Cubs Minor League
	Pitching Coordinator
2006	Pitching Coach, Iowa Cubs, Pacific Coast League,
	AAA (Cubs)
1998-2005	Pitching Coach, West Tennessee
	Diamond Jaxx, Southern League, AA (Cubs)
1997	Pitching Coach, Daytona Cubs,
	Florida State League, A (Cubs)
1995-96	Pitching Coach, Rockford
	Cubbies, Midwest League, A (Cubs)
1994	Pitching Coach, Peoria Chiefs,
	Midwest League, A (Cubs)
1993	Pitching Coach, Geneva Cubs,
	New York-Penn League, A (Cubs)
1991-92	Assistant Coach, Vanderbilt



COACHES

NOLAN CAIN #39 • ASSISTANT COACH & RECRUITING COORDINATOR





Former LSU pitcher Nolan Cain was promoted to assistant coach/recruiting coordinator in November 2016 after working for one season as the Tigers' volunteer coach and for two seasons as coordinator of operations.

During Cain's four seasons on the LSU staff, the Tigers have earned four NCAA Tournament National Seeds, two College World Series appearances, three NCAA Regional titles, two SEC championships, two SEC Western Division titles and two SEC Tournament crowns.

Cain, 32, who also serves as LSU's third-base coach and catchers coach, manages all aspects of the Tigers' recruiting process. His 2017 recruiting class was ranked No. 5 in the nation by Collegiate Baseball newspaper.

Cain, a reliever on LSU's 2009 national championship team, has handled a number of responsibilities with the baseball program, including team travel, budgeting, community relations and the operation of the Paul Mainieri LSU Baseball Camp.

Cain made 73 career relief appearances for the Tigers in four seasons (2006-09). The right-hander was a physical presence on the mound with solid fastball and an excellent breaking pitch. He received his LSU degree in May 2009 and pitched in the minor leagues after signing a free agent contract with the Detroit Tigers in June 2009.

Cain, a native of Cantonment, Fla., helped lead LSU to the '09 national title, making 19 appearances on the mound while recording a 5-0 mark and a 4.01 ERA in 33.2 innings with 10 walks and 38 strikeouts. He provided an excellent relief outing in Game 2 of the College World Series Finals versus Texas, firing 3.1 shutout innings with four strikeouts.

Cain and his wife, the former Kristen Hobbs, have a son, Cason, and a daughter, Ryann. Kristen played softball at LSU from 2004-07 and now works as the Special Events and Community Relations Coordinator for the LSU athletic department.

The Cain File

Year at LSU:	Fifth
Birthdate:	January 2, 1986
Hometown:	Cantonment, Fla.
Wife:	Kristen
Children:	Cason, Ryann
Education:	LSU, 2009
	B.A. in interdisciplinary studies

Playing Career

2006-2009	LSU
2009	Detroit Tigers farm system

Coaching Career

2017-	LSU (assistant coach/recruiting coordinator
2016	LSU (volunteer coach)
2013-15	LSU (coordinator of baseball
	operations)



Nolan and Kristen Cain with son, Cason, and daughter, Ryann.



COACHES



MICAH GIBBS

The Gibbs File

Year at LSU:	Third
Birthdate:	July 27, 1988
Hometown:	Pflugerville, Texas
Education:	LSU, 2014; B.S. in Sport Administration
Playing Career	
2008-10	LSU
2010-15	Chicago Cubs, Kansas City Royals, Los
	Angeles Dodgers minor league organizations
Coaching Career	

 2016
 LSU (coordinator of baseball operations)

 2017
 LSU (volunteer coach/hitting coach)

 2018
 LSU (director of player development)

Former LSU catcher Micah Gibbs will serve as the Tigers' Director of Player Development for the 2018 season. He was scheduled to begin his second season as the Volunteer Coach/Hitting Coach; however, he suffered a serious knee injury prior to the season, necessitating the move from the field to an administrative role for 2018.

An all-American who produced one of the highest single-season batting averages in LSU history in 2010, Gibbs originally joined the Tigers' staff as coordinator of operations prior to the 2016 season after playing six years of minor league baseball and reaching the AAA level.

Gibbs, 29, was named the Tigers' volunteer coach and hitting coach in November 2016, and he helped lead LSU to the 2017 SEC regular-season and tournament titles and the national runners-up finish at the College World Series by directing a prolific offense that was No. 1 in the SEC in RBI (448), and No. 2 in the league in batting average (.289) total bases (1,053), base hits (702), runs scored (482) and on-base percentage (.384).

Gibbs coached LSU rightfielder Greg Deichmann, a second-round draft selection who earned 2017 firstteam All-America honors after hitting .308 with team highs of 19 homers and 73 RBI. Gibbs also mentored shortstop Kramer Robertson, a third-team all-American and fourth-round draft choice, and two Freshmen All-Americans – third baseman Josh Smith and centerfielder Zach Watson.

Along with his on-field experience, Gibbs has handled a number of responsibilities with the baseball program, including team travel, budgeting, community relations and the operation of the Paul Mainieri Baseball Camp.

Gibbs, native of Pflugerville, Texas, started 177 games in three seasons (2008-10) at LSU, batting .336 (221-for-657) with 46 doubles, five triples, 18 homers and 137 RBI. He earned second-team All-America and first-team All-SEC honors in 2010, when he hit .388 (95-for-245) with 14 doubles, three triples, 10 homers and 60 RBI. The .388 average ranks among the Top 10 highest single-season averages in LSU annals.

Gibbs helped lead the Tigers to the College World Series title in 2009, batting .294 (70-for-238) with 16 doubles, two triples, six homers and 42 RBI. He was also the starting catcher for the United States National Team that won a gold medal at the 2008 World Championships in the Czech Republic.

Gibbs was selected in the third round of the 2010 MLB Draft by the Chicago Cubs, and he played for six seasons in the farm systems of the Cubs, the Kansas City Royals and the Los Angeles Dodgers. Gibbs earned an LSU degree in sport administration in December 2014.



LEON LANDRY

UNDERGRADUATE ASSISTANT COACH

The Landry File Year at LSU: First Birthdate: September 20, 1989 Hometown: Baker, La. Education: Pursuing a Sport Administration degree at LSU

Leon Landry, who helped lead LSU to the 2009 College World Series title, will work in 2018 as the Tigers' undergraduate assistant coach as he pursues an LSU degree.

Landry, a Baton Rouge native, started 162 games as an outfielder at LSU from 2008-10, and he was the third-round selection of the Los Angeles Dodgers in the 2010 MLB Draft. He played for eight seasons in the Dodgers, Seattle Mariners and Cincinnati Reds organizations before retiring from professional baseball and returning to LSU to earn his degree.

Landry is the seventh former LSU player to become an undergraduate assistant coach under Paul Mainieri. The others are infielder Buzzy Haydel, outfielder/first baseman Blake Dean, outfielder Alex Edward, infielder Christian Ibarra, pitcher Brent Bonvillian and catcher/first baseman Sean Ochinko.

Landry hit .300 during LSU's 2009 national championship season with 10 doubles, 12 homers, 41 RBI, 38 runs and nine steals. He tied the LSU single-game record with three home runs at Mississippi State on May 16 of that year.

Landry batted .338 (81-for-240) in 2010 with 12 doubles, six triples, six homers, 45 RBI and 16 stolen bases. He was named to the NCAA Los Angeles Regional All-Tournament team after hitting .462 (6-for-13) in three games with two doubles and two runs scored.

Originally drafted in the 36th round by the Cincinnati Reds in 2007 as a Baker High School senior, Landry elected to enroll at LSU and made an immediate impact in his freshman year as the Tigers advanced to the 2008 College World Series. He had five doubles, three homers, 11 RBI, three steals and 20 runs during LSU's SEC-record 23-game win streak from April 22-June 1 of the '08 season.



SEAN OCHINKO

The Ochinko File Year at LSU: Second October 21 1983 Rirthdate: Hometown: Parkland, Fla Education LSU, 2017; B.A. in interdisciplinary studies Plaving Career 2007-09 LSU 2009-15 Toronto Blue Jays minor league system **Coaching Career** LSU (undergraduate assistant coach) 2017 2018-LSU (volunteer coach/hitting coach)

Sean Ochinko will work this season as the Tigers' Volunteer Coach and Hitting Coach after serving last season as LSU's undergraduate assistant coach while completing his degree requirements. Ochinko helped lead the '17 Tigers to the SEC championship and the national runners-up finish at the College World Series.

Ochinko was appointed to the volunteer coach/hitting coach position in January 2018 after Micah Gibbs suffered a serious knee injury and was assigned the role of Director of Player Development for the 2018 season.

Ochinko, 30, was a catcher/first baseman at LSU from 2007-09, and he helped lead the Tigers to the 2009 College World Series title. He played in 65 games (63 starts) in 2009, batting .333 (78-for-234) with 15 doubles, nine homers, 57 RBI and 46 runs.

Ochinko was LSU's top hitter in '09 postseason games, batting .362 (17-for-47) with three doubles, two homers, 13 RBI and seven runs. He hit .368 (7-for-19) in the College World Series with one double, two homers, seven RBI and four runs.

Ochinko collected a career-high four hits in his final collegiate game, as he was 4-for-5 with a homer and three RBI in Game 3 of the CWS Finals versus Texas.

A native of Parkland, Fla., Ochinko was selected in the 11th round of the 2009 MLB Draft by the Toronto Blue Jays, and he played seven seasons in the minor leagues, advancing to the Triple-A level.



NATE FURY COORDINATOR OF OPERATIONS

The Fury File

Year at LSU:	Second
Birthdate:	February 6, 1991
Hometown:	Harahan, La.
Education:	LSU, 2014
	B.S. in Sport Administration
	•

Nate Fury, an LSU pitcher in 2013 and 2014, was named in January 2017 as the Tigers' coordinator of baseball operations. Fury, 27, handles a number of duties, including team travel, budgeting, community relations and working as the team liaison with the Coaches Committee, LSU's year-round booster club.

Fury, a native of Harahan, La., made 46 career relief appearances for the Tigers, posting a 5-2 record and a 2.45 ERA in 47.2 innings with 38 strikeouts. He made 20 relief appearances in 2013, helping LSU to a College World Series appearance, and he made 26 appearances in 2014, recording a 3-1 mark with a 2.15 ERA.

Fury, who has an LSU degree in sports administration, was selected by the Detroit Tigers in the 2014 MLB Draft, and he pitched in the minor leagues for three seasons. He was a two-time member of the SEC Academic Honor Roll during his LSU career.



TRAVIS ROY STRENGTH & CONDITIONING COORDINATOR Travis Roy enters his third season as the strength and conditioning coordinator for the LSU baseball program. Over the past two seasons.

he has trained 12 Tigers that were selected in the Major League Baseball Draft. Prior to his current appointment

at LSU, he worked as the strength coach for the Florida State baseball team that claimed the 2015 Atlantic Coast Conference tournament championship.

Roy, a Baton Rouge native, went to Florida State in 2014 after spending three seasons at LSU as a graduate assistant for the football and baseball teams and a semester working with the Tiger volleyball team. He earned his bachelor's degree from

LSU in kinesiology with an emphasis in fitness studies in 2012, and then completed his master's degree at LSU in kinesiology with an emphasis in sports management in 2014.

While Roy was a graduate assistant at LSU, the Tiger baseball team captured the SEC Tournament title in 2013 and 2014 while earning a trip to the College World Series in 2013. In 2011, Roy worked as an intern at Gayle Hatch Weightlifting, training three individuals that competed in the 2011 AAU Junior Olympics. Roy began training with Hatch, who was the head strength coach for the USA in the 2004 Olympic Games in Athens, Greece, at the age of 11. In 2005, Roy won gold at the AAU Junior Olympics and was named the Most Outstanding Lifter for his age group.

Roy is certified by the National Strength Coach Association (NSCA) as a Certified Strength & Conditioning Specialist (CSCS). He also holds a Level 1 certification by the United States

The Roy File

Appointed at LSU: August 2015 Birthdate: April 24, 1990 Hometown Baton Rouge, La. High School: Redemptorist HS, 2008 LSU, 2012 Colleae: Postgraduate: I SII 2014

Weightlifting Federation (USAW-1).

Rov's family is certainly no stranger to strength and conditioning as his great-grandfather, Alvin Roy, was the first strength and conditioning coach in college and professional football. Alvin won a national championship at LSU in 1958 and trained Heisman Trophy winner Billy Cannon. Alvin would also go on to capture an AFL world championship with the San Diego Chargers in 1963, and he was a member of the Kansas City Chiefs staff that won Super Bowl IV in New Orleans over the Minnesota Vikings.



JAMIE TUTKO VIDEO COORDINATOR

Jamie Tutko joined the LSU Baseball staff in the summer of 2016 as the program's first full-time video coordinator. Tutko videotapes all of the Tigers' scrimmages and games at different camera angles and develops scouting reports that assist the LSU coaches in game preparation.

Tutko, a Tampa, Fla., native, most recently worked as video coordinator for the Miami Marlins' AAA affiliate in New Orleans, La. from 2014-16. Prior to his appointment with the Marlins, he was the video coordinator for the Cincinnati Reds' affiliate in Billings. Mont., from 2012-13.

Tutko also worked in 2011 as an account executive for the Daytona Cubs in Daytona Beach, Fla., assisting in ticket and concessions operations and creating promotional ideas.

He served as an intern at the Major League Baseball Winter Meetings in 2009 and 2010, assisting in the operation of the event.

Tutko earned a Bachelor of Arts degree in sport business in 2011 from Saint Leo University, where he was captain of the baseball team and was named to the Dean's List. He earned a master's degree in business administration from Saint Leo in 2015.



CORY COUTURE

Cory Couture is in his fifth season as the LSU Baseball Athletic Trainer after serving two years as an assistant athletic trainer on the Florida State sports medicine staff.

Prior to working at Florida State, Couture served as head athletic trainer at Loyola University in New Orleans for four years. Before moving to New Orleans, he completed a year internship with the Carolina Panthers of the NFL. Couture graduated from Florida State in 2006 with

a master's degree in sports sdministration. While pursuing his degree, he also worked as a graduate assistant for two years with the FSU football team.

Couture received his bachelor's degree in kinesiology/athletic training from LSU. During his time as an undergraduate student, he spent four years working in the LSU Athletic Training Program as an athletic training student. Couture also worked two preseason internships with the Tampa Bay Buccaneers.

A native of Patterson, La., Couture and his wife Ana were married in July of 2011. They have two sons, Cruz and Joaquin.



Bill Franques PUBLICIST/STADIUM ANNOUNCER



Virginia Robertson OFFICE MANAGER



Kirstin

ACADEMIC

ADVISOR

Chad

MANAGER

Naccari

STUDENT FOUIPMENT

DeFusco



Matthew Montgomery EQUIPMENT MANAGER





ZJ Buster STUDENT FOUIPMENT MANAGER



Ryan Key STUDENT EQUIPMENT MANAGER



Ricky Smith STUDENT EQUIPMENT MANAGER



Trent Forshag STUDENT FOUIPMENT MANAGER



Bryce Shelton STUDENT EQUIPMENT MANAGER



Kate **Fisher** STUDENT TRAINFR





Cruise Dunn STUDENT

TRAINFF



John Lewis OFFICE ASSISTAN



Jorge Abadin OFFICE ASSISTANT




2018 BASEBALL OFFICIAL YEARBOOK

2017 Season Notebook

• LSU finished with a consensus No. 2 ranking in the final college baseball polls, capping a tremendous season for the Tigers, who posted a 52-20 overall record (21-9 in the SEC) and advanced to the College World Series Finals. The No. 2 ranking marked the 15th Top 5 and 21st Top 10 finish in school history. LSU has four Top 5 and six Top 10 finishes in the past 10 seasons under coach Paul Mainieri.

• LSU won five championships in 2017 - the Tigers were SEC regular-season champions, SEC Western Division champions, SEC Tournament champions, NCAA Regional champions and NCAA Super Regional champions. LSU has won 29 separate championships over the past 10 seasons under coach Paul Mainieri.

• The Tigers made their 18th College World Series appearance in the past 32 seasons; LSU and Cal State Fullerton are tied for seventh place in all-time CWS berths. The Tigers posted a 4-3 mark at the 2017 CWS, advancing to the Series Finals before dropping two straight games to Florida. LSU has a 40-27 (.597) all-time mark in College World Series games, including six national championships and seven appearances in the final game/series.



Jared Poche' completed his LSU career as the Tigers' all-time leader in wins.

• LSU has the highest winning percentage in NCAA Tournament history with a 152-61 (.714) record, and the Tigers competed in the tournament for the 30th time in 2017. LSU was the No. 4 NCAA Tournament National Seed, marking the sixth straight year in which the Tigers were named a National Seed by the NCAA Baseball Committee. LSU and Stanford (1999-04) are the only schools in NCAA history to earn six straight National Seeds.

• For the first time in its College World Series history, LSU won three straight elimination games in 2017, reaching the CWS Finals by eliminating Florida State and top-ranked Oregon State, which had a 56-4 record before suffering two straight losses to the Tigers.

• The 2017 Tigers won 20 of their last 23 games and 25 of their last 30, and the squad compiled a 17-game win streak from May 11-June 17. LSU had a 27-15 record on April 25, but went 25-5 over its final 30 contests.

• LSU in 2017 posted a 50-win season for the 13th time in school history and for the fourth time in the past nine seasons under coach Paul Mainieri.

• LSU coach Paul Mainieri completed his 35th season as a college coach with six seasons at St. Thomas University (1993-88), six seasons at Air Force (1989-94), 12 seasons at Notre Dame (1995-2006) and 11 seasons at LSU (2007-present) ... his overall record is 1,376-694-7 and he is 512-202-3 at LSU ... Mainieri is No. 5 on the NCAA Division I active coaches win list, and he is one of only seven coaches in NCAA Division I history to win over 1,300 games and a national championship.

• Mainieri, a three-time National Coach of the Year at LSU, directed the Tigers to the 2009 College World Series title, and he also has led them to CWS appearances in 2008, 2013, 2015 and 2017 ... he has directed LSU to eight NCAA Tournament National Seeds in the past 10 seasons and six in a row (2008-09, 2012-17) ... in the past 10 seasons, Mainieri has guided the Tigers to seven NCAA Regional titles, five Super Regional championships, six SEC Tournament titles, six SEC Western Division titles, and four SEC regular-season championships. • Senior left-hander Jared Poche' set the school record for career pitching victories on June 21, 2017, with a CWS win over Florida State. Poche' was 39-13 in his four-year career, and his 39 wins are the most by any college baseball player since Brian Gasser of Division III Marietta also had 39 wins from 2009-12. Before Poche', the last Division I pitcher to pick up 39+ career wins was Arizona State's Mike Leake, with 40 from 2007-09. Poche' also finished his career as LSU's all-time leader in starts with 70.

• Right-hander Alex Lange was the 2017 firstround draft selection of the World Champion Chicago Cubs and finished his junior season at LSU with a 30-9 career record, becoming the 10th LSU pitcher to record 30 wins. Lange compiled 406 career strikeouts, the secondhighest total in LSU history, trailing only Scott Schultz, who had 409 Ks from 1992-95.

• Junior rightfielder Greg Deichmann earned 2017 first-team All-America honors after hitting .308 with team highs of 19 homers and 73 RBI. Deichmann finished No. 7 in the nation and No. 2 in the SEC with 73 RBI; No. 3 in the SEC in homers (19); No. 7 in the SEC in slugging pct. (.579) and No. 3 in the SEC in total bases (154). He led LSU in hitting in SEC regular-season games, batting .303 (33-for-109) with four doubles, six homers, 27 RBI and 18 runs.

• Junior right-hander Alex Lange received second-team All-America recognition in 2017. He made 19 starts on the mound, posting a 10-5 record and a 2.97 ERA in 124.1 innings with 48 walks and 150 strikeouts. The 150 Ks marked the seventh-highest single-season total in LSU history ... Lange finished No. 2 in the nation and No. 2 in the SEC with the 150 strikeouts; he also was No. 2 in the SEC in innings pitched (124.1) ... over his final nine starts, Lange was 6-1 with a 2.58 ERA in 66.1 innings, allowing 19 earned runs with 23 walks and 74 strikeouts.

2018 BASEBALL OFFICIAL YEARBOOK

REVIEW

2017 Season Notebook



Alex Lange was the first-round draft selection of the Chicago Cubs.

• Senior shortstop Kramer Robertson was named a 2017 third-team All-American. He started all 72 of LSU's games at shortstop, batting .307 (89-for-290) with 18 doubles, three triples, eight homers, 43 RBI, 85 runs and nine stolen bases. Robertson finished No. 1 in the nation in runs scored with 85; he also was No. 5 in the SEC in doubles with 18 and No. 7 in the SEC in hits with 89. Robertson batted a team-best .336 (43-for-128) over LSU's last 30 games, leading the Tigers to a 25-5 record in that span with six doubles, two triples, four homers, 19 RBI and 38 runs.

• Pitcher Eric Walker, third baseman Josh Smith, centerfielder Zach Watson and pitcher Zack Hess each received Freshman All-America honors:

• Watson, a product of Ruston, La., hit a team-best .317 with nine doubles, three triples, nine homers, 37 RBI, 42 runs and 12 stolen bases. He led the Tigers in NCAA Tournament play by batting .333 (16-for-48) in 12 games .



Greg Deichmann belted 19 homers and earned first-team All-America recognition.

• Walker, a right-hander from Arlington, Texas, was 8-2 with a 3.48 ERA and 78 strikeouts in 95.2 innings. He defeated Rice in the championship game of the NCAA Baton Rouge Regional and he was the winning pitcher in the SEC Tournament championship game versus Arkansas.

• Hess pitched brilliantly in the 2017 CWS as a reliever, appearing in five of the Tigers' seven games while recording three saves and 11 Ks in seven innings. He completed the season with a 7-1 record and a 3.12 ERA in 60.2 innings with 83 strikeouts, 30 walks and four saves.

- Smith was LSU's leading hitter in the NCAA Regional, batting .556 (5-for-9) with three doubles, one homer, four RBI and six runs. He hit .281 on the year with 16 doubles, five homers and 48 RBI.
- Rightfielder Greg Deichmann and pitcher Alex Lange were voted 2017 first-team All-SEC, and shortstop Kramer Robertson received second-team All-SEC recognition. Catcher Michael Papierski and third baseman Josh Smith were named to the SEC All-Defensive Team, and Smith, pitcher Eric Walker and centerfielder Zach Watson received Freshmen All-SEC honors.



Kramer Robertson was the St. Louis Cardinals' fourth-round draft selection.

• Six LSU players were selected in the first nine rounds of the 2017 MLB Draft - pitcher Alex Lange (1st round, Cubs); outfielder Greg Deichmann (2nd round, Athletics); shortstop Kramer Robertson (4th round, Cardinals); second baseman Cole Freeman (4th round, Nationals); pitcher Jared Poche' (9th round, Athletics); and catcher Michael Papierski (9th round, Astros). Lange became LSU's seventh first-rounder in the last nine seasons. Other LSU players chosen in the MLB Draft included pitcher Hunter Kiel (18th round, White Sox) and pitcher Doug Norman (25th round, Reds).

 Thirteen LSU players were named to the 2017 SEC Spring Academic Honor Roll, and an additional seven Tigers were named to the 2017 SEC First-Year Academic Honor Roll.

• LSU in 2017 led the nation in home attendance for the 22nd straight season, drawing a total of 418,291 patrons to Alex Box Stadium, Skip Bertman Field, an average of 10,725 per contest.

REVIEW

February 18, 2017 at Baton Rouge, La.

WP-Alex Lange (1-0) LP-Ball, Matt (0-1) T-2:11 A-10834 HR LSU - Greg Deichmann (1), Jake Slaughter (1)

February 18, 2017 at Baton Rouge, La.

Army	.000 000 0 - 0 0 0	(0-3)
	.000 033 X - 6 11 1	(2-0)

WP-Jared Poche' (1-0) LP-Giovinco, Ty (0-1) T-1:55 A-11174 LSU's first individual no-hitter since March 14, 1979 by Bobby Landry against Southern Miss.

February 19, 2017 at Baton Rouge, La.

Air Force	000 201 000	- 3 4	2	(2-2)
LSU	000 601 12X	- 10 11	1	(3-0)

WP-Eric Walker (1-0) LP-DEVREIS, Jacob (0-1) T-3:18 A-11129 HR AF - JONES, Tyler (2) HR LSU - Greg Deichmann (2), Josh Smith (1)

Home plate umpire Ray Miller was injured in the top of the 5th inning. Ray Gregson took over as HP umpire with Eddie Newsom moving to 3B umpire.

February 21, 2017 at New Orleans, La.

LSU	021 210 011	- 813	0	(3-1)
New Orleans	001 064 00X	- 11 14	2	(4-0)

WP-Griffin, William (1-0) LP-Collin Strall (0-1) T-3:24 hr A-2421 HR LSU - Kramer Robertson (1), Bryce Adams (1), Brennan Breaux (1) HR UNO - Clarke, Tristan (1)

February 22, 2017 at Baton Rouge, La.

Hofstra	.000 000 001	-	14	0	(0-4)
LSU	.200 022 11X	-	8 12	2	(4-1)

WP-Zack Hess (1-0) LP-James, Michael (0-1) T-2:55 A-10002 HR LSU - Greg Deichmann (3)

February 24, 2017 at Baton Rouge, La.

Maryland	000 100 000	-	1	9	3	(1-3)
LSU	003 000 03X	-	6	8	0	(5-1)

WP-Alex Lange (2-0) LP-Shaffer,Brian (0-1) T-3:18 A-10488 HR LSU - Michael Papierski (1)

February 25, 2017 at Baton Rouge, La.

Maryland	.000 000 000	-011	(1-4)
LSU	.227 010 20X	- 14 18 0	(6-1)

WP-Jared Poche' (2-0) LP-Bloom, Taylor (0-2) T-2:55 A-10608

February 26, 2017 at Baton Rouge, La.

Maryland	.300 000 200	-	5 11	2	(1-5)
LSU	.025 200 00X	-	911	1	(7-1)

WP-Caleb Gilbert (1-0) Save-Hunter Newman(1) LP-Blohm,Tyler (1-1)

T-3:36 A-10221 HR UMD - Jancarski,Zach (1), Watson,Will (1) HR LSU - Greg Deichmann (4)

February 28, 2017 at Baton Rouge, La.

Nicholls	.000 020 000	-	24	0	(4-4)
LSU	.000 011 10X	-	3 11	1	(8-1)

WP-Todd Peterson (1-0) Save-Hunter Newman(2) LP-Craft, Kyle (0-1)

T-2:58 A-11404

March 3, 2017 at Houston, Texas

TCU	.150 011	001	-	9 12	1	(8-1)
LSU	.400 000	002	-	6 10	2	(8-2)

WP-Howard, Brian (2-1) Save-King, Charles(1) LP-Alex Lange (2-1) T-3:40 A-17145 HR TCU - Wade, Austen (3), Baker, Luken (4)

March 4, 2017 at Houston, Texas

Baylor	000 000 000 -	051	(10-1)
LSU	000 022 00X -	4110	(9–2)

WP-Jared Poche' (3-0) LP-Parsons, Montana (1-1) T-2:35 A-11198 HR LSU - Greg Deichmann (5)

March 5, 2017 at Houston, Texas

LSU	010 000 201	-	48	0	(9-3)
Texas Tech	010 000 301	-	5 11	0	(11-2)

WP-McMillon, John (1-0) LP-Hunter Newman (0-1) T-3:18 A-6497 HR TTU - Long, Ryan

March 8, 2017 at Lake Charles, La.

LSU	011 000 101	- 4120	(9-4)
McNeese	111 000 11X ·	-572	(9-4)

WP-Fontenot, Trent (1-0) LP-Todd Peterson (0-1) T-3:19 A-2821 HR MCN - Rogers, Mitchell 2 (3)

March 10, 2017 at Baton Rouge, La.

Wichita State	000	000	001	-	1	4	3	(8-4)
LSU	102	030	00X	-	6	8	0	(10-4)

WP-Alex Lange (3-1) LP-Schwanke, Willie (2-2) T-2:19 A-10221 HR LSU - Greg Deichmann (6)

March 11, 2017 at Baton Rouge, La.

Wichita State	000 0	0000)05 -	5 6	51	(8-5)	
LSU	002 0)44 2	200 - 1	12 1	72	2 (11-4)	

WP-Jared Poche' (4-0) LP-Tyler, Cody (2-2) T-2:56 A-10512 HR LSU - Greg Deichmann (7), Zach Watson (1), Michael Papierski (2)

March 12, 2017 at Baton Rouge, La.

Wichita State	000 000 200 - 2 6 2	2 (8-6)
LSU	302 220 00X - 9 10	1 (12-4)

WP-Eric Walker (2-0) LP-Lewis, Zach (0-1) T-3:19 A-10408

March 14, 2017 at Baton Rouge, La.

Louisiana College	000 000 000	- 0	32	(13-5)
LSU	300 201 70X	- 13 1	0 0	(13-4)

WP-Zack Hess (2-0) LP-Jacob Buchanan (1-4) T-2:46 A-10166

March 15, 2017 at Baton Rouge, La.

New Orleans	100 020 000 010 003 - 7 13 2	(10-7)
LSU	300 000 000 010 000 - 4 10 4	(13-5)

WP-Stephens, John M. (1-0) LP-Collin Strall (0-2) T-5:08 A-10009 HR LSU - Jake Slaughter (2)

March 17, 2017 at Baton Rouge, La.

Georgia	401	030	100	-	9 12	1	(8-11)
LSU	242	147	02X	-	22 22	0	(14-5)

WP-Austin Bain (1-0) LP-Andrew Gist (0-1) T-4:19 A-10722 HR UGA - Will Campbell (3)

2017 Season Line Scores

March 18, 2017 at Baton Rouge, La.

Georgia	000 100 000	- 1	90	(8-12)	
LSU	010 120 01X	- 5	4 0	(15-5)	

WP-Jared Poche^{*} (5-0) Save-Caleb Gilbert(1) LP-Tony Locey (2-3) T-3:03 A-11327 HR UGA - Keegan McGovern (2) HR LSU - Antoine Duplantis (1)

March 19, 2017 at Baton Rouge, La.

Georgia	000 021 102	6	9	4	(8-13)
LSU	001 031 20)	(- 7	7	0	(16-5)

WP-Eric Walker (3-0) Save-Caleb Gilbert(2) LP-Chase Adkins (3-1) T-3:35 A-10608 HR UGA - Will Proctor (3)

March 22, 2017 at Baton Rouge, La.

Southeastern La 0	00 100 001	- 252	(14-6)
LSU)13 000 40X	- 8100	(17-5)

WP-Zack Hess (3-0) LP-Koestler, Carlisle (1-2) T-2:46 A-11211 HR SLU - Crites, Carson (2), Schwaner, Taylor (6) HR LSU - Greg Deichmann (8)

March 24, 2017 at Gainesville, Fla.

LSU	000 000 000	-	0	7	1	(17-6)
Florida	000 001 00X	-	1	6	0	(15-8)

WP-Faedo (4-1) Save-Dyson(2) LP-Alex Lange (3-2) T-2:47 A-4485

March 25, 2017 at Gainesville, Fla.

LSU	000 100 000 - 1 6 1	(17-7)
Florida	011 110 13X - 8 10 2	(16-8)

WP-Singer (3-1) LP-Jared Poche' (5-1) T-2:52 A-4751

March 26, 2017 at Gainesville, Fla.

LSU	.000 002 062 - 10 12 1	(18-7)
Florida	.001 130 100 - 6 5 2	(16-9)

WP-Nick Bush (1-0) Save-Caleb Gilbert(3) LP-Baker (1-2) T-3:23 A-3811 HR LSU - Cole Freeman (1), Josh Smith (2), Beau Jordan (1) HR IJE - Maldonado (1)

March 28, 2017 at Baton Rouge, La.

Tulane	.001	122 001	-	7 10	3	(10-15)	
LSU	.000	500 001	-	66	0	(18-8)	

WP-BJORNGJELD, Sam (2-2) Save-COLLETTI, Christia(2) LP-Russell Reynolds (0-1) A-10732 A-10732 HR TLN - KAPLAN, Lex (4), WILLSEY, Jake 2 (4) HR LSU - Michael Papierski (3)

March 30, 2017 at Baton Rouge, La.

Texas A&M000 020 002 - 4 11 0	(18_9)
LSU	,

WP-Hill, Brigham (5-2) LP-Alex Lange (3-3) T-3:12 A-10072 HR TAMU - Choruby, Nick (3)

March 31, 2017 at Baton Rouge,La.

Texas A&M	.000 0)00	202	-	4	10	1	(18-10)
LSU	.003 ()10	21X	-	7 '	13	0	(19-9)

WP-Jared Poche' (6-1) LP-Kolek, Stephen (1-2) T-3:27 A-11308 HR TAMU - Bedford, Cole (1), Pennington, Walker (2) HR LSU - Kramer Robertson (2), Greg Deichmann (9)

2
ш
5
ш
~~~~

# **2017 Season Line Scores**

#### April 1, 2017 at Baton Rouge, La.

Texas A&M	000 000 004 -	4	70	(19-10)
LSU	000 210 000 -	3	40	(19-10)

WP-Martin, Corbin (3-2) Save-Kilkenny, Mitchell(2) LP-Caleb Gilbert (1-1) T-2:39 A-11109 HR TAMU - Pennington, Walker (3) HR LSU - Kramer Robertson (3)

#### April 4, 2017 at Baton Rouge, La.

Grambling	.200 000 000 - 2	62	(9-19)
LSU	.102 107 20X - 13	3 16 2	(20-10)

WP-Russell Reynolds (1-1) LP-Daniel Beizer (3-4) T-2:56 A-9883 HR LSU - Kramer Robertson (4), Bryce Adams (2), Zach Watson (2)

#### April 7, 2017 at Fayetteville, Ark.

LSU	000 000 120	-	391	(20-11)
Arkansas	010 023 30X	-	9120	(25-6)

WP-Blaine Knight (5-1) LP-Alex Lange (3-4) T-3:58 A-10741 HR ARK - Chad Spanberger (5), Jared Gates (2), Eric Cole (3)

#### April 8, 2017 at Fayetteville, Ark.

LSU010	000 135	- 10 9	1	(21-11)
Arkansas231	110 000	- 812	1	(25-7)

WP-Matthew Beck (1-0) Save-Hunter Newman(3) LP-Cannon Chadwick (3-1) T-3:49 A-11827 HR LSU - Greg Deichmann (10), Jordan Romero (1) HR ARK - Chad Spanberger (6), Grant Koch (9)

#### April 9, 2017 at Fayetteville, Ark.

LSU	010 000 0	10 -	2	6	0	(22-11)
Arkansas	000 000 0	00 -	0	4	2	(25-8)

WP-Eric Walker (4-0) LP-Josh Alberius (2-4) T-2:30 A-9016

#### April 11, 2017 at Metairie, La.

UL-Lafayette	000 020 000	-	2	8	1	(18-14-1)
LSU	000 300 00X	-	3	8	0	(23-11)

WP-Todd Peterson (2-1) Save-Hunter Newman(4) LP-Burk, Jack (2-4)T-3:06 A-9963

#### April 13, 2017 at Baton Rouge, La.

Ole Miss	.000 000 002 - 2 5 2	(21-13)
LSU	.111 146 10X - 15 15 0	(24-11)

WP-Alex Lange (4-4) LP-James McArthur (2-2) T-3:20 A-10439 HR LSU - Greg Deichmann (11)

#### April 14, 2017 at Baton Rouge, La.

Ole Miss LSU					
-----------------	--	--	--	--	--

WP-David Parkinson (5-2) Save-Dallas Woolfolk(7) LP-Jared Poche' (6-2) T-2:50 A-11203 HR OM - Tate Blackman 2 (4), Colby Bortles (5), Nick Fortes (2)

#### April 15, 2017 at Baton Rouge, La.

Ole Miss00	1 000 100	-	2	8	2	(22-14)
LSU01	1 001 00X	-	3	8	0	(25-12)

WP-Eric Walker (5-0) Save-Hunter Newman(5) LP-Ryan Rolison (4-2)

T-2:45 A-10757 HR OM - Tate Blackman (5) HR LSU - Greg Deichmann (12)

#### April 18, 2017 at Baton Rouge, La.

Lamar	.101	200	000	-	4	9	2	(22-16)
LSU	.060	010	30X	-	10	13	0	(26-12)

WP-Caleb Gilbert (2-1) LP-Johnson, Ryan (1-1) T-3:04 A-10603 HR LU - McDowell, Cutter 2 (3), Fleischman, Chad (4) HR LSU - Nick Coomes (1), Josh Smith (3) 1 hour 8 minute rain delay in the bottom of the 1st inning.

#### April 21, 2017 at Lexington, Ky.

LSU	.020	000	111	-	5	8	0	(26-13)
Kentucky	.203	011	41X	-	12	16	1	(27-12)

WP-S. Hjelle (6-2) LP-Jared Poche' (6-3) T-3:51 A-DH HR LSU - Greg Deichmann (13) HR UK - L. Becker 2 (5)

#### April 21, 2017 at Lexington, Ky

	 		7
LSU	 4 12 1	(27-13)	
Kentucky	 381	(27-13)	
	 		-

WP-Zack Hess (4-0) LP-L. Salow (1-3) T-3:45 A-3847 HR UK - K. Cottam (2)

#### April 23, 2017 at Lexington, KY

LSU	010 001 000	-260	(27-14)
Kentucky	403 300 OOX	- 10 18 1	(28-13)

WP-J. Lewis (6-2) LP-Eric Walker (5-1) T-2:55 A-3311 HR LSU - Nick Coomes (2) HR UK - K. Cottam (3), R. Mahan (7)

#### April 25, 2017 at New Orleans, La.

LSU010 104 000 - 6 7 0 (27-15)	
Tulane130 000 50X - 9 9 2 (21-21)	

WP-SOLESKY, Chase (3-2) Save-COLLETTI, Christia(6) LP-Zack Hess (4-1) T-3:05 A-5000 HR LSU - Greg Deichmann (14), Beau Jordan (2)

#### April 27, 2017 at Tuscaloosa, Ala,

LSU	.301	100	003	-	8	11	1	(28-15)
Alabama	.020	000	000	-	2	8	0	(15-27)

WP-Alex Lange (5-4) LP-Dylan Duarte (2-5) T-3:26 A-3666 HR UA - Alex Webb

#### April 28, 2017 at Tuscaloosa, Ala.

LSU	012 120 001	- 7131	(29-15)
Alabama	001 201 000	) - 481	(15-28)

WP-Jared Poche' (7-3) Save-Hunter Newman(6) LP-Nick Eicholtz (1-2)

T-3:27 A-4464 HR LSU - Michael Papierski HR UA - Chandler Taylor, Connor Short

#### April 29, 2017 at Tuscaloosa, Ala.

LSU2	00 000 100 01 -	4	81	(30-15)
Alabama2	00 100 000 00 -	3	93	(15-29)

WP-Hunter Newman (1-1) LP-Davis Vainer (0-3) T-4:00 A-4918 HR LSU - Greg Deichmann

#### May 5, 2017 at Baton Rouge, La.

South Carolina030	000 0	)00 -	. ;	3	5	2	(27-17)
LSU000	110 0	)00 -	- 1	2	7	0	(30-16)

WP-Josh Reagan (5-1) Save-Tyler Johnson(8) LP-Alex Lange (5-5) T-3:02 A-10542 HR LSU - Kramer Robertson (5)

#### May 6, 2017 at Baton Rouge, La.

South Carolina	.000	100	010	-	2	5	0	(27-18)
LSU	.000	032	00X	-	5	7	0	(31-16)

WP-Jared Poche' (8-3) Save-Hunter Newman(7) LP-Adam Hill (3-4) T-2:59 A-10968

#### May 7, 2017 at Baton Rouge, La.

South	Carolina	100	040	001	0 -	6	9	2	(27-19)
LSU		020	110	011	1 -	7	17	1	(32-16)

WP-Zack Hess (5-1) LP-Tyler Johnson (0-2) T-3:52 A-10581 HR SC - Alex Destino (7) South Carolina assistant coach Sammy Esposito was ejected in the top of the 9th inning.

#### May 9, 2017 at Baton Rouge, La.

South Alabama	100 111	003	-	7 10	1	(31-18)
LSU	230 000	001	-	6 10	1	(32-17)

WP-Arguelles, Andy (3-2) Save-Peacock, Matt(9) LP-Nick Bush (1-1) T-3:26 A-10312 HR LSU - Greg Deichmann (16)

#### May 11, 2017 at Baton Rouge,La.

Auburn	000 000 000	-	0	5	0	(32-19)
LSU	310 000 00X	-	4	6	0	(33-17)

WP-Alex Lange (6-5) LP-Mitchell, Andrew (5-3) T-2:30 A-10261

#### May 12, 2017 at Baton Rouge, La.

Auburn	000	001	200	-	3	9	0	(32-20)
LSU	001	020	20X	-	5	7	1	(34-17)

WP-Zack Hess (6-1) Save-Hunter Newman(8) LP-Thompson, Keegan (5-4) T-2:52 A-10431 HR LSU - Michael Papierski (5), Zach Watson (3)

#### May 13, 2017 at Baton Rouge, La.

Auburn	.000 000 010	-	122	(32-21)
LSU	.030 203 01X	-	9100	(35-17)

WP-Eric Walker (6-1) LP-Mize, Casey (6-2) T-2:23 A-10736 HR AUBURN - Gillikin, Sam (1) HR LSU - Michael Papierski (6)

#### May 16, 2017 at Baton Rouge, La.

Northwestern State	e 001 002 000 - 3 7 3	(20-31)
LSU	202 202 01X - 914 1	(36-17)

WP-Todd Peterson (3-1) LP-Swanson, Kyle (2-3) T-2:41 A-10931 HR NWST - Townsend, Austin (3) HR LSU - Kramer Robertson (6), Greg Deichmann (17), Zach Watson (4)

#### May 18, 2017 at Starkville, Miss.

LSU	.000 200	010	-	3	8	0	(37-17)
Mississippi State	.100 000	000	-	1	6	0	(34-20)

WP-Alex Lange (7-5) Save-Hunter Newman(9) LP-Konnor Pilkington (6-5) T-3:41 A-7613 HR MS - Ryan Gridley (6)

#### May 19, 2017 at Starkville, Miss.

LSU	.300 014 3	00 - 1	181	(38–17)
Mississippi State	.100 031 0	100 - 5	5 10 1	(34-21)

WP-Jared Poche' (9-3) Save-Zack Hess(1) LP-Denver McQuary (2-3) T-3:53 A-9434 HR LSU - Michael Papierski (7)

#### May 20, 2017 at Starkville, Miss.

LSU	040 113 110	- 11 14 1	(39-17)
Mississippi State.	022 003 000	-791	(34-22)

WP-Caleb Gilbert (3-1) LP-Cole Gordon (2-2) T-3:57 A-9007 HR LSU - Beau Jordan (3) HR MS - Hunter Stovall (1)

# 2017 Season Line Scores

#### May 24, 2017 at Hoover, Ala.

Missouri	010	000	011	-	3	8	2	(36-22)
LSU	004	020	04X	-	10	11	1	(40-17)

WP-Caleb Gilbert (4-1) LP-TJ Sikkema (8-3) T-3:06 A-6890 HR MIZ - Kameron Misner, Nelson Mompierre HR LSU - Cole Freeman (2)

#### May 25, 2017 at Hoover, Ala.

Kentucky000 000 0 - 0 6 2	(39-19)	
LSU050 050 X - 10 12 0	(41-17)	

WP-Alex Lange (8-5) LP-S. Hjelle (9-3) T-2:24 A-9823 HR LSU - Kramer Robertson (7)

#### May 27, 2017 at Hoover, Ala.

LSU	.326 000 0 -	- 11	14	4	(42-17)
South Carolina	.000 000 0 -	• 0	3	0	(35-25)

WP-Jared Poche' (10-3) LP-Colby Lee (2-1) T-2:18 A-10793 HR LSU - Kramer Robertson (8), Greg Deichmann 2 (19)

#### May 28, 2017 at Hoover, Ala.

LSU	000 301 000	- 4	61	(43-17)	
Arkansas	001 000 001	- 2	72	(42-17)	

WP-Eric Walker (7-1) Save-Hunter Newman(10) LP-K. Kopps (3-1) T-3:25 A-13128 HR AR - E. Cole (5) Attendance of 13,128 is the fourth largest in SEC Tournament championship game history.

#### June 2, 2017 at Baton Rouge, La.

Texas Southern21	0 040 000 - 7	72	20-33)
LSU04	1 040 42X - 15	12 5 (	(44-17)

WP-Caleb Gilbert (5-1) LP-Anthony Martinez (4-4) T-3:25 A-10537 HR LSU - Michael Papierski (8), Zach Watson 2 (6)

#### June 3, 2017 at Baton Rouge, La.

Southeastern La	.140 000	100 - 6	9	3	(37-21)
LSU	.401 032	10X - 1	12	0	(45-17)

WP-Alex Lange (9-5) LP-Sceroler, Mac (9-2) T-3:26 A-11661 HR SLU - Byers, Ryan (12), Schwaner, Taylor (15) HR LSU - Zach Watson 2 (8), Josh Smith (4)

#### June 4, 2017 at Baton Rouge, La.

LSU	.031	100	000	-	5	6	0	(46-17)
Rice	.000	000	000	-	0	7	2	(33-31)

WP-Eric Walker (8-1) LP-Addison Moss (3-2) T-2:44 A-10639

#### June 10, 2017 at Baton Rouge, La.

Mississippi State 1	00 000 020	-	3	4	0	(40-26)
LSU0	00 000 04X	-	4	8	1	(47-17)

WP-Zack Hess (7-1) LP-Riley Self (5-2) T-3:21 A-11836

#### June 11, 2017 at Baton Rouge, La.

LSU	.210 060 005	-	14	10	0	(48-17)
Mississippi State	.004 000 000	-	4	5	2	(40-27)

WP-Caleb Gilbert (6-1) LP-Denver McQuary (3-4) T-4:00 A-11706 HR MS - Harrison Bragg (3) 31 minute rain delay in the top of the 6th inning; 28 minute rain delay in the top of the 9th inning

#### June 17, 2017 at Omaha, Neb.

Florida State	)1 010 0	00 - 4	9	3	(45-22)
LSU10	01 010 02	2X - 5	9	0	(49-17)

WP-Jared Poche' (11-3) Save-Zack Hess(2) LP-HOLTON, Tyler (10-3) T-3:14 A-25305 HR FS - BUSBY, Dylan (15) HR LSU - Michael Papierski (9)

#### June 19, 2017 at Omaha, Neb.

Oregon State	100 025	320	-	13	11	1	(56-4)
LSU	000 000	100	-	1	4	2	(49-18)

WP-Fehmel (6-2) LP-Eric Walker (8-2) T-3:42 A-24874 HR OSU - Harrison (9) HR LSU - Zach Watson (9)

#### June 21, 2017 at Omaha, Neb.

LSU	.050 000	002	-	7	10	1	(50-18)
Florida State	.010 001	002	-	4	7	2	(46-23)

WP-Jared Poche' (12-3) Save-Zack Hess(3) LP-SANDS,Cole (6-4) T-3:18 A-22872 HR LSU - Jake Slaughter (3) HR FS -NIEPORTE,Quincy (11), RALEIGH,Cal (9), MENDOZA,Drew (10) Danny Collins takes over as 2B umpire prior to top of 7th inning. Florida State eliminated.

#### June 23, 2017 at Omaha, Neb.

LSU Oregon State				

WP-Alex Lange (10-5) Save-Zack Hess(4) LP-Thompson (14-1) T-3:09

A-21257 HR LSU - Josh Smith (5)

#### June 24, 2017 at Omaha, Neb.

Oregon State00	0 000 010	-	1	3	0	(56-6)
LSU03	1 101 OOX	-	6	8	0	(52-18)

WP-Caleb Gilbert (7-1) LP-Fehmel (6-3) T-2:40 A-15618 HR OSU - Gretler (5)HR LSU - Beau Jordan (4), Michael Papierski 2 (11)

#### June 26, 2017 at Omaha, Neb.

Florida	.000 300	100	-	4	6	0	(51-19)
LSU	.000 002	010	-	3	9	0	(52–19)


WP-Singer (9-5) Save-Byrne(19) LP-Russell Reynolds (1-2) T-3:22 A-25679 HR LSU - Antoine Duplantis (2) Florida leads Best-of-3 CWS Finals, 1-0.

#### June 27, 2017 at Omaha, Neb.

LSU	000 000 100 - 1 8	3 (52-20)
Florida	110 000 04X - 6 10	0 (52-19)

WP-Dyson (4-0) Save-Kowar(1) LP-Jared Poche' (12-4) T-3:16 A-26607

Florida wins Best-of-3 CWS Finals, 2-0.



Kramer Robertson (left) received the 2017 Skip Bertman Award for embodying the spirit of the program, while Cole Freeman (right) earned the 2017 Wally Pontiff Jr. Scholar-Athlete Award.



Bryce Jordan



Jake Slaughter

# 2017 Results

GAME DATE	OPPOSING TEAM	W/L	SCORE	R-H-E	R-H-E	INNS	OVERALL	SEC	PITCHER OF RECORD	ATTEND	TIME
Feb 18, 2017	ARMY	W	9-0	9-6-0	0-5-3	7	1-0-0	0-0-0	Lange (W 1-0)	10834	2:11
Feb 18, 2017	ARMY	W	6-0	6-11-1	0-0-0	7	2-0-0	0-0-0	Poche' (W 1-0)	11174	1:55
Feb 19, 2017	AIR FORCE	W	10-3	10-11-1		9	3-0-0	0-0-0	Walker (W 1-0)	11129	3:18
Feb 21, 2017	at New Orleans		8-11		11-14-2		3-1-0	0-0-0	Strall (L 0-1)	2421	3:24
Feb 22, 2017	HOFSTRA	W	8-1		1-4-0	9	4-1-0	0-0-0	Hess (W 1-0)	10002	2:55
Feb 24, 2017	MARYLAND	W	6-1		1-9-3	<u>9</u> 9	5-1-0	0-0-0	Lange (W 2-0)	10488	3:18
Feb 25, 2017 Feb 26, 2017	MARYLAND MARYLAND	W	14-0 9-5	14-18-0 9-11-1	5-11-2	9	6-1-0 7-1-0	0-0-0 0-0-0	Poche' (W 2-0) Gilbert (W 1-0)	10608 10221	2:55 3:36
Feb 28, 2017	NICHOLLS	W	3-2	3-11-1	2-4-0	9	8-1-0	0-0-0	Peterson (W 1-0)	11404	2:58
&Mar 03, 2017		L	6-9	6-10-2		9	8-2-0	0-0-0	Lange (L 2-1)	17145	3:40
&Mar 04, 2017		Ŵ	4-0	4-11-0	0-5-1	9	9-2-0	0-0-0	Poche' (W 3-0)	11198	2:35
&Mar 05, 2017	vs Texas Tech	L	4-5	4-8-0	5-11-0	9	9-3-0	0-0-0	Newman (L 0-1)	6497	3:18
Mar 08, 2017	at McNeese	L	4-5	4-12-0	5-7-2	9	9-4-0	0-0-0	Peterson (L 0-1)	2821	3:19
Mar 10, 2017	WICHITA STATE	W	6-1	6-8-0	1-4-3	9	10-4-0	0-0-0	Lange (W 3-1)	10221	2:19
Mar 11, 2017	WICHITA STATE	W	12-5	12-17-2		9	11-4-0	0-0-0	Poche' (W 4-0)	10512	2:56
Mar 12, 2017	WICHITA STATE	W	9-2	9-10-1		9	12-4-0	0-0-0	Walker (W 2-0)	10408	3:19
Mar 14, 2017	LOUISIANA COLLEGE	W	13-0	13-10-0		9	13-4-0	0-0-0	Hess (W 2-0)	10166	2:46
Mar 15, 2017	NEW ORLEANS	L	4-7		7-13-2	(15)	13-5-0	0-0-0	Strall (L 0-2)	10009	5:08
*Mar 17, 2017		W	22-9	22-22-0		9	14-5-0	1-0-0	Bain (W 1-0)	10722	4:19
*Mar 18, 2017 *Mar 19, 2017	GEORGIA GEORGIA	W	5-1 7-6	5-4-0 7-7-0	1-9-0 6-9-4	9 9	15-5-0 16-5-0	<u>2-0-0</u> 3-0-0	Poche' (W 5-0) Walker (W 3-0)	11327 10608	3:03 3:35
Mar 22, 2017	SOUTHEASTERN LA.	W	8-2	8-10-0	2-5-2	9	17-5-0	3-0-0	Hess (W 3-0)	11211	2:46
*Mar 24, 2017		1	0-1	0-7-1	1-6-0	9	17-6-0	3-1-0	Lange (L 3-2)	4485	2:40
*Mar 25, 2017		 	1-8	1-6-1	8-10-2	9	17-7-0	3-2-0	Poche' (L 5-1)	4751	2:52
*Mar 26, 2017		Ŵ	10-6	10-12-1		9	18-7-0	4-2-0	Bush (W 1-0)	3811	3:23
Mar 28, 2017	TULANE	L	6-7	6-6-0	7-10-3	9	18-8-0	4-2-0	Reynolds (L 0-1)	10732	3:19
*Mar 30, 2017	TEXAS A&M	L	0-4	0-4-3	4-11-0	9	18-9-0	4-3-0	Lange (L 3-3)	10072	3:12
*Mar 31, 2017	TEXAS A&M	W	7-4	7-13-0	4-10-1	9	19-9-0	5-3-0	Poche' (W 6-1)	11308	3:27
*Apr 01, 2017	TEXAS A&M	L	3-4	3-4-0	4-7-0	9	19-10-0	5-4-0	Gilbert (L 1-1)	11109	2:39
Apr 04, 2017	GRAMBLING	W	13-2	13-16-2		9	20-10-0	5-4-0	Reynolds (W 1-1)	9883	2:56
*Apr 07, 2017	at Arkansas	L	3-9	3-9-1	9-12-0	9	20-11-0	5-5-0	Lange (L 3-4)	10741	3:58
*Apr 08, 2017		W	10-8	10-9-1	8-12-1	9	21-11-0	6-5-0	Beck (W 1-0)	11827	3:49
*Apr 09, 2017	at Arkansas	W	2-0	2-6-0	0-4-2	9	22-11-0	7-5-0	Walker (W 4-0)	9016	2:30
Apr 11, 2017	vs. UL-Lafayette	W	3-2	3-8-0	2-8-1	9	23-11-0	7-5-0	Peterson (W 2-1)	9963	3:06
*Apr 13, 2017	OLE MISS	W	15-2	15-15-0		9	24-11-0	8-5-0	Lange (W 4-4)	10439	3:20
*Apr 14, 2017 *Apr 15, 2017	OLE MISS	L W	1-4 3-2	1-7-0 3-8-0	4-6-3 2-8-2	<u>9</u> 9	24-12-0 25-12-0	<u>8-6-0</u> 9-6-0	Poche' (L 6-2)	11203 10757	2:50 2:45
*Apr 15, 2017 Apr 18, 2017	LAMAR	W		10-13-0		9	26-12-0	9-6-0	Walker (W 5-0) Gilbert (W 2-1)	10/5/	3:04
*Apr 21, 2017	at Kentucky	1	5-12	5-8-0	12-16-1		26-12-0	9-7-0	Poche' (L 6-3)	DH	3:51
*Apr 21, 2017	at Kentucky	Ŵ	4-3	4-12-1	3-8-1	9	27-13-0	10-7-0	Hess (W 4-0)	3847	3:45
*Apr 23, 2017	at Kentucky	L	2-10	2-6-0	10-18-1		27-14-0	10-8-0	Walker (L 5-1)	3311	2:55
Apr 25, 2017	at Tulane	L	6-9	6-7-0	9-9-2	9	27-15-0	10-8-0	Hess (L 4-1)	5000	3:05
*Apr 27, 2017	at Alabama	W	8-2	8-11-1	2-8-0	9	28-15-0	11-8-0	Lange (W 5-4)	3666	3:26
*Apr 28, 2017	at Alabama	W	7-4	7-13-1	4-8-1	9	29-15-0	12-8-0	Poche' (W 7-3)	4464	3:27
* Apr 29, 2017	at Alabama	W	4-3	4-8-1	3-9-3	(11)	30-15-0	13-8-0	Newman (W 1-1)	4918	4:00
* May 05, 201	SOUTH CAROLINA	L	2-3	2-7-0	3-5-2	9	30-16-0	13-9-0	Lange (L 5-5)	10542	3:02
	SOUTH CAROLINA	W	5-2	5-7-0	2-5-0	9	31-16-0	14-9-0	Poche' (W 8-3)	10968	2:59
	SOUTH CAROLINA	W	7-6	7-17-1	6-9-2	(10)	32-16-0	15-9-0	Hess (W 5-1)	10581	3:52
	SOUTH ALABAMA	L	6-7		7-10-1	9	32-17-0	15-9-0	Bush (L 1-1)	10312	3:26
*May 11, 2017		W	4-0 5-3	4-6-0	0-5-0 3-9-0	9 9	33-17-0	16-9-0 17-9-0	Lange (W 6-5)	10261 10431	2:30 2:52
*May 12, 2017 *May 13, 2017		W	9-1	<u>5-7-1</u> 9-10-0	1-2-2	9	34-17-0 35-17-0	17-9-0	Hess (W 6-1) Walker (W 6-1)	10431	2:23
	NORTHWESTERN ST.	W	9-3	9-14-1	3-7-3	9	36-17-0	18-9-0	Peterson (W 3-1)	10730	2:41
	at Miss. State	W	3-1	3-8-0	1-6-0	9	37-17-0	19-9-0	Lange (W 7-5)	7613	3:41
	at Miss. State	W	11-5	11-8-1	5-10-1	9	38-17-0	20-9-0	Poche' (W 9-3)	9434	3:53
	at Miss. State	W	11-7	11-14-1		9	39-17-0	21-9-0	Gilbert (W 3-1)	9007	3:57
<u>^May 24, 2017</u>		W	10-3	10-11-1		9	40-17-0	21-9-0	Gilbert (W 4-1)	6890	3:06
^May 25, 2017	vs Kentucky	W	10-0	10-12-0	0-6-2	7	41-17-0	21-9-0	Lange (W 8-5)	9823	2:24
<u>^May 27, 2017</u>	vs South Carolina	W	11-0	11-14-4	0-3-0	7	42-17-0	21-9-0	Poche' (W 10-3)	10793	2:18
<u>^May 28, 2017</u>		W	4-2	4-6-1		9	43-17-0	21-9-0	Walker (W 7-1)	13128	3:25
	TEXAS SOUTHERN	W	15-7	15-12-5		9	44-17-0	21-9-0	Gilbert (W 5-1)	10537	3:25
	SOUTHEASTERN LA.	W	11-6	11-12-0		9	45-17-0	21-9-0	Lange (W 9-5)	11661	3:26
# Jun 04, 2017		W	5-0	5-6-0	0-7-2	9	46-17-0	21-9-0	Walker (W 8-1)	10639	2:44
\$ Jun 10, 2017		W	4-3	4-8-1	3-4-0	9	47-17-0	21-9-0	Hess (W 7-1)	11836	3:21
\$ Jun 11, 2017		W	14-4	14-10-0		9	48-17-0	21-9-0	Gilbert (W 6-1)	25205	4:00
	7 vs. Florida State 7 vs. Oregon State		5-4 1-13	5-9-0 1-4-2	4-9-3 13-11-1	9 9	49-17-0 49-18-0	21-9-0 21-9-0	Poche' (W 11-3) Walker (L 8-2)	25305 24874	3:14 3:42
	7 vs. Florida State	W	7-4	7-10-1	4-7-2	9	49-18-0 50-18-0	21-9-0	Poche' (W 12-3)	24874	3:18
	vs. Oregon State	W	3-1	3-7-0	1-2-0	9	51-18-0	21-9-0	Lange (W 10-5)	21257	3:09
	vs. Oregon State	W	6-1	6-8-0	1-2-0	9	52-18-0	21-9-0	Gilbert (W 7-1)	15618	2:40
@ Jun 26, 2017		L	3-4	3-9-0	4-6-0	9	52-19-0	21-9-0	Reynolds (L 1-2)	25679	3:22
@ Jun 27, 2017		L	1-6	1-8-3	6-10-0	9	52-20-0	21-9-0	Poche' (L 12-4)	26607	3:16

 $^{*} = SEC$  game

^ = SEC Tournament (Hoover, Ala.)

# = NCAA Regional (Baton Rouge, La.)

\$ = NCAA Super Regional (Baton Rouge, La.) @ = College World Series (Omaha, Neb.)

& = Shriners' Hospitals for Children Classic (Houston, Texas)

% = Wally Pontiff Jr. Classic (Metairie, La.) () extra inning game

# Record: 52-20 Home: 32-7 Away: 10-8 Neutral: 10-5 SEC: 21-9 BATTING

PLAYER	AVG	GP	GS	AB	R	H	2B	3B	HR	RBI	TB	SLG%	BB	HBP	SO	GDP	<b>0B%</b>	SF	SH	SB	ATT	PO	A	E	FLD%
9 Zach Watson	.317	64	57	221	42	70	9	3	9	37	112	.507	17	5	42	6	.376	2	1	12	17	165	2	1	.994
20 Antoine Duplantis	.316	71	70	285	50	90	14	2	2	61	114	.400	16	6	31	8	.358	6	1	19	23	116	2	1	.992
8 Cole Freeman	.315	72	72	270	54	85	14	2	2	41	109	.404	28	21	24	1	.416	3	16	19	26	128	181	10	.969
7 Greg Deichmann	.308	72	72	266	54	82	15	0	19	73	154	.579	51	2	62	6	.417	5	0	7	10	171	6	2	.989
3 Kramer Robertson	.307	72	72	290	85	89	18	3	8	43	137	.472	36	12	32	2	.403	2	1	9	12	112	172	11	.963
4 Josh Smith	.281	72	71	242	52	68	16	0	5	48	99	.409	39	17	33	3	.407	7	5	5	7	50	111	9	.947
24 Beau Jordan	.268	55	48	168	30	45	7	0	4	29	64	.381	18	5	31	3	.351	3	6	0	1	10	0	0	1.000
5 Jake Slaughter	.257	53	40	148	22	38	5	0	3	26	52	.351	10	15	45	3	.358	3	2	2	4	308	18	2	.994
2 Michael Papierski	.256	65	62	176	37	45	6	0	11	39	84	.477	40	4	49	4	.401	2	8	4	4	489	70	5	.991
13 Nick Coomes	.303	46	37	132	20	40	7	0	2	24	53	.402	18	5	23	1	.401	2	0	1	2	261	19	5	.982
22 Rankin Woley	.267	26	8	45	8	12	4	1	0	5	18	.400	2	2	9	0	.327	0	0	0	0	17	1	0	1.000
44 Bryce Adams	.238	11	7	21	4	5	2	0	2	5	13	.619	1	1	6	1	.292	1	0	0	0	2	0	0	1.000
28 Jordan Romero	.229	36	21	96	11	22	3	0	1	12	28	.292	6	4	18	3	.302	0	0	0	0	51	3	0	1.000
17 Chris Reid	.208	25	3	24	4	5	0	0	0	3	5	.208	6	2	7	0	.394	1	0	0	0	2	2	2	.667
6 Brennan Breaux	.176	30	8	34	9	6	0	1	1	2	11	.324	4	0	8	1	.263	0	1	0	1	13	0	0	1.000
23 Mason Templet	.000	5	0	6	0	0	0	0	0	0	0	.000	0	0	5	0	.000	0	0	0	0	2	0	1	.667
16 Jared Poche'	.000	1	1	1	0	0	0	0	0	0	0	.000	0	0	1	0	.000	0	0	0	0	4	17	0	1.000
30 Collin Strall	.000	4	0	0	0	0	0	0	0	0	0	.000	0	0	0	0	.000	0	0	0	0	1	3	0	1.000
Totals	.289	72	72	2425	482	702	120	12	69	448	1053	.434	292	101	426	42	.384	37	41	78	107	1919	654	53	.980
Opponents	.229	72	72	2361	281	540	99	5	60	266	829	.351	273	45	626	39	.319	12	28	54	84	1840	686	99	.962

LOB - Team (575), Opp (521). DPs turned - Team (47), Opp (55). Cl - Team (2), Coomes 1, Papierski 1, Opp (1). IBB - Team(20), Deichmann 15, Smith 2, Freeman 1, Slaughter 1, Duplantis 1, Opp (21). Picked off - Watson 2, Smith 1.

#### PITCHING

16 Jared Poche' 3	2.97 3.17	10 12	5	19			SHO	CBO	SV	IP	н	R	ER	BB	SO	2B	3B	HR	AB	B/AVG	WP	HBP	BK	SFA	SHA
		12		17	19	4	2	1	0	124.1	106	43	41	48	150	21	0	10	463	.229	10	5	0	1	5
10 Fric Walker 3	0.10	12	4	20	19	1	1	3	0	113.2	99	51	40	39	76	9	0	14	423	.234	7	6	0	3	4
IU LIIC WULKCI	3.48	8	2	17	17	1	1	1	0	95.2	83	38	37	23	78	19	0	12	356	.233	2	12	1	1	1
41 Caleb Gilbert 2	2.16	7	1	28	5	0	0	2	3	58.1	40	17	14	12	67	3	2	5	211	.190	5	1	1	0	1
55 Hunter Newman 2	2.51	1	1	26	0	0	0	0	10	28.2	20	9	8	20	27	2	0	1	99	.202	2	5	0	2	4
38 Zack Hess 3	3.12	7	1	30	6	0	0	2	4	60.2	39	23	21	30	83	6	1	6	214	.182	5	7	0	1	3
27 Matthew Beck 3	3.65	1	0	20	2	0	0	0	0	24.2	14	11	10	11	21	4	0	3	84	.167	2	3	0	0	1
29 Nick Bush 3	3.75	1	1	23	0	0	0	1	0	24.0	20	11	10	19	22	6	0	1	85	.235	2	0	0	3	3
37 Will Reese 4	4.05	0	0	7	0	0	0	1	0	6.2	4	3	3	4	7	0	0	1	22	.182	0	1	1	0	0
43 Todd Peterson 4	4.19	3	1	22	3	0	0	1	0	34.1	32	17	16	16	21	8	1	2	129	.248	4	1	1	0	3
30 Collin Strall 4	4.61	0	2	12	0	0	0	0	0	13.2	25	7	7	4	13	9	0	0	63	.397	0	0	0	0	1
18 Austin Bain 4	4.74	1	0	20	0	0	0	1	0	24.2	21	13	13	19	32	6	0	0	92	.228	5	3	0	0	1
21 Doug Norman 5	5.40	0	0	3	0	0	0	0	0	3.1	4	2	2	1	3	0	0	0	14	.286	0	1	0	0	0
45 Russell Reynolds 8	8.50	1	2	15	1	0	0	1	0	18.0	22	17	17	14	14	2	0	4	69	.319	4	0	0	0	1
46 Blair Frederick 1	10.12	0	0	5	0	0	0	0	0	2.2	3	3	3	5	3	0	0	1	10	.300	2	0	0	1	0
40 Hunter Kiel 1	18.47	0	0	10	0	0	0	0	0	6.1	8	16	13	8	9	4	1	0	27	.296	5	0	0	0	0
Totals 3	3.59	52	20	72	72	6	10	6	17	639.2	540	281	255	273	626	99	5	60	2361	.229	55	45	4	12	28
Opponents 6	6.27	20	52	72	72	2	2	2	10	613.1	702	482	427	292	426	120	12	69	2425	.289	66	101	6	37	41

PB - Team (7), Papierski 4, Romero 2, Coomes 1, Opp (12). Pickoffs - Team (4), Hess 1, Walker 1, Papierski 1, Gilbert 1, Opp(3). SBA/ATT - Papierski (44-67), Lange (13-18), Poche' (6-13), Hess (8-11), Walker (6-11), Coomes (7-10), Gilbert (4-6), Romero (3-5), Reynolds (3-5), Kiel (4-5), Bain (3-4), Beck (1-3), Peterson (3-3), Bush (1-2), Newman (1-1), Reese (0-1), Strall (1-1).

#### FIELDING

PLAYER	C	PO	A	Е	FLD%	DPS	SBA	CSB	SBA%	PB	CI	PLAYER	C	PO	A	E	FLD%	DPS	SBA	CSB		SBA%
28 Jordan Romero	54	51	3	0	1.000	0	3	2	.600	2	0	2 Michael Papierski	564	489	70	5	.991	3	44	23		.657
16 Jared Poche'	21	4	17	0	1.000	0	6	7	.462	0	0	7 Greg Deichmann	179	171	6	2	.989	1	0	0	-	
22 Rankin Woley	18	17	1	0	1.000	2	0	0	-	0	0	13 Nick Coomes	285	261	19	5	.982	19	7	3	.70	)
6 Brennan Breaux	13	13	0	0	1.000	0	0	0	-	0	0	8 Cole Freeman	319	128	181	10	.969	37	0	0	-	
24 Beau Jordan	10	10	0	0	1.000	0	0	0	-	0	0	3 Kramer Robertson	295	112	172	11	.963	29	0	0	-	
10 Eric Walker	10	3	7	0	1.000	1	6	5	.545	0	0	4 Josh Smith	170	50	111	9	.947	14	0	0	-	
38 Zack Hess	8	1	7	0	1.000	0	8	3	.727	0	0	35 Alex Lange	13	5	6	2	.846	1	13	5	.722	
18 Austin Bain	7	3	4	0	1.000	0	3	1	.750	0	0	43 Todd Peterson	12	2	8	2	.833	0	3	0	1.00	)
29 Nick Bush	7	0	7	0	1.000	0	1	1	.500	0	0	17 Chris Reid	6	2	2	2	.667	0	0	0	-	
41 Caleb Gilbert	5	1	4	0	1.000	0	4	2	.667	0	0	23 Mason Templet	3	2	0	1	.667	0	0	0	-	
30 Collin Strall	4	1	3	0	1.000	1	1	0	1.000	0	0	40 Hunter Kiel	0	0	0	0	.000	0	4	1	.800	
45 Russell Reynolds	3	2	1	0	1.000	0	3	2	.600	0	0	46 Blair Frederick	0	0	0	0	.000	0	0	0	-	
27 Matthew Beck	2	0	2	0	1.000	0	1	2	.333	0	0	37 Will Reese	0	0	0	0	.000	0	0	1	.000	
44 Bryce Adams	2	2	0	0	1.000	0	0	0	-	0	0	21 Doug Norman	0	0	0	0	.000	0	0	0	-	
55 Hunter Newman	1	0	1	0	1.000	0	1	0	1.000	0	0											
9 Zach Watson	168	165	2	1	.994	0	0	0	-	0	0	Totals	2626	1919	654	53	.980	47	54	30	.643	
5 Jake Slaughter	328	308	18	2	.994	21	0	0	-	0	0	Opponents	2625	1840	686	99	.962	55	78	29	.729	
20 Antoine Duplantis	119	116	2	1	.992	1	0	0	-	0	0											

# Record: 21-9 Home: 11-4 Away: 10-5 **BATTING**

PLAYER	AVG	GP	GS	AB	R	н	2B	3B	HR	RBI	TB	SLG%	BB	HBP	SO	GDP	<b>0B%</b>	SF	SH	SB	ATT	PO	A	E	FLD%
7 Greg Deichmann	.303	30	30	109	18	33	4	0	6	27	55	.505	26	1	27	2	.435	2	0	3	4	77	4	0	1.000
9 Zach Watson	.298	30	29	114	15	34	6	1	1	13	45	.395	5	3	22	4	.341	1	0	3	4	97	2	0	1.000
20 Antoine Duplantis	.291	30	30	117	20	34	6	0	1	26	43	.368	11	3	17	5	.358	3	0	7	10	42	1	0	1.000
13 Nick Coomes	.284	25	21	81	12	23	7	0	1	11	33	.407	8	3	12	0	.370	0	0	0	0	147	11	1	.994
2 Michael Papierski	.280	27	27	75	15	21	2	0	4	13	35	.467	23	2	24	2	.460	0	4	4	4	202	34	2	.992
8 Cole Freeman	.272	30	30	114	13	31	5	1	1	16	41	.360	11	12	8	0	.394	0	9	7	9	54	79	5	.964
3 Kramer Robertson	.267	30	30	120	35	32	6	1	3	14	49	.408	17	7	11	1	.386	1	1	3	5	54	69	2	.984
24 Beau Jordan	.266	20	17	64	12	17	4	0	2	14	27	.422	7	2	14	0	.351	1	3	0	0	1	0	0	1.000
4 Josh Smith	.257	30	30	101	19	26	5	0	1	22	34	.337	16	6	14	1	.375	5	4	2	3	19	49	4	.944
22 Rankin Woley	.308	8	2	13	1	4	0	0	0	0	4	.308	0	1	1	0	.357	0	0	0	0	15	0	0	1.000
28 Jordan Romero	.255	15	12	51	5	13	1	0	1	6	17	.333	2	2	9	2	.309	0	0	0	0	6	1	0	1.000
5 Jake Slaughter	.184	15	10	38	8	7	2	0	0	1	9	.237	3	7	13	1	.354	0	0	0	0	78	7	0	1.000
6 Brennan Breaux	.000	7	1	6	2	0	0	0	0	0	0	.000	0	0	3	0	.000	0	1	0	0	1	0	0	1.000
17 Chris Reid	.000	6	1	6	1	0	0	0	0	0	0	.000	3	0	4	0	.333	0	0	0	0	0	0	0	.000
Totals	.273	30	30	1009	176	275	48	3	21	163	392	.389	132	49	179	18	.379	13	22	29	39	804	280	16	.985
Opponents	.252	30	30	1004	130	253	43	0	30	123	386	.384	122	24	242	19	.345	6	14	28	42	787	304	35	.969

LOB - Team (263), Opp (237). DPs turned - Team (23), Opp (21). CI - Team (1), Coomes 1, Opp (1). IBB - Team (13), Deichmann 11, Smith 1, Duplantis 1, Opp (9). Picked off - Walson 2.

# PITCHING

PLAYER	ERA	W	L	APP	GS	CG	SHO	CBO	SV	IP	н	R	ER	BB	SO	2B	3B	HR	AB	B/AVG	WP	HBP	BK	SFA	SHA
35 Alex Lange	2.71	4	4	10	10	3	1	0	0	69.2	63	23	21	28	82	12	0	6	264	.239	7	2	0	1	4
10 Eric Walker	4.74	4	1	10	10	1	1	0	0	57.0	51	30	30	17	40	10	0	8	210	.243	2	10	1	1	1
16 Jared Poche'	5.17	5	3	10	10	0	0	0	0	55.2	66	34	32	25	36	7	0	10	215	.307	5	5	0	2	2
30 Collin Strall	0.00	0	0	4	0	0	0	0	0	5.2	9	0	0	2	7	1	0	0	25	.360	0	0	0	0	0
55 Hunter Newman	0.73	1	0	11	0	0	0	0	6	12.1	7	1	1	8	12	1	0	0	38	.184	0	2	0	1	3
38 Zack Hess	1.15	3	0	9	0	0	0	0	1	15.2	10	3	2	8	21	2	0	0	56	.179	1	1	0	0	0
27 Matthew Beck	1.35	1	0	6	0	0	0	0	0	6.2	2	2	1	3	5	0	0	0	21	.095	2	1	0	0	1
29 Nick Bush	2.89	1	0	9	0	0	0	0	0	9.1	6	4	3	6	9	2	0	0	32	.188	1	0	0	1	0
41 Caleb Gilbert	4.26	1	1	9	0	0	0	0	3	12.2	9	7	6	3	14	1	0	1	49	.184	0	0	1	0	0
43 Todd Peterson	4.32	0	0	5	0	0	0	0	0	8.1	7	4	4	5	2	2	0	2	29	.241	1	1	0	0	1
37 Will Reese	4.50	0	0	2	0	0	0	0	0	2.0	2	1	1	0	0	0	0	0	7	.286	0	1	0	0	0
18 Austin Bain	8.64	1	0	5	0	0	0	0	0	8.1	11	8	8	8	9	5	0	0	35	.314	0	1	0	0	1
45 Russell Reynolds	17.18	0	0	3	0	0	0	0	0	3.2	7	7	7	5	2	0	0	2	17	.412	2	0	0	0	1
46 Blair Frederick	40.50	0	0	1	0	0	0	0	0	0.2	2	3	3	2	2	0	0	1	4	.500	1	0	0	0	0
40 Hunter Kiel	81.00	0	0	1	0	0	0	0	0	0.1	1	3	3	2	1	0	0	0	2	.500	1	0	0	0	0
Totals	4.10	21	9	30	30	4	2	0	10	268.0	253	130	122	122	242	43	0	30	1004	.252	23	24	2	6	14
Opponents	5.45	9	21	30	30	2	2	2	4	262.1	275	176	159	132	179	48	3	21	1009	.273	33	49	0	13	22

PB - Team (4), Papierski 3, Coomes 1, Opp (5). Pickoffs - Team (0), Opp (2). SBA/ATT - Papierski (20-30), Poche' (4-9), Walker (5-9), Coomes (6-7), Lange (4-6), Hess (4-5), Romero (2-3), Kiel (3-3), Bush (1-2), Gilbert (2-2), Reynolds (2-2), Rese (0-1), Beck (1-1), Bain (1-1), Peterson (1-1).

# FIELDING

PLAYER	C	PO	A	E	FLD%	DPS	SBA	CSB	SBA%	PB	CI
9 Zach Watson	99	97	2	0	1.000	0	0	0	-	0	0
5 Jake Slaughter	85	78	7	0	1.000	8	0	0	-	0	0
7 Greg Deichmann	81	77	4	0	1.000	1	0	0	-	0	0
20 Antoine Duplantis	43	42	1	0	1.000	0	0	0	-	0	0
22 Rankin Woley	15	15	0	0	1.000	2	0	0	-	0	0
16 Jared Poche'	11	1	10	0	1.000	0	4	5	.444	0	0
28 Jordan Romero	7	6	1	0	1.000	0	2	1	.667	0	0
10 Eric Walker	5	3	2	0	1.000	1	5	4	.556	0	0
18 Austin Bain	2	2	0	0	1.000	0	1	0	1.000	0	0
29 Nick Bush	2	0	2	0	1.000	0	1	1	.500	0	0
45 Russell Reynolds	2	1	1	0	1.000	0	2	0	1.000	0	0
24 Beau Jordan	1	1	0	0	1.000	0	0	0	-	0	0
55 Hunter Newman	1	0	1	0	1.000	0	0	0	-	0	0
43 Todd Peterson	1	0	1	0	1.000	0	1	0	1.000	0	0
30 Collin Strall	1	0	1	0	1.000	1	0	0	-	0	0
38 Zack Hess	1	0	1	0	1.000	0	4	1	.800	0	0
6 Brennan Breaux	1	1	0	0	1.000	0	0	0	-	0	0

PLAYER	C	PO	A	E	FLD%	DPS	SBA	CSB	SBA%	PB	CI
13 Nick Coomes	159	147	11	1	.994	10	6	1	.857	1	1
2 Michael Papierski	238	202	34	2	.992	2	20	10	.667	3	0
3 Kramer Robertson	125	54	69	2	.984	12	0	0	-	0	0
8 Cole Freeman	138	54	79	5	.964	18	0	0	-	0	0
4 Josh Smith	72	19	49	4	.944	8	0	0	-	0	0
35 Alex Lange	10	4	4	2	.800	0	4	2	.667	0	0
37 Will Reese	0	0	0	0	.000	0	0	1	.000	0	0
40 Hunter Kiel	0	0	0	0	.000	0	3	0	1.000	0	0
41 Caleb Gilbert	0	0	0	0	.000	0	2	0	1.000	0	0
27 Matthew Beck	0	0	0	0	.000	0	1	0	1.000	0	0
46 Blair Frederick	0	0	0	0	.000	0	0	0	-	0	0
17 Chris Reid	0	0	0	0	.000	0	0	0	-	0	0
Totals	1100	804	280	16	.985	23	28	14	.667	4	1
Opponents	1126	787	304	35	.969	21	29	10	.744	5	1

# **BATTING ANALYSIS**

	VS LE	FT		VS R	IGHT		W/RU	JNNERS	ON	W/B/	SES EM	IPTY	W/B	ASES L	DADED	RCH /	S LEAD	OFF	FLY	GND	FLY/
PLAYER	н	AB	AVG	H	AB	AVG	H	AB	AVG	н	AB	AVG	H	AB	AVG	RCH	OPS	PCT	OUT	OUT	GND
44 Bryce Adams	2	4	.500	3	17	.176	2	14	.143	3	7	.429	1	1	1.000	1	2	.500	5	6	0.8
6 Brennan Breaux	2	3	.667	4	31	.129	2	19	.105	4	15	.267	0	0	-	3	7	.429	8	13	0.6
13 Nick Coomes	16	38	.421	24	94	.255	20	73	.274	20	59	.339	2	7	.286	16	37	.432	35	33	1.1
7 Greg Deichmann	17	70	.243	65	196	.332	50	153	.327	32	113	.283	2	11	.182	27	56	.482	68	54	1.3
20 Antoine Duplantis	26	66	.394	64	219	.292	56	165	.339	34	120	.283	6	8	.750	23	50	.460	88	75	1.2
8 Cole Freeman	21	60	.350	64	210	.305	42	124	.339	43	146	.295	3	11	.273	29	69	.420	84	84	1.0
24 Beau Jordan	14	51	.275	31	117	.265	27	97	.278	18	71	.254	4	8	.500	12	37	.324	40	59	0.7
2 Michael Papierski	18	46	.391	27	130	.208	26	108	.241	19	68	.279	3	11	.273	15	35	.429	53	36	1.5
16 Jared Poche'	0	0	-	0	1	.000	0	0	-	0	1	.000	0	0	-	0	0	-	0	0	0.0
17 Chris Reid	0	0	-	5	24	.208	3	12	.250	2	12	.167	1	1	1.000	5	10	.500	5	8	0.6
3 Kramer Robertson	20	68	.294	69	222	.311	37	127	.291	52	163	.319	1	10	.100	55	118	.466	85	77	1.1
28 Jordan Romero	6	20	.300	16	76	.211	13	53	.245	9	43	.209	1	2	.500	10	26	.385	30	23	1.3
5 Jake Slaughter	5	27	.185	33	121	.273	22	84	.262	16	64	.250	2	8	.250	12	32	.375	30	39	0.8
4 Josh Smith	13	55	.236	55	187	.294	38	125	.304	30	117	.256	3	10	.300	29	73	.397	89	59	1.5
23 Mason Templet	0	0	-	0	6	.000	0	4	.000	0	2	.000	0	0	-	0	1	.000	1	0	99.9
9 Zach Watson	17	52	.327	53	169	.314	41	123	.333	29	98	.296	1	8	.125	19	49	.388	70	40	1.8
22 Rankin Woley	4	9	.444	8	36	.222	5	22	.227	7	23	.304	0	2	.000	4	12	.333	14	9	1.6
Totals	181	569	.318	521	1856	.281	384	1303	.295	318	1122	.283	30	98	.306	260	614	.423	705	615	1.1
Opponents	122	518	.236	418	1843	.227	230	981	.234	310	1380	.225	14	75	.187	200	640	.313	652	549	1.2

				WITH	RUNNI	ERS	W/R	IR ON 3	BRD				2-	SUCCE	SS		#RNRS				
	PIN	CH HITT	'ING	IN SC	ORING	POS	AND	LT 2 OL	JT	WITH	2 OUT		OUT	ADVA	ICING RN	RS	ADV	RNRS	RCH	RCH	
PLAYER	н	AB	AVG	н	AB	AVG	RBI	OPS	PCT	н	AB	AVG	RBI	ADV	OPS	PCT	W/OUT	LOB	ERR	FC	KL
44 Bryce Adams	1	4	.250	2	7	.286	2	3	.667	2	6	.333	3	5	15	.333	4	3	0	0	1
6 Brennan Breaux	0	3	.000	1	11	.091	1	1	1.000	2	12	.167	1	6	21	.286	3	9	0	1	0
13 Nick Coomes	0	4	.000	14	54	.259	10	14	.714	14	46	.304	9	39	83	.470	8	46	2	7	1
7 Greg Deichmann	0	0	-	31	95	.326	23	33	.697	21	99	.212	28	81	169	.479	19	65	4	7	17
20 Antoine Duplantis	1	1	1.000	43	111	.387	25	31	.806	28	94	.298	21	101	177	.571	36	49	7	8	7
8 Cole Freeman	0	0	-	24	70	.343	15	20	.750	23	73	.315	14	93	159	.585	27	47	11	12	4
24 Beau Jordan	5	6	.833	16	54	.296	12	16	.750	17	53	.321	11	53	114	.465	22	39	3	8	6
2 Michael Papierski	0	1	.000	18	75	.240	9	17	.529	13	61	.213	14	62	131	.473	29	62	3	3	12
16 Jared Poche'	0	0	-	0	0	-	0	0	-	0	1	.000	0	0	0	-	0	0	0	0	1
17 Chris Reid	2	13	.154	2	8	.250	2	2	1.000	1	7	.143	1	7	14	.500	2	7	0	2	5
3 Kramer Robertson	0	0	-	26	84	.310	14	21	.667	14	76	.184	13	73	143	.510	20	60	11	12	9
28 Jordan Romero	2	9	.222	9	30	.300	5	10	.500	7	30	.233	4	22	55	.400	7	16	3	1	5
5 Jake Slaughter	1	1	1.000	18	68	.265	13	16	.813	5	54	.093	6	44	100	.440	13	55	1	2	17
4 Josh Smith	0	0	-	26	76	.342	21	27	.778	16	73	.219	17	87	159	.547	27	56	5	5	10
23 Mason Templet	0	5	.000	0	2	.000	0	0	-	0	2	.000	0	0	4	.000	0	2	0	0	2
9 Zach Watson	1	2	.500	26	76	.342	8	15	.533	18	62	.290	14	57	133	.429	9	45	2	9	4
22 Rankin Woley	5	13	.385	2	13	.154	1	3	.333	1	11	.091	0	9	23	.391	1	11	1	3	0
Totals	18	62	.290	258	834	.309	161	229	.703	182	760	.239	156	739	1500	.493	227	575	53	80	101
Opponents	8	57	.140	133	590	.225	60	140	.429	188	780	.241	121	463	1104	.419	157	521	28	67	173

Success Advancing Runners = percentage of times the batter advanced at least one runner during a plate appearance

266 936 .284

436

1489 .293

# **PITCHING ANALYSIS**

Opponents

	VS L	EFT		VS RIG	GHT		W/RU	NNERS	ON	W/BA	SES EMP	ΥTY	RCH	BY LEAD	OFF	W/2 (	DUT		FLY	GND	FLY/
PLAYER	н	AB	AVG	н	AB	AVG	н	AB	AVG	н	AB	AVG	RCH	OPS	PCT	н	AB	AVG	OUT	OUT	GND
18 Austin Bain	6	37	.162	15	55	.273	12	52	.231	9	40	.225	8	23	.348	8	34	.235	24	16	1.5
27 Matthew Beck	3	26	.115	11	58	.190	6	29	.207	8	55	.145	6	25	.240	5	26	.192	31	18	1.7
29 Nick Bush	8	35	.229	12	50	.240	10	44	.227	10	41	.244	8	23	.348	5	28	.179	31	17	1.8
46 Blair Frederick	1	3	.333	2	7	.286	3	6	.500	0	4	.000	1	3	.333	1	2	.500	3	2	1.5
41 Caleb Gilbert	16	74	.216	24	137	.175	18	78	.231	22	133	.165	13	57	.228	17	71	.239	47	54	0.9
38 Zack Hess	15	80	.188	24	134	.179	17	92	.185	22	122	.180	18	55	.327	14	77	.182	44	47	0.9
40 Hunter Kiel	1	9	.111	7	18	.389	4	6	.667	4	21	.190	4	9	.444	4	9	.444	4	5	0.8
35 Alex Lange	50	210	.238	56	253	.221	36	177	.203	70	286	.245	38	129	.295	29	141	.206	120	91	1.3
55 Hunter Newman	11	41	.268	9	58	.155	11	51	.216	9	48	.188	9	27	.333	10	39	.256	35	22	1.6
21 Doug Norman	1	2	.500	3	12	.250	3	10	.300	1	4	.250	2	3	.667	1	4	.250	6	1	6.0
43 Todd Peterson	16	48	.333	16	81	.198	12	60	.200	20	69	.290	14	34	.412	17	49	.347	28	48	0.6
16 Jared Poche'	28	104	.269	71	319	.223	41	165	.248	58	258	.225	44	119	.370	24	127	.189	123	121	1.0
37 Will Reese	3	7	.429	1	15	.067	3	13	.231	1	9	.111	3	7	.429	1	7	.143	8	3	2.7
45 Russell Reynolds	9	29	.310	13	40	.325	9	26	.346	13	43	.302	3	17	.176	14	29	.483	17	17	1.0
30 Collin Strall	11	26	.423	14	37	.378	16	46	.348	9	17	.529	6	10	.600	9	24	.375	10	14	0.7
10 Eric Walker	35	145	.241	48	211	.227	29	126	.230	54	230	.235	23	99	.232	29	113	.257	121	73	1.7
Totals	214	876	.244	326	1485	.220	230	981	.234	310	1380	.225	200	640	.313	188	780	.241	652	549	1.2

318 1122 .283

260 614 .423

182 760 .239

705 615 1.1

384 1303 .295

# Career Stats of Departing Players

Year 2016 2017	Avg	OF GP	GS	AB	P	н	2B	3B	HR	RBI	ТВ	SLG%	BB	HBP	<b>S</b> 0	GDP	<b>0B%</b>	SF	SH	SB	ATT	PO	A	E	FLD%
	.150	13	3	20	1	3	1	0	1	6	7	.350	2	0	4	2	.227	0 1	0	0	0	9	1	0	1.000
TOTAL	.238 .195	11 24	7 10	21 41	5	5 8	2 3	0	2 3	5 11	13 20	.619 .488	3	1	6 10	3	.292 .261	1	0	0	0	2 11	0 1	0	1.000 1.000
Brenna	an Brea	ux. OF																							
Year	Avg	GP	GS	AB	R	H	2B	3B	HR	RBI	TB	SLG%	BB	HBP	SO	GDP	<b>OB%</b>	SF	SH	SB	ATT	PO	A	E	FLD%
2016 2017	.139 .176	49 30	3 8	36 34	12 9	5	0	0 1	0 1	5 2	6 11	.167 .324	5 4	2	8	0 1	.279 .263	0	0	3 0	4	20 13	0	0	1.000 1.000
OTAL	.157	79	11	70	21	11	1	1	1	7	17	.243	9	2	16	1	.272	0	1	3	5	33	0	0	1.000
	Cartwri																								
<b>fear</b> 2014	<b>ERA</b> 2.41	<b>W</b> 1	<b>L</b>	<b>App</b> 21	<b>GS</b> 7	CG O	SHO O	<b>CBO</b> 5	SV O	IP 33.2	<b>H</b> 28	<b>R</b> 12	<b>ER</b> 9	<b>BB</b> 13	<b>SO</b> 25	2B 2	<b>3B</b> 0	<b>HR</b> 3	BF 142	B/Avg .228	<b>WP</b> 2	<b>HBP</b> 4	<b>BK</b> 0	<b>SFA</b> 1	<b>SHA</b> 1
2015	4.05	0	0	26	1	0	0	2	0	20.0	24	11	9 5	4	29	6	1	1	91	.286	1	2	0	0	1
016 Total	2.93 3.00	3	1	11 58	2	0	0	0 7	0	15.1 69.0	11 63	5 28	23	4 21	13 67	9	2	2	62 295	.196 .240	0 3	2 8	0	1	0 2
Grea D	eichma	nn OF																							
Year	Avg	GP	GS	AB	R	H	2B	3B	HR	RBI	TB	SLG%	BB	HBP	SO	GDP	<b>0B%</b>	SF	SH	SB	ATT	PO	A	E	FLD%
2015 2016	.000	10 64	0 62	8 236	45	0 68	0 14	3	0 11	0 57	0 121	.000 .513	3 19	3	41	3	.273	2	0	5	0 11	0 392	0 37	8	.000 .982
2017	.308	72	72	266	54	82	15	0	19	73	154	.579	51	2	62	6	.417	5	0	7	10	171	6	2	.989
TOTAL	.294	146	134	510	100	150	29	3	30	130	275	.539	73	5	104	10	.383	7	0	12	21	563	43	10	.984
Blair F /ear	rederic ERA	k, LHF W	<b>`</b>	Арр	GS	CG	SHO	CBO	SV	IP	н	R	ER	BB	SO	2B	3B	HR	BF	B/Avg	WP	HBP	BK	SFA	SHA
2017	10.12	0	0	5	0	0	0	0	0	2.2	3	3	3	5	3	0	0	1	16	.300	2	Û	0	1	0
Cole F	reeman	INF																							
fear	Avg	GP	GS	AB	R	H	2B	3B	HR	RBI	TB	SLG%	BB	HBP	SO	GDP	<b>0B%</b>	SF	SH	SB	ATT	PO	A	E	FLD%
2016 2017	.329 .315	66 72	66 72	216 270	46 54	71 85	7	3	2	27 41	87 109	.403	32 28	6 21	23 24	2	.427	3	9 16	26	35 26	124	174 181	9 10	.971 .969
TOTAL	.321	138	138	486	100	156	21	5	3	68	196	.403	60	27	47	3	.421	4	25	45	61	252	355	19	.970
	r Kiel, R											_													
<b>Year</b> 2017	ERA 18.47	<b>W</b>	L 0	<b>App</b> 10	<b>GS</b> 0	<b>CG</b> 0	SHO O	<b>CBO</b>	SV O	<b>IP</b> 6.1	<b>H</b> 8	<b>R</b> 16	ER 13	<b>BB</b> 8	<b>SO</b> 9	<b>2B</b> 4	3B 1	HR O	<b>BF</b> 35	B/Avg .296	<b>WP</b> 5	HBP 0	BK O	SFA 0	SHA 0
			-		-	-	-	-	-		-			-				-			-	-	-	-	-
Alex L Year	ange, R ERA	HP W	L	App	GS	CG	SHO	CBO	sv	IP	H	R	ER	BB	SO	2B	3B	HR	BF	B/Avg	WP	HBP	BK	SFA	SHA
2015	1.97 3.79	12	0	17 17	17 17	2	1	1	0	114.0 111.2	87 92	28 50	25 47	46 49	131 125	14 18	1	3 12	467 473	.212	12	3	0	2	5
2016 2017	2.97	10	4 5	19	19	4	2	1	0	124.1	106	43	41	48	150	21	4 0	10	522	.226 .229	18 10	5	0 0	1	5
TOTAL	2.91	30	9	53	53	8	3	3	0	350.0	285	121	113	143	406	53	5	25	1462	.222	40	17	0	4	17
	lcKay, R																								
ťear 2016	ERA 6.75	W O	L 1	Арр 8	GS 2	CG O	SHO O	CBO O	SV O	IP 8.0	H 12	R 6	ER 6	BB 11	SO 12	2B 1	3B 0	HR O	BF 48	B/Avg .324	WP 6	HBP O	BK O	SFA O	SHA O
funcer lear	r Newma ERA	W W	L	Арр	GS	CG	SHO	CBO	SV	IP	H	R	ER	BB	SO	2B	3B	HR	BF	B/Avg	WP	HBP	BK	SFA	SHA
2013 2015	2.55 0.49	2 3	0 0	13 24	3 0	0 0	0 0	1 1	0 4	24.2 36.2	13 26	10 3	7 2	11 13	16 34	3 5	0 0	2 0	102 146	.160 .203	2 1	4 3	0 0	2 1	4 0
2016	2.13	1	1	28	Ō	0	0	1	8	38.0	21	9	9	15	40	4	1	1	146	.164	2	0	0	0	3
2017 Total	2.51 1.83	1 7	1 2	26 91	0 3	0 0	0 0	0 3	10 22	28.2 128.0	20 80	9 31	8 26	20 59	27 117	2 14	0 1	1 4	130 524	.202 .183	2 7	5 12	0 0	2 5	4 11
			-		-	-	-	-															-	-	
Doug r Year	lorman, ERA	W	L	App	GS	CG	SHO	CBO	SV	IP	н	R	ER	BB	SO	2B	3B	HR	BF	B/Avg	WP	HBP	BK	SFA	SHA
2015	2.04	5	1	21 23	3 2	0	0 0	2	0 0	35.1 31.2	33 26	14 18	8 12	6 18	25 21	3 8	1 0	0	145 135	.262 .230	1 3	7	0	2	4
2016 2017	3.41 5.40	1 0	0	3	0	0 0	0	0	0	31.2	4	2	2	10	3	0	0	0 0	16	.230	0	1 1	0 0	2 0	0
TOTAL	2.82	6	2	47	5	0	0	3	0	70.1	63	34	22	25	49	11	1	0	296	.249	4	9	0	4	5
	el Papie																							_	
<b>Year</b> 2015	Avg .214	GP 32	<b>GS</b> 12	42	<b>R</b> 8	<u>н</u> 9	2B 2	3 <b>B</b> 0	<b>HR</b> 1	<b>RBI</b> 10	<b>TB</b> 14	.333	<b>BB</b> 16	1 1	<b>SO</b> 7	GDP 1	<b>0B%</b> .426	<b>SF</b> 2	<b>SH</b> 3	<b>SB</b> 1	<b>ATT</b> 1	PO 125	A 12	<b>E</b> 3	FLD% .979
2016	.242	50	40	124	16	30	9	0	3	20	48	.387	20	4	21	3	.358	3	6	1	2	317	53 70	1	.997
2017 Fotal	.256 .246	65 147	62 114	176 342	37 61	45 84	6 17	0 0	11 15	39 69	84 146	.477 .427	40 76	4 9	49 77	4 8	.401 .389	2 7	8 17	4 6	4 7	489 931	70 135	5 9	.991 .992
larod	Poche',																								
/ear	ERA	W	L	App	GS	CG	SHO	CBO	SV	IP	H	R	ER	BB	SO	2B	3B	HR	BF	B/Avg	WP	HBP	BK	SFA	SHA
2014 2015	2.45 3.05	9 9	3 2	16 18	16 18	1 0	0 0	4 1	0 0	91.2 109.1	72 104	30 47	25 37	26 25	52 72	12 20	0 0	5 6	369 458	.222 .248	5 3	3 6	0 3	4	11 6
2016	3.35	9	4	19	17	0	0	2	0	102.0	106	44	38	37	87	22	2	8	442	.272	11	7	0	1	8
2017 TOTAL	3.17 3.02	12 39	4 13	20 73	19 70	1 2	1 1	3 10	0 0	113.2 416.2	99 381	51 172	40 140	39 127	76 287	9 63	0 2	14 33	475 1744	.234 .245	7 26	6 22	0 3	3 9	4 29
Russel	ll Reyno	olds P	HP																						
/ear	ERA	W	L	App	GS	CG	SHO	CBO	SV	IP	H	R	ER	BB	SO	2B	3B	HR	BF	B/Avg	WP	HBP	BK	SFA	SHA
2013 2015	1.89 2.95	1 6	0 0	7 20	4 3	0 0	0 0	0 2	0 0	19.0 36.2	12 25	5 14	4 12	3 17	8 25	1 1	0 0	2 0	74 149	.176 .197	1 2	2 4	0 0	0 0	0 1
2016	4.08	3	0	26	0	0	0	2	1	35.1	35	18	16	10	23	6	1	1	154	.257	2	4	0	4	0
017 OTAL	8.50 4.05	1 11	2 2	15 68	1 8	0 0	0 0	1 5	0 1	18.0 109.0	22 94	17 54	17 49	14 44	14 70	2 10	0 1	4 7	84 461	.319 .235	4 9	0 10	0 0	0 4	1 2
	r Rober																								
/ear	Avg	GP	GS	AB	R	H	2B	3B	HR	RBI	TB	SLG%	BB	HBP	SO	GDP	<b>0B%</b>	SF	SH	SB	ATT	PO	A	E	FLD%
2014 2015	.200 .232	47 27	30 12	100 56	19 10	20 13	6 1	0 1	1 0	20 5	29 16	.290 .286	17 9	5 0	21 9	3 1	.339 .338	2 0	4 2	3 1	4 1	58 25	67 25	6 2	.954 .962
016	.324	66	66	259	61	84	20	2	2	39	114	.440	27	14	20	2	.417	0	7	14	18	104	133	13	.948
017 OTAL	.307 .292	72 212	72 180	290 705	85 175	89 206	18 45	3 6	8 11	43 107	137 296	.472 .420	36 89	12 31	32 82	2 8	.403 .393	2 4	1 14	9 27	12 35	112 299	172 397	11 32	.963 .956
							-	-								-								-	
lordar ^{'ear}	n Romer Avg	GP	GS	AB	R	н	2B	3B	HR	RBI	TB	SLG%	BB	HBP	SO	GDP	<b>0B%</b>	SF	SH	SB	ATT	PO	A	E	FLD%
016	.297	52 36	36 21	145 96	24 11	43 22	9 3	0	9	41 12	79 28	.545 .292	17	5 4	25 18	6 3	.378 .302	5 0	0	0	1 0	194 51	19 3	1 0	.995 1.000
017	.229	36 88	57	96 241	35	65	3 12	0	1 10	53	28 107	.292 .444	6 23	4 9	43	3 9	.302 .349	U 5	0	0	1	245	3 22	U 1	.996
	<b>.</b>	RHP																							
TOTAL	Strall, R	W	L	App	GS	CG	SHO	CBO	SV	IP	H	R	ER	BB	<b>SO</b>	2B	3B	HR	BF	B/Avg	WP	HBP	BK	SFA	SHA
TOTAL Collin Tear	Strall, R	0	0	22 4	0 0	0 0	0 0	2 0	0 0	18.1 3.2	15 7	8 6	8 4	10 4	17 5	2 1	1 0	1 0	82 22	.227 .412	1 1	5 0	0 0	1 0	0 0
OTAL Collin Vear 015		3 0	0		õ	Ő	0	0	0	13.2 35.2	25 47	7 21	7 19	4 18	13 35	9	0	0	68	.397	0	0	0	Õ	1
OTAL Collin Mear 2015 2016 2017	ERA 3.93 9.82 4.61	0 0	2	12		n	0						17	1.6	11						2	F	0	1	
TOTAL Collin Year 2015 2016 2017 TOTAL	ERA 3.93 9.82 4.61 4.79	0 0 3	2 2	12 38	0	0	0	2	0	33.2	47	21	.,	10	00	12	1	1	172	.322	2	5	0	1	1
TOTAL Collin Year 2015 2016 2017 TOTAL Mason	ERA 3.93 9.82 4.61 4.79 Temple	0 3 et, INF	2 2	38	0																				
<b>Year</b> 2015 2016 2017 TOTAL	ERA 3.93 9.82 4.61 4.79	0 0 3	2 2	12 38 <b>AB</b> 6		0 <b>H</b> 0	0 2B 0	2 3B 0	U HR O	<b>RBI</b> 0	47 TB 0	<b>SLG%</b>	BB	HBP	<b>SO</b>	<b>GDP</b>	<b>08%</b>	SF 0	5H 0	.322 SB 0	2 <b>ATT</b> 0	5 <b>PO</b> 2	0 A 0	1 E 1	1 FLD% .667
TOTAL Collin Year 2015 2016 2017 TOTAL Mason Year 2017	ERA 3.93 9.82 4.61 4.79 Temple Avg .000	0 3 et, INF GP 5	2 2 GS	38 AB	0 R	H	2B	3B	HR	RBI	TB	SLG%	BB	HBP	SO	GDP	0B%	SF	SH	SB	ATT	PO	A	E	FLD%
TOTAL Collin Year 2015 2016 2017 TOTAL Mason Year 2017	ERA 3.93 9.82 4.61 4.79 Temple Avg	0 3 et, INF GP 5	2 2 GS	38 AB	0 R	H	2B	3B	HR	RBI	TB	SLG%	<b>BB</b> 0	HBP	SO	GDP	0B%	SF	SH	SB	ATT	PO	A	E	FLD%

Bryce Adams, OF SEC Academic Honor Roll

#### Brennan Breaux, OF SEC Academic Honor Roll

Nick Coomes, C/INF SEC Academic Honor Roll

#### **Greg Deichmann, INF**

First-Team All-American (Collegiate Baseball, Baseball America, ABCA, NCBWA, D1 Baseball, Perfect Game) First-Team All-SFC First-Team ABCA All-South Region SEC All-Tournament Team Louisiana Hitter of the Year MLB Draft: 2nd round (Oakland)

#### Antoine Duplantis, OF

College World Series All-Tournament Team SEC All-Tournament Team SEC Academic Honor Roll Collegiate Baseball National Player of the Week (March 20) SEC Player of the Week (March 20) Second-Team All-Louisiana

#### **Blair Frederick, LHP**

SEC First-Year Academic Honor Roll

#### **Cole Freeman, INF**

SFC All-Tournament Team SEC Player of the Week (March 13) SEC Academic Honor Roll LSU Wally Pontiff Jr. Scholar-Athlete Award Second-Team ABCA All-South Region Second-Team All-Louisiana MLB Draft: 4th Round (Washington)

#### **Caleb Gilbert, RHP**

SEC Academic Honor Roll

#### Zack Hess, RHP

Freshman All-American (NCBWA) SEC Freshman of the Week (May 22) SEC First-Year Academic Honor Roll Second-Team All-Louisiana

#### Beau Jordan, OF SEC Academic Honor Roll

## Hunter Kiel, RHP

SEC Academic Honor Roll MLB Draft: 18th Round (Chicago White Sox)

#### Alex Lange, RHP

Second-Team All-American (Collegiate Baseball, Baseball America, ABCA, NCBWA, D1 Baseball) First-Team All-SEC SEC All-Tournament Team SEC Academic Honor Roll SEC Pitcher of the Week (May 15) First-Team ABCA All-South Region Louisiana Pitcher of the Year MLB Draft: 1st Round (Chicago Cubs)

#### **Doug Norman, RHP**

MLB Draft: 25th Round (Cincinnati)

#### Michael Papierksi, C

College World Series All-Tournament Team SEC Academic Honor Roll MLB Draft: 9th Round (Houston)

#### Jared Poche', LHP

Three-time Collegiate Baseball National Player of the Week (March 13. Feb. 27. Feb. 20) Two-time SEC Pitcher of the Week (March 6, Feb. 20) SEC Community Service Team Second-Team All-Louisiana MLB Draft: 9th Round (Oakland)

**COLLEGIATE BASEBALL** 

#### **Russell Reynolds RHP**

SEC Academic Honor Roll

# 2017 Individual Honors • Final Polls

#### Kramer Robertson, SS

Third-Team All-American (Collegiate Baseball) Honorable Mention All-American (Perfect Game) Second-Team All-SEC SEC All-Tournament Team SEC Academic Honor Roll SEC Player of the Week (May 22) LSU Skip Bertman Award Recipient MLB Draft: 4th Round (St. Louis)

Will Reese, RHP

SEC First-Year Academic Honor Roll

#### Jake Slaughter, INF SEC First-Year Academic Honor Roll

#### Josh Smith. INF

Freshman All-American (Collegiate Baseball) SEC All-Defensive Team Freshman All-SEC SEC First-Year Academic Honor Roll

#### **Collin Strall, RHP**

SEC Academic Honor Roll

#### Eric Walker, RHP

Freshman All-American (D1 Baseball, Baseball America, Perfect Game, NCBWA, Collegiate Baseball) Freshman All-SEC SEC Pitcher of the Week (April 10) SEC First-Year Academic Honor Roll Louisiana Freshman of the Year

#### Zach Watson, OF

College World Series All-Tournament Team Freshman All-American (Collegiate Baseball, Perfect Game, D1 Baseball, Baseball America) Freshman All-SEC SEC Freshman of the Week (May 8)

#### **Rankin Woley, INF** SEC First-Year Academic Honor Roll

**USA TODAY** 

# 2017 Final Polls

#### **BASEBALL AMERICA**

1. Florida*	52-19
2. LSU	52-20
3. Oregon State*	56-6
4. TCU*	50-18
5. Louisville	53-12
6. Florida State*	46-23
7. Cal State Fullerton	39-24
8. Long Beach State	42-20
9. Kentucky*	43-23
10. Texas A&M*	41-23
11. North Carolina	49-14
12. Texas Tech*	45-17
13. Wake Forest	43-20
14. Mississippi State*	40-27
15. Stanford	42-16
16. Southern Miss	50-16
17. Missouri State	43-20
18. Vanderbilt	36-25
19. Arkansas*	45-19
20. Sam Houston State	44-23
21. Virginia	43-16
22. Houston	42-21
23. Clemson	42-21
24. Texas	39-24
25. Auburn*	37-26

LSU record vs. Baseball America Top 25: 19-12

1. Florida* 52-19 2. LSU 52-20 3. Oregon State* 56-6 50-18 4 TCII* 5 Louisville 53-12 6. Florida State* 46-23 7. Cal State Fullerton 39-24 8. Texas A&M* 41-23 9. Long Beach State 42-20 10 Kentucky* 43-23 11. Missouri State 43-20 12. Wake Forest 43-20 13. Mississippi State* <u>40-27</u> 14. Sam Houston State 44-23 15 Vanderhilt 36-25 16. Davidson 35-26 17. North Carolina 49-14 18. Stanford 42-16 19. Texas Tech* 45-17 20. Dallas Baptist 42-21 21. Virginia 43-16 22. Arkansas* 45-19 23. Southern Miss 50-16 24. Arizona 38-21 25. Clemson 42-21 26. South Alabama* 40-21 27. Houston 42-21 28. Texas 39-24 29. Auburn* 37-26

LSU record vs. Collegiate Baseball Top 30: 19-13

36-25

3. Oregon State * 4. TCU	50-18
5. Louisville	53-12
6. Florida State*	46-23
7. Cal State Fullerton	39-24
8. Texas A&M*	41-23
9. Long Beach State	42-20
10. Kentucky*	43-23
11. Wake Forest	43-20
12. Mississippi State*	40-27
13. North Carolina	49-14
14. Missouri State	43-20
15. Texas Tech*	45-17
16. Vanderbilt	36-25
17. Stanford	42-16
18. Arkansas*	45-19
19. Sam Houston State	44-23
20. Southern Miss	50-16
21. Virginia	43-16
22. Clemson	42-21
23. Davidson	35-26
24. Houston	42-21
25. Texas	39-24
LSU record vs. USA Today Top 25:	16-12
* 0047.101	
* - 2017 LSU opponent	

30. North Carolina State

## **TEAM GAME HIGHS**

Batting		
At bats:	54	vs New Orleans (Mar 15, 2017)
Runs scored:	22	vs Georgia (Mar 17, 2017)
Hits:	22	vs Georgia (Mar 17, 2017)
RBIs:	21	vs Georgia (Mar 17, 2017)
Doubles:	8	vs Georgia (Mar 17, 2017)
Triples:	3	vs Maryland (Feb 25, 2017)
Home runs:	3	(9 games )
Total bases:	30	vs Georgia (Mar 17, 2017)
	30	vs Grambling (Apr 04, 2017)
Walks:	11	at Mississippi State (May 19, 2017)
Strikeouts:	13	vs Florida (Jun 26, 2017 at Omaha, Neb.)
Sac hits:	3	vs Georgia (Mar 17, 2017)
	3	vs Florida State (Jun 21, 2017 at Omaha, Neb.)
Sac flies:	3	vs Grambling (Apr 04, 2017)
Stolen bases:	4	(4 games )
Hit by pitch:	5	vs Georgia (Mar 17, 2017)
	5	vs Georgia (Mar 19, 2017)
Caught stealing:	2	(4 games )
Runners LOB:	16	at Mississippi State (May 20, 2017)
Hit into DP:	4	at Kentucky (Apr 21, 2017)

#### Fielding

Putouts:	45	vs New Orleans (Mar 15, 2017)
Assists:	17	vs New Orleans (Mar 15, 2017)
Errors:	5	vs Texas Southern (Jun 02, 2017)
Passed balls:	2	vs Georgia (Mar 17, 2017)
DPs turned:	3	(4 games )

#### Pitching

Innings pitched:	15.0	vs New Orleans (Mar 15, 2017)
Runs allowed:	13	vs Oregon State (Jun 19, 2017 at Omaha, Neb.)
Earned runs:	12	at Kentucky (Apr 21, 2017)
Walks allowed:	12	vs Oregon State (Jun 19, 2017 at Omaha, Neb.)
Strikeouts:	16	vs Maryland (Feb 24, 2017)
	16	vs Texas Southern (Jun 02, 2017)
Hits allowed:	18	at Kentucky (Apr 23, 2017)
Doubles allowed:	5	at New Orleans (Feb 21, 2017)
Triples allowed:	2	at New Orleans (Feb 21, 2017)
Homers allowed:	4	vs Ole Miss (Apr 14, 2017)
Wild pitches:	5	vs New Orleans (Mar 15, 2017)
	5	at Arkansas (Apr 07, 2017)
Hit batters:	4	vs Georgia (Mar 19, 2017)
	4	at Tulane (Apr 25, 2017)

#### INDIVIDUAL GAME HIGHS Batting

Datting		
At bats:	7	Antoine Duplantis vs New Orleans (Mar 15, 2017)
	7	Kramer Robertson vs New Orleans (Mar 15, 2017)
Runs scored:	5	Kramer Robertson vs Georgia (Mar 17, 2017)
Hits:	6	Antoine Duplantis vs Georgia (Mar 17, 2017)
RBIs:	7	Antoine Duplantis vs Georgia (Mar 17, 2017)
Doubles:	3	Kramer Robertson vs Georgia (Mar 17, 2017)
Triples:	1	(12 games )
Home runs:	2	(4 games )
Total bases:	9	Kramer Robertson vs Northwestern St. (May 16, 2017)
	9	Greg Deichmann vs South Carolina (May 27, 2017 at Hoover, Ala.)
	9	Zach Watson vs Southeastern La. (Jun 03, 2017)
Walks:	4	Greg Deichmann vs Tulane (Mar 28, 2017)
	4	Greg Deichmann at Mississippi State (May 18, 2017)
Strikeouts:	3	(10 games )
Sac hits:	2	Cole Freeman vs Georgia (Mar 17, 2017)
Sac flies:	2	Greg Deichmann vs Maryland (Feb 25, 2017)
Stolen bases:	2	(4 games )
Hit by pitch:	3	Jake Slaughter vs Georgia (Mar 17, 2017)
Caught stealing:	1	(29 games )
Runners LOB:	8	Nick Coomes at Mississippi State (May 20, 2017)

## Fielding

Putouts:	16	Michael Papierski vs Maryland (Feb 26, 2017)
	16	Michael Papierski vs Texas Southern (Jun 02, 2017)
Assists:	7	Cole Freeman vs Georgia (Mar 18, 2017)
Errors:	2	(6 games )
Passed balls:	2	Michael Papierski vs Georgia (Mar 17, 2017)

Pitching		
Innings pitched:	9.0	Eric Walker at Arkansas (Apr 09, 2017)
	9.0	Alex Lange vs South Carolina (May 05, 2017)
	9.0	Alex Lange vs Auburn (May 11, 2017)
Runs allowed:	8	Alex Lange vs Georgia (Mar 17, 2017)

	7.0	Alex Lalige vs Aubulli (May 11, 2017)
Runs allowed:	8	Alex Lange vs Georgia (Mar 17, 2017)
Earned runs:	7	Alex Lange vs Georgia (Mar 17, 2017)
	7	Jared Poche' at Arkansas (Apr 08, 2017)
	7	Eric Walker at Kentucky (Apr 23, 2017)
Walks allowed:	8	Alex Lange at Kentucky (Apr 21, 2017)
Strikeouts:	12	Alex Lange vs Maryland (Feb 24, 2017)
	12	Alex Lange vs Texas A&M (Mar 30, 2017)
Hits allowed:	9	Alex Lange vs Texas A&M (Mar 30, 2017)
	9	Jared Poche' at Arkansas (Apr 08, 2017)
Doubles allowed:	3	Eric Walker vs Texas Tech (Mar 05, 2017)
Triples allowed:	1	(5 games )
Homers allowed:	4	Jared Poche' vs Ole Miss (Apr 14, 2017)
Wild pitches:	3	Hunter Kiel vs New Orleans (Mar 15, 2017)
	3	Alex Lange at Arkansas (Apr 07, 2017)
Hit batters:	3	Eric Walker vs Georgia (Mar 19, 2017)
	3	Eric Walker at Kentucky (Apr 23, 2017)

#### Inning-by-inning Summary

	1	2	3	4	5	6	7	8	9	EX	Total
LSU	50	68	57	47	75	63	49	43	27	3	482
Opponents	37	32	26	25	45	30	34	17	31	4	281

#### Win-Loss Summary

ns 19-9
n 19-9
uns 14-2
ome runs 26-8
ome run 17-5
HRs 9-7
27-11
20-4
rs 5-5
errors 13-7
error 11-5
errors 28-8
ent 39-5
ponent 9-14
4-1
1 1 1 1 1 1 1 1 1 1 1 1 1 1 1 1 1 1 1

#### Record when team scores:

Runs	0	1	2	3	4	5	6	7	8	9	10+
W-L	0-2	0-4	1-2	5-3	6-3	5-1	4-4	5-0	3-1	5-0	18-0

#### **Record when opponent scores:**

Runs	0	1	2	3	4	5	6	7	8	9	10+
W-L	10-0	8-1	10-0	7-1	6-4	3-2	4-1	2-3	1-1	1-3	0-4

#### Record when leading after:

Inn.	1	2	3	4	5	6	7	8
W-L	14-3	29-3	35-3	40-5	43-3	44-3	41-2	45-2

#### Record when trailing after:

Inn. 1 2 3 4 5 6 7 8 W-L 10-7 9-9 8-11 8-12 7-14 6-15 5-17 1-17

#### Record when tied after:

Inn.	1	2	3	4	5	6	7	8
W-L	28-10	14-8	9-6	4-3	2-3	2-2	2-1	2-1

Longest winning streak	17
Longest losing streak	2

Home attendance	418291	(39 dates avg = 10725)
Away attendance	348782	(32 dates avg = 10899)
Total attendance	767073	(71 dates avg = 10803)

# **2017 Statistical Summary**

(16-6)

(14-0)

22

14

**5TH SPOT** 9 Zach Watson

13 Nick Coomes

MU	LTIP	LE HI	T GA	MES
----	------	-------	------	-----

	2	3	4	5+	Tot
20 Antoine Duplantis	20	5	1	2	28
3 Kramer Robertson	13	9	2	1	25
8 Cole Freeman	18	4	1	-	23
7 Greg Deichmann	18	4	1	-	23
9 Zach Watson	12	8	-	-	20
4 Josh Smith	12	-	2	-	14
2 Michael Papierski	10	-	-	-	10
24 Beau Jordan	9	1	-	-	10
13 Nick Coomes	8	-	-	-	8
5 Jake Slaughter	5	2	-	-	7
28 Jordan Romero	5	-	-	-	5
22 Rankin Woley	2	-	-	-	2
44 Bryce Adams	1	-	-	-	1
6 Brennan Breaux	1	-	-	-	1
TEAM	134	33	7	3	177

#### **MULTIPLE RBI GAMES**

	2	3	4	5+	Tot
7 Greg Deichmann	15	6	1	1	23
20 Antoine Duplantis	6	3	2	1	12
8 Cole Freeman	10	-	1	-	11
9 Zach Watson	8	1	2	-	11
3 Kramer Robertson	7	2	1	-	10
2 Michael Papierski	4	2	3	-	9
4 Josh Smith	5	3	1	-	9
13 Nick Coomes	5	1	-	-	6
5 Jake Slaughter	2	3	-	-	5
24 Beau Jordan	4	-	1	-	5
28 Jordan Romero	2	-	-	-	2
44 Bryce Adams	2	-	-	-	2
22 Rankin Woley	1	-	-	-	1
6 Brennan Breaux	1	-	-	-	1
TEAM	72	21	12	2	107

#### HITTING STREAKS

	Longest	Current	
9 Zach Watson	15	1	
20 Antoine Duplantis	12	-	
13 Nick Coomes	11	1	
7 Greg Deichmann	11	-	
8 Cole Freeman	10	2	
4 Josh Smith	10	2	
24 Beau Jordan	8	-	
3 Kramer Robertson	8	3	
5 Jake Slaughter	8	1	
2 Michael Papierski	6	-	
28 Jordan Romero	5	-	
22 Rankin Woley	4	-	
6 Brennan Breaux	3	-	
17 Chris Reid	2	1	
44 Bryce Adams	2	-	

1 -----

#### **REACHED BASE STREAKS**

	Longest	Current
8 Cole Freeman	28	2
9 Zach Watson	27	6
20 Antoine Duplantis	23	-
13 Nick Coomes	19	1
7 Greg Deichmann	15	2
4 Josh Smith	14	5
5 Jake Slaughter	13	1
3 Kramer Robertson	13	3
2 Michael Papierski	11	-
24 Beau Jordan	11	-
22 Rankin Woley	8	-
28 Jordan Romero	7	-
44 Bryce Adams	4	-
6 Brennan Breaux	3	-
17 Chris Reid	3	1

STARTING LINEU	P BY POS	ITION	
(Team W-L record when a PITCHER	starter)		
35 Alex Lange	19	(14-5)	
16 Jared Poche'	19	(15-4)	
10 Eric Walker	17	(13-4)	
38 Zack Hess	6	(4-2)	
41 Caleb Gilbert	5	(3-2)	
43 Todd Peterson	3	(2-1)	
27 Matthew Beck	2	(1-1)	
45 Russell Reynolds	1	(0-1)	
CATCHER			
2 Michael Papierski	62	(45-17)	
13 Nick Coomes	7	(5-2)	
28 Jordan Romero	3	(2-1)	
FIRST BASE			
5 Jake Slaughter	40	(28-12)	
13 Nick Coomes	30	(23-7)	
22 Rankin Woley	2	(1-1)	
SECOND BASE			
8 Cole Freeman	72	(52-20)	
THIRD BASE			
4 Josh Smith	71	(51-20)	
17 Chris Reid	1	(1-0)	
SHORTSTOP			
3 Kramer Robertson	72	(52-20)	
LEFT FIELD			
20 Antoine Duplantis	54	(41-13)	
24 Beau Jordan	10	(8-2)	
6 Brennan Breaux	6	(3-3)	
9 Zach Watson	2	(0-2)	
CENTER FIELD			
9 Zach Watson	55	(42-13)	
20 Antoine Duplantis	16	(9-7)	
6 Brennan Breaux	1	(1-0)	
RIGHT FIELD		(80.67)	
7 Greg Deichmann	72	(52-20)	
DESIGNATED HITTER		(00.0)	
24 Beau Jordan	38	(29-9)	
28 Jordan Romero	18	(12-6)	
44 Bryce Adams	7	(5-2)	
22 Rankin Woley	6	(4-2)	
17 Chris Reid	2	(2-0)	
6 Brennan Breaux	1	(0-1)	

#### STARTING LINEUP BY LINEUP SPOT (Team W-L record when starter)

(lealli M-L lecola when	3101101/		
LEADOFF			
3 Kramer Robertson	48	(36-12)	
8 Cole Freeman	17	(11-6)	
4 Josh Smith	4	(3-1)	
20 Antoine Duplantis	2	(1-1)	
24 Beau Jordan	1	(1-0)	

#### 2ND SPOT

8 Cole Freeman	55	(41-14)
20 Antoine Duplantis	15	(9-6)
3 Kramer Robertson	2	(2-0)

#### **3RD SPOT**

20 Antoine Duplantis	39	(31-8)
3 Kramer Robertson	18	(11-7)
7 Greg Deichmann	12	(8-4)
9 Zach Watson	3	(2-1)

# CLEANUP

7 Greg Deichmann	60	(44-16)	
13 Nick Coomes	7	(4-3)	
28 Jordan Romero	5	(4-1)	

13 NICK COUTIES	14	(14-0)	
5 Jake Slaughter	12	(10-2)	
4 Josh Smith	12	(5-7)	
28 Jordan Romero	5	(3-2)	
3 Kramer Robertson	4	(3-1)	
22 Rankin Woley	2	(1-1)	
20 Antoine Duplantis	1	(0-1)	
6TH SPOT			
4 Josh Smith	29	(22-7)	
5 Jake Slaughter	11	(8-3)	
24 Beau Jordan	10	(8-2)	
9 Zach Watson	8	(4-4)	
13 Nick Coomes	6	(3-3)	
28 Jordan Romero	3	(3-0)	
44 Bryce Adams	2	(2-0)	
22 Rankin Woley	2	(2-0)	
20 Antoine Duplantis	1	(0-1)	
7TH SPOT			
4 Josh Smith	24	(19-5)	
24 Beau Jordan	20	(16-4)	
5 Jake Slaughter	6	(1-5)	
28 Jordan Romero	6	(3-3)	
13 Nick Coomes	6	(4-2)	
44 Bryce Adams	3	(3-0)	
22 Rankin Woley	3	(2-1)	
20 Antoine Duplantis	2	(2-0)	
9 Zach Watson	1	(1-0)	
17 Chris Reid	1	(1-0)	
8TH SPOT		()	
9 Michael Designabi	F1	(10 11)	

2 Michael Papierski	51	(38-13)
24 Beau Jordan	10	(8-2)
28 Jordan Romero	2	(1-1)
44 Bryce Adams	2	(0-2)
17 Chris Reid	2	(2-0)
5 Jake Slaughter	2	(2-0)
6 Brennan Breaux	1	(0-1)
22 Rankin Woley	1	(0-1)
13 Nick Coomes	1	(1-0)
9TH SPOT		
9 <b>TH SPOT</b> 9 Zach Watson	23	(19-4)
	23	(19-4) (7-4)
9 Zach Watson		
9 Zach Watson 2 Michael Papierski	11	(7-4)
9 Zach Watson 2 Michael Papierski 20 Antoine Duplantis	11 10	(7-4) (7-3)
9 Zach Watson 2 Michael Papierski 20 Antoine Duplantis 5 Jake Slaughter	11 10 9	(7-4) (7-3) (7-2)
9 Zach Watson 2 Michael Papierski 20 Antoine Duplantis 5 Jake Slaughter 24 Beau Jordan	11 10 9 7	(7-4) (7-3) (7-2) (4-3)



Chris Reid

REVIEW

# 2017 SEC Standings • Stats

#### **Eastern Division**

	SEC		OVERALL	
	W-L	PCT.	W-L	PCT.
#Florida	21-9	.700	52-19	.732
Kentucky	19-11	.633	43-23	.652
Vanderbilt	15-13-1	.534	36-25-1	.589
Missouri	14-16	.467	36-23	.610
South Carolina	13-17	.433	35-25	.583
Georgia	11-19	.367	25-32	.439
Tennessee	7-21	.250	27-25	.519

#### **Western Division**

	SEC		OVERALL	
	W-L	PCT.	W-L	PCT.
#^LSU	21-9	.700	52-20	.722
Arkansas	18-11	.621	45-19	.703
Mississippi State	17-13	.567	40-27	.597
Auburn	16-14	.533	37-26	.587
Texas A&M	16-14	.533	41-23	.641
Ole Miss	14-16	.467	32-25	.561
Alabama	5-24-1	172	19-34-1	.358

# - SEC Co-Champion ^ - SEC Tournament Champion

#### **Batting**





Austin Bain

Team	AVG	G	AB	R	н	2B	3B	HR	RBI	TB	SLG%	BB	HBP	SO	GDP	<b>0B%</b>	SF	SH	SB	ATT	PO	A	E	FLD%
Kentucky	.316	66	2235	484	706	148	10	73	446	1093	.489	310	92	415	46	.416	28	57	63	95	1730	613	67	.972
LSU	.289	72	2425	482	702	120	12	69	448	1053	.434	292	101	426	42	.384	37	41	78	107	1919	654	53	.980
Arkansas	.286	64	2194	422	627	97	13	83	385	999	.455	258	63	463	30	.373	24	25	27	44	1692	569	54	.977
Mississippi State	.284	67	2282	373	648	116	15	59	339	971	.426	223	75	561	40	.363	28	35	75	113	1798	647	49	.980
Vanderbilt	.280	62	2141	409	599	114	17	51	379	900	.420	287	43	475	36	.373	22	34	55	81	1676	638	58	.976
Auburn	.274	63	2115	363	579	124	13	30	327	819	.387	280	52	445	70	.367	32	17	55	77	1686	649	59	.975
Texas A&M	.273	64	2230	389	608	110	21	52	350	916	.411	246	52	537	31	.356	16	47	56	86	1761	738	65	.975
Alabama	.263	54	1812	280	476	90	6	46	245	716	.395	207	52	408	43	.351	25	38	27	51	1454	598	61	.971
Missouri	.262	59	1993	347	522	109	11	52	311	809	.406	277	45	514	28	.360	30	22	75	108	1596	661	79	.966
South Carolina	.260	60	2019	305	524	95	8	58	280	809	.401	218	49	383	34	.343	17	34	35	58	1620	545	57	.974
Florida	.259	71	2338	380	605	108	6	53	350	884	.378	313	58	496	52	.355	37	27	83	113	1932	773	53	.981
Tennessee	.258	52	1754	256	452	77	13	33	230	654	.373	212	54	392	26	.352	19	21	55	77	1399	524	54	.973
Georgia	.257	57	1908	257	491	94	6	40	224	717	.376	187	51	440	48	.338	14	28	23	36	1507	546	82	.962
Ole Miss	.253	57	1843	272	466	96	5	47	241	713	.387	211	41	431	37	.339	23	30	38	61	1516	518	63	.970

Pitching																							
Team	ERA	w	L	G	CG	SHO	CBO	SV	IP H	R	ER	BB	SO	2B	3B	HR	AB	B/Avg	WP	HBP	BK	SFA	SHA
Florida	3.45	52	19	71	3	10	10	27	644.1 621	281	247	219	649	113	12	34	2453	.253	34	52	7	10	31
Texas A&M	3.48	41	23	64	0	3	3	16	587.0 524	269	227	213	574	97	7	41	2189	.239	49	50	3	15	43
LSU	3.59	52	20	72	6	10	6	17	639.2 540	281	255	273	626	99	5	60	2361	.229	55	45	4	12	28
Ole Miss	3.60	32	25	57	0	6	6	18	505.1 451	247	202	163	524	97	8	45	1879	.240	43	46	5	16	32
Arkansas	3.61	45	19	64	2	7	5	14	564.0 487	254	226	207	619	86	4	53	2095	.232	44	56	5	15	23
Missouri	3.69	36	23	59	7	6	4	7	532.0 449	272	218	192	505	81	7	45	1968	.228	28	69	8	16	30
Vanderbilt	3.71	36	25	62	3	5	3	12	558.2 464	271	230	227	544	85	9	47	2062	.225	56	59	3	16	27
South Carolina	3.72	35	25	60	0	4	4	20	540.0 470	257	223	219	563	78	10	48	2015	.233	44	43	4	13	20
Kentucky	3.84	43	22	66	2	4	3	16	576.2 496	281	246	217	583	101	6	68	2154	.230	32	63	5	13	24
Tennessee	3.98	27	25	52	4	2	2	8	466.1 454	243	206	168	398	83	11	36	1784	.254	41	44	2	14	21
Auburn	4.36	37	26	63	2	7	7	14	562.0 559	303	272	181	485	109	10	41	2148	.260	44	45	5	23	40
Alabama	4.83	19	34	54	0	1	1	10	484.2 516	306	260	260	421	86	6	27	1867	.276	88	35	9	23	27
Mississippi State	4.94	40	27	67	2	3	3	26	599.1 540	353	329	357	562	92	8	40	2215	.244	74	71	8	26	52
Georgia	5.03	25	32	57	1	5	4	16	502.1 504	313	281	237	477	97	7	45	1941	.260	70	53	4	17	33

Fielding	
-	

Team	C	PO	Α	E	FLD%	DPs	SBA	CSB	SBA%	PB	CI	
Florida	2758	1932	773	53	.981	60	28	22	.560	4	0	
Mississippi State	2494	1798	647	49	.980	44	54	18	.750	9	2	
LSU	2626	1919	654	53	.980	47	54	30	.643	7	2	
Arkansas	2315	1692	569	54	.977	44	29	18	.617	6	1	
Vanderbilt	2372	1676	638	58	.976	45	35	26.	574	8	0	
Auburn	2394	1686	649	59	.975	52	27	18	.600	15	2	
Texas A&M	2564	1761	738	65	.975	50	50	27	.649	18	1	
South Carolina	2222	1620	545	57	.974	50	51	21.	708	11	0	
Tennessee	1977	1399	524	54	.973	36	34	14 .	708	8	0	
Kentucky	2410	1730	613	67	.972	45	17	18.	486	9	2	
Alabama	2113	1454	598	61	.971	50	56	18.	757	21	3	
Ole Miss	2097	1516	518	63	.970	39	28	23	.549	8	2	
Missouri	2336	1596	661	79	.966	50	46	23.	667	9	4	
Georgia	2135	1507	546	82	.962	40	66	15.	815	17	1	

## 2017 SEC Leaders • Honors

## Batting Leaders

DATTINO AVO.		
Brent Rooker, MS	.387	
Todd, Jonah, AU	.376	
Evan White, UK	.373	
Tristan Pompey, UK	.361	
Will Toffey, VU	.354	

### **SLUGGING PCT.**

.810
.637
.619
.618
.602

### ON BASE PCT.

Brent Rooker, MS	.495	
Will Toffey, VU	.475	
Tristan Pompey, UK	.464	
Zach Reks. UK	.461	
Todd, Jonah, AU	.460	

### **RUNS SCORED**

Kramer Robertson, LSU	85	
Tristan Pompey, UK	70	
Brent Rooker, MS	60	
Jeren Kendall, VU	59	
Riley Mahan, UK	58	

### HITS

Tristan Pompey, UK	96	
Brent Rooker, MS	96	
Todd. Jonah. AU	91	
Antoine Duplantis, LSU	90	
Jake Mangum, MS	90	
Braden Shewmake, AM	90	

### RBI

82	
73	
69	
67	
67	
	73 69 67

### DOUBLES

Brent Rooker, MS	30
Evan White, UK	24
Riley Mahan, UK	23
Estes, Jay, AU	19
Braden Shewmake, AM	18
Tristan Pompey, UK	18
Kramer Robertson, LSU	18
Jason Delay, VU	18

### TRIPLES

Jeren Kendall, VU	5	
Todd, Jonah, AU	5	
George Janca, AM	4	
Jax Biggers, AR	4	
Benito Santiago, UT	4	
Logan Foster, AM	4	
Tate Blackman, UM	4	

### HOME RUNS

Brent Rooker, MS	23
Chad Spanberger, AR	20
Greg Deichmann, LSU	19
Chandler Taylor, UA	16
Jeren Kendall, VU	15
Riley Mahan, UK	15
TOTAL BASES	
Brent Rooker, MS	201

DIEIIL NUUKEI, MJ	201	
Riley Mahan, UK	162	
Greg Deichmann, LSU	154	
Chad Spanberger, AR	148	
Jeren Kendall, VU	145	
Braden Shewmake, AM	145	

### WALKS

Nelson Maldonado, UF	53	
Greg Deichmann, LSU	51	
Nick Choruby, AM	49	
Brent Rooker, MS	48	
Will Toffey, VU	48	

### HIT BY PITCH

Cole Freeman, LSU	21	
Marcus Carson, UK	20	
Jake Mangum, MS	17	
Josh Smith, LSU	17	
Jake Slaughter, LSU	15	

### **STOLEN BASES**

Jeren Kendall, VU	20	
Antoine Duplantis, LSU	19	
Cole Freeman, LSU	19	
Brent Rooker, MS	18	
Kameron Misner, MO	17	

## Pitching Leaders

LINA		
Clarke Schmidt, SC	1.34	
Michael Byrne, UF	1.67	
Mize, Casey, AU	2.04	
Alex Faedo, UF	2.26	
Kaylor Chafin, AM	2.33	

### OPPOSING BATTING AVG.

TJ Sikkema, MO	.186
Zack Thompson, UK	.187
Clarke Schmidt, SC	.194
Konnor Pilkington, MS	.199
Thompson, Keegan, AU	.200

### **INNINGS PITCHED**

Brady Singer, UF	126.0
Alex Lange, LSU	124.1
Alex Faedo, UF	123.2
Jared Poche', LSU	113.2
Sean Hjelle, UK	108.2

### BATTERS STRUCK OUT

Alex Faedo, UF	157	
Alex Lange, LSU	150	
Brady Singer, UF	129	
Kyle Wright, VU	121	
Trevor Stephan, AR	120	

### WINS

WIND		
Jackson Kowar, UF	12	
Jared Poche', LSU	12	
Sean Hjelle, UK	11	
Patrick Raby, VU	10	
Alex Lange, LSU	10	

### SAVES

Michael Byrne, UF	19	
Spencer Price, MS	14	
Logan Salow, UK	12	
Dallas Woolfolk, UM	12	
Tyler Johnson, SC	10	
Hunter Newman, LSU	10	

### APPEARANCES

Michael Byrne, UF	38	
Kaylor Chafin, AM	33	
Logan Salow, UK	31	
Coker, Calvin, AU	31	
Riley Self, MS	31	
Spencer Price, MS	31	

### **GAMES STARTED**

Jared Poche', LSU	19	
Alex Lange, LSU	19	
Brady Singer, UF	19	
Alex Faedo, UF	19	
Jackson Kowar, UF	18	

### 2017 All-SEC Team

(as selected by the league coaches)
FIRST TEAM
C: Grant Koch, Arkansas
1B: Brent Rooker, Mississippi State
2B: Braden Shewmake, Texas A&M
3B: Jordan Rodgers, Tennessee
SS: Ryan Gridley, Mississippi State
OF: Greg Deichmann, LSU
OF: Tristan Pompey, Kentucky
OF: Jeren Kendall, Vanderbilt
DH/UT: Michael Curry, Georgia
SP: Kyle Wright, Vanderbilt
SP: Sean Hjelle, Kentucky
SP: Alex Lange, LSU
RP: Logan Salow, Kentucky

### SECOND TEAM

C: Troy Squires, Kentucky
1B: Evan White, Kentucky
2B: Riley Mahan, Kentucky
3B: Colby Bortles, Ole Miss
SS: Kramer Robertson, LSU
SS: Jax Biggers, Arkansas
OF: Jonah Todd, Auburn
OF: Jake Mangum, Mississippi State
OF: Chandler Taylor, Alabama
DH/UT: JJ Schwarz, Florida
SP: Alex Faedo, Florida
SP: Brady Singer, Florida
RP: Michael Byrne, Florida

Player of the Year: Brent Rooker, Mississippi State Pitcher of the Year: Sean Hjelle, Kentucky Freshman of the Year: Braden Shewmake, Texas A&M Coach of the Year: Nick Mingione, Kentucky Scholar-Athlete of the Year: Zach Logue, Kentucky

### 2017 SEC All-Defensive Team

C: Michael Papierski, LSU	
1B: Evan White, Kentucky	
2B: Deacon Liput, Florida	
3B: Josh Smith, LSU	
SS: Dalton Guthrie, Florida	
OF: Jeren Kendall, Vanderbilt	
OF: Jonah Todd, Auburn	
OF: Jake Mangum, Mississippi State	
P: Brigham Hill, Texas A&M	

### 2017 Freshman All-SEC Team

C: Hunter Coleman, Texas A&M
1B: Andre Lipcius, Tennessee
2B: Braden Shewmake, Texas A&M
3B: Josh Smith, LSU
SS: Cam Shepherd, Georgia
OF: Carlos Cortes, South Carolina
OF: Zach Watson, LSU
OF: Dominic Fletcher, Arkansas
DH/UT: Logan Foster, Texas A&M
SP: Ryan Rolison, Ole Miss
SP: Eric Walker, LSU
RP: T.J. Sikkema, Missouri

### 2017 SEC All-Tournament Team

(as selected by the media)	
P: Alex Lange, LSU	
P: Kacey Murphy, Arkansas	
C: Blake Logan, Auburn	
DH: Luke Bonfield, Arkansas	
1B: Chad Spanberger, Arkansas	
2B: Cole Freeman, LSU	
3B: Jonah Bride, South Carolina	
SS: Kramer Robertson, LSU	
OF: Greg Deichmann, LSU	
OF: Antoine Duplantis, LSU	
OF: Carlos Cortes, South Carolina	

Tournament Most Valuable Player –Chad Spanberger, Arkansas

### SEC Tournament Championship Game Final Score: LSU 4, Arkansas 2



Louisiana State University has a colorful 125-year (121 seasons) baseball history which began with the first team in 1893 and has continued uninterrupted since 1905.

Although baseball was played at LSU prior to 1893, no contests had been scheduled with any clubs outside of Baton Rouge. The team of 1892 won all of its games against local competition.

On May 13, 1893, in connection with a military field day, LSU was engaged in its first intercollegiate athletic contest and defeated the nine from Tulane University.

That was the only game of 1893 and captain E.B. Young, in selecting materials for uniforms to be used for the May 13 contest, chose the colors of Old Gold and Purple. The baseball squad of 1893 had the honor of first wearing the colors that later were adopted as the official University colors.

In 1904, a game was scheduled to start the year against a local professional club. That game, however, was cancelled when the Tiger captain and manager resigned upon the refusal of the university president to grant permission for the cadets to attend the contest. The team disbanded and no further contests were played that year.

In 1915 C.C. "Doc" Stroud took over as Tiger coach and eventually became the first man to lead LSU for more than two seasons. In 1919 Stroud led LSU to a 12-4 campaign, a mark that had been bettered only one time before and would not be surpassed again until 1936. In that 1919 season, the Tigers had a fine young pitcher named Tom Staples who threw a perfect game in a 9-0 win over Louisiana College. He also pitched and won both games of a doubleheader that same year.

In 1927 Harry Rabenhorst was named head coach and served in that capacity until 1956, with the exception of a three-year period from 1943-45. During that three-year span, A.L. Swanson was the Tigers' field manager. In Swanson's first year, the Tigers lost their first three games of the season, but bounced back to win 12 of the next 16 and LSU's second SEC championship.


The first SEC title came back to LSU in 1939 under Rabenhorst. The '39 team was one of LSU's best as it posted a 22-5 record for an .815 winning percentage. The team was led by first baseman Paul Brotherton, outfielder Ken Kavanaugh, Sr. and pitcher Jesse Danna, and had a winning streak of 13 games before losing to Minnesota in a swing through the Western (Big 10) Conference.

Besides the 1939 and 1943 championships, LSU also won conference titles in 1946 - under Rabenhorst - and in 1961 under Ray Didier, but not again until 1975 under Jim Smith. During Smith's tenure, however, the Tigers won or tied for the SEC Western Division title on three occasions.

The 1975 team became the first LSU squad to participate in the NCAA Tournament, as the Tigers played in the South Regional at Starkville, Miss. LSU won its first regional game over Murray State, but

was eliminated from the tournament after consecutive losses to Florida State and Miami (Fla.).

LSU coaches in the early years supplemented their collegiate schedules with competition against professional opponents. This gave the Tigers excellent chances to gain experience, but rare chances for victory. Among the Tigers' most noteworthy losses was a 17-7 defeat at the hands of the Chicago White Sox in 1925. Other pro opponents included the Detroit, Cleveland, New York and St. Louis major



Former LSU infielder Alvin Dark managed five Major League teams.

league teams, Indianapolis of the American Association, Nashville

2018 BASEBALL OFFICIAL YEARBOOK




1939 SEC Champions

and New Orleans of the Southern Association, plus several teams from Louisiana's celebrated Class "C" Evangeline League.

Through the early years, numerous Tigers made it into the professional ranks. Roland Howell in 1912 was the first Tiger known to have signed a pro contract. Many players from LSU subsequently made their marks in the Major Leagues, including Walker Cress, Cincinnati Reds; Dave Madison, Detroit Tigers; Buddy Blair, Philadelphia Athletics; Mark Freeman, New York Yankees; Connie Ryan, Boston Braves; Alvin Dark, New York Giants; Joe Bill Adcock, Milwaukee Braves; Art Swanson, Pittsburgh Pirates; Mike Miley, California Angels; and Randy Wiles, Chicago White Sox.


Those and other outstanding players performed on a number of diamonds on the LSU campus. In 1929, the Tigers' home games were played on a field located on the Campanile Parade Grounds. In 1936, the playing field was located north of the football stadium and was equipped with wooden bleachers. In 1938, LSU baseball moved into what was later named Alex Box Stadium, the home of the Fighting Tigers for 70 years (1938-2008).



Joe Bill Adcock enjoyed a 17-year big league career.



1961 SEC Champions



Tom Staples (middle) fired a perfect game in 1919 against Louisiana College.

HISTORY

109



To Skip Bertman, striving for excellence isn't just a catchy motto or slogan; it's how he has approached every task he has undertaken in his life -- from his playing days at the University of Miami, to his highly-successful 11-year stint as head baseball coach at Miami Beach High School, to his eight years as associate head coach at UM, to his remarkable 18-year tenure (1984-2001) as LSU's baseball coach.

Bertman, who also served a seven-year term (2001-08) as LSU's athletics director, led the Tigers to five College World Series titles and a sterling 870-330-3 mark (.724) in 18 seasons, giving him the highest all-time winning percentage among SEC coaches. Bertman also had the fourth-highest winning percentage among active NCAA coaches at the time of his retirement. Bertman, Southern California legend Rod Dedeaux and Augie Garrido of Cal State Fullertson and Texas are the only coaches in NCAA history to win five national championships.

In addition to the five national championships (1991, 1993, 1996, 1997, 2000) Bertman's LSU teams claimed seven SEC championships, nine 50-win seasons, 11 CWS berths and six SEC Tournament championships.

Bertman's jersey #15 has been retired by LSU – the first baseball number to receive that designation from the university – and the street in front of the original Alex Box Stadium was re-named Skip Bertman Drive. Bertman was inducted into the American Baseball Coaches Association Hall of Fame in January 2003, the College Baseball Hall of Fame in July 2006 and the LSU Athletic Hall of Fame in September 2011.

As much as LSU's dominance can be attributed to Bertman, the players have also had a huge part in that success. During Bertman's tenure at LSU, more than 100 players were drafted into professional baseball, with 41 Tigers reaching the major leagues. Bertman produced 11 first-team All-America performers, and more importantly, nearly 100 percent of those who played for at least four years in the Tiger program earned their LSU degrees.

Bertman came to LSU after a highly successful eight-year stint at Miami, where he was associate head coach and pitching coach under Hall of Fame coach Ron Fraser. The Bertman-Fraser partnership produced 427 wins and five berths in the CWS, including the Hurricanes' first national championship in 1982. Bertman's recruiting also laid much of the groundwork for Miami's second national championship in 1985, which was Bertman's second year at LSU.

Bertman was also an accomplished international coach, serving as pitching coach on the 1988 United States gold-medal squad, then leading the USA as head coach to the bronze medal at the 1996 Olympic Games in Atlanta.

Bertman has authored two books (Coaching Youth League Baseball and Skip: The Man and the System), produced a motivational video (Motivation and Teamwork: Winning the Big One), and has been a featured speaker and clinician at banquets, civic organizations and youth groups around the country.

Bertman's Era of Excellence as LSU's baseball coach ended in June 2001, but his service to the university continued on a more comprehensive level. On January 19, 2001, the LSU Board of Supervisors paved the way for another Bertman era, as the panel unanimously approved LSU Chancellor Mark Emmert's selection of Bertman to be the school's seventh permanent athletics



Skip Bertman guided the U.S. to the bronze medal at the 1996 Olympics in Atlanta.

director since LSU became a charter member of the Southeastern Conference in 1933. Bertman assumed his duties as athletics director on August 6, 2001.

As athletics director from 2001-08, Bertman supervised a highly successful 20-sport program. With a diverse and talented coaching staff as well as some of the best facilities in the nation, Bertman enhanced LSU's status as one of the elite athletics programs in the country.

In the Hall

Skip Bertman was inducted July 4, 2006 into the College Baseball Hall of Fame in Lubbock, Texas. Bertman was one of 10 members of the Hall's first class.







Skip Bertman served as LSU's director of athletics from 2001-08.



Skip Bertman and his wife, Sandy, acknowledge the Alex Box Stadium crowd after Bertman's final regular-season home game in May 2001.



Skip Bertman was inducted on July 4, 2006 into the College Baseball Hall of Fame in Lubbock, Texas.



Two of the three coaches to win five College World Series titles exchanged greetings during the 1998 CWS: LSU's Skip Bertman and Southern California's Rod Dedeaux.

## LSU Superlatives Under Skip Bertman

Five NCAA College World Series Championships 1991, 1993, 1996, 1997, 2000

**11 CWS Appearances** 1986, 1987, 1989, 1990, 1991, 1993, 1994, 1996, 1997, 1998, 2000

**16 NCAA Tournament Berths** 1985, 1986, 1987, 1989, 1990, 1991, 1992, 1993, 1994, 1995, 1996, 1997, 1998, 1999, 2000, 2001

Seven Southeastern Conference Championships 1986, 1990, 1991, 1992, 1993, 1996, 1997

Six SEC Tournament Titles 1986, 1990, 1992, 1993, 1994, 2000

Nine SEC Western Division Championships 1985, 1992, 1993, 1994, 1996, 1997, 1998, 2000, 2001

Nine 50-Win Seasons 1986, 1989, 1990, 1991, 1992, 1993, 1996, 1997, 2000

## The Skip Bertman Years



Skip Bertman throws out the ceremonial first pitch at the first game in the New Alex Box Stadium on February 20, 2009.


## **Bertman's Big Leaguers**

Skip Bertman coached 41 future Major Leaguers during his LSU tenure, including five MLB All-Stars -- outfielder Albert Belle (Indians, White Sox), pitcher Paul Byrd (Phillies), pitcher Brian Wilson (Giants), outfielder Brad Hawpe (Rockies) and infielder Aaron Hill (Blue Jays). Bertman also coached the No. 1 pick in the 1989 MLB Draft, pitcher Ben McDonald, who was selected by the Orioles.

Nine Bertman-coached LSU players have competed on MLB World Series championship teams -- pitcher Mark Guthrie (Twins), pitcher Eddie Yarnall (Yankees), pitcher Randy Keisler (Yankees), pitcher Russ Springer (Diamondbacks), pitcher Curtis Leskanic (Red Sox), pitcher Brian Wilson (Giants), infielder Mike Fontenot (Giants), pitcher Brian Tallet (Cardinals) and infielder Ryan Theriot (Cardinals, Giants).

## **Bertman Year-by-Year**

SEASON	OVERALL RECORD	SEC RECORD	NATIONAL Finish
1984	32-23	12-12 (3rd, West)	NR
1985	41-18	17-7 (1st, West)	20th
1986	55-14	22-5 (1st)	5th
1987	49-19	12-10 (5th)	4th
1988	39-21	16-11 (5th)	NR
1990	54-19	20-7 (1st)	3rd
1991	55-18	19-7 (1st)	1st
1992	50-16	18-6 (1st)	6th
1993	53-17-1	18-8-1 (1st)	1st
1994	46-20	21-6 (2nd)	7th
1995	47-18	17-12 (5th)	14th
1996	52-15	20-10 (1st)	1st
1997	57-13	22-7 (1st)	1st
1998	48-19	21-9 (2nd)	3rd
1999	41-24-1	18-11-1 (3rd)	14th
2000	52-17	19-10 (2nd)	1st
2001	44-22-1	18-12 (2nd)	9th
TOTALS	870-330-3 (.724)	328-159-2 (.673)	



Skip Bertman celebrates his first national title in 1991 (above) and his fifth national title in 2000 (below).





Skip Bertman stands in front of his display case in the LSU Baseball Hall of Fame.

## LSU Lists of Note



Skip Bertman recorded a .690 (29-13) winning percentage in College World Series games.



Warren Morris' ninth-inning homer lifted LSU to the 1996 CWS title.

## **LSU Appearances in Final National Rankings**

1 max	Hationat	Kanking	,
	COLLEGIATE	BASEBALL	USA
YEAR	BASEBALL	AMERICA	TODAY
1961	22		
1975	19		
1985	24	20	
1986	5	5	
1987	4	4	
1988	NR	NR	
1989	4	7	
1990	4	4	
1991	1	1	
1992	9	6	8
1993	1	1	1
1994	7	10	7
1995	18	15	14
1996	1	1	1
1997	1	1	1
1998	3	4	3
1999	14	16	16
2000	1	1	1
2001	10	9	9
2002	11	11	11
2003	7	5	6
2004	8	7	6
2005	19	18	18
2006	NR	NR	NR
2007	NR	NR	NR
2008	6	6	6
2009	1	1	1
2010	25	NR	25
2011	NR	NR	NR
2012	9	9	11
2013	7	5	6
2014	21	22	16
2015	5	5	5
2016	13	12	12
2017	2	2	2

## **SEC Teams in the College World Series**

TEAM	APP.	WON	LOST	PCT.	1ST	2ND
LSU	18	40	27	.597	6	1
Florida	11	19	22	.463	1	2
Miss. State	9	10	18	.357	0	1
South Carolina	6	23	10	.697	2	2
Georgia	6	10	11	.476	1	1
Alabama	5	11	10	.524	0	2
Ole Miss	5	5	10	.333	0	0
Tennessee	4	8	8	.500	0	1
Arkansas	4	4	8	.333	0	0
Auburn	4	3	8	.273	0	0
Vanderbilt	3	11	6	,647	1	1
Texas A&M	1	0	2	.000	0	0
TOTALS	76	144	143	.502	11	11

*PRIOR TO SEC ME	MBERSHIF	•				
Missouri	6	18	11	.621	1	3
South Carolina	5	9	10	.474	0	2
Arkansas	4	7	8	.467	0	1
Texas A&M	5	2	10	.167	0	0

*Note: Arkansas, South Carolina, Texas A&M and Missouri totals not counted in SEC totals prior to SEC membership.

## **SEC** Teams in the NCAA Tournament

TEAM	APP.	WON	LOST	PCT.
LSU	30	152	61	.714
South Carolina	19	84	39	.683
Texas A&M	5	19	11	.633
Georgia	11	48	30	.615
Florida	33	108	72	.600
Vanderbilt	16	54	36	.600
Tennessee	9	31	21	.596
Alabama	24	70	49	.588
Miss. State	36	101	82	.552
Arkansas	19	47	41	.534
Ole Miss	21	52	46	.531
Auburn	20	44	43	.506
Kentucky	9	18	19	.486
	252	821	547	.600

### South Carolina 48 27 .640 12 Arkansas 21 .543 10 25 Texas A&M .500 28 64 64 .483 Missouri 22 43 46

*Note: Arkansas, South Carolina, Texas A&M and Missouri totals not counted in SEC totals prior to SEC membership

## **College World Series Titles**

Southern California	12	
LSU	6	
Texas	6	
Arizona State	5	
Miami (Fla.)	4	
Cal State Fullerton	4	
Arizona	4	
Minnesota	3	
South Carolina	2	
California	2	
Michigan	2	
Oklahoma	2	
Stanford	2	
Oregon State	2	

## **NCAA Tournament Winning Percentage**

.714 (152-61)
.712 (173-70)
.672 (160-78)
.667 (132-66)
.665 (235-118)
.660 (142-73)
.659 (191-99)



LSU has made 18 CWS appearances since 1986.

## **CWS Winning Percentage (min. 20 games)**

Southern California	74-26	.740	_
Minnesota	17-7	.708	
Missouri	18-11	.621	
Arizona State	61-38	.616	
South Carolina	32-20	.615	
Oregon State	15-10	.600	
Virginia	12-8	.600	
LSU	40-27	.597	
Wichita State	16-11	.593	
Texas	85-59	.590	
Arizona	43-30	.589	
Stanford	40-29	.580	
Miami (Fla.)	48-42	.533	
Cal State Fullerton	34-31	.523	

## **CWS Appearances**

Texas	35	
Miami (Fla.)	25	
Arizona State	22	
Florida State	22	
Southern California	21	
Oklahoma State	20	
LSU	18	
Cal State Fullerton	18	
Arizona	17	
Stanford	16	

## Coaches' CWS Winning Percentage (min. 20 games)

(	
Rod Dedeaux, Southern California	.789 (60–16)
Bobby Winkles, Arizona State	.762 (16-5)
Dick Siebert, Minnesota	.708 (17-7)
Ray Tanner, South Carolina	.697 (23-10)
Skip Bertman, LSU	.690 (29-13)
Jerry Kindall, Arizona	.682 (15-7)
Pat Casey, Oregon State	.652 (15-8)
Augie Garrido, Cal State Fullerton/Texas	.651 (41-22)
Toby Greene, Oklahoma State	.625 (15-9)
Hi Simmons, Missouri	.621 (18-11)
Jim Brock, Arizona State	.600 (36-24)
Brian O'Connor, Virginia	.600 (12-8)
Cliff Gustafson, Texas	.595 (44-30)
Gene Stephenson, Wichita State	.593 (16-11)
Mark Marquess, Stanford	.590 (36-25)
Mike Gillespie, Southern Cal/UC Irvine	.571 (12-9)

## **Coaches' CWS Victories**


Rod Dedeaux, Southern California	60	
Cliff Gustafson, Texas	44	
Augie Garrido, Cal State Fullerton/Texas	41	
Jim Brock, Arizona State	36	
Mark Marquess, Stanford	36	
Skip Bertman, LSU	29	
Ron Fraser, Miami (Fla.)	26	
Ray Tanner, South Carolina	23	
Jim Morris, Miami (Fla.)	22	
Bibb Falk, Texas	20	
Gary Ward, Oklahoma State	19	
Mike Martin, Florida State	19	
Hi Simmons, Missouri	18	

## **Consecutive Regional Appearances**

Miami (Fla.)	44 (1973–2016)
Florida State	40 (1978-2017)
Cal State Fullerton	26 (1992-2017)
Rice	23 (1995-2017)
Clemson	21 (1987-2007)
Oklahoma State	19 (1981-1999)
Texas	18 (1979-1996)
LSU	17 (1989-2005)
Oral Roberts	15 (1998-2012)
Northern Colorado	15 (1952-1966)
South Carolina	15 (2000-2014)

## **NCAA Super Regional Appearances**

Florida State	16
LSU	13
Cal State Fullerton	13
South Carolina	12
Miami (Fla.)	12
Rice	10
Stanford	10
Clemson	9
Texas	9
Florida	9
Arizona State	7
North Carolina	7





### PLAYERS

Dale Adams, C Adrian Antonini, C Tim Bauer, C Harry Berrios, OF Tiger Blackwell, OF Paul Byrd, RHP Matt Chamberlain, RHP Keyaan Cook, INF **Rich Cordani**, OF Luis Garcia, INF Pat Garrity, DH Mike Graham, OF **Rick Greene, RHP** David Herry, RHP Gary Hymel, C Tookie Johnson, 2B Mark LaRosa, LHP Bhrett McCabe, RHP Chris Moock, 3B Gregg Moock, RHP Lyle Mouton, RF Jared Mula, OF Jeff Naguin, RHP Mike Neal, INF Chad Ogea, RHP Ronnie Rantz, LHP Armando Rios, CF Henri Saunders, RHP Andy Sheets, SS Mike Sirotka, LHP Johnny Tellechea, 1B

### COACHES

Skip Bertman - Head Coach Smoke Laval - Asst. Coach Beetle Bailey - Asst. Coach Dan Canevari - Asst. Coach Gregg Patterson - Student Asst. Coach

### MANAGERS

Russ Rome Mike Biandolillo

### TRAINERS

Andy Sonnier Scott Newman



LSU completed a magnificent 1991 season with a 55-18 record as the Tigers captured their first baseball national title and the 19th overall national championship for the school.

Head coach Skip Bertman directed the Tigers to the 1991 NCAA title after having led his team to the College World Series in five of the past six seasons. Bertman was recognized as the National Coach of the Year by Collegiate Baseball magazine shortly after LSU's World Series victory.

The Tigers became the first team since Miami (Fla.) in 1982 to win the national title without a loss in the NCAA Tournament; LSU won eight consecutive games in the tournament, including four in the South Regional and four in the College World Series.


As a team, the Tigers set a College World Series record by averaging 12 runs per game, breaking the previous mark of 11 per contest established by Notre Dame in 1957.

LSU also set a new Series mark with a team fielding percentage of .993. The Tigers committed only one error in 148 chances.


LSU equaled the College World Series mark for most home runs with nine, tying the record set by Arizona State in 1981. Catcher Gary Hymel blasted four homers, rightfielder Lyle Mouton belted three, designated hitter Pat Garrity contributed one and centerfielder Armando Rios launched a two-run shot in the championship game win over Wichita State.

The Tigers outscored their four Series opponents, 48-15, while recording a team batting average of .329, including five doubles, four triples and nine home runs.

Hymel was named the Most Outstanding Player of the Series, as he batted .500 with four homers and 10 RBI. Hymel finished



The June 9, 1991, headline of the Baton Rouge Sunday Advocate heralds LSU's CWS title.



All-American Chad Ogea pitched the Tigers to victory in the CWS final against Wichita State.

2018 BASEBALL OFFICIAL YEARBOOK

the season with a .310 batting average and a school-record 25 home runs to go along with 79 RBI. Hymel, Mouton, pitcher Chad Ogea and first baseman Johnny Tellechea were named to the College World Series All-Tournament team.

Mouton batted .429 in the Series with three homers and 10 RBI; Ogea earned wins over Florida and Wichita State, compiling a 1.74 ERA in 10 1/3 innings; Tellechea hit .438 with two doubles, one RBI and five runs.

LSU culminated its championship year on July 9, 1991, with a trip to the White House. President George Bush recognized the Tigers in a special Rose Garden ceremony which also honored major league legends Joe DiMaggio and Ted Williams. LSU became only the third collegiate baseball team to receive an invitation to the White House. (Right) Pitcher Paul Byrd holds the championship trophy during the celebration at Alex Box Stadium.

(Below) President George Bush saluted the Tigers in a Rose Garden ceremony which also honored baseball legends Joe DiMaggio and Ted Williams. The Tigers gave the President an LSU jersey embroidered with the No. 2, Bush's jersey number as a college baseball player at Yale.



## **1991 COLLEGE WORLD SERIES FACTS**

### CWS RECORDS SET BY LSU

### Team Series

Most Runs Per Game - 12 (48 runs in four games) Highest Slugging Percentage - .603 (88 total bases/146 at-bats) Highest Fielding Percentage - .993 (one error in 148 chances) **Team Single Game** 

Most Players Used (Both Teams) - 38, LSU vs. Florida (June 5) Team Championship Game

Most Hit Batsmen - 3, LSU vs. Wichita State (June 8) Championship Game Attendance

16,612 - LSU vs. Wichita State (June 8) Individual Series

Highest Slugging Percentage - 1.357 (19 total bases/14 at-bats), Gary Hymel

### **CWS RECORDS TIED BY LSU**

### **Team Series**

Most Home Runs - 9 (four games)

Team Championship Game

Most Sacrifice Flies - 1, LSU vs. Wichita State (June 8) Most Sacrifice Flies (Both Teams) - 2, LSU (1) vs. Wichita St. (1) Most Hit Batters (Both Teams) - 3, LSU (0) vs. Wichita State (3) Individual Series

Most Home Runs - 4, Gary Hymel (four games) Most Hit by Pitch - 3, Gary Hymel (four games) Individual Championship Game Most Sacrifice Flies - 1, Rich Cordani, LSU vs. Wichita State

Individual Career

Most Home Runs - 4, Gary Hymel (1990-91) 4, Lyle Mouton (1990-91)

### **1991 COLLEGE WORLD SERIES ALL-TOURNAMENT TEAM**

Catcher	. Gary Hymel, LSU
First Base	. Johnny Tellechea, LSU
Second Base	Mike McCafferty, Creighton
Third Base	Jason Giambi, Long Beach State
Shortstop	. Kevin Polcovich, Florida
Outfield	. Lyle Mouton, LSU
Outfield	. Jim Audley, Wichita State
Outfield	Steve Hinton, Creighton
Designated Hitter	. Mario Linares, Florida
Pitcher	Kennie Steenstra, Wichita State
Pitcher	. Chad Ogea, LSU

MOST OUTSTANDING PLAYER Gary Hymel, LSU





Assistant Coach Smoke Laval meets with President Bush.



LSU outscored its four CWS opponents, 48-15.

## LSU 8, Florida 1 - May 31, 1991

ROSENBLATT ST	ADIUM	- 01	1AHA	, NEB.						
FLORIDA	AB	R	H	RBI	LSU	AB	R	H	RB	1
Majeski, lf	5	0	2	0	Johnson, 2b	3	2	1	0	
Polcovich, ss	2	0	1	0	Rios, cf	5	1	1	0	
Killen, 1b	4	0	0	0	Mouton, rf	4	3	3	5	
Perry, 3b	4	1	0	0	Cordani, lf	4	0	1	1	
Purvis, rf	4	0	1	0	Hymel, c	2	0	1	1	
Linares, c	3	0	0	0	Garrity, dh	3	1	1	1	
Duva, cf	3	0	0	0	Tellechea, 1b	3	0	2	0	
Bell, ph	1	0	1	0	C. Moock, 3b	4	0	1	0	
Camposano, dh	4	0	0	0	Sheets, ss	3	1	0	0	
Rich, 2b	4	0	1	0	Johnson, 2b	2	0	1	0	
TOTALS	34	1	8	0	TOTALS	31	8	11	8	
Florida	0	0	0	1	0 0 0	0 0	-	1	8	1
LSU	1	0	0	2	1 0 4	0 x	-	8	11	0

E-Rich. DP-Florida 4, LSU 1. LOB-Florida 9, LSU 6. 2B-Perry (2) 17. 3B-Majeski (3). HR-Mouton 2 (12), Garrity (2). SB-Majeski (24). SF-Hymel.

FLORIDA	IP	н	R	ER	BB	SO	
Burke (L, 8-5)	4.0	6	3	3	1	3	
Scott	2.0*	3	4	4	2	1	
Pricher	1.0	2	1	1	1	0	
Bonnano	1.0	0	0	0	0	0	
LSU	IP	н	R	ER	BB	SO	
<b>LSU</b> Byrd	<b>IP</b> 4.2	H 4	<b>R</b> 1	<b>ER</b> 1	<b>BB</b> 3	<b>SO</b> 2	
			<b>R</b> 1	ER 1 0			
Byrd	4.2		1	1	3	2	

* Scott faced three batters in seventh.

HBP-Johnson by Scott, Hymel by Pricher. WP-Burke. PB-Linares. U-Yeast, Patch, Lopina, Hagler. T-2:59. A-12,403.

### LSU 15, Fresno State 3 - June 2, 1991 **ROSENBLATT STADIUM - OMAHA, NEB.**

NUSERDEATT ST				, нер.						
LSU	AB	R	н	RBI	FRESNO STATE	AB	R	Н	RE	31
Johnson, 2b	3	0	0	1	Noel, cf	5	0	1	0	
Neal, 2b	1	0	0	1	Romero, 2b	4	0	0	0	
Rios, cf	5	0	0	0	Wood, ss	4	0	3	0	
Mula, ph-cf	0	0	0	0	Td Johnson, c	4	0	1	0	
Mouton, rf	3	1	1	1	Togher, 1b	4	0	0	0	
Berrios, ph-rf	2	0	0	0	Judice, rf	2	1	0	0	
Cordani, lf	5	1	2	0	Champlin, dh	2	0	0	0	
Hymel, c	4	2	2	3	Bonifazio, ph	1	0	0	0	
Antonini, ph-c	2	0	0	0	E. Greene, ph	0	1	0	0	
Garrity, dh	3	3	1	0	Falco, 3b	4	1	2	2	
Cook, ph	1	1	1	0	Spearman, lf	3	0	0	0	
Tellechea, 1b	5	3	3	1	Brown, ph	1	0	0	1	
C. Moock, 3b	3	1	3	3						
Garcia, 3b	0	1	0	0						
Sheets, ss	4	2	2	4						
TOTALS	41	15	15	14	TOTALS	34	3	7	3	
LSU	0	3	0	4	1 3 0	0 4	- 15	i	15	1
Fresno State	0	2	0	0	0 0 0	0 1	- 3		7	5

E-Tk Johnson, Spearman, Td Johnson, Judice, Togher, Patterson. DP-LSU 1, FSU 1. LOB-LSU 8, FSU 7. 2B-Tellechea 2 (23), C. Moock (7), Wood (17). 3B-C. Moock (3), Cook (1), Sheets (4). HR-Hymel 2 (23), Falco (11). CS-Mouton. SH-Sheets. SF-Tk Johnson.

LSU	IP	H	R	ER	BB	S0	
Sirotka (W, 11-0)	6.0	5	2	2	2	2	
LaRosa	2.0	1	0	0	0	0	
R. Greene	1.0	1	1	1	1	1	
FRESNO STATE	IP	H	R	ER	BB	S0	
Saitz (L, 8-6)	3.1	6	7	5	2	2	
Salazar	2.1	5	4	4	2	1	
Greenlee	0.1*	1	0	0	1	0	
Minor	2.0*	3	4	3	1	0	
Patterson	1.0	0	0	0	1	2	

* Greenlee pitcher to two batters in seventh.

. Minor pitched to four batters in ninth. WP-Saitz, R. Greene. U-Rosenberry, Yeast, Pedersen, Lopina. T-2:55. A-16.329.

### LSU 19, Florida 8 - June 5, 1991 ROSENBLATT STADIIIM - OMAHA, NER

KUSENBLAII S	IADIUM	- UP	апа	, NED.								
LSU	AB	R	н	RBI	FLORIDA		AB	H	R	R	BI	
Johnson, 2b	5	4	3	2	Majeski	i, lf	5	0	1	0		
Rios, cf	3	3	0	1	Polcovi	ch, ss	4	2	3	0		
Mula, ph-cf	1	0	0	0	MacDor	nald, ss	0	0	0	0		
Mouton, rf	3	2	2	4	Killen,	1b	4	2	2	1		
Berrios, ph-rf	1	1	0	0	Knight,	1b	0	0	0	0		
Cordani, lf	3	1	0	1	Perry, 3	3b	4	1	3	1		
Hymel, c	5	3	3	6	Russo,	3b	1	0	0	0		
Garrity, dh	4	1	0	0	Purvis,	rf	5	1	1	0		
Cook, ph	1	0	0	0	Linares	, C	4	2	3	6		
Tellechea, 1b	5	2	2	0	Valdes,	2b	1	0	0	0		
C. Moock, 3b	5	2	2	2	Duva, c	f	4	0	0	0		
Garcia, ph-3b	1	0	1	0	Campos	sano, dh	4	0	0	0		
Sheets, ss	5	0	0	0	Rich, 2l	נ	3	0	0	0		
Neal, ph-ss	1	0	1	0	Bell, c		1	0	0	0		
TOTALS	43	19	14	16	TOTAL	S	40	8	1	38		
LSU	3	0	0	5	53	0	0	3 -	19	14	0	
Florida	2	0	0	0	20	3	1	0 -	8	13	3	

E-Polcovich, Purvis, Valdes. LOB-LSU 10, Florida 8. 2B-C. Moock (8), Killen (15). HR-Hymel 2 (25), Linares 2 (14), Mouton (13). SB-Rios (4), Polcovich (20), Perry (9). SF-Cordani.

LSU	IP	н	R	ER	BB	SO
Byrd (W, 8-3)	5.0	9	4	4	2	5
Ogea	1.0	0	0	0	0	0
LaRosa	1.0	3	3	3	0	1
Herry	1.0	1	1	1	1	2
Greene	1.0	0	0	0	0	2
FLORIDA	IP	н	R	ER	BB	SO
Corbitt (L, 2-1)	3.1	6	8	8	4	1
-						
Bonanno	0.2*	1	2	2	1	0
Bonanno Pricher	0.2* 4.0	1 4	2	2 3	1 3	0 3
	-	1 4 1			1 3 1	
Pricher	4.0	1 4 1 2	6	3	1 3 1 1	3

* Bonanno pitched to two batters in fifth. Brennan pitched to three batters in ninth. HBP-Mouton and Hymel by Bonnano. WP-Herry, McClellan. PB-Hymel. U-Patch, Lopina, Rosenberry, Yeast. T-3:35. A-13,613.

### LSU 6, Wichita State 3 - June 8, 1991 ROSENBLATT STADIUM - OMAHA, NEB

LSU	AB	R	н	RBI	WI	HITA	STATE		AB	R	Н		RB	1	
Johnson, 2b	4	1	1	0	Ha	l, 2b			3	1	2		0		
Rios, cf	3	3	2	2	Wi	nmer,	SS		4	0	1		0		
Mouton, rf	4	2	0	0	Au	dley, d	:f		3	1	0		1		
Cordani, lf	4	0	1	3	Mir	abelli	, C		3	0	0		0		
Hymel, c	3	0	1	0	T. I	Dreifo	rt, rf		3	0	1		1		
Garrity, dh	4	0	2	1	Joi	nes, 31	נ		3	0	0		0		
Tellechea, 1b	3	0	0	0	Mc	Clghn	dh		1	0	0		0		
C. Moock, 3b	3	0	0	0	D.	Dreifo	rt, dh		3	0	0		0		
Sheets, ss	3	0	1	0	Wh	ite, 11	)		4	0	0		0		
					Til	na, lf			3	1	1		1		
TOTALS	31	6	8	6	TO	TALS			30	3	5		3		
LSU	2	2	0	2	0	0	0	0	0	- 6		8		0	
Wichita State	1	0	0	1	0	0	0	1	0	- 3		5		1	

LSU	IP	н	R	ER	BB	S0	
Ogea (W, 14-5)	7.0*	4	3	2	4	3	
Greene (S, 14)	2.0	1	0	0	0	2	
WICHITA STATE	IP	н	R	ER	BB	SO	
Green (L, 11-2)	3.0*	5	4	4	3	3	
D. Dreifort	4.1	3	2	2	2	1	

* Ogea pitched to two batters in eighth. Green pitched to one batter in fourth. HBP-Hymel by Green. Rios and C. Moock by D. Dreifort. PB-Hymel. U-Hagler, Patch, Rosenberry, Pedersen, Lopina, Yeast. T-2:54. A-16,612.

# 1993

FINAL RECORD: 53-17-1

### PLAYERS

Kevin Ainsworth, OF Adrian Antonini. C Wade Bagley, C Scott Berardi, C Harry Berrios, OF **Dustin Brandon, INF** Matt Chamberlain, RHP Chad Coolev. OF Brian Daugherty, INF Jim Greely, OF Ryan Huffman, OF Will Hunt, LHP Kenny Jackson, 1B Russ Johnson, SS Tim Lanier, C Brett Laxton, RHP Antonio Leonardi-Cattolica, RHP Matt Malejko, RHP Bhrett McCabe, RHP Gregg Moock, RHP Warren Morris, INF Jeff Naguin, RHP Mike Neal. OF Ronnie Rantz, LHP Armando Rios, OF Trev Rutledge, RHP Henri Saunders, RHP Scott Schultz, RHP Tom Schwier, INF Mike Sirotka, LHP Mark Stocco, OF Sean Teague, RHP Todd Walker, 2B Kevin Ward, C Jason Williams, 3B Brad Wilson, INF Brian Winders, RHP


### COACHES

Skip Bertman - Head Coach Smoke Laval - Asst. Coach Mike Bianco - Asst. Coach Beetle Bailey - Admin. Assistant Rick Smith - Volunteer Asst. Coach

> MANAGERS Dirck Decoteau Jason Decoteau

### TRAINERS

Jim Mensch Stacy LeCompte



A century of baseball excellence was culminated in June, 1993, as LSU captured its second NCAA title in three years with an 8-0 victory over Wichita State in the College World Series final. In the 100th anniversary season of the Fighting Tiger program, head coach Skip Bertman and his players reinforced LSU's status as the nation's premier baseball power.

The Tigers began the 1993 campaign as the nation's No. 1 team in all three of the college baseball polls. The Tigers' pre-conference scheduled featured a 12-game winning streak which extended through the month of March as LSU prepared to defend its SEC title. The Tigers' drive to win their fourth straight league crown was spearheaded by Todd Walker, who established an SEC single-season record with a 33-game hitting streak. The regular-season also featured a "Turn Back the Clock" game against Tulane in Alex Box Stadium, as players from both teams wore old-fashioned uniforms and used wooden bats. The Tigers defeated the Green Wave 6-3 in a game which commemorated LSU's 100year baseball history.

LSU went on to become the first team in league annals to win four straight SEC championships

and, after a 9-4 win over South Alabama in the NCAA South Regional final at Alex Box Stadium, the Tigers advanced to the College World Series for the sixth time in eight seasons.

The Tigers returned to Omaha's Rosenblatt Stadium for another National Championship crusade. The fifth-seeded Tigers disposed of fourth-seeded Long Beach State to open the Series as left fielder Jim Greely launched two home runs and collected a personal-best five RBI. Left-hander Mike Sirotka handcuffed the 49ers with a three-hit, nine strikeout performance.

LSU posted a furious rally against top-seeded Texas A&M in the next round, overcoming a 7-2 deficit and grabbing a 9-8 lead on an eighth inning single by Armando Rios. Then, with the bases loaded, Todd Walker provided one of the series' most scintillating moments, unloading his third grand slam of the season to cap the 13-8 triumph.

The momentum generated by the win over the Aggies was vanquished three days later as Long Beach State rallied for an improbable 10-8 victory, striking for four runs in their final at-bat.

Now LSU faced a third meeting with Long Beach, with the winner advancing to the World Series championship game. The Tigers, on the



2018 😽 BASEBALL OFFICIAL YEARBOOK

The June 13, 1993, headline of the Baton Rouge Advocate heralds LSU's second CWS title.



Team captain Mike Neal proclaims LSU No. 1 after the Tigers' 8-0 victory over Wichita St.



(Left) The 1993 National Champions were honored with a celebration in Tiger Stadium the morning after the CWS triumph.

(Below) Todd Walker (left), Brett Laxton (center) and Skip Bertman met with CBS reporter Lesley Visser after the CWS title game.





Mike Sirotka recorded two complete-game victories in the 1993 CWS.

strength of a two-run double by Rios, tied the game 5-5 in the bottom of the ninth before Walker delivered the game-winning single for a thrilling 6-5 victory. LSU was one victory away from fulfilling a season-long dream.

LSU faced Wichita State in the national championship game for the second time in three years, and unlike the first meeting in 1991, this game offered little suspense. Todd Walker's tworun homer in the first inning began LSU's surge to another World Series title. LSU added three runs in the second inning as Armando Rios sandwiched a sacrifice fly between RBI singles by Walker and by Jason Williams.

While the Tigers bolted to the big lead, freshman right-hander Brett Laxton was in the process of making College World Series history. Relying primarily on an exploding fastball with an occasional paralyzing slider, Laxton set a CWS championship game record with 16 staggering strikeouts. Laxton limited Wichita State to a mere three hits while retiring 16 of the final 20 Shocker batters, including Wichita State's last hope, outfielder Carl Hall, who flied weakly to Harry



The Tigers won their second NCAA title in the 100th anniversary season of LSU Baseball.



Berrios in right field to conclude the Tigers' 8-0 triumph. For the second time in three years, an unquenchable desire for victory was LSU's most prominent characteristic as it catapulted the Tigers to college baseball's summit.

Todd Walker was named the Most Outstanding Player of the Series and was joined on the All-Tournament team by Mike Sirotka, Brett Laxton, Adrian Antonini, Jim Greely and Armando Rios. Walker, the 1993 SEC Player of the Year, recorded a conference-record 102 RBI on the season and surpassed Albert Belle as LSU's all-time RBI leader with 175.

Mike Sirotka ended a fantastic four-year career as LSU's career leader in innings pitched with 372. He tied Ben McDonald's school record with 10 complete games, including eight in his final nine starts. Laxton's dazzling performance in the national title game capped a phenomenal season as the National Freshman of the Year was 12-1 with an SEC-best 1.98 ERA.

The 1993 team was expertly guided by Skip Bertman, who for the third time in his 10-year career was named National Coach of the Year. The Tigers completed the year with a 53-17-1 record, marking LSU's fifth-straight 50-win season, a feat unmatched by any other school.

## **1993 COLLEGE WORLD SERIES FACTS**

### CWS RECORDS SET BY LSU

### Individual Championship Game

Most Strikeouts - 16, Brett Laxton, LSU vs. Wichita State Most Sacrifice Flies - 2, Armando Rios, LSU vs. Wichita State

### **CWS RECORDS TIED BY LSU**

**Team Championship Game** 

Most Sacrifice Flies - 2, LSU vs. Wichita State Most Strikeouts (Both Teams) - 22, LSU vs. Wichita State

### INDIVIDUAL CHAMPIONSHIP GAME

Fewest Hits Allowed- 3, Brett Laxton, LSU vs. Wichita State

Most Putouts - 16, Adrian Antonini, LSU vs. Wichita State

### **1993 COLLEGE WORLD SERIES ALL-TOURNAMENT TEAM**

Catcher	Adrian Antonini, LSU
First Base	Hunter Triplett, Oklahoma State
Second Base	Todd Walker, LSU
Third Base	Casey Blake, Wichita State
Shortstop	Jason Adams, Wichita State
Outfield	Jim Greely, LSU
Outfield	Jason Heath, Oklahoma State
Outfield	Armando Rios, LSU
Designated Hitter	Jeff Liefer, Long Beach State
Pitcher	Brett Laxton, LSU
Pitcher	Mike Sirotka, LSU

MOST OUTSTANDING PLAYER Todd Walker, LSU

### LSU 7, Long Beach State 1 - June 4, 1993 ROSENBLATT STADIUM - OMAHA, NEB.

LSU	AB	R	н	RBI	LONG BEACH ST.	AB	R	H	R	BI
Williams, 3b	3	0	1	0	Cradle, cf	4	0	1	0	
Rios, cf	4	1	0	0	Martins, 2b	3	0	1	0	
Johnson, ss	5	1	3	2	Swanson, 1b	3	0	0	0	
Walker, 2b	4	0	0	0	Davis, ph	1	0	0	0	
Berrios, rf	4	0	1	0	Curtis, rf	3	0	0	0	
Neal, dh	4	1	1	0	Smith, dh	3	0	0	0	
Antonini, c	2	1	0	0	Rodriguez, ss	3	0	0	0	
Huffman, pr	0	1	0	0	Davisson, lf	3	0	0	0	
Berardi, c	0	0	0	0	Whatley, c	3	1	1	0	
Greely, lf	4	2	2	5	Falsken, 3b	3	0	0	0	
Jackson, 1b	4	0	0	0						
TOTALS	34	7	8	7	TOTALS	29	1	3	0	
LSU	0	0	0	0	0 0 3	2 2	-	7	8	1
Long Beach St.	0	0	0	0	0 1 0	0 0	-	1	3	1

E-Falsken, Sirotka. DP-LSU 1, LBS 2. LOB-LSU 6, LBS 2. 2B-Cradle (13), Whatley (8), Neal (19). HR-Greely 2 (5), Johnson (8). SB-Williams (12). CS-Martins.

<b>LSU</b> Sirotka (W, 11-5)	<b>IP</b> 9.0	H 3	<b>R</b> 1	<b>ER</b> O	<b>BB</b> 0	<b>SO</b> 9
LONG BEACH STATE Choi (L, 16-2)	<b>IP</b> 7.1	<b>H</b> 5	<b>R</b> 5	<b>ER</b> 5	<b>BB</b> 4	<b>SO</b> 3
Gonzalez	0.2	1	0	0	0	0
Goldstein	0.1	1	2	2	2	1
Wise	0.2	1	0	0	0	0

WP-Choi, Gonzalez. U-Jenkins, Thompson, Garman, L'Heureux. T-2:40. A-16,963.

### LSU 13, Texas A&M 8 - June 6, 1993 ROSENBLATT STADIUM - OMAHA, NEB.

TEXAS A&M	AB	R	H	RBI	LSU	AB	R F	I RBI
Harlan, lf	4	2	2	1	Williams, 3b	5	2 (	) ()
Harris, ss	5	1	1	1	Rios, cf	4	3 2	2 2
Thomas, cf	5	1	2	1	Johnson, ss	3	2 1	0
Curl, 1b	5	2	1	0	Walker, 2b	4	3 1	6
Lewis, c	5	1	1	1	Berrios, rf	5	0 1	2
Trimble, dh	1	1	1	0	Neal, dh	3	1 1	1
Minor, ph-dh	3	1	1	1	Greely, lf	3	0 2	2 0
Gonzalez, 2b	4	0	1	0	Cooley, pr-lf	0	0 (	) ()
Fedora, 3b	3	1	3	3	Antonini, c	3	1 1	0
Claybrook, rf	2	0	0	0	Jackson, 1b	4	1 1	1
Smith, ph-rf	2	0	0	0				
TOTALS	39	8	13	8	TOTALS	34	13 1	0 12
Texas A&M	0	0	0	2	5 1 0	0 0	- 8	13 5
LSU	0	0	0	2	4 0 1	6 x	- 13	10 2

E-Harris 2, Curl, Lewis, Greely, Moore, Walker. DP-A&M 2. LOB-A&M 14, LSU 4. 2B-Trimble (10), Harris (9), Jackson (17). HR-Walker (20). SB-Thomas (21). SF-Neal, Fedora.

TEXAS A&M	IP	H	R	ER	BB	SO
Moore	6.2	5	7	3	5	6
Clemons (L, 6-2)	1.1	5	6	6	1	0
LSU	IP	H	R	ER	BB	SO
Laxton	4 +	7	4	4	3	4
Hunt	1.0	2	3	3	3	0
Malejko	1+	2	1	0	0	1
Schultz (W, 7–3)	2 +	2	0	0	1	4
Rutledge	1.0	0	0	0	0	0

Laxton pitched to two batters in fifth. Malejko pitched to one batter in seventh. Schultz pitched to one batter in ninth.

HBP-Curl by Hunt, Harlan by Malejko. WP-Moore 2, Laxton, Schultz. U-Graham, Jenkins, January, Garman. T-3:43. A-18,316.

### Long Beach State 10, LSU 8 - June 9, 1993 ROSENBLATT STADIUM - OMAHA, NEB.

LSU	AB	R	H	RBI	LONG BEACH ST.	AB	R	H	RBI
Williams, 3b	4	0	0	0	Cradle, cf	5	0	1	0
Rios, cf	4	1	2	1	Martins, 2b	3	2	0	0
Johnson, ss	4	1	1	0	Swanson, lf	3	2	2	1
Walker, 2b	3	1	0	0	Davis, ph-lf	1	1	1	2
Berrios, rf	5	1	1	0	Curtis, rf	4	2	2	2
Neal, dh	4	2	1	0	Liefer, dh	4	2	3	3
Greely, lf	4	1	3	2	Rodriguez, ss	5	0	1	1
Antonini, c	3	0	1	1	Smith, 1b	3	1	2	1
Jackson, 1b	4	1	1	0	Whatley, c	3	0	1	0
					Falsken, 3b	2	0	1	1
TOTALS	35	8	10	4	TOTALS	33	10	14	10

LSU	0	2	0	0	0	6	0	0	0 -	8	10	1	
Long Beach St.	1	1	0	0	3	0	1	4	х -	10	14	2	
E-Johnson, Martins (1). HR-Liefer (12), SF-Smith.													

LSU	IP	н	R	ER	BB	SO	
Chamberlain	4.1	6	5	4	4	2	
Hunt	2.2+	4	2	2	2	1	
Sirotka (L, 11-6)	1.0	4	3	3	0	0	
LONG BEACH STATE	IP	H	R	ER	BB	<b>SO</b>	
Fontes	2.0	2	2	2	2	1	
Goldstein	3.2	7	5	3	4	5	
Gonzalez (W, 4-2)	3.1	1	1	0	2	4	

### Hunt pitched to one batter in eighth.

HBP-Falsken by Chamberlain, Liefer by Hunt. WP-Goldstein. U-Graham, January, Jenkins, Garman. T-3:28. A-13,727.

### LSU 6, Long Beach State 5 - June 11, 1993 ROSENBLATT STADIUM - OMAHA, NEB.

LONG BEACH ST.	AB	R	Н	RBI	LSU	AB	R	н	RBI	
Cradle, cf	2	1	0	0	Williams, 3b	4	2	2	0	
Martins, 2b	4	1	1	0	Rios, cf	5	2	3	3	
Davis, lf	5	1	1	2	Johnson, ss	3	0	1	0	
Curtis, rf	4	0	1	0	Walker, 2b	5	1	4	3	
Smith, 1b	4	0	2	0	Berrios, rf	4	0	1	0	
Richardson, ph	1	1	0	0	Neal, dh	4	0	2	0	
Swanson, 1b	0	0	0	0	Greely, lf	4	0	0	0	
Liefer, dh	4	1	2	0	Antonini, c	4	0	1	0	
Whatley, c	3	0	1	0	Huffman, pr	0	1	0	0	
Rodriguez, ss	3	0	0	0	Jackson, 1b	3	0	0	0	
Falsken, 3b	5	0	1	1	Stocco, ph	1	0	0	0	
TOTALS	35	5	9	3	TOTALS	37	6	14	6	
Long Beach St.	2	0	1	0	0 0 0	0 2	-	5	9	1
LSU	0	1	0	0	0 1 1	0 3	-	6	14	5

One out when winning run scored.

E-Rios, Johnson, Sirotka, Whatley, Williams 2. DP-LBS 2. LOB-LBS 13, LSU 9. 2B-Smith 2 (10), Rios 2 (13). HR-Davis (6), Walker (21). SB-Curtis (5). CS-Cradle. SH-Whatley 2, Rodriguez 2.

LONG BEACH STATE Fontana	<b>IP</b> 6.2	<b>H</b> 10	<b>R</b> 3	<b>ER</b> 3	<b>BB</b> 1	<b>SO</b> 3	
Gonzalez (L, 4-3)	1.2	4	3	3	2	1	
LSU	IP	H	R	ER	BB	SO	
Sirotka (W, 12-6)	9.0	9	5	2	6	8	

WP-Gonzalez. U-January, L'Heureux, Graham, Thompson. T-3:12. A-12,388.

### LSU 8, Wichita State 0 - June 12, 1993 ROSENBLATT STADIUM - OMAHA, NEB.

WICHITA STATE	AB	R	H	RBI	LSU	AB	R	н	RBI
Hall, rf	5	0	0	0	Williams, 3b	3	1	1	1
Adams, ss	4	0	1	0	Rios, cf	3	0	1	4
Taylor, cf	2	0	0	0	Johnson, ss	3	1	1	0
Smith, 1b	4	0	0	0	Walker, 2b	4	1	2	3
Dreifort, dh-p	3	0	1	0	Berrios, rf	4	0	2	0
J. Jackson, 2b	4	0	0	0	Neal, dh	4	1	1	0
Blake, 3b	3	0	0	0	Greely, lf	2	2	1	0
Tilma, lf	3	0	1	0	Huffman, lf	0	0	0	0
McCollough, c	2	0	0	0	Antonini, c	2	1	0	0
Lewallen, ph	1	0	0	0	K. Jackson, 1b	3	1	1	0
Wheeler, c	0	0	0	0					
Mills, ph	1	0	0	0					
TOTALS	32	0	3	0	TOTALS	28	8	10	8
Wichita St.	0	0	0	0	0 0 0	0 0	-	0 3	3 0
LSU	2	3	2	0	0 0 0	1 x	-	8 1	10 2

E-Greely, K. Jackson. DP-WSU 2. LOB-WSU 10, LSU 7. 2B-K. Jackson (18). HR-Walker (22). SB-Greely (3), Johnson (19). SH-K. Jackson, Williams. SF-Rios 2.

WICHITA STATE	IP	H	R	ER	BB	SO
Wyckoff (L, 5-3)	1.1	3	5	5	3	0
Dreifort	1.2	4	2	2	2	2
Baird	5.0	3	1	1	1	4
LSU	IP	H	R	ER	BB	SO
Laxton (W, 12-1)	9.0	3	0	0	5	16

HBP-Antonini by Dreifort. U-Garman, January, Graham, Jenkins, Thompson, L'Heureux. T-2:52. A-20,268.

# 1996

FINAL RECORD: 52-15

### **PLAYERS**

Jason Albritton, RHP T.J. Arnett. RHP Tom Bernhardt, OF Eric Berthelot, LHP John Blancher, INF Justin Bowles, RF Matt Colvin, LHP Patrick Coogan, RHP Chad Cooley, LF **Casey Cuntz, INF** Brian Daugherty, RHP Chris Demouy, LHP Nathan Dunn, 3B Jake Esteves, RHP Eddy Furniss, 1B Dan Guillory, RHP Jeff Harris, RHP James Hemphill, OF Conan Horton, C Sonny Knoll, RHP Mike Koerner, CF Tim Lanier, C Brett Laxton, RHP Antonio Leonardi-Cattolica, RHP Trey McClure, INF Jeramie Moore, 1B Warren Morris, 2B Joey Painich, RHP Keith Polozola. INF Kevin Shipp, RHP Jeremy Tyson, RHP Kevin Ward, C Jason Williams, SS Brad Wilson, DH Jeremy Witten, OF Eddie Yarnall, LHP

### **COACHES**

Skip Bertman - Head Coach Jim Schwanke - Assistant Coach Mike Bianco - Assistant Coach Dan Canevari - Admin. Assistant Daniel Tomlin - Volunteer Assistant Coach

### MANAGERS

Mike Boniol Jimmy Goins Wes Penn

### TRAINERS

Jim Mensch Lara McNeely



Second baseman Warren Morris launched a two-out, two-run homer in the bottom of the ninth inning to lift LSU to a pulsating 9-8 victory over Miami (Fla.) in the 1996 College World Series final. The blast marked the first time in the 50-year history of the CWS that a team had won the national championship with a homer in the bottom of the ninth.

As the ball cleared the right-field fence and landed in the third row of the bleachers, Morris raised his arms into the air triumphantly as he rounded first base. Upon reaching home plate, he was mobbed by his jubilant teammates and cheered by 23,905 fans who had just witnessed the greatest finish in CWS annals.

The LSU Tigers, for the third time in six seasons, were the champions of collegiate baseball.

Fittingly, it was the only home run of the season for Morris, as the Alexandria, La., native had missed 39 games due to a broken hamate bone in his right hand. He returned to the LSU lineup for the NCAA South II Regional, and he led the Tigers to eight straight victories, with the final win giving his team the national title.

LSU became just the seventh school to win three or more CWS titles in the 50-year history




The June 9, 1996, headline of the Baton Rouge Sunday Advocate heralds LSU's CWS title.

of the event, and Skip Bertman became only the sixth coach to win three or more baseball national championships. LSU also became only the third school to win three national titles in one decade (1991, 1993, 1996).

The CWS championship capped a long list of achievements for the 1996 Tigers, including establishing an SEC record with 131 home runs on the season. The Tigers posted a 52-15 record, marking LSU's sixth 50-win season in eight years and the seventh in school history. LSU recorded a 20-10 SEC mark, sharing the conference title with Florida and Alabama.

Shortstop Jason Williams became the SEC career leader in runs scored (270), and he became LSU's all-time hits leader with 327. First baseman Eddy Furniss, a first-team all-America selection, set the SEC single-season mark for RBI (103) and the LSU single-season home run record (26). Pitcher Eddie Yarnall was also a first-team all-America choice, as he posted an 11-1 record, including two victories in the College World Series.

Furniss and pitcher Chris Demouy were named Academic all-Americans; Furniss had a 3.7 gpa in pre-medicine and Demouy a 3.8 gpa in management. Seven Tigers earned Academic



All-American Eddie Yarnall earned CWS victories over Wichita State and Florida.

HISTORY





Warren Morris presents his CWS home run bat to LSU athletic director Joe Dean as head coach Skip Bertman looks on. The presentation was made in Alex Box Stadium prior to Team USA's summer tour game versus Australia on June 20, 1996.



Justin Bowles was named to the CWS All-Tournament team.

(Left) Seniors Chad Cooley (left) and Tim Lanier display the gold jersey LSU wore during its national title drive. The jerseys were later auctioned by the Tiger Athletic Foundation, raising \$38,000 for LSU Baseball.

all-SEC recognition, including Furniss, Demouy, Morris (3.5 gpa in zoology), catcher Tim Lanier (3.6 in kinesiology), designated hitter Brad Wilson (3.0 in general studies), catcher Kevin Ward (3.6 in electrical engineering) and pitcher Brian Daugherty (3.1 in kinesiology).

For the third time in six seasons, Bertman was named National Coach of the Year, an honor he received from Collegiate Baseball, Baseball America and the American Baseball Coaches Association.

LSU was No. 1 in the grandstand as well, as the Tigers led the nation in attendance by drawing a school-record 226,805 fans to Alex Box Stadium.

It was a remarkable season, culminated by arguably the greatest moment in LSU athletic history, a decisive swing of the bat by Warren Morris, who magnificently added his name to the list of Tiger legends.

## **1996 COLLEGE WORLD SERIES FACTS**

CWS RECORDS SET BY LSU Attendance Session -- 23,905, LSU vs. Miami (Fla.) Hits Both Teams, Championship Game -- 29, LSU vs. Miami (Fla.) Sacrifice Flies Both Teams, Championship Game -- 5, LSU vs. Miami (Fla.) Game Time Championship Game (9-inning game) -- 3:19, LSU vs. Miami (Fla.)

### **CWS RECORDS TIED BY LSU**

**Saves** Series -- 3, LSU **Doubles** Both Teams, Championship Game -- 6, LSU vs. Miami (Fla.)

### 1996 COLLEGE WORLD SERIES ALL-TOURNAMENT TEAM

Catcher	. Tim Lanier, LSU
First Base	. Chris Moller, Alabama
Second Base	. Rudy Gomez, Miami (Fla.)
Third Base	. Pat Burrell, Miami (Fla.)
Shortstop	. Alex Cora, Miami (Fla.)
Outfield	. Justin Bowles, LSU
Outfield	. Michael DeCelle, Miami (Fla.)
Outfield	. Brad Wilkerson, Florida
Designated Hitter	. Chuck Hazzard, Florida
Pitcher	. J.D. Arteaga, Miami (Fla.)
Pitcher	. Eddie Yarnall, LSU

MOST OUTSTANDING PLAYER Pat Burrell, Miami (Fla.)

122

HISTORY

### LSU 9, Wichita State 8 - June 1, 1996 ROSENBLATT STADIUM - OMAHA, NEB.

LSU	AB	R	H	RBI	W	CHITA	STATE		AB	R	÷	1	RBI	
Williams, ss	4	1	1	1	Yo	ung, c	f		4	2	1		0	
Koerner, cf	5	0	2	0	W	ckoff,	lf/p		3	2	(	)	0	
Dunn, 3b	5	1	1	0	Bl	ake, 3	b		6	1	1		0	
Furniss, 1b	4	1	0	0	М	Collou	ıgh, 1b		4	0	1		1	
Moore, 1b	0	0	0	0	Ry	an, dh	/lf		4	0	1		1	
Cooley, lf	4	1	2	0	Lo	oper,	р		0	0	(	)	0	
Wilson, dh	5	1	1	1	Th	omas,	ph		1	0	(	)	0	
Bowles, rf	2	3	1	0	St	ine, rf			3	1	1		1	
Lanier, c	4	1	2	5	Re	ese, c			5	0	(	)	0	
Morris, 2b	3	0	1	2	So	rense	n, ss		4	1	2	2	2	
					Ho	oper,	2b		4	0	2	2	0	
TOTALS	36	9	11	9	TC	TALS			39	8	1	2	8	
LSU	1	1	5	0	2	0	0	0	0	-	9	11	4	
Wichita State	0	0	1	0	2	1	1	2	1	-	8	12	1	

E-Williams, Dunn, Esteves, McCullough. DP-LSU 1, Wichita State 1. LOB-LSU 8, Wichita State 15. 2B-Morris (2), McCullough (18), Stine (22). HR-Williams (6), Lanier (5), Blake (22), Sorensen (4). SB-Cooley (16), Bowles 2(12), Young 2(68), Ryan (3). CS-Young. SF-Morris, Stine

LSU	IP	H	R	ER	BB	SO
Yarnall (W, 12–1)	5.2	9	4	3	5	5
Esteves	0.2	0	1	0	1	0
Demouy	0.2+	2	2	2	1	1
Coogan	1.0+	1	1	1	2	2
Shipp (S, 1)	1.0	0	0	0	1	1
WICHITA STATE	IP	H	R	ER	BB	SO
Baird (L, 7-6)	2.2	5	6	2	3	3
Bauer	3.0	5	3	3	2	2
Wyckoff	3.0	1	0	0	2	6
Looper	0.1	0	0	0	0	1

Demouy pitched to two batters in the 8th. Coogan pitched to two batters in the 9th. WP-Shipp. PB-Reese. U-Christal, McKinney, Graham, Thompson. T-3:54. A-22,154.

### LSU 9, Florida 4 - June 3, 1996

## ROSENBLATT STADIUM - OMAHA, NEB.

KUSENBLAII SIA				I, NED.	1.01				40						
FLORIDA	AB	R	H	RBI	LSI	-			AB	R	H	R			
D. Eckstein, 2b	5	1	2	1	Wi	lliams	, SS		3	1	0	0			
Ellis, 3b	3	0	0	0	Ко	erner,	cf		3	1	1	3			
Rigdon, p	0	0	0	0	Du	nn, 3b			5	1	1	1			
Medina, ph	1	0	0	1	Fu	rniss,	1b		3	0	1	0			
Roll, p	0	0	0	0	Мо	ore, 1	b		0	0	0	0			
Wilkerson, rf/p	4	0	1	0	Co	oley, l	f		5	1	2	2			
Hazzard, dh/1b	4	0	2	0	Wi	lson, d	lh		4	0	0	0			
Tamargo, ss	5	0	0	0	Bo	wles,	rf		3	2	2	1			
Castaldo, c	4	0	0	0	La	nier, c			3	2	2	1			
Duncan, 1b	2	1	1	0	Mo	rris, 2	b		4	1	2	1			
Walsh, rf	1	0	0	0											
R. Eckstein, 3b	2	1	1	0											
Chism, cf	4	1	2	0											
Ogle, lf	2	0	0	0											
TOTALS	37	4	9	2	TO	TALS			33	9	1	19			
Florida	1	2	0	0	0	0	0	1	0	-	4	9	1		
LSU	0	2	0	2	0	0	3	2	х	-	9	11	5		

E-Ellis, Williams, Dunn, Furniss, Laxton 2. DP-Florida 1, LSU 1. LOB-Florida 12, LSU 8. 2B-Lanier. 3B-Lanier. HR-D. Eckstein (9), Koerner (12), Cooley (14), Bowles (22). SB-Wilkerson (14), Chism (13), Williams (7), Morris (4). CS-Williams. S-Ogle. SF-Koerner.

FLORIDA	IP	н	R	ER	BB	SO
Rodriguez (L, 4-1)	3.0+	7	4	4	1	0
Wilkerson	3.2	3	3	3	3	3
Rigdon	0.1	0	0	0	1	0
Roll	1.0	1	2	2	2	0
LSU	IP	Н	R	ER	BB	SO
Laxton (W, 8-2)	5.1	6	3	1	4	4
Shipp (S, 2)	3.2	3	1	0	1	4

Rodriguez pitched to two batters in the fourth.

WP-Roll, Wilkerson. U-Christal, McKinney, Jones, Gillmore. T-3:38. A-13,000.

### LSU 2, Florida 1 - June 6, 1996 ROSENBLATT STADIUM - OMAHA, NEB.

FLORIDA	ADIUM	R	H	RBI	LSU			AB	R	н		RBI	
D. Eckstein, 2b	5	0	1	1	Williar	ns, ss		4	0	0		0	
Ellis, 3b	3	0	1	0	Koerne	er, cf		4	0	1		0	
Wilkerson, rf	4	0	2	0	Dunn,	3b		4	1	1		0	
Hazzard, dh	4	0	1	0	Furnis	s, 1b		4	1	1		0	
Tamargo, ss	4	0	1	0	Moore	, 1b		0	0	0		0	
Castaldo, c	3	0	1	0	Cooley	r, lf		3	0	1		0	
Duncan, 1b	2	1	0	0	Wilson	ı, dh		3	0	0		1	
Haught, lf	2	0	0	0	Bowle	s, rf		4	0	1		1	
Ogle, lf	1	0	0	0	Lanier	, C		3	0	0		0	
Chism, cf	3	0	0	0	Morris	, 2b		2	0	0		0	
Walsh, ph	1	0	0	0									
TOTALS	32	1	7	1	TOTAL	_S		31	2	5		2	
Florida	0	0	0	0	1 0	) ()	0	0	-	1	7	3	
LSU	0	1	0	0	0 1	0	0	х	-	2	5	1	
E-Wilkerson, Dunca	n, Haug	ht, Ya	rnall.	LOB-Fl	orida 9, L	SU 9. 2E	3-Cast	aldo,	Koe	rner.	CS-	Hazz	ard, Duncan.

FLORIDA	IP	н	R	ER	BB	SO	
Kaufman (L, 11-5)	5.1	4	2	1	1	6	
Rigdon	2.2	1	0	0	1	1	
LSU	IP	H	R	ER	BB	SO	
Yarnall (W, 11-1)	7.2	7	1	1	5	8	
Coogan	0.1	0	0	0	0	0	
Demouy	0.1	0	0	0	0	0	
Esteves (S. 2)	0.2	0	0	0	0	0	

HBP-Morris by Kaufman, Wilson by Kaufman. U-Gillmore, Graham, McKinney, Thompson. T-3:06. A-17,212.

## LSU 9, Miami 8 - June 8, 1996

ROSENBLATT ST	<b>FADIUM</b>	- 01	MAHA	, NEB.										
MIAMI	AB	R	H	RBI	LS	U			AB	R	H	- 1	RBI	
Grimmett, cf	3	2	0	0	Wi	lliams	, SS		4	0	1	(	0	
Gomez, 2b	5	1	3	0	Ko	erner,	cf		4	1	2	1	2	
Burrell, 3b	4	1	1	1	Du	nn, 3b	1		4	1	2	1	2	
Rivero, rf/lf	3	1	1	1	Fu	rniss,	1b		4	0	2	1	1	
DeCelle, lf	4	0	2	3	Co	oley, l	f		5	0	1	(	)	
Moore, rf	0	0	0	0	Wi	lson, c	lh		5	1	1	(	)	
Marcinczyk, 1b	5	2	2	0	Bo	wles,	rf		5	0	2	(	)	
Cora, ss	5	0	3	3	La	nier, c			3	2	1	(	)	
Saggese, dh	5	0	2	0	Мо	orris, 2	!b		4	4	3	1	2	
Gargiulo, c	3	1	0	0										
TOTALS	37	8	14	8	TO	TALS			38	9	1	5 7	7	
Miami	2	0	0	0	3	2	0	0	1	-	8	14	2	2
LSU	0	0	3	0	0	0	2	2	2	-	9	15	2	2

Two outs, 1 runner on when game ended.

E-Burrell, Rivero, Dunn, Furniss. LOB-Miami 9, LSU 10. 2B-Marcinczyk, Cora, Saggese, Wilson, Bowles, Morris. 3B-Cora. HR-Morris (1). SB-Gomez (28), Koerner (24), Lanier (2). CS-Koerner. S-Grimmett, Morris. SF-Burrell, Rivero, DeCelle, Koerner, Dunn.

MIAMI	IP	H	R	ER	BB	<b>SO</b>	
Arteaga	6.2	10	5	3	2	7	
Morrison (L, 4-2)	2.0	5	4	4	2	2	
LSU	IP	Н	R	ER	BB	S0	
Shipp	5.2	11	7	5	3	3	
Coogan (W, 6-0)	3.1	3	1	1	0	1	

WP-Morrison. U-Graham, Christal, McKinney, Thompson, Gillmore, Jones. T-3:19. A-23,905.



The 1996 Tigers overcame a 7-3 deficit to defeat Miami in the CWS title game.

# 1997

FINAL RECORD: 57-13

### **PLAYERS**

Kurt Ainsworth, RHP Jason Albritton, RHP Blair Barbier, 2B Bryon Bennett, OF Tom Bernhardt, OF Eric Berthelot, LHP John Blancher, INF Christian Bourgeois, 1B Matt Colvin, LHP Patrick Coogan, RHP Brad Cresse, C Casey Cuntz, 3B Mike Daly, INF Brian Daugherty, RHP Wes Davis, OF Chris Demouy, LHP Clint Earnhart, C Eddy Furniss, 1B Jamin Garidel, C Dan Guillory, RHP Cedrick Harris. OF Jeff Harris, RHP Cody Hartshorn, RHP Courtney Hernandez, C Danny Higgins, INF Conan Horton, C David Hughes, LHP Sonny Knoll, RHP Mike Koerner, CF Brandon Larson, SS Antonio Leonardi-Cattolica, RHP Jeff Lipari, 1B Trey McClure, 3B Joey Painich, RHP Keith Polozola, INF Kevin Shipp, RHP Antoine Simon, OF Johnnie Thibodeaux, INF Doug Thompson, RHP Drew Topham, INF Jeremy Tyson, RHP Jeremy Witten, OF

### **COACHES**

Skip Bertman - Head Coach Jim Schwanke - Assistant Coach Mike Bianco - Assistant Coach Daniel Tomlin - Assistant Coach Kurt Hester - Strength Coach Dan Canevari - Admin. Assistant

### MANAGERS

Mike Boniol Wes Penn

### TRAINERS Shawn Eddy Mike Eisen



On June 7, 1997, the LSU Fighting Tigers justified the pre-season status bestowed upon them by Baseball America magazine as college baseball's "Team of the '90s" by defeating Southeastern Conference rival Alabama, 13-6, in the championship game of the College World Series. The game was witnessed by a record crowd of 24,401 in Omaha's Rosenblatt Stadium.


LSU won its fourth NCAA championship of the 1990s (1991, 1993, 1996, 1997), and the Tigers became the first team to win back-to-back titles since Stanford accomplished the feat in 1987-88. Head coach Skip Bertman joined Rod Dedeaux of Southern California as the only coaches to win four College World Series championships. Bertman was named the 1997 National Coach of the Year, receiving that designation for the fifth time in his storied 14-year career.

Ironically, a month before the title match, the Crimson Tide humiliated the Tigers, 28-2, the worst loss in LSU's 104-year baseball history. But in the CWS championship contest, the Tigers exploded to a 9-0 lead after two innings and never looked back. LSU won its eighth straight CWS game over two seasons, and the Tigers improved their mark in NCAA (regional and CWS) tournament championship games to a phenomenal 16-0.


Prior to the win over Alabama, the Tigers posted CWS victories over Rice (5-4) and Stanford (10-5 and 13-9). LSU batted .328 (45-for-137) in the Series with seven doubles and 10 home runs. The Tigers averaged better than 10 runs per game in the CWS, outscoring their opponents, 41-24.

The championship game completed a 57-13 campaign for Skip Bertman and his club, as the Tigers established the Southeastern Conference record for most victories in a season. LSU, which returned only two starting position players from its 1996 national championship club, also claimed the '97 SEC championship, the school's sixth conference crown of the 1990s.

LSU roared to a blistering 19-0 start, establishing the SEC mark for most consecutive



The June 13, 1997, headline of the Baton Rouge Advocate heralds LSU's fourth CWS title.



Junior right-hander Patrick Coogan was the ace of the '97 staff as he posted a 14-3 record and a 4.46 ERA with 144 strikeouts in 125 innings.

HISTORY

124

Senior pitcher Brian Daugherty lifts the 1997 NCAA championship trophy at a special ceremony in the Pete Maravich Assembly Center. Nearly 8,000 fans welcomed the Tigers home the day after their triumph in Omaha, Neb.

victories. The Tigers, who began the season ranked No. 8 (Collegiate Baseball) and No. 13 (Baseball America) in the pre-season polls, ascended to No. 1 by March 10, holding that position for 10 consecutive weeks.

After claiming the SEC title, LSU played host to the NCAA South I Regional, where the Tigers, after suffering a third-round loss to South Alabama, battled back to claim their ninth CWS berth in 12 seasons. LSU posted a thrilling 14-7, 11-inning victory over Long Beach State in an elimination game to force a rematch with South Alabama in the regional championship round. Needing two victories over USA, the Tigers launched eight homers in a doubleheader sweep en route to the regional title. LSU hit .339 (82-for-242) in its six regional

games, outscoring the opposition 76-29 while unloading 20 home runs. Third baseman Trey McClure was named the regional's Most Outstanding Player, as he hit .435 (10-for-23) with five doubles, two homers and 10 RBI.

LSU completed the year with an NCAA-record 188 home runs, breaking the previous mark of 161 homers set by Brigham Young in 1988. The Tigers homered at least once in all 70 of their games.

All-American junior shortstop Brandon Larson enjoyed a remarkable season, batting .381 on the year with 40 homers and 118 RBI. He established SEC single-season records for homers, RBI and total bases (250), and he became just the fourth player in NCAA history to collect 40 or more homers in a season.

Patrick Coogan (14-3, 4.63 ERA, 144 K), a junior right-hander, earned firstteam all-America honors, while first baseman Eddy Furniss (.378, 17 HR, 77 RBI) was a third-team all-America selection. Second baseman Blair Barbier (.353, 15 HR, 57 RBI) earned Freshman all-America recognition.

Also enjoying outstanding campaigns were junior center fielder Mike Koerner (.353, 22 HR, 69 RBI), senior right fielder Tom Bernhardt (.322, 17 HR, 49 RBI) and Doug Thompson (12-3, 4.63 ERA, 158 K), a junior right-hander who earned the victory in the national championship game.

The '97 Tigers magnificently maintained LSU's reign as the "Team of the '90s." Not since Southern California won five straight national titles in the 1970s was one school so dominant in the college baseball landscape.



Junior right-hander Doug Thompson was the winning pitcher in the 1997 national championship game, working the final 4.2 innings in the 13-6 win over Alabama.



Senior rightfielder Tom Bernhardt led LSU with a .615 batting average in the CWS.



### **1997 COLLEGE WORLD SERIES FACTS**

CWS RECORDS SET BY LSU Most At-Bats (9-inn. game) Both Teams, Championship Game -- 79, LSU vs. Alabama Most Runs Both Teams, Championship Game -- 19, LSU vs. Alabama Most RBI Both Teams, Championship Game -- 19, LSU vs. Alabama Most Strikeouts (9-inn. game) Both Teams, Championship Game -- 25, LSU vs. Alabama

### **CWS RECORDS TIED BY LSU**

**Most Home Runs** Team, Game -- 5, LSU vs. Stanford Most Pitchers Used Team, Game -- 7, LSU vs. Stanford **Most Hit Batters** Both Teams, Game -- 4, LSU vs. Stanford Most At-Bats (9-inn.game) Individual, Championship Game --6, Brandon Larson, LSU vs. Alabama 6, Mike Koerner, LSU vs. Alabama **Most Wild Pitches** Individual, Game -- 3. Patrick Coogan, LSU vs. Alabama Team, Game -- 4, LSU vs. Alabama Most Runs Team, Championship Game -- 13, LSU vs. Alabama Most RBIs Team, Championship Game -- 13, LSU vs. Alabama Most Doubles Both Teams, Championship Game -- 6, LSU vs. Alabama

### **1997 COLLEGE WORLD SERIES ALL-TOURNAMENT TEAM**

Catcher	Matt Frick, Alabama
First Base	Eddy Furniss, LSU
Second Base	Joe Caruso, Alabama
Third Base	Andy Phillips, Alabama
Shortstop	Brandon Larson, LSU
Outfield	Mike Koerner, LSU
Outfield	Tom Bernhardt, LSU
Outfield	G.W. Keller, Alabama
Designated Hitter	Mark Peer, Alabama
Pitcher	Jeff Austin, Stanford
Pitcher	Jarrod Kingrey, Alabama

MOST OUTSTANDING PLAYER

Brandon Larson, LSU

2018 BASEBALL OFFICIAL YEARBOOK

### LSU 5, Rice 4 - May 30, 1997

### **ROSENBLATT STADIUM - OMAHA, NEB.** RICE (47-15) AR R н RBI LSII (54-13) ΔR R н RBI Richards, 2b 4 0 1 Π Higgins, dh 3 0 0 0 Cathey, ss 5 0 0 Λ Barbier, 2b Λ 2 1 Berkman, 1b 0 4 1 1 Larson, ss 2 Crosby, cf 1 0 0 Furniss, 1b 0 4 3 2 2 Ford, rf 3 Koerner. cf 1 1 1 4 1 1 1 McLaughlin, c 4 1 2 Π McClure, 3b 3 Λ 1 Π Berg, dh 3 0 1 Bernhardt, rf 3 0 3 1 1 Baker, 3b 0 2 Witten, pr/rf 0 0 Λ 3 2 1 Savarino, lf 3 0 0 0 Davis, lf 3 0 0 0 Mathews, ph 0 0 Horton, c 3 0 0 0 0 1 TOTALS TOTALS 34 4 8 4 28 5 9 5 Rice 0 1 0 0 0 2 0 0 - 4 8 1 LSU Ω Ω Ω Λ Λ 1 1 3 x - 5 9 1

E-Richards, Larson. DP-Rice 4, LSU 1. LOB-Rice 7, LSU 5. 2B-Furniss. 3B-Berkman. HR-Larson (38). SB-Ford 2 (12), Higgins (7). S-Ford. SF-Witten.

RICE	IP	н	R	ER	BB	SO
Nichols	6	7	2	2	3	0
Anderson (L, 10-2)	2	2	3	2	2	2
LSU	IP	H	R	ER	BB	SO
Thompson	6	6	3	3	2	9
Demouy (W, 6-1)	3	2	1	0	0	2

Nichols faced one batter in the 7th.

WP–Nichols, Anderson, Thompson. PB–Horton 2. HBP–Baker by Thompson. U–Hernandez, Rodriguez, Davis, Magnussson. T–2:31. A–20,551.

### LSU 10, Stanford 5 - June 1, 1997 ROSENRI ATT STADIUM - OMAHA NER

RUJENDLATT J	IADIUN	- 01	IAIIA	, NED.										
LSU (55-13)	AB	R	H	RBI	STA	NFOR	) (44-19	)	AB	R	H	RE	1	
Higgins, dh	3	1	1	0	Kill	ourg, l	f		3	1	0	0		
Polozola, ph	1	0	0	0	Mut	h, rf			4	0	1	1		
Barbier, 2b	4	0	0	0	Hoc	hgesa	ang, 3b		4	0	0	0		
Larson, ss	5	3	3	3	Sch	aeffe	r, c		4	0	1	2		
Furniss, 1b	4	3	2	2	Gal	l, dh			3	1	1	0		
Koerner, cf	5	0	2	1	Ger	ut, cf			4	1	1	0		
McClure, 3b	4	0	0	1	Qua	ccia,	1b		4	0	1	1		
Bernahrdt, rf	4	0	1	0	Sch	rager	, 2b		2	1	1	1		
Witten, rf	0	0	0	0	Cla	rk, ph			1	0	0	0		
Davis, lf	4	2	1	1	Pec	ci, ss			3	1	1	0		
Earnhart, c	3	1	2	2										
Cresse, ph/c	1	0	0	0										
TOTALS	38	10	12	10	TO	TALS			32	5	7	5		
LSU	3	0	0	2	2	0	2	1	0	-	10	12	1	
Stanford	0	0	0	0	2	0	0	3	0	-	5	7	0	

E-Larson. DP-LSU 1. LOB-LSU 4, Stanford 3. 2B-Koerner 2, Bernhardt, Gerut. HR-Larson 2 (40), Furniss (17), Davis (16), Earnhart (6). SB-Larson (9), Koerner (16). CS-Kilburg. SF-Schrager.

LSU	IP	н	R	ER	BB	<b>SO</b>	
Coogan (W, 14-3)	7.1	6	5	3	1	6	
Daugherty	1.2	1	0	0	0	0	
STANFORD	IP	н	R	ER	BB	SO	
Peterson (L, 11–3)	5	9	7	7	1	4	
Cogan	3	3	3	3	1	2	
Koons		0	0	•	•		

WP—Coogan. HBP—Barbier by Peterson, Kilburg by Coogan. U—Davis, Mascorro, Hernandez, Garman. T—2:42. A—23,867.

### LSU 13, Stanford 9 - June 4, 1997 ROSENBLATT STADIUM - OMAHA. NEB.

IDIOI-I								
AB	R	н	RBI	LSU (56-13)	AB	R	H	RBI
3	2	1	1	Higgins, dh	3	2	0	0
4	2	3	0	Barbier, 2b	3	2	2	2
1	0	0	0	Larson, ss	4	1	1	0
1	0	0	0	Furniss, 1b	3	2	1	2
5	1	3	5	Koerner, cf	3	3	2	5
5	0	1	0	McClure, 3b	3	0	0	1
4	0	1	0	Cuntz, ph/3b	2	0	0	0
5	1	2	0	Bernhardt, rf	2	2	1	1
4	1	0	0	Witten, rf	1	0	0	0
4	0	1	1	Davis, lf	3	1	1	0
5	2	4	1	Earnhart, c	4	0	1	1
41	9	16	8	TOTALS	31	13	9	12
0	0	0	0	4 0 3	0 2	-	9	16 1
0	2	4	1	4 0 0	2 x	-	13	91
	AB 3 4 1 5 5 4 5 4 5 4 5 4 5 4 5 4 5 4 1 0	AB         R           3         2           4         2           1         0           5         1           5         0           4         0           5         1           4         0           5         2           44         1           4         0           5         2           41         9           0         0	AB         R         H           3         2         1           4         2         3           1         0         0           1         0         0           5         1         3           5         0         1           4         0         1           5         1         2           4         0         1           5         2         4           4         1         0           4         0         1           5         2         4           4         9         16           0         0         0	AB         R         H         RBI           3         2         1         1           4         2         3         0           1         0         0         0           1         0         0         0           5         1         3         5           5         0         1         0           4         0         1         0           5         1         2         0           4         0         1         0           4         0         1         1           5         2         4         1           4         9         16         8           0         0         0         0	AB         R         H         RBI         LSU (56-13)           3         2         1         1         Higgins, dh           4         2         3         0         Barbier, 2b           1         0         0         0         Larson, ss           1         0         0         0         Furniss, 1b           5         1         3         5         Koerner, cf           5         0         1         0         Cuntz, ph/3b           5         1         2         0         Bernhardt, rf           4         0         1         Davis, If         5           5         2         4         Earnhart, c           4         0         1         Davis, If           5         2         4         Earnhart, c           4         9         16         TOTALS           0         0         0         4         3	AB         R         H         RBI         LSU (56-13)         AB           3         2         1         1         Higgins, dh         3           4         2         3         0         Barbier, 2b         3           1         0         0         Larson, ss         4           1         0         0         Furniss, 1b         3           5         1         3         5         Koerner, cf         3           4         0         1         0         Cuntz, ph/3b         2           5         1         2         0         Bernhardt, rf         2           4         0         1         0         Witten, rf         1           4         0         1         Davis, If         3         3           5         2         4         Earnhart, c         4           4         0         1         Davis, If         3           5         2         4         Earnhart, c         4           4         9         16         TOTALS         31	AB         R         H         RBI         LSU (56-13)         AB         R           3         2         1         1         Higgins, dh         3         2           4         2         3         0         Barbier, 2b         3         2           1         0         0         Larson, ss         4         1           1         0         0         Furniss, 1b         3         2           5         1         3         5         Koerner, cf         3         3           5         0         1         0         McClure, 3b         3         0           4         0         1         0         Cuntz, ph/3b         2         0           5         1         2         0         Bernhardt, rf         2         2           4         0         1         Davis, lf         3         1         1           4         0         1         Davis, lf         3         1         1           5         2         4         1         Earnhart, c         4         0           4         0         1         Davis, lf         3         1	AB         R         H         RBI         LSU (56-13)         AB         R         H           3         2         1         1         Higgins, dh         3         2         0           4         2         3         0         Barbier, 2b         3         2         2           1         0         0         Larson, ss         4         1         1         1           1         0         0         Furniss, 1b         3         2         1           5         1         3         5         Koerner, cf         3         3         2         1           5         0         1         0         Curtz, ph/3b         2         0         0           4         0         1         0         Curtz, ph/3b         2         0         0           5         1         2         0         Bernhardt, rf         2         2         1           4         0         1         Davis, If         3         1         1           5         2         4         1         Earnhart, c         4         0         1           5         2         4

E-Hutchinson, Larson. DP-LSU 2. LOB-Stanford 11, LSU 6. 2B-Gall, Schrager, Davis. HR-Hochgesang (17), Koerner 2 (22). SB-Barbier (4), Koerner (17), Davis (12), Earnhart (7). SF-Koerner, Bernhardt.

STANFORD	IP	н	R	ER	BB	SO
Hutchinson (L, 8-4)	2	2	6	5	4	4
Cogan	2	3	2	2	1	1
Peterson	4	4	5	5	2	7
LSU	IP	н	R	ER	BB	SO
Thompson	4.1	8	4	4	1	3
Demouy	2	5	3	2	0	0
Shipp	0.2	0	0	0	2	1
Painich	0.1	0	0	0	1	0
Berthelot (W, 7-3)	1.1	1	1	1	0	3
Daugherty	0	2	1	1	0	0
Coogan (S, 3)	0.1	0	0	0	1	1

Cogan faced one batter in the 5th. Shipp faced one batter in the 8th. Daugherty faced three batters in the 9th WP–Demouy. HBP–Bernhardt by Hutchinson, Larson by Hutchinson, Higgins by Cogan, Schaeffer by Daugherty. U–Rodriguez, Mascorro, Hernandez, Garman. T–3:18. A–22,218.

### LSU 13, Alabama 6 - June 7, 1997

ROSENBLATT STADIUM - OMAHA. NEB.

RUJENDLATT JI	ADION	- 01	IAIIA	, NED.					
ALABAMA (56-14)	AB	R	н	RBI	LSU (57-13)	AB	R	н	RBI
Tidwell, cf	3	2	2	0	Higgins, dh	4	1	2	3
Caruso, 2b	4	1	3	4	Barbier, 2b	5	1	1	0
Phillips, 3b	5	0	1	0	Larson, ss	6	1	2	3
Mohr, rf	4	0	1	0	Furniss, 1b	5	1	3	0
Keller, lf	4	1	0	0	Koerner, cf	6	2	2	1
Frick, c	5	1	1	0	McClure, 3b	3	1	0	0
Tucker, 1b	4	0	1	2	Bernhardt, rf	4	3	3	3
Peer, dh	4	1	1	0	Witten, rf	0	0	0	0
Duncan, ss	4	0	1	0	Davis, lf	4	1	1	3
					Earnhart, c	2	0	0	0
					Horton, c	1	2	1	0
TOTALS	39	6	11	6	TOTALS	40	13	3 15	13
Alabama	0	0	2	2	0 0 0	2 0	-	6 11	3
LSU	6	3	0	0	0 2 1	1 x	-	13 15	1

E-Caruso, Duncan, Henderson, McClure. DP-Alabama 1, LSU 1. LOB-Alabama 9, LSU 13. 2B-Caruso, Phillips, Tucker, Peer, Bernhardt, Davis. HR-Caruso (15), Higgins (11), Bernhardt (17). SB-Caruso (13).

ALABAMA	IP	Н	R	ER	BB	SO
Daniel (L, 5-1)	0.2	5	5	4	0	0
Kingrey	3.2	5	4	0	6	4
Henderson	2.1	4	3	2	1	4
Hurst	1.1	1	1	1	2	2
LSU	IP	н	R	ER	BB	SO
Coogan	4.1	6	4	4	1	8
Thompson (W, 12-3)	4.2	5	2	2	1	7

WP-Coogan 3, Thompson. PB-Earnhart, Horton. HBP-Keller by Coogan, McClure by Henderson. U-Davis, Garman, Magnusson, Hernandez, Mascorro, Rodriguez. T-3:15. A-24,401.

## 2000

FINAL RECORD: 52-17

### **PLAYERS**

Jeremy Alford, OF Blair Barbier, 3B Christian Bourgeois, OF Billy Brian, P Victor Brumfield, INF Brad Cresse, C Mike Daly, INF Brad David, P Thomas Evans, INF Mike Fontenot. 2B Jamin Garidel. C Hunter Gomez, P Weylin Guidry, P Cedrick Harris, OF Brad Hawpe, 1B Trey Hodges, P Ryan Jorgensen, C Jeff Lipari, 1B Jeremy Loftice, P Billy McBride, OF Heath McMurray, P Nathan Meiners, C David Miller, P Tommy Morel, OF Tim Nugent, P Bo Pettit, P Wally Pontiff, OF David Raymer, OF Rvan Richard, P Ben Saxon, P Jason Scobie, P David Shank, P Antoine Simon, OF Chucky Son, P Brian Tallet. P Sam Taulli, P Ryan Theriot, SS Johnnie Thibodeaux, OF Chad Vaught, P Jeremy Witten, OF Ray Wright, OF Shane Youman, P

### COACHES


Skip Bertman - Head Coach Dan Canevari - Assistant Coach **Turtle Thomas - Assistant Coach Bill Dailey - Assistant Coach** Curtis Tsuruda - Strength Coach **Bill Franques - Admin. Assistant** 

### MANAGERS

Jody Autery Mike Boniol Johnny Collins Wes Penn Joey Quilio

## TRAINERS Shawn Eddy

Shaun Duhe



Trailing Stanford 5-2 with one out in the bottom of the eighth inning of the 2000 national championship game, the LSU Tigers appeared to have little hope, especially with Cardinal ace Justin Wayne on the mound. Wayne had subdued LSU's bats, allowing no hits while recording seven strikeouts in 3.1 relief innings. In fact, Wayne and Stanford starter Jason Young had combined to hold the Tigers hitless since the second inning, when left field Jeremy Witten singled during a two-run LSU rally.

LSU's only highlight after the second inning had come on defense, when right fielder Ray Wright robbed Stanford's Edmund Muth of a third-inning, two-run homer by leaping above the wall to make a sensational catch.

Thus, when LSU team captain Blair Barbier stepped to the plate with one out in the eighth, everything pointed toward a Stanford victory celebration. After all, the Cardinal were just five outs away from a national championship with arguably the best pitcher in the country on the mound.


Barbier, undaunted, envisioned a much different scenario. Prior to the inning, he had gathered his teammates in the dugout, imploring them to remain focused, asking them, "DO YOU BELIEVE?" He hoped his words would spark a positive reaction, yet he knew they would be meaningless should he fail in this at-bat, likely the final at-bat of the senior third baseman's brilliant college career.

So, Barbier stood in against Wayne and battled for his team's survival. He stubbornly fouled off several two-strike offerings, before finally ripping a line drive over the left field wall of Rosenblatt Stadium. Barbier's solo shot was his third homer of the College World Series, and the Tigers had life, now down by two runs.

Wally Pontiff then drew a walk from Wayne, but the Stanford right-hander retired center fielder Cedrick Harris on a fly ball to right field for the second out. Witten, who was hitting just .200 (3-for-15) in the CWS, would be Wayne's next challenge.



The June 18, 2000, headline of the Baton Rouge Sunday Advocate heralds LSU's CWS title.



Pitcher Trey Hodges was voted the Most Outstanding Player of the 2000 CWS.

HISTORY



The Tigers posted a 52-17 record, including a 13-0 postseason mark.

In his only other at-bat against Wayne, Witten, a fifthyear senior, fanned on just three pitches. And, in this at-bat, Witten again quickly fell behind in the count. Knowing that this was perhaps the final at-bat of his college career, indeed the final at-bat of his entire baseball career, Witten would not succumb to Wayne's darting slider. Instead, he launched a soaring liner into the left-center field seats, just out of the reach of Cardinal left fielder Andy Topham.

The Rosenblatt Stadium crowd of over 24,000 erupted as Witten triumphantly rounded the bases, celebrating just his seventh homer of the season. LSU 5, Stanford 5... and the drama was just beginning.

Wayne retired Wright on a liner to left to end the eighth

inning, but Stanford could not

recover its lost momentum.

LSU right-hander Trey Hodges,

who had kept the Tigers in the

game with three scoreless

relief innings, easily retired the

Cardinal in the top of the ninth,

setting the stage for the game's

final act.

LSU shortstop Ryan Theriot grounded Wayne's first pitch of the ninth into left field to place the winning run on first base. Head coach Skip Bertman, electing not to bunt Theriot down to second base, allowed second baseman Mike Fontenot to swing away. Fontenot skillfully drew a fullcount walk from Wayne, placing the Tigers' destiny in the potent bat of catcher Brad Cresse. Cresse. like Barbier

and Witten before him, was standing at the plate for the final time in an LSU uniform. The nation's leader in home runs (30) and RBI (105), the senior was just 1-for-12 in the College World Series. He had struck out in his two previous at-bats against Wayne, who desperately needed a double play to work his way out of the jam.

As he had in his first two encounters with Cresse, Wayne opened with his devastating slider. Strike one. Wayne fired the slider again, but this time Cresse smashed it, sending the ball sharply into left field. Theriot raced around third base as Topham picked up the ball and heaved it toward home plate. But, the throw was up the line and Theriot slid safely across the plate as his teammates burst from the third-base dugout to embrace him. The wave of jubilant Tigers then moved to the infield, engulfing Cresse at first base.

LSU 6, Stanford 5. The Tigers had secured the school's fifth NCAA title since 1991 with a courageous effort, scoring four runs in their final two at-bats to erase a threerun deficit. Blair Barbier's eighth-inning challenge to his teammates was answered in resounding fashion. The 2000 LSU Tigers, without question, did believe.



Team captain Blair Barbier displays the NCAA Championship trophy to the throng of fans that welcomed home the Tigers.

## 2000 COLLEGE WORLD SERIES FACTS

CWS RECORDS SET OR TIED BY LSU Records Broken Hit Batters, Game, Both Teams - 6, Stanford (4) vs. LSU (2), June 17 Balks, Series, Team - 3, LSU

**Records Tied** Hit by Pitch, Series, Individual - 3, Blair Barbier, LSU Balks, Series, Individual - 2, Trey Hodges, LSU

### 2000 COLLEGE WORLD SERIES ALL-TOURNAMENT TEAM

Catcher	Beau Craig, Southern California
First Base	Craig Thompson, Stanford
Second Base	Mike Fontenot, LSU
Third Base	Blair Barbier, LSU
Shortstop	Ryan Theriot, LSU
Outfield	Steven Feehan, Louisiana-Lafayette
Outfield	Edmund Muth, Stanford
Outfield	Joe Borchard, Stanford
Designated Hitter	Brad Hawpe, LSU
Pitcher	Trey Hodges, LSU
Pitcher	Jon McDonald, Florida State

MOST OUTSTANDING PLAYER

Trey Hodges, LSU

### LSU 13, Texas 5 - June 10, 2000 ROSENBLATT STADIUM, OMAHA, NEB.

TEXAS 5 (46-20)	AB	R	H	RBI	LSU 13 (49-17)	AB	R	н	RBI
West, ss	4	1	0	0	Theriot, ss	5	2	2	0
Nicholson, 2b	4	2	2	1	Fontenot, 2b	4	2	3	2
Emond, cf	4	0	1	1	Cresse, c	3	1	0	1
Anderson, c	3	1	1	2	Jorgensen, c	0	0	0	0
Hubele, dh	3	0	0	0	Hawpe, 1b	4	2	1	1
France, ph	1	0	0	0	Barbier, 3b	4	3	3	4
Ontiveros, 1b	4	1	2	0	Pontiff, dh	3	1	2	1
Brooks, 3b	3	0	1	0	Harris, cf	5	1	2	2
Houser, ph	1	0	0	0	Witten, lf	5	0	1	2
Pumo, lf	3	0	1	0	Wright, rf	4	1	0	O Carmichael, ph 1
0	1	0							
TOTALS	35	5	9	5	TOTALS	37	13	14	13
Texas	0	1	0	0	1 1 0	2 0	-	5	9 1
LSU	4	1	0	0	1 6 1	0 x	-	13	14 1

E-West (10), Jorgensen (5). DP-LSU 1. LOB-Texas 5, LSU 7. 2B-Emond (11), Ontiveros (22), Theriot (14), Fontenot (12), Hawpe (36), Barbier (14), Witten (15). HR-Anderson (1), Fontenot (17), Barbier 2 (8). SB-West (23), Theriot (7). SF-Anderson (5), Cresse (5).

TEXAS	IP	H	R	ER	BB	SO
Hale (L, 12-6)	5.2	10	8	7	3	4
Tomlinson	0	0	3	3	3	0
Clark	2.1	4	2	2	0	2
LSU	IP	н	R	ER	BB	SO
Tallet (W, 15-3)	7.1	8	5	5	1	2
Gomez	1.2	1	0	0	0	2

Tomlinson faced three batters in the 6th

WP-Tallet (12). Umpires - Al Davis, David Wiley, Scott Graham, Joe Burleson. Start: 6:07 p.m. Time: 3:03 Att.-23975

### LSU 10, Southern California 4 - June 12, 2000

ROSENBLATT S LSU 10 (50-17)	AB	R	Н	RBI	US	C 4 (44	-19)		AB	F	2	H	F	RBI		
Theriot, ss	5	3	3	3	Dav	vidson	, SS		4	(	)	1	1			
Fontenot, 2b	4	2	1	0	Gai	ribaldi	, rf		3	(	)	1	(	)		
Cresse, c	3	0	0	0	Gei	moll, 3	b		4	1		1	(	)		
Hawpe, 1b	5	2	3	6	Cra	aig, c			4	1		1	2	2		
Barbier, 3b	3	0	0	1	Lu	netta, i	2b		4	(	)	0	(	)		
Pontiff, dh	4	0	0	0	Per	rsell, c	lh		4	(	)	2	(	)		
Harris, cf	5	1	1	0	Cor	ncepio	n, 1b		4	1		1	1			
Witten, lf	5	1	1	0	Bai	rre, cf			2	1	l	0	(	)		
Wright, rf	2	1	0	0	P	eavey	, ph		0	(	)	0	(	) Thibo	deaux, ph	0
0	0	0	Mor	ntanez, lf	3				0	(	)	0				
McBride, rf	0	0	0	0												
TOTALS	36	10	9	10	TO	TALS			32	-	4	7	4	4		
LSU	0	0	0	0	0	3	2	5	1	0 -	1	10	9	0		
USC	0	0	0	2	1	0	1	0	1	0 -		4	7	4		

E-Gemoll (9), Lunetta (13), Prior 2 (1). DP-USC 1. LOB-LSU 7, USC 5. HR-Hawpe 2 (11), Craig (18), Concepion (8). SH Thibodeaux (1), Montanez (4).

LSU	IP	н	R	ER	BB	SO
Saxon	3	3	2	2	1	4
Hodges (W, 4-2)	6	4	2	2	1	3
USC	IP	н	R	ER	BB	SO
Prior (L, 10-7)	6.2	4	5	5	3	7
Flores	0.2	3	2	2	1	0
Petke	0	1	1	1	0	0
Todd	0	0	1	1	1	0
Montrenes	0.2	1	1	1	0	2
Bannister	1	0	0	0	0	0

Saxon faced two batters in the 4th. Petke faced one batter in the 8th. Todd faced one batter in the 8th. BK-Hodges. HBP-by Prior (Barbier), by Prior (Pontiff), by Hodges (Peavey). Umpires - Scott Graham, Al Davis, David Wiley, Dan Mascorro. Start - 2:08 p.m. Time - 3:09 Att. - 16000

### LSU 6, Florida State 3 - June 15, 2000 ROSENBLATT STADIUM, OMAHA, NEB.

FLA. ST. 3 (53-19)	AB	R	H	RBI	LSU 6 (51-1	7)	AB	R	H	R	BI
Smith, rf	5	1	2	0	Theriot, ss		4	0	1	0	
Griffin, lf	4	0	2	2	Fontenot, 2	b.	2	2	1	0	
McDougall, 2b	4	0	2	0	Cresse, c		4	1	1	0	
Barthelemy, 1b	5	0	1	0	Hawpe, 1b		3	2	2	2	
Jernigan, cf	2	1	0	0	Barbier, 3b		3	0	1	1	
Balet, 3b	4	0	1	0	Pontiff, dh		4	0	0	0	
Halliday, dh	3	0	0	0	Harris, cf		4	0	1	2	
Futrell, ph	1	0	0	0	Witten, lf		3	0	0	0	
Boyd, ph	1	0	0	0	Wright, rf		3	1	2	1	
Groves, ss	3	0	1	1							
McCaleb, c	1	1	0	0							
TOTALS	33	3	9	3	TOTALS		30	6	9		5
Florida State	0	0	0	0	0 1	0 2	0	-	3	9	0
LSU	1	0	0	1	1 0	0 3	х	-	6	9	1

E-Barbier (17). DP-FSU 1, LSU 2. LOB-FSU 13, LSU 4. 2B-Smith (28), McDougall (23), Cresse (21). HR-Hawpe (12), Wright (4). SB-Jernigan (14), Fontenot (8). CS-Barbier (3), Wright (3).

FLORIDA STATE	IP	н	R	ER	BB	SO	
Varnes (L, 11-4)	7.1	8	6	6	3	2	
Lynch	0.1	1	0	0	0	1	
Whidden	0.1	0	0	0	0	0	
LSU	IP	Н	R	ER	BB	SO	
Gomez	5.1	6	1	1	4	3	
Brian	0.2	0	0	0	1	0	
Youman	1.2	3	2	2	1	1	
Guidry (W, 1-2)	0.2	0	0	0	2	0	
Hodges (S, 2)	0.2	0	0	0	0	1	

WP-Youman (4). PB-Cresse (4). BK-Gomez (2). HBP-by Gomez (Jernigan), by Youman (Jernigan), by Varnes (Barbier). Umpires - Tony Maners, Joe Burleson, Al Davis, David Wiley. Start - 6:22 p.m. Time - 3:09 Att. -19209

### LSU 6, Stanford 5 - June 17, 2000 ROSENBLATT STADIUM, OMAHA, NEB.

STANFORD 5 (50-16)	AB	R	H	RBI	LSU 6 (52-17)	AB	R	H	R	BI
Thompson, 1b	5	1	3	4	Theriot, ss	5	1	1	1	
Bruntlett, ss	4	0	1	0	Fontenot, 2b	3	0	1	0	
Muth, cf	4	0	0	0	Cresse, c	3	0	1	1	
Gall, 3b	5	0	2	1	Hawpe, 1b	3	0	0	0	
Borchard, rf	4	0	0	0	Barbier, 3b	3	1	1	1	
O'Riordan, 2b	5	1	2	0	Pontiff, dh	3	2	1	0	
Topham, lf	5	1	2	0	Harris, cf	4	1	1	1	
VanZandt, dh	4	0	1	0	Witten, lf	3	1	2	2	
Alvarado, c	3	2	2	0	Wright, rf	3	0	0	0	
TOTALS	39	5	13	5	TOTALS	30	6	8	6	
Stanford	0	0	0	4	0 1 0	0 0	-	5	13	0
LSU	0	2	0	0	0 0 0	3 1	-	6	8	0

DP-Stanford 1. LOB-Stanford 11, LSU 9. 2B-Thompson (21), VanZandt (6), Fontenot (13), Pontiff (20). HR-Thompson (12), Barbier (9), Witten (7). SB-Bruntlett (11). CS-O'Riordan (1). SH-Wright (2).

STANFORD	IP	н	R	ER	BB	SO
Young	4	4	2	2	1	2
Wayne (L, 15-4)	4	4	4	4	3	7
LSU	IP	H	R	ER	BB	SO
Tallet	5	11	5	5	1	4
Hodges (W, 5-2)	4	2	0	0	1	4

BK-Hodges (4). HBP-by Young (Cresse), by Tallet (Alvarado), by Young (Witten), by Hodges (Borchard), by Wayne (Barbier), by Wayne (Fontenot). Umpires – Scott Graham, Al Davis, Joe Burleson, Dan Mascorro, Tony Maners, David Wiley. Start – 1:40 p.m. Time – 3:42 Att. – 24282



LSU defeated Stanford, 6-5, to win the 2000 CWS title.

2018 BASEBALL OFFICIAL YEARBOOK

**HISTORY** 

# 2009

### FINAL RECORD: 56-17

### **PLAYERS**

Ben Alsup, RHP Paul Bertuccini, RHP Daniel Bradshaw, RHP Ryan Byrd, LHP Nolan Cain, RHP Louis Coleman, RHP Blake Dean, OF/DH Wet Delatte. INF Beau Didier, INF Johnny Dishon, OF Grant Dozar, INF Kevin Farnsworth, C Micah Gibbs. C Tyler Hanover, INF Buzzy Haydel, INF Derek Helenihi, INF Chad Jones. OF/LHP Leon Landry, OF DJ LeMahieu. INF Mikie Mahtook, OF Spencer Mathews, RHP Chris Matulis. LHP Chris McGhee, INF Jared Mitchell, OF Jordan Nicholson, RHP Austin Nola, INF Sean Ochinko, INF/C Matty Ott, RHP Nicholas Pontiff, OF Anthony Ranaudo, RHP Shane Riedie, RHP Austin Ross, RHP Ryan Schimpf, INF/OF Randy Zeigler, LHP

### **COACHES**


Paul Mainieri – Head Coach David Grewe – Associate Head Coach Javi Sanchez – Assistant Coach Will Davis – Assistant Coach Ross Brezovsky – Coordinator of Operations Kyle Beerbohm – Undergraduate Assistant Coach Jeremy Phillips – Strength Coach

### MANAGERS

Matthew Montgomery Ryan Latuso A.J. Million Josh Pope

### TRAINERS

Beau Lowery – Head Trainer Craig Chelette – Student Trainer Erin Sutton – Student Trainer




LSU coach Paul Mainieri directed the 2009 Tigers to the College World Series title, posting a 56-17 overall record, including a 10-1 mark in NCAA Tournament competition. The Tigers defeated Texas in the CWS Championship Finals to win the national title, LSU's sixth CWS championship and its first since 2000. Mainieri also guided his squad to the 2009 Southeastern Conference regular-season and tournament titles. The 2009 season was a magnificent year that began with LSU ranked No. 1 in the polls and ended with the Tigers still occupying college baseball's summit. The Tigers improved to 6-0 in winner-take-all games for the CWS championship, also claiming national titles in 1991, 1993, 1996, 1997 and 2000.

LSU in 2009 won its first Southeastern Conference regular-season title since 2003, posting a 20-10 SEC mark. The Tigers then became the first league school since Alabama in 2002-03 to win consecutive SEC Tournament titles.

LSU played host to the 2009 NCAA Baton Rouge Regional, where the Tigers defeated Southern, Baylor and Minnesota to set up a Super Regional matchup versus Rice in Alex Box Stadium. LSU swept two games from the Owls, earning a berth to the CWS for the second straight season and for the 15th time in school history.


The Tigers defeated Virginia in their CWS opener and recorded two wins over Arkansas to advance to the CWS Championship Finals versus Texas. Trailing 6-4 in the ninth inning of Game 1, the Tigers staged a dramatic two-run rally and eventually prevailed, 7-6, in 11 innings. The Longhorns posted a 5-1 win in Game 2; however, LSU overwhelmed UT, 11-4, in the deciding game to claim the NCAA championship trophy.

Three LSU pitchers earned All-America



Paul Mainieri guided the Tigers to the 2009 College World Series title and earned National Coach of the Year recognition.

2018 SASEBALL OFFICIAL YEARBOOK



recognition in 2009 – right-handers Louis Coleman, Anthony Ranaudo and Matty Ott. Coleman was the '09 SEC Pitcher of the Year, recording a 14-2 record, a 2.93 ERA and 142 strikeouts in 129 innings. Coleman finished the season ranked No. 2 in the nation in wins and No. 4 in strikeouts.

Ranaudo, an all-SEC selection and a member of the College World Series alltournament team, was 12-3 on the year with a 3.04 ERA and 159 strikeouts in 124.1 innings. Ranaudo was No. 3 in the nation in strikeouts, and he became the first LSU pitcher to lead the SEC in Ks since Kurt Ainsworth in 1999.

Ott, the SEC Co-Freshman of the Year, established an LSU single-season record with 16 saves. A finalist for the NCBWA Stopper of the Year award, Ott posted a 4-2 mark and a 2.68 ERA with six walks and 69 strikeouts in 50.1 innings.

Junior outfielder Jared Mitchell finished his career No. 2 on the all-time LSU steals list with 70. He trails only Rob Hartwig, who had 73 steals from 1986-87. Mitchell's 36 steals in 2009 marks the second-highest single season total in LSU history – Hartwig has the single-season mark with 42 in 1987.

LSU DH/OF Blake Dean completed the 2009 season ranked No. 8 on the all-time LSU home run list with 44 dingers. He is No. 6 on the LSU career RBI list with 190.

LSU OF/1B Ryan Schimpf finished his career No. 10 on the all-time LSU home run list with 38 career dingers. Schimpf had three home runs in the 2009 College World Series, marking the first time an LSU player hit three homers in the CWS since former first baseman Brad Hawpe launched three dingers in Omaha in 2000. Schimpf had 22 homers in 2009, the 10th-highest singleseason total in LSU history.


LSU's final baseball attendance figure for the 2009 season topped the 400,000 mark, shattering the previous school attendance record. LSU's total paid attendance for the '09 season in the New Alex Box Stadium was 403,056 for 42 games, an average of 9,596 per game. Pitcher Louis Coleman reacts after striking out the final Texas hitter to clinch the 2009 National Championship.

## 2009 COLLEGE WORLD SERIES ALL TOURNAMENT TEAM

С	Cameron Rupp, Texas
1B	Dustin Ackley, North Carolina
2B	DJ LeMahieu, LSU
3B	Kyle Seager, North Carolina
SS	Tyler Cannon, Virginia
0F	Kole Calhoun, Arizona St.
OF	Jared Mitchell, LSU
OF	Ryan Schimpf, LSU
DH	Russell Moldenhauer, Texas
Ρ	Anthony Ranaudo, LSU
Р	Taylor Jungmann, Texas

### MOST OUTSTANDING PLAYER Jared Mitchell, LSU

Mathan 15-7-1



The 2009 Tigers won 15 of their final 16 games en route to the national championship.

HISTORY

College World Series MVP Jared Mitchell launched a three-run homer in the first inning of Game 3 of the CWS Finals.

## 2009 CWS Box Scores

### LSU 9, Virginia 5 - June 13, 2009

### ROSENBLATT STADIUM, OMAHA, NEB.

VIRGINIA		AB	R	н	RBI		LS	U			AB	R	н	RBI	
Parker cf		3	0	0	0		Le	Mahieu 2	2b		5	2	3	1	
Gosselin lf		5	0	0	0		Sc	himpf lf			4	2	2	2	
Hultzen p/dh		5	0	1	1		De	an dh			4	1	1	1	
Grovatt rf		4	0	1	0		Gil	obs c			5	1	3	2	
Proscia 3b		4	1	1	1		Ma	htook cf			4	1	3	0	
Cannon ss		4	2	3	0		- Oc	hinko 1b	1		4	1	1	3	
Hicks 1b		5	0	1	0		Mi	tchell rf			3	0	0	0	
Valdes c		5	1	3	2		He	lenihi 3t	)		4	0	1	0	
Werman 2b		5	1	4	1		No	la ss			2	1	0	0	
TOTALS		40	5	14	5		TO	TALS			35	9	14	9	
Virginia	0	0	1	1	2	0	1	0	0	-	5	14	1		
LSU	1	0	2	0	3	0	0	3	Х	-	9	14	0		
E - Proscia, S.I HR - Proscia, S LeMahieu(4) H	6.(10); Valde														
VIRGINIA	IP	H	R	ER	BB	SO	LSI	J		IP	H	R	ER	BB	SO
Hultzen	3.0	7	3	3	1	5	Rai	naudo		3.1	5	2	2	4	3
Packer	3.0	5	3	3	1	4	Ber	tuccini		1.1	4	2	2	0	1
Wilson	2.0	2	3	3	0	1	Ros	s		2.0	4	1	1	0	2
							Jor			0.1	0	0	0	1	0

Win - Ross (6-7). Loss - Packer, M. (3-5). Save - None. WP - Ranaudo(7). HBP - by Coleman (Proscia, S.); by Wilson, T. (Nola). Umpires -HP: Steve Manders 1B: Jeff Henrichs 2B: Joe Burleson 3B: Darrin Sealey Start: 6:10 pm Time: 3:40 Attendance: 24904

Coleman

Ott

1.0

1 0

### LSU 9, Arkansas 1 - June 15, 2009 ROSENBLATT STADIUM. OMAHA. NEB.

LSU		AB	R	H	RBI		AF	KANS/	S		AB	R	н	RBI
Parker cf		3	0	0	0		Le	avitt lf/	rf		5	0	1	0
LeMahieu 2b		5	2	3	0		Ts	chepiko	W SS		5	1	2	0
Schimpf lf/1b		2	2	1	1		Ly	ons dh			5	0	2	0
Haydel ph/1b		1	0	0	0		Wi	lkins 11	)		2	0	1	1
Dean dh		3	1	1	2		Co	x 3b			4	0	0	0
McGhee pr		0	0	0	0		Big	gham 2	)		2	0	0	0
Gibbs c		5	1	2	0		Da	rr rf			1	0	0	0
Mahtook cf		4	2	1	3		Ho	use ph/	lf		3	0	2	0
Mitchell rf		5	0	3	1		Mo	:Cann c			4	0	1	0
Pontiff rf		0	0	0	0		Cis	sterna c			0	0	0	0
Ochinko 1b		4	0	0	0		Ku	hn cf			2	0	0	0
Landry ph/lf		1	0	0	0		Sa	mple pl	n/lf		2	0	0	0
Helenihi 3b		5	0	0	0		_							
Nola ss		5	1	2	1		_							
TOTALS		40	9	13	8		TO	TALS			35	1	9	1
LSU	3	1	0	0	0	5	0	0	0	-	9	13	0	
Arkansas	1	0	0	0	0	0	0	0	0	-	1	9	2	

Mahtook(7); Nola(3). HBP - Schimpf. SF - Wilkins(3). SB - LeMahieu(11); Tschepikow(17); Wilkins(8).

Win - Coleman	ı (14-2). L	oss - Eil	oner (5-9	i). Save	- None.	HBP - by	Forrest (Schimpf).	Umpires	- HP: Jo	e Burleson	1B: I	Darrin So	ealey 2B:
LSU	IP	н	R	ER	BB	SO	ARKANSAS	IP	н	R	ER	BB	SO
Coleman	6.0	6	1	1	3	7	Eibner	1.2	5	4	4	2	1
Bradshaw	2.0	2	0	0	0	1	Forrest	4.0	4	3	3	1	2
Cain	1.0	1	0	0	0	2	Murphy	1.1	3	2	1	1	1
							Wells	2.0	1	0	0	2	2

Steve Manders 3B: Jeff Henrichs Start: 6:08 pm Time: 3:24 Attendance: 23417

### LSU 14, Arkansas 5 - June 19, 2009

ROSENBLATT STĄDIUM, QMAHĄ, NEB₀ 1 1 5 0 3 - 14 16 0

LSU	AB	R	н	RBI	ARKANSAS	AB	R	H	RB
LeMahieu 2b/ss	5	2	1	0	Leavitt lf	5	1	3	3
Schimpf lf/1b	5	2	3	1	Lyons dh	4	0	0	0
Haydel ph/2b	1	0	1	0	Carver ss	1	0	0	0
Dean dh	4	3	2	2	Cox ss/p	4	0	0	0
Jones ph	1	0	1	1	Kowalchuk p	0	0	0	0
Gibbs c	6	1	1	1	Wilkins 3b	4	0	0	0
Mahtook cf	4	1	1	2	Bigham 2b	4	0	0	0
Ochinko 1b	3	1	1	1	House 1b	3	1	2	0
Landry lf	1	0	0	0	Hauskey ph	1	0	1	0
Mitchell rf	2	1	1	1	Kuhn pr	0	1	0	0
Pontiff rf	1	1	1	0	Eibner cf	4	1	2	2
Helenihi 3b	3	0	0	0	McCann c	3	0	1	0
Hanover ph/3b	2	1	2	3	Cisterna c	1	0	0	0
Nola ss	3	1	1	0	Darr rf	2	1	0	0
McGhee ph	1	0	0	0					
Dozar 1b	0	0	0	0					
TOTALS	42	14	16	12	TOTALS	36	5	9	5

 Arkansas
 0
 0
 0
 0
 2
 0
 3
 5
 9
 2

 E - House(6); Forrest(3). DP - Arkansas 2. LOB - LSU B; Arkansas 6. 2B - Haydel(4); Dean(18); Ochinko(15); Hanover(9). HR - Schimpf(21); Dean(17); Hichoko(3).
 Dean(17); Hichoko(110); Hanover(15); Leavit(12); Elboko(3).

LSU	IP	н	R	ER	BB	SO	ARKANSAS	IP	Н	R	ER	BB	SO
Ranaudo	6.0	4	0	0	0	5	Richards	2.0	4	4	2	2	2
Ross	1.0	3	2	2	1	2	Bolsinger	3.0	1	1	1	1	4
Byrd	1.0	0	0	0	0	0	Forrest	1.1	3	5	4	1	1
Ott	0.2	2	3	3	1	2	Wells	0.0	1	1	1	0	0
Bertuccini	0.1	0	0	0	0	0	Limbocker	0.0	0	0	0	1	0
							Murphy	1.2	2	0	0	1	2
							Cox	0.2	4	3	3	0	0
							Kowalchuk	0.1	1	0	0	0	0

Win - Ranaudo (11-3). Loss - Richards (6-2). Save - None. WP - Bolsinger(2); Limbocker(2); Murphy(3). Umpires - HP: Joe Burleson 1B: Mark Chapman 2B: Chuck Lyon 3B: Perry Costello Start: 3:38 pm Time: 3:14 Attendance: 19734 Weather: 72, partly sunny, winds E at 7 = Game notes: Start of game delayed 2 hours and 30 minutes due to rain. Richards faced 3 batters in the 3rd. Wells faced 1 batter in the 7th. Limbocker faced 1 batter in the 7th.

### LSU 7, Texas 6 (11 innings) - June 22, 2009 ROSENBLATT STADIUM, OMAHA, NEB.

LSU	AB	R	H	RBI		TE	XAS			AB	R	н	RBI	
LeMahieu 2b/ss	4	2	2	3		To	rres 3b			5	0	1	0	
Schimpf lf/1b	5	1	1	1		Tu	cker 2b			5	1	1	1	
Dean dh	5	1	1	0		Be	lt 1b			5	0	0	0	
Gibbs c	4	1	1	0		Мо	ldenhau	uer dh		3	2	3	2	
Mahtook cf	6	0	2	1		Sh	epherd	ph		0	0	0	0	
Mitchell rf	6	0	2	2		Lu	sson,Ke	. ph		1	0	0	0	
Ochinko 1b	3	0	1	0		Ru	рр с			4	0	0	0	
Landry pr/lf	0	1	0	0		Ke	yes rf			4	2	2	1	
Helenihi 3b	4	1	0	0		Lu	sson,Ky	. rf		1	0	0	0	
Nola ss	3	0	1	0		Lo	y ss			5	0	1	0	
Hanover ph/2b	2	0	0	0		Cla	ark lf			3	0	0	0	
						Ма	itland l	f		1	0	0	0	
						Ro	we cf			4	1	1	1	
TOTALS	42	7	11	7		TO	TALS			41	6	9	5	
	0	0	0	0	2	1	0	2	0	1	-	7	11	0
LSU 1							Ο	n	0	n				

LSU	IP	н	R	ER	BB	SO	TEXAS	IP	Н	R	ER	BB	SO
Coleman	6.0	9	6	6	0	6	Ruffin	5.2	5	3	3	1	10
Jones	1.0	0	0	0	0	1	Wood	2.2	3	2	2	1	2
Bertuccini	1.0	0	0	0	1	0	Jungmann	0.0	0	1	1	1	0
Ott	3.0	0	0	0	1	3	Dicharry	1.0	2	0	0	3	1
							Workman	12	1	1	1	2	2

Win - Ott (4-2). Loss - Workman, B. (3-4). Save - None. WP - Coleman(3); Dicharry, A. (4). HBP - by Ott (Maitland, T.). Umpires - HP: Tony Maners 1B: Perry Costello 2B: Steve Manders 3B: Jeff Henrichs Start: 6:11 pm Time: 4:09 Attendance: 23019 Coleman faced I batter in the 7H. Jungmann, L'faced 1 batter in the 9th.

### Texas 5, LSU 1 - June 23, 2009

ROSENBLATT	STADIUM,	OMAHA,	NEB.

TEXAS		AB	R	н	RBI		- 19	50			AB	R	н	RBI
Torres 3b		4	1	1	0		Le	Mahieu	2b		4	0	1	0
Tucker 2b		3	0	1	0		Sc	himpf 1	b		4	0	0	0
Belt 1b		4	0	2	1		De	ean dh			3	0	1	0
Moldenhauer dh		4	1	1	1		Gi	bbs c			4	0	1	0
Rupp c		3	1	2	0		M	ahtook o	f		4	0	0	0
Keyes rf		5	0	0	0		M	itchell r	f		3	1	1	0
Rowe cf		4	1	1	1		La	ndry lf			4	0	1	0
Clark lf		4	1	3	2		He	elenihi 3	b		3	0	0	0
Loy ss		4	0	1	0		No	ola ss			3	0	0	0
TOTALS		35	5	12	5		T	DTALS			32	1	5	0
Texas	1	1	3	0	0	0	0	0	0	-	5	12	3	
LSU	0	1	0	0	0	0	0	0	0	-	1	5	2	

E - Tucker, T.(8); Loy, B. 2(10); 6ibbs 2(7). DP - Texas 2; LSU 2. LOB - Texas 10; LSU 6. 2B - Rupp, C.(13); Rowe, C.(7). 3B - LeMahieu(4). HR -Moldenhauer(4); Clark, P.(3). HBP - Rupp, C... SH - Tucker, T.(9). SB - Loy, B.(9). CS - Torres, M.(2). Reached on CI - Tucker, T. TEXAS IP H R ER BB SO LSU IP H R ER BB SO

IP	н	R	ER	BB	SO	LSU	IP	н	R	ER	BB	SO
9.0	5	1	0	2	9	Ross	2.0	4	2	2	1	0
						Byrd	0.2	3	3	3	0	0
						Cain	3.1	3	0	0	3	4
						Bradshaw	3.0	2	0	0	0	0

Win - Jungmann, T. (11-3). Loss - Ross (6-8). Save - None. HBP - by Bradshaw (Rupp, C.). BK - Jungmann, T.(2)CI - Gibbs. Umpires - HP: Joe Burleson 1B: Steve Manders 2B: Jeff Henrichs 3B: Mark Chapman Start: 7:44 pm Time: 3:10 Attendance: 21871 Cain faced 2 batters in the 7th.

### LSU 11, Texas 4 - June 24, 2009 ROSENBLATT STADIUM, OMAHA, NEB.

Jungmann

LSU		AB	R	н	RBI		TEX	AS			AB	R	H	RBI	
LeMahieu 2b		4	1	2	0		Torr	es 3b			5	0	2	0	
McGhee 2b		0	0	0	0		Tuck	er 2b			5	1	2	0	
Schimpf lf		3	1	1	2		Belt	1b			4	1	0	0	
Landry lf		0	0	0	0		Molo	lenhau	er dh		4	0	1	0	
Dean dh		3	1	0	1		Luss	on,Ky.	pr		0	0	0	0	
Ochinko 1b		5	2	4	3		Rupp	) C			4	1	1	1	
Haydel 1b		0	0	0	0		Keye	es rf			3	1	1	2	
Mitchell rf		4	2	1	3		Row	e cf			4	0	1	0	
Pontiff rf		0	0	0	0		Clar	k lf			3	0	1	1	
Mahtook cf		5	1	1	1		Loy	SS			4	0	0	0	
Gibbs c		4	2	2	0										
Helenihi 3b		4	0	0	1										
Nola ss		4	1	1	0										
TOTALS		36	11	12	11		TOT	ALS			36	4	9	4	
LSU	3	1	0	0	0	5	0	1	1	-	11	12	0		
Texas	)	0	2	0	2	0	0	0	0	-	4	9	1		
E - Dicharry, A.(1). D	P - Tex	as 1. LO	B - LSU	6; Texa	s 12. 2B	- Mahtoo	k(8); N	ola(4); 1	Forres,	M.(11); 1	fucker, T	.(12). H	R - Och	inko(9);	
Mitchell(11); Keyes,	K.(9). H	IBP - Sc	himpf;	Dean 2;	Keyes, K	SH - Gi	bbs(2).	SF -Sch	nimpf(/	4); Helen	ihi(2). Sl	8 - Tuck	er, T.(1	3); Belt, I	B.(15).
LSU IF	•	H	R	ER	BB	SO	TE)	(AS		IP	H	R	ER	BB	SO
Ranaudo 5.	.1	8	4	4	5	4	Gre	en		2.0	5	4	4	0	1
Jones 1.	.2	0	0	0	0	2	Wo	rkman		3.0	2	2	1	1	2

Win - Ranaudo (12-3). Loss - Workman, B. (3-5). Save - None. WP - Dicharry, A.(5). HBP - by Green, C. (Dean); by Wood, A. (Schimpf); by Wood, A. (Mean); by Jones (Keyes, K.). PB - Rupp, C. (11). Umpires - HP: Perry Costello 1B: Jeff Henrichs 2B: Joe Burleson 3B: Tony Maners Start: 6:10 pm Time: 3:42 Attendance: 19966 Workman, B. faced 2 batters in the 6th. Wood, A. faced 2 batters in the 8th.

1 6

Dicharry

Shinaberry

Wood

Ruffin

02

1.1

1.1

0.2

0 0

Coleman

20 1 0 0

## **NCAA & SEC Statistical Champions**

131

157

# 188

	ICAA Individual L	eduers	RBI 1993	Todd Walker 1	02	5AVES 1991	Rick Green	e 14	1996
RUNS S		05	1993		02	1771	NICK GLEEN	C 14	1996
2017	Kramer Robertson	85	2000	•	06				1998
					00	LSU's	NCAA Team	Leaders	1770
	G AVERAGE	5.4	DOUBL		27				WINNING
2012	Raph Rhymes .43	31	2000	Brad Hawpe	36	HITS			2013
HOME R	UNS		TOTAL	BASES		1990	LSU	807	
1996		26	1993		14	2015	LSU	762	SHUTOU
2000		30							2014
2008	Matt Clark 2	28	WALK	5			SCORED	(	
			1987	Andy Galy	77	1993	LSU	603	
	SEC Individual Lea	dore	2009	DJ LeMahieu	96		SEC Team L	opdore	2009
LJU 5 J		iuci 5	2012	Raph Rhymes	100		IG AVERAGE		2013
	G AVERAGE					1990	LSU	.325	2015
2011	Mikie Mahtook	.383	RUNS	SCORED		1996	LSU	.318	
2011	Raph Rhymes	.431	1991	Lyle Mouton	78	2000	LSU	.340	RUNS SC
2012	Raph Rhymes	.451	1992	Todd Walker	72	2000	LSU	.318	1986
HOME R	UNS		1993	Todd Walker	85	2001	LSU	.333	1987
1964	Bob Stewart	7	1994	Todd Walker	77	2004	LSU	.333	1990
1964	Albert Belle	21	1996	Nathan Dunn	95	2015	L30	.314	1991
			2000	Mike Fontenot	93	HOME F	RUNS		1993
1988	Craig Cala	15	2003	Aaron Hill	68	1993	LSU	85	1996
1991	Gary Hymel	25	2003	Mason Katz	65	1993	LSU	85	2000
1993	Todd Walker	22	2012	Kramer Robertson	85		LSU	131	2000
1996	Eddy Furniss	26	2017			1996			2001
1997	Brandon Larson	*40	рітсн	NG WINS		1997	LSU	#188	2003
1998	Brad Cresse	29	1961	Allen Smith	10	1998	LSU	157	2004
2000	Brad Cresse	30	1961	Randy Wiles	8	2003	LSU	85	2008
2006	Quinn Stewart	23	1972	Pat Moock	10				2009
2008	Matt Clark	28				RBI			2012
2013	Mason Katz	16	1976	Paul Stefan	10	1987	LSU	434	
			1986	Stan Loewer	14	1990	LSU	515	SLUGGIN
RBI			1989	Curtis Leskanic	15	1991	LSU	488	1990
1987	Craig Faulkner	69	1990	Paul Byrd	17	1993	LSU	527	1993
1988	Craig Cala	75	1991	Chad Ogea	14	1995	LSU	457	1995
1989	Wes Grisham	85	1992	Lloyd Peever	14	1996	LSU	583	1996
1991	Gary Hymel	79	1996	Eddie Yarnall	11	1997	LSU	* 632	2000
1992	Todd Walker	76	1999	Kurt Ainsworth	13	2000	LSU	598	2001
1993	Todd Walker	102	2001	Lane Mestepey	11	2001	LSU	514	2004
1996	Eddy Furniss	106	2008	Jared Bradford	10	2003	LSU	477	
1997	Brandon Larson	*118	2009	Louis Coleman	14	2004	LSU	473	ERA
1998	Brad Cresse	90	2012	Kevin Gausman	12	2008	LSU	488	1987
2000	Brad Cresse	106				2009	LSU	532	1989
2001	Todd Linden	76	ERA			2012	LSU	368	1996
2013	Mason Katz	70	1961	Allen Smith	1.34				1998
2010	Mason Matz	70	1966	Bruce Baudier	0.88	TRIPLE	S		2002
TRIPLES	c		1970	Rick Farizo	* 0.21	1987	LSU	18	2009
	Chip Moses	5	1980	Don Schneider	1.38	1988	LSU	19	
1981 1983	Mark Howie	7	1986	Barry Manuel	2.37	1989	LSU	26	STRIKEO
			1993	Brett Laxton	1.98	1990	LSU	27	1985
1989	Wes Grisham	6	2002	Lane Mestepey	2.59	1993	LSU	37	1987
1990	Rich Cordani	6	2002	Louis Coleman	2.93	2008	LSU	28	1988
1995	Mike Klostermeyer	6	2014	Aaron Nola	1.47	2009	LSU	19	1989
2008	Ryan Schimpf	7				2010	LSU	24	1990
2013	Alex Bregman	7	STRIK	EOUTS PITCHED					1991
DO			1972	Randy Wiles	116	DOUBL	ES		1996
DOUBLE			1972	Paul Stefan	73	1990	LSU	156	1997
1986	Jeff Yurtin	24				1991	LSU	138	
1994	Russ Johnson	26	1976	Paul Stefan	83	1993	LSU	152	
2000	Brad Hawpe	36	1983	Cal Santarelli	91	2000	LSU	*194	2000
2003	Aaron Hill	27	1986	Mark Guthrie	122	2000	LSU	174	2003
			1988	Russ Springer	156	2003	LSU	147	2009
STOLEN	BASES		1989	Ben McDonald	* 202	2007	LSU	128	2012
1972	Mike Sonderegger	19	1991	Chad Ogea	140	2013	L30	120	
1975	Larry Wright	25	1995	Scott Schultz	150	STOL F	N BASES		FIELDING
1987	Rob Hartwig	42	1999	Kurt Ainsworth	157	1987	LSU	156	1995
2011	Mikie Mahtook	29	2009	Anthony Ranaudo	159	2009	LSU	114	2009
2015	Alex Bregman	38	2012	Kevin Gausman	135				2012
2016	Jake Fraley	28	2013	Aaron Nola	122	2015	LSU	130	2013
	•		2014	Aaron Nola	134	HITS			
HITS						1986	LSU	696	* - SEC Re
1961	John Bailey	32							
1989	Wes Grisham	106				1990	LSU	807	
1990	Wes Grisham	100				1993	LSU	737	
1992	Todd Walker	100				2000	LSU	864	
1993	Todd Walker	109	1			2001	LSU	754	
1993	Brandon Larson	109	1			2003	LSU	777	
						200/	1 511		

013	LSU	57-11 (.838)
<b>HUT(</b> 014	DUTS PIT LSU	<b>CHED</b> 17
009	LSU	783
013	LSU	722
D15	LSU	762
UNS 986	SCORED	E/0
786 787	LSU LSU	542 509
987 990	LSU	509
990 991	LSU	587
791 793	LSU	603
773 796	LSU	648
,,,, ,,,,,,,,,,,,,,,,,,,,,,,,,,,,,,,,,	LSU	652
DO1	LSU	574
003	LSU	524
004	LSU	515
008	LSU	538
009	LSU	575
D12	LSU	397
LUGO	ING PER	CENTAGE
990	LSU	.486
993	LSU	.511
995	LSU	.491
996	LSU	.558
000	LSU	.542
001	LSU	.508
004	LSU	.506
RA		
987	LSU	3.07
989 207	LSU	3.50
996 998	LSU	3.38
	LSU	4.38
002 009	LSU LSU	3.42
107	L30	4.01
TRIK	EOUTS PI	TCHED
985	LSU	442
987	LSU	552
988	LSU	519
989	LSU	621
990	LSU	555
991	LSU	626
996	LSU	633
997	LSU	681
998	LSU	646
000	LSU	574

ENTAGE .970 .974		
	.970	
	.974	
	.980	
	.980	

515

679

573

SEC Record | # - NCAA Record

2018 BASEBALL OFFICIAL YEARBOOK

LSU

791

2004

## **All-Time Statistical Leaders**

### HITS Season

1.	110	Brandon Larson (289 AB) 1997
2.	109	Todd Walker (276 AB) 1993
3.	106	Wes Grisham (291 AB) 1989
	106	Brad Cresse (273 AB) 2000
	106	J.C. Holt (270 AB) 2004
6.	104	Brad Hawpe (287 AB) 2000
	104	Alex Bregman (282 AB) 2013
8.	103	Mike Fontenot (292 AB) 2000
9.	102	Sean Barker (267 AB) 2002
10	. 101	Todd Walker (257 AB) 1994

### Career

1. 352	Eddy Furniss (948 AB) 1995-98
2. 332	Blake Dean (989 AB) 2007-10
3. 327	Jason Williams (1019 AB) 1993-96
4. 310	Todd Walker (783 AB) 1992-94
5. 307	Blair Barbier (1000 AB) 1997-2000
6. 284	Ryan Patterson (805 AB) 2003-05
7. 279	Blake Gill (883 AB) 2002-05
8. 278	Tookie Johnson (900 AB) 1988-91
9. 273	Brad Cresse (842 AB) 1997-2000
10.272	Tyler Hanover (873 AB) 2009-12

### RUNS

### Season 1.95 Nathan Dunn (257 AB) 1996 2. 93 Mike Fontenot (292 AB) 2000 3.85 Todd Walker (276 AB) 1993 Eddy Furniss (236 AB) 1998 Kramer Robertson (290 AB) 2017 5.83 Russ Johnson (259 AB) 1993 6. 82 Brandon Larson (289 AB) 1997 Blair Barbier (252 AB) 1997 8.79 Jason Williams (268 AB) 1996 9.78 Lyle Mouton (248 AB) 1991 10.77 Todd Walker (257 AB) 1994 Eddy Furniss (259 AB) 1997

### Career

1. 270	Jason Williams (1019 AB) 1993-96
2. 261	Eddy Furniss (948 AB) 1995-98
3. 260	Blair Barbier (1000 AB) 1997-2000
4. 234	Todd Walker (783 AB) 1992-94
5. 223	Blake Dean (989 AB) 2007-10
6. 216	Russ Johnson (733 AB) 1992-94
7. 211	Tookie Johnson (900 AB) 1988-91
8. 206	Armando Rios (568 AB) 1991-93
9. 205	Brad Cresse (842 AB) 1997-2000
10.203	Rvan Patterson (805 AB) 2003-05

### **RUNS BATTED IN**

	Season	
	1. 118	Brandon Larson (289 AB) 1997
	2. 106	Brad Cresse (273 AB) 2000
	3. 103	Eddy Furniss (238 AB) 1996
	4. 102	Todd Walker (276 AB) 1993
	5.90	Brad Cresse (232 AB) 1998
	6.85	Wes Grisham (291 AB) 1989
_	7.84	Trey McClure (240 AB) 1998
	84	Brad Hawpe (287 AB) 2000
	9.82	Jeff Leaumont (257 AB) 1999
	10.81	Nathan Dunn (257 AB) 1996
	Career	
	1. 308	Eddy Furniss (948 AB) 1995-98
	2, 260	Blake Dean (989 AB) 2007-10

2. 260	Blake Dean (989 AB) 2007-10
3. 257	Brad Cresse (842 AB) 1997-2000
4. 246	Todd Walker (783 AB) 1992-94
5. 202	Trey McClure (778 AB) 1996-99
6. 199	Blair Barbier (1000 AB) 1997-2000
7. 185	Clay Harris (771 AB) 2002-05
8. 182	Chad Cooley (824 AB) 1993-96
9. 181	Russ Johnson (733 AB) 1992-94
10.180	Mason Katz (718 AB) 2010-13

BATTING	BATTING AVERAGE				
(Min. 2 at	bats per team game)				
Season					
1431	Raph Rhymes (100-for-232) 2012				
2410	Russ Johnson (96-for-234) 1994				
3403	Eddy Furniss (95-for-236) 1998				
4400	Todd Walker (100-for-250) 1992				
5395	Todd Walker (109-for-276) 1993				
	Mike Nunnally (32-for-81) 1971				
7393	Todd Walker (101-for-257) 1994				
	J.C. Holt (106-for-270) 2004				
9390	Gene Murphy (23-for-59) 1951				
10388	Al White (38-for-98) 1958				
	Brad Cresse (106-for-273) 2000				
	Micah Gibbs (95-for-245) 2010				
Career					

Career	
1396	Todd Walker (310-for-783) 1992-94
2373	Raph Rhymes (261-for-700) 2011-13
3372	Sean Barker (129-for-347) 2001-02
4371	Eddy Furniss (352-for-948) 1995-98
5367	Russ Johnson (269-for-733) 1992-94
6362	Wes Grisham (206-for-569) 1989-90
7353	Mark Cooper (101-for-286) 1983-84
	Lyle Mouton (149-for-422) 1990-91
	Ryan Patterson (284-for-805) 2003-05
10351	Brad Hawpe (142-for-404) 1999-00
11350	Jeff Yurtin (138-for-394) 1985-86
	J.C. Holt (240-for-686) 2002-04

### DOUBLES Saacar

Season	
1.36	Brad Hawpe (287 AB) 2000
2. 27	Eddy Furniss (236 AB) 1998
	Aaron Hill (265 AB) 2003
4.26	Russ Johnson (234 AB) 1994
	Wes Grisham (291 AB) 1989
6. 25	Eddy Furniss (259 AB) 1997
	Bryan Moore (241 AB) 2001
8.24	Chad Cooley (260 AB) 1995
	Jeff Yurtin (216 AB) 1986
10.23	Craig Cala (264 AB) 1989
	Wes Grisham (278 AB) 1990
	Keith Osik (268 AB) 1990
	Rich Cordani (273 AB) 1990
	Johnny Tellechea (262 AB) 1991
	Todd Walker (257 AB) 1994
	Blair Barbier (252 AB) 1997
	Ryan Patterson (293 AB) 2004
	Nick Stavinoha (257 AB) 2005
	Ryan Patterson (249 AB) 2005

Career

1.87	Eddy Furniss (948 AB) 1995-1998
2.66	Ryan Patterson (805 AB) 2003-05
3. 63	Blake Dean (989 AB) 2007-10
4.62	Blair Barbier (1000 AB) 1997-2000
5.61	Todd Walker (783 AB) 1992-94
6.60	Russ Johnson (733 AB) 1992-94
	Chad Cooley (824 AB) 1993-96
8.59	Jason Williams (1019 AB) 1993-96
9.56	Alex Bregman (786 AB) 2013-15
10.52	Clay Harris (771 AB) 2002-05
52	Mason Katz (718 AB) 2010-13



### Infielder Tookie Johnson (1988-91)

### TRIPLES Saacar

Season	
1.11	Todd Walker (276 AB) 1993
2.8	Roger Sigler (59 AB) 1954
3.7	Mark Howie (162 AB) 1983
	Ryan Schimpf (250 AB) 2008
	Alex Bregman (282 AB) 2013
5.6	John Morse (189 AB) 1983
	Manny Mantrana (172 AB) 1984
	Wes Grisham (291 AB) 1989
	Rich Cordani (273 AB) 1990
	Mike Neal (213 AB) 1993
	Mike Klostermeyer (235 AB) 1995
	J.C. Holt (192 AB) 2002
	Leon Landry (240 AB) 2010
	Jake Fraley (267 AB) 2016
Career	
1.15	Todd Walker (783 AB) 1992-94
2.12	Mikie Mahtook (631 AB) 2009-11
	Jake Fraley (613 AB) 2014-16
4.11	Tony Toups (372 AB) 1973-76
	John Morse (369 AB) 1982-83
	Mark Howie (419 AB) 1982-84
	Albert Belle (585 AB) 1985-87
	J.C. Holt (686 AB) 2002-04
	Leon Landry (624 AB) 2008-10
10.10	Mike Saab (518 AB) 1980-83
	Wes Grisham (569 AB) 1989-90

Russ Johnson (733 AB) 1992-94 Blake Gill (883 AB) 2002-05 Bruce Sprowl (612 AB) 2003-06 Ryan Schimpf (619 AB) 2007-09 Alex Bregman (786 AB) 2013-15 Andrew Stevenson (569 AB) 2013-15

### **HOME RUNS**

Season	
1.40	Brandon Larson (289 AB) 1997
2.30	Brad Cresse (273 AB) 2000
3. 29	Brad Cresse (232 AB) 1998
4. 28	Eddy Furniss (236 AB) 1998
	Matt Clark (227 AB) 2008
6. 27	Trey McClure (240 AB) 1998
7.26	Eddy Furniss (238 AB) 1996
8. 25	Gary Hymel (245 AB) 1991
9.23	Quinn Stewart (223 AB) 2006
10. 22	Todd Walker (276 AB) 1993
	Justin Bowles (232 AB) 1996
	Mike Koerner (273 AB) 1997
	Ryan Schimpf (262 AB) 2009
Career	
1.80	Eddy Furniss (948 AB) 1995-98
0 70	D I C

2.78	Brad Cresse (842 AB) 1	997-2000

- 3. 59 Trey McClure (778 AB) 1996-99
- 4.56 Blake Dean (989 AB) 2007-10
- 5.52 Todd Walker (783 AB) 1992-94
- 6.50 Ryan Patterson (805 AB) 2003-05
- 7.49 Albert Belle (585 AB) 1985-87
- 8.46 Blair Barbier (1000 AB) 1997-2000
- 9.40 Mike Koerner (671 AB) 1995-97
  - Brandon Larson (289 AB) 1997

* BOLD TYPE INDICATES SEC RECORDS

RECORDS

## All-Time Statistical Leaders

### **TOTAL BASES**

I VIAE DAGES		
Season		
1. 250	Brandon Larson (289 AB) 1997	
2. 217	Brad Cresse (273 AB) 2000	
3. 214	Todd Walker (276 AB) 1993	
4. 212	Eddy Furniss (236 AB) 1998	
5. 201	Wes Grisham (291 AB) 1989	
6. 190	Eddy Furniss (238 AB) 1996	
7. 184	Mike Koerner (273 AB) 1997	
8. 182	Nathan Dunn (257 AB) 1996	
9. 181	Russ Johnson (234 AB) 1994	
10. 180	Todd Walker (257 AB) 1994	
Career		
1. 689	Eddy Furniss (948 AB) 1995-98	
2. 575	Blake Dean (989 AB) 2007-10	
3. 557	Todd Walker (783 AB) 1992-94	
4. 556	Brad Cresse (842 AB) 1997-2000	
5. 517	Blair Barbier (1000 AB) 1997-2000	
6. 510	Ryan Patterson (805 AB) 2003-05	
7. 470	Jason Williams (1019 AB) 1993-96	
8. 461	Trey McClure (778 AB) 1996-99	
9. 445	Russ Johnson (733 AB) 1992-94	

- 9. 445 Russ Johnson (733 AB) 1992-94
- 10.419 Chad Cooley (824 AB) 1993-96

### **STOLEN BASES**

1. 42 Rob Hartwig (67 games) 1987 2. 38 Alex Bregman (66 games) 2015 3. 36 Jared Mitchell (67 games) 2009 4. 34 Jeff Reboulet (56 games) 1985 5. 33 Ron Lim (66 games) 1989 6. 31 Rob Hartwig (54 games) 1986 7. 29 Mikie Mahtook (56 games) 2011 8. 28 Josh Dalton (67 games) 1998 28 Jake Fraley (66 games) 2016 10.26 Russ Johnson (66 games) 1994 Andrew Stevenson (62 games) 2015 26

### Career

1. 73	Rob Hartwig (121 games) 1986-87
2.70	Jared Mitchell (174 games) 2007-09
3. 67	Larry Wright (174 games) 1975-78
4. 66	Alex Bregman (196 games) 2013-15
5. 61	Russ Johnson (200 games) 1992-94
6. 60	Mikie Mahtook (180 games) 2009-11
7.59	Jake Fraley (173 games) 2014-16
8. 58	Jeff Reboulet (125 games) 1985-86
9.57	Ron Lim (132 games) 1989-90
10. 53	3 Chad Cooley (235 games) 1993-96

### WALKS RECEIVED

Season
--------

- 1.
   77
   Andy Galy (221 AB) 1987

   2.
   72
   Eddy Furniss (236 AB) 1998

   3.
   67
   Russ Johnson (234 AB) 1994
- Russ Johnson (259 AB) 1993
- 5. 64 Armando Rios (235 AB) 1993
- 6. 62 Mike Bianco (249 AB) 1989
- 7. 60 Craig Cala (264 AB) 1989
- 8. 58 Eddy Furniss (259 AB) 1997 9. 57 Trey McClure (229 AB) 1999 Ryan Theriot (275 AB) 2000
- Jared Mitchell (226 AB) 2009

Career		
1. 191	Eddy Furniss (948 AB) 1995-98	
2. 164	Jason Williams (1019 AB) 1993-96	
3. 163	Russ Johnson (733 AB) 1992-94	
	Trey McClure (778 AB) 1996-99	
5. 157	Blair Barbier (1000 AB) 1997-2000	
	Ryan Theriot (783 AB) 1999-2001	
7.148	Blake Dean (989 AB) 2007-10	
8. 145	Andy Galy (491 AB) 1985-88	
9. 144	Steve Bollman (554 AB) 1975-79	
10.143	Armando Rios (568 AB) 1991-93	

IU. 143 Armando Rios (568 AB) 1991-93

### PITCHING VICTORIES Season

- 1. 17 Paul Byrd (29 App) 1990
- 2. 15 Curtis Leskanic (29 App) 1989
- Brian Tallet (25 App) 2000 4. 14 Louis Coleman (25 App) 2009 Patrick Coogan (25 App) 1997 Lloyd Peever (17 App) 1992 Ben McDonald (26 App) 1989 Stan Loewer (28 App) 1986 Chad Ogea (23 App) 1990 Chad Ogea (25 App) 1991

### Career

1.	39	Jared Poche' (2014-17)
2	38	Scott Schultz (1992-95)

- 3. 36 Lane Mestepey (2001-05)
- 4. 33 Stan Loewer (1984-87)
- 5. 31 Paul Byrd (1989-91)
- 6. 30 Pat Moock (1972-75)
  - Chad Ogea (1989-91) Mike Sirotka (1990-93)
  - Aaron Nola (2012-14)
- 10. 29 Ben McDonald (1987-89) Louis Coleman (2006-09)

### EARNED RUN AVERAGE Season

- Season

   1. 0.21
   Rick Farizo (1 ER, 41.2 IP) 1970

   2. 0.49
   Hunter Newman (2 ER, 36.2 IP) 2015

   3. 1.10
   Bruce Baudier (6 ER, 49 IP) 1966

   4. 1.16
   Chris Cotton (6 ER, 46.2 IP) 2013
- 5. 1.33 Tom Barfield (4 ER, 27 IP) 1954
- 6. 1.34 Mike Tullier (9 ER, 60.1 IP) 1968
- 7. 1.35 Allen Smith (12 ER, 80 IP) 1961
- 8. 1.38 Don Schneider (8 ER, 52.1 IP) 1980
- 9. 1.44 Rick Farizo (8 ER, 50 IP) 1968
- 10.1.47 Aaron Nola (19 ER, 116.1 IP) 2014

### Career

oui	COL	
1.	1.70	Bruce Baudier (23 ER, 121.1 IP) 1966-67

- 2. 1.82 Allen Smith (48 ER, 237.1 IP) 1960-62
- 3. 1.83 Hunter Newman (26 ER, 128.0 IP) 2013-17
- 4. 2.05 Dick Hicks (30 ER, 131.2 IP) 1967-68
- 5. 2.09 Rick Farizo (27 ER, 116.1 IP) 1968-71
- 2.09 Aaron Nola (77 ER, 332 IP) 2012-14
- 7.
   2.17
   Paul Stefan (87 ER, 277.1 IP) 1975-77
- 8. 2.26 Chris Cotton (32 ER, 127.1 IP) 2010-13
- 9. 2.36 Steve George (41 ER, 156.1 IP) 1962-64
- 7.
   2.30
   Steve George (41 ER, 156.11P) 1782-84

   10.
   2.41
   Randy Wiles (77 ER, 287 IP) 1970-73
- 0. 2.41 Randy Wites (77 ER, 207 IF) 1770-75

## STRIKEOUTS

Season	
1. 202	Ben McDonald (152.1 IP) 1989
2. 159	Anthony Ranaudo (124.1 IP) 2009
3. 158	Doug Thompson (124.1 IP) 1997
4. 157	Kurt Ainsworth (130.1 IP) 1999
5. 156	Eddie Yarnall (124.2 IP) 1996
	Russell Springer (119 IP) 1988
7. 150	Scott Schultz (117 IP) 1995
150	Alex Lange (124.1 IP) 2017
9.144	Patrick Coogan (125 IP) 1997
	Ben McDonald (118.2 IP) 1988
Career	
1. 409	Scott Schultz (398 IP) 1992-95
2. 406	Alex Lange (350 IP) 2015-17
2. 373	Ben McDonald (308.2 IP) 1987-89
3. 345	Aaron Nola (332 IP) 2012-14
4. 326	Mike Sirotka (372 IP) 1990-93

5. 319 Paul Bvrd (333.2 IP) 1989-91

- 6. 317
   Stan Loewer (344 IP) 1984-87

   7. 313
   Mark Guthrie (319.1 IP) 1984-87
- Russell Springer (252 IP) 1987-89

   9. 310
   Randy Wiles (287 IP) 1970-73
- 10. 303 Louis Coleman (311.2 IP) 2006-09
  - 1. 303 Louis Coleman (311.2 IP) 2006-09



Pitcher Lane Mestepey (2001-05)

### STRIKEOUTS PER NINE INNINGS Season

00000		
1. 14.3	3 Russell Springer (68 SO, 42.2 IP) 1987	
2. 13.0	5 Eddie Yarnall (87 SO, 60 IP) 1995	
3. 12.4	1 Nick Rumbelow (34 S0, 24.2 IP) 2012	
4. 12.3	4 Matty Ott (69 S0, 50.1 IP) 2009	
5. 12.3	1 Zack Hess (83 SO, 60.2 IP) 2017	
6. 12.1	8 Randy Keisler (135 S0, 99.2 IP) 1998	
7. 12.0	3 Nick Goody (45 S0, 33.2 IP) 2012	
8. 11.9	1 Ben McDonald (202 SO, 152.2 IP) 1989	
9. 11.8	D Russell Springer (156 SO, 119 IP)1988	
10. 11.6	6 Billy Sadler (57 SO, 44 IP) 2003	

### Career

1.	11.88	Eddie Yarnall (260 SO, 197 IP) 1994-96
2.	11.18	Russell Springer (313 SO, 252 IP) 1987-89
3.	11.13	Kurt Ainsworth (171 S0, 138.1 IP) 1998-99
4.	11.00	Barry Manuel (165 SO, 135 IP) 1985-87
5.	10.87	Ben McDonald (373 SO, 308.2 IP) 1987-89
6.	10.82	Anthony Ranaudo (226 SO, 188 IP) 2008-10
7.	10.64	Patrick Coogan (266 SO, 225 IP) 1995-97
8.	10.44	Alex Lange (406 SO, 350 IP) 2015-17
8.	10.35	Doug Thompson (282 SO, 245.1 IP) 1997-98
9.	10.17	Matty Ott (136 SO, 120.1 IP) 2009-11
10.	10.07	Jake Tompkins (171 S0, 152.2 IP) 2002-03

### * BOLD TYPE INDICATES SEC RECORDS

## Year-by-Year Statistical Leaders

- 6		IN I	IC
	(U	IN.	r
	_		

RUNS	5	
YEAR	NAME, POS.	RUNS
1948	Buddy Coleman, lf	19
1949	Bob Meador, of	14
1950 1951	Sinclair Kouns, 1b Billy Hanna, ss	11 14
1952	Al Doggett, If	17
	Jerry Marchand, c	17
1953	Irvin DeLatte, lf	18
1954	Paul Zinser, 3b	15
1955	Tommy Virgets, 2b Darryl Whitty, cf-3b	17 17
1956	Don Hover, of	15
1957	Al White, 2b	11
1958	Al White, 2b	28
1959 1960	Ronnie Johnston, cf	33
1960	George Nattin, lf John Bailey, cf	20 21
1962	Tommy Demont, 3b	17
1963	Gene Achord, cf	23
1964	Pat Screen, If	16
1965 1966	Sterling Abernathy, cf Lyndon Morris, 1b-2b	8 12
1967	Steve Ogin, 1b-lf,p	12
1968	Ron Hunt, ss	17
1969	Craig Burns, cf	13
1970	Mike Moock, 2b	22
1971	Mike Sonderegger, If	23
1972 1973	Mike Miley, ss Mike Miley, ss	27 22
1974	Mike Miley, ss	19
1975	Steve Frank, 1b	41
1976	Larry Wright, cf	27
	Tony Toups, ss	27
	Steve Bollman, 2b	27
1977 1978	Steve Bollman, 2b	24 23
1978	Larry Wright, cf Bobby Mariano, 3b	23 39
1980	Chip Moses, ss	29
1981	Jeff Harrell, lf-1b	48
1982	Ken Mulshenock, dh	41
1983	John Morse, lf	38
100/	Mike Saab, rf	38
1984 1985	Tim Schneider, 3b Jeff Reboulet, ss	43 58
1986	Jeff Reboulet, ss	63
	Albert Belle, of	63
	Jim Bowie, 1b	63
1987	Jack Voigt, of	63
1988	Andy Galy, 2b	58
1989 1990	Craig Cala, rf Tim Clark, rf	71 70
1991	Lyle Mouton, rf	78
1992	Todd Walker, 2b	72
1993	Todd Walker, 2b	85
1994	Todd Walker, 2b	77
1995 <b>1996</b>	Warren Morris, 2b	70
1996	Nathan Dunn, 3b Brandon Larson, ss	<b>95</b> 82
1777	Eddy Furniss, 1b	82
1998	Eddy Furniss, 1b	85
1999	Blair Barbier, 3b	66
2000	Mike Fontenot, 2b	93
2001	Ryan Theriot, ss	67 57
2002 2003	Matt Heath, lf Aaron Hill, ss	68
2003	J.C. Holt, cf	71
2005	Ryan Patterson, lf	74
2006	Quinn Stewart, rf	50
2007 2008	Jared Mitchell, cf	41
2008	Blake Dean, of/dh Ryan Schimpf, inf/of	62 73
2010	Mikie Mahtook, of	68
2011	Mikie Mahtook, of	61
2012	Mason Katz, 1b/of	65
2013	Alex Bregman, ss	59
2014 2015	Sean McMullen, of	44 59
2015	Alex Bregman, ss Jake Fraley, of	59 61
	Kramer Robertson, ss	61
2017	Kramer Robertson, ss	
* - als	so NCAA leader	
HITS		
YEAR	NAME, POS.	HITS
1948	Bill Michaelis, If	30
1949	Lee Hedges, ss-of	20
1950	Luther Payer, 3b	20
1951	Billy Hanna, ss	24
1952 1953	Al Doggett, If	22
1953	Jerry Marchand, c Roger Sigler, p-lf	26 21
1955	Roger Sigler, p-of	24

1961	John Bailey, cf	32
1962	Bobby Theriot, rf	30
1963	Bobby Cotten, rf	30
1964	Bob Stewart, 1b	26
	Joe Moock, ss	26
1965	Harry Morel, 3b	22
1966	Bob Leake, ss-3b	22 22
1967	Jack Achord, 2b Tom Giles, c	22
1968	Ron Hunt, ss	34
1969	Phil Lewis, 3b	30
1970	Mike Moock, 2b	40
1971	Craig Burns, cf	42
1972	Mike Miley, ss	40
1973	Gerald Keigley, 3b	27
	Mike Miley, ss	27
1974	Randy Aldridge, If	32
1975 1976	Steve Frank, 1b	62
1976	Larry Wright, cf Kenny Klug, 3b	47 38
1978	Tim Wadsworth, c-1b-dr	
1979	Duane Dewey, c	64
1980	Chip Moses, ss	46
	Tony Lonero, c	46
1981	Chip Moses, 2b	70
1982	Ken Mulshenock, dh	37
	Chris Brandt, ss	37
1983	John Morse, lf	67
1984	Tim Sossamon, rf	58
1985	Marty Lanoux, 3b	76
1986	Jim Bowie, 1b	88
1987 1988	Craig Faulkner, c	82
1988 1989	Rich Vasquez, cf <b>Wes Grisham, dh</b>	68 106
1990	Wes Grisham, If	100
1991	Lyle Mouton, rf	88
1992	Todd Walker, 2b	100
1993	Todd Walker, 2b	109
1994	Todd Walker, 2b	101
1995	Warren Morris, 2b	93
1996	Nathan Dunn, 3b	92
1997	Brandon Larson, ss	110
1998	Eddy Furniss, 1b	95
1999	Jeff Leaumont, 1b	88
2000	Brad Cresse, c	106 94
2001 2002	Ryan Theriot, ss Sean Barker, rf	94 102
2002	Aaron Hill, ss	95
2005		
2004		1116
2004 2005	J.C. Holt, cf Nick Stavinoha. rf	106 95
2004 2005 2006	J.C. Holt, cr Nick Stavinoha, rf J.T. Wise, 2b	
2005	Nick Stavinoha, rf	95
2005 2006	Nick Stavinoha, rf J.T. Wise, 2b Blake Dean, of Blake Dean, of/dh	95 66 65 95
2005 2006 2007 2008 <b>2009</b>	Nick Stavinoha, rf J.T. Wise, 2b Blake Dean, of Blake Dean, of/dh <b>DJ LeMahieu, inf</b>	95 66 65 95 <b>96</b>
2005 2006 2007 2008 <b>2009</b> 2010	Nick Stavinoha, rf J.T. Wise, 2b Blake Dean, of Blake Dean, of/dh <b>DJ LeMahieu, inf</b> Micah Gibbs, c	95 66 65 95 <b>96</b> 95
2005 2006 2007 2008 <b>2009</b> 2010 2011	Nick Stavinoha, rf J.T. Wise, 2b Blake Dean, of Blake Dean, of/dh <b>DJ LeMahieu, inf</b> Micah Gibbs, c Raph Rhymes, dh	95 66 65 95 95 95 77
2005 2006 2007 2008 <b>2009</b> 2010 2011 <b>2012</b>	Nick Stavinoha, rf J.T. Wise, 2b Blake Dean, of Blake Dean, of/dh <b>DJ LeMahieu, inf</b> Micah Gibbs, c Raph Rhymes, dh <b>Raph Rhymes, lf</b>	95 66 95 <b>96</b> 95 77 <b>100</b>
2005 2006 2007 2008 <b>2009</b> 2010 2011 <b>2012</b> 2013	Nick Stavinoha, rf J.T. Wise, 2b Blake Dean, of Blake Dean, of/dh <b>DJ LeMahieu, inf</b> Micah Gibbs, c Raph Rhymes, dh <b>Raph Rhymes, lf</b> Alex Bregman, ss	95 66 95 95 95 77 100 104
2005 2006 2007 2008 <b>2009</b> 2010 2011 <b>2012</b> 2013 2014	Nick Stavinoha, rf J.T. Wise, 2b Blake Dean, of Blake Dean, of/dh <b>DJ LeMahieu, inf</b> Micah Gibbs, c Raph Rhymes, dh Raph Rhymes, lf Alex Bregman, ss Alex Bregman, ss	95 66 95 95 95 77 100 104 77
2005 2006 2007 2008 <b>2009</b> 2010 2011 <b>2012</b> 2013 2014 2015	Nick Stavinoha, rf J.T. Wise, 2b Blake Dean, of Blake Dean, of/dh <b>DJ LeMahieu, inf</b> Micah Gibbs, c Raph Rhymes, dh <b>Raph Rhymes, lf</b> Alex Bregman, ss Alex Bregman, ss Chris Chinea, 1b	95 66 95 95 95 77 100 104 77 88
2005 2006 2007 2008 <b>2009</b> 2010 2011 <b>2012</b> 2013 2014 2015 2016	Nick Stavinoha, rf J.T. Wise, 2b Blake Dean, of Blake Dean, of/dh <b>DJ LeMahieu, inf</b> Micah Gibbs, c Raph Rhymes, dh <b>Raph Rhymes, lf</b> Alex Bregman, ss Alex Bregman, ss Chris Chinea, 1b Antoine Duplantis	95 66 95 95 77 100 104 77 88 89
2005 2006 2007 2008 <b>2009</b> 2010 2011 <b>2012</b> 2013 2014 2015	Nick Stavinoha, rf J.T. Wise, 2b Blake Dean, of Blake Dean, of/dh <b>DJ LeMahieu, inf</b> Micah Gibbs, c Raph Rhymes, dh <b>Raph Rhymes, lf</b> Alex Bregman, ss Alex Bregman, ss Chris Chinea, 1b	95 66 95 95 95 77 100 104 77 88
2005 2006 2007 2008 <b>2009</b> 2010 2011 <b>2012</b> 2013 2014 2015 2016 2017 <b>DOUE</b>	Nick Stavinoha, rf J.T. Wise, 2b Blake Dean, of Blake Dean, of/dh <b>DJ LeMahieu, inf</b> Micah Gibbs, c Raph Rhymes, dh <b>Raph Rhymes</b> , dh <b>Raph Rhymes</b> , dh Alex Bregman, ss Alex Bregman, ss Chris Chinea, 1b Antoine Duplantis Antoine Duplantis BLES	95 66 95 95 77 100 104 77 88 89 90
2005 2006 2007 2008 2009 2010 2011 2012 2013 2014 2015 2016 2017 DOUE YEAR	Nick Stavinoha, rf J.T. Wise, 2b Blake Dean, of Blake Dean, of/dh <b>DJ LeMahieu, inf</b> Micah Gibbs, c Raph Rhymes, dh <b>Raph Rhymes, lf</b> Alex Bregman, ss Alex Bregman, ss Alex Bregman, ss Chris Chinea, 1b Antoine Duplantis Antoine Duplantis Antoine Duplantis	95 66 65 95 95 77 100 104 77 88 89 90
2005 2006 2007 2008 <b>2009</b> 2010 2011 <b>2012</b> 2013 2014 2015 2016 2017 <b>DOUE</b>	Nick Stavinoha, rf J.T. Wise, 2b Blake Dean, of Blake Dean, of/dh <b>DJ LeMahieu, inf</b> Micah Gibbs, c Raph Rhymes, dh <b>Raph Rhymes, lf</b> Alex Bregman, ss Chris Chinea, 1b Antoine Duplantis Antoine Duplantis Antoine Duplantis SLES NAME, POS. DOUE Gene Murphy, c	95 66 65 95 95 77 100 104 77 88 89 90 8LES 2
2005 2006 2007 2008 <b>2009</b> 2010 2011 <b>2012</b> 2013 2014 2015 2016 2017 <b>DOUE</b> YEAR 1948	Nick Stavinoha, rf J.T. Wise, 2b Blake Dean, of Blake Dean, of/dh <b>DJ LeMahieu, inf</b> Micah Gibbs, c Raph Rhymes, dh <b>Raph Rhymes, dh</b> <b>Raph Rhymes, dh</b> Alex Bregman, ss Alex Bregman, ss DUBE Mather Destantion Gene Murphy, c Jim Lindsey, 1b	95 66 65 95 95 77 100 104 77 88 89 90 8LES 2 2
2005 2006 2007 2008 <b>2009</b> 2010 2011 2012 2013 2014 2015 2016 2017 <b>DOUE</b> YEAR 1948	Nick Stavinoha, rf J.T. Wise, 2b Blake Dean, of Blake Dean, of/dh <b>DJ LeMahieu, inf</b> Micah Gibbs, c Raph Rhymes, dh <b>Raph Rhymes, lf</b> Alex Bregman, ss Alex Bregman, ss Data Bregman, ss Alex Bre	95 66 65 95 95 77 100 104 77 88 89 90 8LES 2 2 2 2
2005 2006 2007 2008 <b>2009</b> 2010 2011 <b>2012</b> 2013 2014 2015 2016 2017 <b>DOUE</b> YEAR 1948 1949 1950	Nick Stavinoha, rf J.T. Wise, 2b Blake Dean, of Blake Dean, of <b>J LeMahieu, inf</b> Micah Gibbs, c Raph Rhymes, dh Raph Rhymes, dh Alex Bregman, ss Alex Bregman, ss Chris Chinea, 1b Antoine Duplantis Antoine Duplantis Antoine Duplantis SLES NAME, POS. DOUE Gene Murphy, c Jim Lindsey, 1b Lee Hedges, ss-of Bob Meador, of	95 66 65 95 95 77 100 104 77 88 89 90 8LES 2 2 2 2 2 2 2
2005 2006 2007 2008 2009 2010 2011 2012 2013 2014 2015 2016 2017 <b>DOUE</b> YEAR 1948 1949 1950 1951	Nick Stavinoha, rf J.T. Wise, 2b Blake Dean, of Blake Dean, of/dh <b>DJ LeMahieu, inf</b> Micah Gibbs, c Raph Rhymes, dh <b>Raph Rhymes, dh</b> <b>Raph Rhymes, tf</b> Alex Bregman, ss Chris Chinea, 1b Antoine Duplantis Antoine Duplantis Antoine Duplantis SLES NAME, POS. Gene Murphy, c Jim Lindsey, 1b Lee Hedges, ss-of Bob Meador, of Gene Murphy, c	95 66 65 95 95 77 100 104 77 88 89 90 8LES 2 2 2 2 2 2 2 7
2005 2006 2007 2008 <b>2009</b> 2010 2011 <b>2012</b> 2013 2014 2015 2016 2017 <b>DOUE</b> YEAR 1948 1949 1950 1951	Nick Stavinoha, rf J.T. Wise, 2b Blake Dean, of Blake Dean, of/dh <b>DJ LeMahieu, inf</b> Micah Gibbs, c Raph Rhymes, dh <b>Raph Rhymes, dh</b> <b>Raph Rhymes, dh</b> Alex Bregman, ss Alex Bregman, ss Alex Bregman, ss Chris Chinea, 1b Antoine Duplantis Antoine Duplantis Antoine Duplantis BLES NAME, POS. Gene Murphy, c Jim Lindsey, 1b Lee Hedges, ss-of Bob Meador, of Gene Murphy, c Al Doggett, lf	95 66 65 95 95 77 100 104 77 88 89 90 8 8 89 90 8 8 89 2 2 2 2 2 2 3
2005 2006 2007 2008 2009 2010 2011 2012 2013 2014 2015 2016 2017 2016 2017 <b>DOUE</b> YEAR 1948 1950 1951 1952	Nick Stavinoha, rf J.T. Wise, 2b Blake Dean, of Blake Dean, of <b>J LeMahieu, inf</b> Micah Gibbs, c Raph Rhymes, dh Raph Rhymes, dh Alex Bregman, ss Alex Bregman, ss Alex Bregman, ss Chris Chinea, 1b Antoine Duplantis Antoine Duplantis SLES NAME, POS. DOUE Gene Murphy, c Jim Lindsey, 1b Lee Hedges, ss-of Bob Meador, of Gene Murphy, c Al Doggett, ff Al Doggett, of	95 66 65 95 95 77 100 104 77 88 89 90 8 8 89 90 8 8 89 2 2 2 2 2 2 2 3 4
2005 2006 2007 2008 <b>2009</b> 2010 2011 <b>2012</b> 2013 2014 2015 2016 2017 <b>DOUE</b> YEAR 1948 1949 1950 1951	Nick Stavinoha, rf J.T. Wise, 2b Blake Dean, of Blake Dean, of/dh <b>DJ LeMahieu, inf</b> Micah Gibbs, c Raph Rhymes, dh <b>Raph Rhymes, dh</b> <b>Raph Rhymes, dh</b> Alex Bregman, ss Alex Bregman, ss Alex Bregman, ss Chris Chinea, 1b Antoine Duplantis Antoine Duplantis Antoine Duplantis BLES NAME, POS. Gene Murphy, c Jim Lindsey, 1b Lee Hedges, ss-of Bob Meador, of Gene Murphy, c Al Doggett, lf	95 66 65 95 95 77 100 104 77 88 89 90 8 8 89 90 8 8 89 2 2 2 2 2 2 3
2005 2006 2007 2008 <b>2009</b> 2010 2011 <b>2012</b> 2013 2014 2015 2016 2017 <b>DOUE</b> <b>YEAR</b> 1949 1950 1951 1952 1953	Nick Stavinoha, rf J.T. Wise, 2b Blake Dean, of Blake Dean, of/dh <b>DJ LeMahieu, inf</b> Micah Gibbs, c Raph Rhymes, dh <b>Raph Rhymes, dh</b> <b>Raph Rhymes, df</b> Alex Bregman, ss Chris Chinea, 1b Antoine Duplantis Antoine Duplantis Antoine Duplantis SLES NAME, POS. Gene Murphy, c Jim Lindsey, 1b Lee Hedges, ss-of Bob Meador, of Gene Murphy, c Al Doggett, If Al Doggett, If Al Doggett, of Irv Delatte, 1b	95 66 65 95 95 77 100 104 77 88 89 90 8LES 2 2 2 2 2 2 2 2 7 3 3 4 4
2005 2006 2007 2008 <b>2009</b> 2010 2011 <b>2012</b> 2013 2014 2015 2016 2017 <b>DOUE</b> YEAR 1948 1949 1950 1951 1952 1953 1954	Nick Stavinoha, rf J.T. Wise, 2b Blake Dean, of Blake Dean, of/dh <b>DJ LeMahieu, inf</b> Micah Gibbs, c Raph Rhymes, dh <b>Raph Rhymes, dh</b> <b>Raph Rhymes, dh</b> Alex Bregman, ss Chris Chinea, 1b Antoine Duplantis Antoine Duplantis BLES NAME, POS. Gene Murphy, c Jim Lindsey, 1b Lee Hedges, ss-of Bob Meador, of Gene Murphy, c Al Doggett, ff Al Doggett, of Irv Delatte, 1b Irv Delatte, 1b	95 66 65 95 95 77 100 104 77 88 89 90 8LES 2 2 2 2 2 2 2 2 2 7 3 3 4 4 4 4
2005 2006 2007 2008 <b>2009</b> 2010 2011 <b>2012</b> 2013 2014 2015 2016 2017 <b>DOUE</b> <b>YEAR</b> 1948 1949 1950 1951 1952 1953 1954 1955	Nick Stavinoha, rf J.T. Wise, 2b Blake Dean, of Blake Dean, of/dh <b>DJ LeMahieu, inf</b> Micah Gibbs, c Raph Rhymes, dh <b>Raph Rhymes,</b> dh <b>Raph Rhymes,</b> df Alex Bregman, ss Chris Chinea, 1b Antoine Duplantis Antoine Duplantis Antoine Duplantis Antoine Duplantis Cene Murphy, c Jim Lindsey, 1b Lee Hedges, ss-of Bob Meador, of Gene Murphy, c Al Doggett, If Al Doggett, If Al Doggett, If Al Doggett, If Irv Delatte, 1b Irv Delatte, 1b Irv Delatte, 1b Irv Delatte, 1b Al White, 2b Ronnie Johnston, cf	95 66 65 95 95 97 77 100 104 77 77 100 104 77 88 89 90 8 88 2 2 2 2 2 2 2 2 2 7 3 3 4 4 4 4 4 5
2005 2006 2007 2008 <b>2009</b> 2010 2011 <b>2012</b> 2013 2014 2015 2016 2017 <b>DOUE</b> YEAR 1948 1949 1950 1951 1955 1956 1957 1958	Nick Stavinoha, rf J.T. Wise, 2b Blake Dean, of Blake Dean, of <b>JLeMahieu, inf</b> Micah Gibbs, c Raph Rhymes, dh <b>Raph Rhymes, dh</b> <b>Raph Rhymes, dh</b> <b>Raph Rhymes, dh</b> Alex Bregman, ss Alex Bregman, ss Chris Chinea, 1b Antoine Duplantis Antoine Duplantis Antoine Duplantis <b>BLES</b> <b>NAME, POS.</b> <b>DOUE</b> Gene Murphy, c Jim Lindsey, 1b Lee Hedges, ss-of Bob Meador, of Gene Murphy, c Al Doggett, If Al Doggett, If Al Doggett, of Irv Delatte, 1b Irv Delatte, 1b Irv Delatte, 1b Don Hover, of Al White, 2b Ronnie Johnston, cf	95 66 65 95 97 77 100 77 100 77 100 77 88 89 90 8 88 2 2 2 2 2 2 2 2 2 2 2 3 4 4 4 4 4 4 5 6
2005 2006 2007 2008 <b>2009</b> 2010 2011 <b>2012</b> 2013 2014 2015 2016 2017 <b>DUE</b> <b>YEAR</b> 1949 1950 1951 1952 1955 1956 1957 1958 1957 1958	Nick Stavinoha, rf J.T. Wise, 2b Blake Dean, of Blake Dean, of DJ LeMahieu, inf Micah Gibbs, c Raph Rhymes, dh Raph Rhymes, dh Alex Bregman, ss Chris Chinea, 1b Antoine Duplantis Antoine Duplantis Antoine Duplantis SLES NAME, POS. DOUE Gene Murphy, c Jim Lindsey, 1b Lee Hedges, ss-of Bob Meador, of Gene Murphy, c Al Doggett, df Irv Delatte, 1b Irv Delatte, 1b Irv Delatte, 1b Irv Delatte, 1b Don Hover, of Al White, 2b Ronnie Johnston, cf Ronnie Johnston, cf Billy Barfield, cf	95 666 65 95 96 97 77 70 100 104 777 88 89 90 104 777 88 89 90 8 <b>LES</b> 2 2 2 2 2 2 2 2 2 3 4 4 4 4 4 4 5 5 777 77
2005 2006 2007 2008 <b>2009</b> 2010 2011 <b>2012</b> 2013 2014 2015 2016 2017 <b>DOUE</b> <b>YEAR</b> 1949 1950 1951 1952 1953 1954 1955 1956 1957 1958 1959 1950 1950 1951	Nick Stavinoha, rf J.T. Wise, 2b Blake Dean, of Blake Dean, of/dh <b>DJ LeMahieu, inf</b> Micah Gibbs, c Raph Rhymes, dh <b>Raph Rhymes, dh</b> <b>Raph Rhymes, dh</b> <b>Raph Rhymes, dh</b> Alex Bregman, ss Chris Chinea, 1b Antoine Duplantis Antoine Duplantis Antoine Duplantis Antoine Duplantis Cene Murphy, c Jim Lindsey, 1b Lee Hedges, ss-of Bob Meador, of Gene Murphy, c Al Doggett, If Al Doggett, If Al Doggett, If Al Doggett, If Al Doggett, If Irv Delatte, 1b Irv Delatte, 1b Irv Delatte, 1b Irv Delatte, 1b Irv Delatte, 1b Al White, 2b Ronnie Johnston, cf Billy Barfield, cf Hadley Smith, If	95 666 65 95 97 95 777 100 104 777 88 99 90 104 777 88 99 90 8 89 90 8 89 90 8 89 90 8 89 5 77 77 5 5 5 5 5 5 77 77 5 5 5 5 5 5
2005 2006 2007 2008 <b>2009</b> 2010 2011 <b>2012</b> 2013 2014 2015 2016 2017 <b>DOUE</b> YEAR 1948 1949 1950 1951 1955 1956 1955 1956 1957 1958 1959 1959 1960 1961	Nick Stavinoha, rf J.T. Wise, 2b Blake Dean, of Blake Dean, of/dh DJ LeMahieu, inf Micah Gibbs, c Raph Rhymes, dh Raph Rhymes, dh Raph Rhymes, dh Alex Bregman, ss Chris Chinea, 1b Antoine Duplantis Antoine Duplantis Antoine Duplantis BLES NAME, POS. Gene Murphy, c Jim Lindsey, 1b Lee Hedges, ss-of Bob Meador, of Gene Murphy, c Al Doggett, ff Al Doggett, ff Al Doggett, ff Irv Delatte, 1b Irv Delatte, 1b Irv Delatte, 1b Don Hover, of Al White, 2b Ronnie Johnston, cf Ronnie Johnston, cf Billy Barfield, cf Hadtey Smith, lf Bobby Theriot, fr	95 66 65 95 97 95 777 100 104 777 88 99 90 104 777 88 99 90 8 104 22 22 22 22 77 3 4 4 4 4 4 4 4 4 5 5 5 5 5 5 5 5 5 5 5
2005 2006 2007 2008 <b>2009</b> 2010 2011 <b>2012</b> 2013 2014 2015 2016 2017 <b>DOUE</b> <b>YEAR</b> 1949 1950 1951 1952 1953 1954 1955 1956 1957 1958 1959 1950 1950 1951	Nick Stavinoha, rf J.T. Wise, 2b Blake Dean, of Blake Dean, of/ Blake Dean, of/ Blake Dean, of/dh <b>DJ LeMahieu, inf</b> Micah Gibbs, c Raph Rhymes, dh Raph Rhymes, dh Raph Rhymes, dh Alex Bregman, ss Chris Chinea, 1b Antoine Duplantis Antoine Duplantis Antoine Duplantis Antoine Duplantis SLES NAME, POS. DOUE Gene Murphy, c Jim Lindsey, 1b Lee Hedges, ss-of Bob Meador, of Gene Murphy, c Al Doggett, ff Al Doggett, ff Al Doggett, ff Al Doggett, of Irv Delatte, 1b Don Hover, of Al White, 2b Ronnie Johnston, cf Ronnie Johnston, cf Bolby Barfield, cf Hadley Smith, lf Bobby Theriot, fr Gene Achord, cf	95 66 65 95 96 95 777 100 104 777 88 88 990 90 8LES 2 2 2 2 2 2 2 2 2 2 3 4 4 4 4 4 4 5 6 6 7 5 5 6 6
2005 2006 2007 2008 <b>2009</b> 2010 2011 <b>2012</b> 2013 2014 2015 2016 2017 <b>DOUE</b> YEAR 1949 1950 1951 1952 1955 1956 1957 1958 1959 1950 1961 1962 1963	Nick Stavinoha, rf J.T. Wise, 2b Blake Dean, of Blake Dean, of/dh <b>DJ LeMahieu, inf</b> Micah Gibbs, c Raph Rhymes, dh <b>Raph Rhymes, dh</b> <b>Raph Rhymes, df</b> Alex Bregman, ss Chris Chinea, 1b Antoine Duplantis Antoine Duplantis Antoine Duplantis Antoine Duplantis Cene Murphy, c Jim Lindsey, 1b Lee Hedges, ss-of Bob Meador, of Gene Murphy, c Al Doggett, If Al Doggett, If Al Doggett, If Al Doggett, of Irv Delatte, 1b Irv Delatte, 1b Irv Delatte, 1b Irv Delatte, 1b Don Hover, of Al White, 2b Ronnie Johnston, cf Ronnie Johnston, cf Billy Barrield, cf Hadley Smith, If Bobby Theriot, fr Gene Achord, cf	95 66 65 95 95 777 100 104 777 88 89 90 104 88 90 8 88 90 8 88 90 8 88 89 90 8 88 89 90 8 88 89 90 8 88 89 90 80 80 80 80 80 80 80 80 80 80 80 80 80
2005 2006 2007 2008 <b>2009</b> 2010 2011 <b>2012</b> 2013 2014 2015 2016 2017 <b>DOUE</b> <b>YEAR</b> 1948 1949 1950 1951 1955 1956 1955 1956 1955 1958 1959 1960 1961	Nick Stavinoha, rf J.T. Wise, 2b Blake Dean, of Blake Dean, of/dh <b>DJ LeMahieu, inf</b> Micah Gibbs, c Raph Rhymes, dh <b>Raph Rhymes,</b> dh <b>Raph Rhymes,</b> dh Alex Bregman, ss Chris Chinea, 1b Antoine Duplantis Antoine Duplantis Antoine Duplantis Antoine Duplantis Cene Murphy, c Jim Lindsey, 1b Lee Hedges, ss-of Bob Meador, of Gene Murphy, c Al Doggett, If Al Doggett, If Bobhy Chrein, ff Gene Achord, cf Bobby Cotten, rf Harry Morel, 3b	95 66 65 95 96 95 777 100 104 777 88 89 90 5 5 2 2 2 2 2 2 2 2 2 2 2 7 3 4 4 4 4 4 4 4 5 5 5 5 6 6 5 5 5 5 5 5 5
2005 2006 2007 2008 <b>2009</b> 2010 2011 <b>2012</b> 2013 2014 2015 2016 2017 <b>DOUE</b> YEAR 1949 1950 1951 1952 1955 1956 1957 1958 1959 1950 1961 1962 1963	Nick Stavinoha, rf J.T. Wise, 2b Blake Dean, of Blake Dean, of/dh <b>DJ LeMahieu, inf</b> Micah Gibbs, c Raph Rhymes, dh <b>Raph Rhymes, dh</b> <b>Raph Rhymes, df</b> Alex Bregman, ss Chris Chinea, 1b Antoine Duplantis Antoine Duplantis Antoine Duplantis Antoine Duplantis Cene Murphy, c Jim Lindsey, 1b Lee Hedges, ss-of Bob Meador, of Gene Murphy, c Al Doggett, If Al Doggett, If Al Doggett, If Al Doggett, of Irv Delatte, 1b Irv Delatte, 1b Irv Delatte, 1b Irv Delatte, 1b Don Hover, of Al White, 2b Ronnie Johnston, cf Ronnie Johnston, cf Billy Barrield, cf Hadley Smith, If Bobby Theriot, fr Gene Achord, cf	95 66 65 95 95 777 100 104 777 88 89 90 104 88 90 8 88 90 8 88 90 8 88 89 90 8 88 89 90 8 88 89 90 8 88 89 90 80 80 80 80 80 80 80 80 80 80 80 80 80
2005 2006 2007 2008 <b>2009</b> 2010 2011 <b>2012</b> 2013 2014 2015 2016 2016 2016 2016 2016 2016 2016 2016	Nick Stavinoha, rf J.T. Wise, 2b Blake Dean, of Blake Dean, of/dh <b>DJ LeMahieu, inf</b> Micah Gibbs, c Raph Rhymes, dh <b>Raph Rhymes, dh</b> <b>Raph Rhymes, dh</b> Alex Bregman, ss Chris Chinea, 1b Antoine Duplantis Antoine Duplantis Antoine Duplantis Antoine Duplantis Cene Murphy, c Jim Lindsey, 1b Lee Hedges, ss-of Bob Meador, of Gene Murphy, c Al Doggett, lf Al Doggett, lf Al Doggett, lf Al Doggett, et Irv Delatte, 1b Irv Delatte, 1b Irv Delatte, 1b Irv Delatte, 1b Don Hover, of Al White, 2b Ronnie Johnston, cf Ronnie Johnston, cf Billy Barrield, cf Hadley Smith, lf Bobby Theriot, fr Gene Achord, cf Bobby Cotten, rf Harry Morel, 3b six players Lyndon Morris, If-2b	95 66 65 95 96 95 777 100 104 177 88 89 90 51 22 22 22 22 22 22 22 22 22 22 7 3 4 4 4 4 4 4 4 4 4 5 5 5 5 5 5 5 5 5 5
2005 2006 2007 2008 <b>2009</b> 2010 2011 <b>2012</b> 2013 2014 2015 2016 2017 <b>DUER</b> 1950 1951 1952 1955 1956 1955 1956 1957 1958 1957 1958 1957 1958 1957 1958 1957 1958 1957 1958 1957 1958 1957 1958 1957 1958 1957 1958 1957 1958 1957 1958 1957 1958 1957 1958 1957 1958 1957 1958 1957 1958 1957 1958 1957 1958 1957 1958 1957 1958 1957 1958 1957 1958 1957 1958 1957 1958 1957 1958 1957 1958 1957 1958 1957 1956 1956 1966	Nick Stavinoha, rf J.T. Wise, 2b Blake Dean, of Blake Dean, of Blake Dean, of/dh <b>DJ LeMahieu, inf</b> Micah Gibbs, c Raph Rhymes, dh Raph Rhymes, dh Alex Bregman, ss Alex Bregman, ss Alex Bregman, ss Alex Bregman, ss Chris Chinea, 1b Antoine Duplantis Antoine Duplantis SLES NAME, POS. DOUE Gene Murphy, c Jim Lindsey, 1b Lee Hedges, ss-of Bob Meador, of Gene Murphy, c Al Doggett, ff Al Doggett, ff Al Doggett, ff Al Doggett, ff Al Doggett, ff Al Doggett, ff Al Doggett, ff Bob Meador, of Gene Murphy, c Al Doggett, ff Hary Delatte, 1b Irv Delatte, 1b Irv Delatte, 1b Irv Delatte, 1b Irv Delatte, 1b Irv Delatte, 1b Bon Hover, of Al White, 2b Ronnie Johnston, cf Bobby Theriot, ff Gene Achord, cf Bobby Theriot, fr Gene Achord, cf Bobby Cotten, rf Harry Morel, 3b six players	95 66 65 95 95 97 77 100 104 77 88 89 90 90 8LES 2 2 2 2 2 2 2 2 2 7 3 4 4 4 4 4 4 5 5 5 5 6 6 5 5 2 6 6 5 5 96 8 95 777 1004 905 905 905 905 905 905 905 905 905 905
2005 2006 2007 2008 <b>2009</b> 2010 2011 <b>2012</b> 2013 2014 2015 2016 2017 <b>DUE</b> YEAR 1949 1950 1951 1955 1956 1955 1956 1957 1958 1957 1958 1957 1958 1957 1958 1957 1958 1957 1958 1957 1958 1957 1958 1957 1960 1961 1961 1962	Nick Stavinoha, rf J.T. Wise, 2b Blake Dean, of Blake Dean, of/dh <b>DJ LeMahieu, inf</b> Micah Gibbs, c Raph Rhymes, dh Raph Rhymes, dh Alex Bregman, ss Chris Chinea, 1b Antoine Duplantis Antoine Duplantis Antoine Duplantis Antoine Duplantis BLES NAME, POS. DOUE Gene Murphy, c Jim Lindsey, 1b Lee Hedges, ss-of Bob Meador, of Gene Murphy, c Al Doggett, If Al Doggett, If Al Doggett, If Al Doggett, If Al Doggett, of Irv Delatte, 1b Don Hover, of Al Notie, 2b Ronnie Johnston, cf Ronnie Johnston, cf Billy Barfield, cf Hadley Smith, If Bobby Theriot, fr Gene Achord, cf Bobby Cotten, rf Harry Morel, 3b six players Lyndon Morris, If-2b Steve Ogin, 1b-If-p Bob Leake, rf	95 66 65 95 95 97 77 100 104 77 88 90 90 5 5 6 6 5 5 6 6 5 5 6 6 5 5 6 6 5 5 90 90 90 90 90 90 90 90 90 90 90 90 90
2005 2006 2007 2008 <b>2009</b> 2010 2011 <b>2012</b> 2013 2014 2015 2016 2017 <b>DOUE</b> <b>YEAR</b> 1958 1955 1956 1957 1958 1959 1960 1951 1952 1953 1954 1955 1956 1957 1958 1959 1960 1961 1963	Nick Stavinoha, rf J.T. Wise, 2b Blake Dean, of Blake Dean, of/dh <b>DJ LeMahieu, inf</b> Micah Gibbs, c Raph Rhymes, dh <b>Raph Rhymes, dh</b> <b>Raph Rhymes, dh</b> <b>Raph Rhymes, dh</b> <b>Raph Rhymes, dh</b> Alex Bregman, ss Chris Chinea, 1b Antoine Duplantis Antoine Duplantis Antoine Duplantis Antoine Duplantis Antoine Duplantis MAME, POS. Gene Murphy, c Jim Lindsey, 1b Lee Hedges, ss-of Bob Meador, of Gene Murphy, c Al Doggett, If Al Doggett, of Irv Delatte, 1b Don Hover, of Al White, 2b Ronnie Johnston, cf Ronnie Johnston, cf Billy Barfield, cf Hadley Smith, If Bobby Theriot, fr Gene Achord, cf Bobby Cotten, rf Harry Morel, 3b six players Lyndon Morris, If-2b Steve Ogin, 1b-If-p Bob Leake, rf	95 66 65 97 97 <b>100</b> 104 77 889 90 <b>5LES</b> 2 2 2 2 2 7 3 4 4 4 4 5 6 6 5 2 6 9 8 6 7 5 5 5 6 6 6 5 7 8 6 7 7 5 5 7 6 6 7 7 5 5 7 6 6 7 7 5 5 7 6 6 7 7 5 7 7 7 7
2005 2006 2007 2008 <b>2009</b> 2010 2011 <b>2012</b> 2013 2014 2015 2016 2017 <b>DUE</b> YEAR 1949 1950 1951 1955 1956 1955 1956 1957 1958 1957 1958 1957 1958 1957 1958 1957 1958 1957 1958 1957 1958 1957 1958 1957 1960 1961 1961 1962	Nick Stavinoha, rf J.T. Wise, 2b Blake Dean, of Blake Dean, of Blake Dean, of/h <b>DJ LeMahieu, inf</b> Micah Gibbs, c Raph Rhymes, dh Raph Rhymes, dh Alex Bregman, ss Alex Bregman, ss Alex Bregman, ss Chris Chinea, 1b Antoine Duplantis Antoine Duplantis SLES NAME, POS. DOUE Gene Murphy, c Jim Lindsey, 1b Lee Hedges, ss-of Bob Meador, of Gene Murphy, c Jim Lindsey, 1b Lee Hedges, ss-of Bob Meador, of Gene Murphy, c Al Doggett, ff Al Doggett, ff Al Doggett, ff Al Doggett, ff Al Doggett, ff Bob Meador, of Ronnie Johnston, cf Ronnie Johnston, cf Billy Barfield, cf Hadley Smith, lf Bobby Theriot, fr Gene Achord, cf Bobby Cotten, rf Harry Morei, 1b Six players Lyndon Morris, lf-2b Steve Ogin, 1b-lf-p Bob Leake, cf Tom Giles, c Bill Bright, rf Craig Burns, cf	95 66 65 95 95 97 77 <b>100</b> 104 77 88 99 90 <b>31</b> 6 <b>4</b> 5 5 5 6 6 5 2 2 6 9 8 8 9 77 77 77 70 77 77 70 77 77 70 77 77 70 77 77
2005 2006 2007 2008 <b>2009</b> 2010 2011 <b>2012</b> 2013 2014 2015 2016 2017 <b>POLE</b> <b>YEAR</b> 1949 1950 1951 1952 1953 1954 1955 1956 1957 1958 1957 1958 1957 1958 1957 1958 1957 1964 1964 1964 1967 1964 1967 1968	Nick Stavinoha, rf J.T. Wise, 2b Blake Dean, of Blake Dean, of DJ LeMahieu, inf Micah Gibbs, c Raph Rhymes, dh Raph Rhymes, dh Alex Bregman, ss Alex Bregman, ss Chris Chinea, 1b Antoine Duplantis Antoine Duplantis Antoine Duplantis Antoine Duplantis Chris Chinea, 1b Antoine Duplantis Antoine Duplantis BLES NAME, POS. DOUE Gene Murphy, c Jim Lindsey, 1b Lee Hedges, ss-of Bob Meador, of Gene Murphy, c Al Doggett, ff Al Doggett, ff Al Doggett, ff Al Doggett, of Irv Delatte, 1b Irv Delatte, 1b Bob Meador, of Bohby Cotten, rf Hadry Smith, If Bobby Chen, ff Harry Morel, 3b six players Lyndon Morris, If-2b Steve Ogin, 1b-If-p Bob Leake, rf Tom Giles, c Bill Bright, rf Craig Burns, cf	95 66 65 97 97 <b>7100</b> 104 77 7 <b>88</b> 89 90 <b>3LES</b> 2 2 2 2 7 7 3 4 4 4 4 4 5 6 7 7 5 5 6 6 6 5 2 6 6 9 8 8 6 7 7 7 7
2005 2006 2007 2008 <b>2009</b> 2010 2011 <b>2012</b> 2013 2014 2015 2016 2017 <b>DOUE</b> <b>YEAR</b> 1949 1950 1951 1952 1953 1954 1955 1956 1957 1958 1959 1960 1961 1962 1963 1964 1966 1967 1968 1969 1970	Nick Stavinoha, rf J.T. Wise, 2b Blake Dean, of Blake Dean, of/dh <b>DJ LeMahieu, inf</b> Micah Gibbs, c Raph Rhymes, dh <b>Raph Rhymes, dh</b> <b>Raph Rhymes, df</b> Alex Bregman, ss Chris Chinea, 1b Antoine Duplantis Antoine Duplantis Antoine Duplantis Antoine Duplantis Cene Murphy, c Jim Lindsey, 1b Lee Hedges, ss-of Bob Meador, of Gene Murphy, c Al Doggett, lf Al Doggett, lf Al Doggett, lf Al Doggett, df Al Doggett, df Al Doggett, df Al Doggett, df Al Doggett, ff Al Doggett, ff Al Doggett, ff Al Doggett, ff Bob Meador, of Gene Aurphy, c Al Doggett, ff Bob Meador, of Bon Hover, of Al White, 2b Ronnie Johnston, cf Ronnie Johnston, cf Billy Barrield, cf Hadley Smith, lf Bobby Theriot, fr Gene Achord, cf Bobby Cotten, rf Harry Morel, 3b six players Lyndon Morris, lf-2b Steve Ogin, 1b-lf-p Bob Leake, rf Craig Burns, cf Mike Sonderegger, lf Gerald Keigley, ss	95 66 6 59 96 695 977 100 104 77 88 89 90 8 6 7 7 3 4 4 4 4 4 5 6 6 7 5 5 5 6 6 6 5 2 6 9 8 6 7 7 7 9
2005 2006 2007 2008 <b>2009</b> 2010 2011 <b>2012</b> 2013 2014 2015 2016 2017 <b>DOUE</b> <b>YEAR</b> 1949 1950 1951 1952 1953 1954 1955 1956 1955 1956 1955 1956 1957 1963 1964 1963 1964 1965 1966 1967 1968 1969 1970 1971	Nick Stavinoha, rf J.T. Wise, 2b Blake Dean, of Blake Dean, of Blake Dean, of/dh <b>DJ LeMahieu, inf</b> Micah Gibbs, c Raph Rhymes, dh Raph Rhymes, dh Raph Rhymes, dh Alex Bregman, ss Alex Bregman, ss Chris Chinea, 1b Antoine Duplantis Antoine Duplantis Antoine Duplantis SLES NAME, POS. DOUE Gene Murphy, c Jim Lindsey, 1b Lee Hedges, ss-of Bob Meador, of Gene Murphy, c Jim Lindsey, 1b Lee Hedges, ss-of Bob Meador, of Gene Murphy, c Al Doggett, of Irv Delatte, 1b Irv Delatte, 1b Boh Morer, of Al White, 2b Ronnie Johnston, cf Bolby Sorten, rf Hadley Smith, If Bobby Theriot, fr Gene Achord, cf Bobby Cotten, rf Harry Morel, 3b six players Lyndon Morris, If-2b Steve Ogin, 1b-If-p Bob Leake, rf Tom Giles, c Bill Bright, rf Coraig Burns, cf Mike Sonderegger, If Gerald Keigley, s	95 66 95 95 95 97 77 100 104 88 99 90 104 88 99 90 104 88 99 90 8 8 89 90 8 8 89 90 8 8 89 90 8 8 89 90 8 8 89 90 8 8 8 95 8 95
2005 2006 2007 2008 <b>2009</b> 2010 2011 <b>2012</b> 2013 2014 2015 2016 2017 <b>POLO</b> <b>YEAR</b> 1948 1950 1951 1955 1956 1957 1958 1955 1956 1957 1958 1955 1956 1961 1963 1964 1965 1966 1967 1968 1969 1970 1971	Nick Stavinoha, rf J.T. Wise, 2b Blake Dean, of Blake Dean, of Blake Dean, of/h <b>DJ LeMahieu, inf</b> Micah Gibbs, c Raph Rhymes, dh Raph Rhymes, dh Alex Bregman, ss Alex Bregman, ss Chris Chinea, 1b Antoine Duplantis Antoine Duplantis Antoine Duplantis S <b>LES</b> NAME, POS. DOUE Gene Murphy, c Jim Lindsey, 1b Lee Hedges, ss-of Bob Meador, of Gene Murphy, c Al Doggett, ff Al Doggett, ff Al Doggett, ff Al Doggett, of Irv Delatte, 1b Irv Delatte, 1b Irv Delatte, 1b Irv Delatte, 1b Don Hover, of Al White, 2b Ronnie Johnston, cf Ronnie Johnston, cf Bolby Catten, rf Bobby Cher, ff Harry Morel, 3b six players Lyndon Morris, If-2b Steve Ogin, 1b-If-p Bob Leake, rf Tom Giles, c Bill Bright, rf Craig Burns, cf Mike Sonderegger, If Gerad Keigley, ss Steve Frank, of-1b	95 66 65 95 96 95 97 100 104 77 88 89 90 107 78 88 90 90 5 5 6 6 5 5 5 6 6 5 5 5 5 6 6 5 77 77 77 90 88 90 90 5 77 77 77 88 89 90 5 5 5 5 5 5 5 6 6 5 5 5 5 5 5 5 5 5 5
2005 2006 2007 2008 <b>2009</b> 2010 2011 <b>2012</b> 2013 2014 2015 2016 2017 <b>DOUE</b> YEAR 1949 1950 1951 1952 1955 1956 1957 1958 1957 1958 1957 1958 1959 1960 1961 1962 1963 1964 1966 1967 1968 1969 1970 1971	Nick Stavinoha, rf J.T. Wise, 2b Blake Dean, of Blake Dean, of/dh <b>DJ LeMahieu, inf</b> Micah Gibbs, c Raph Rhymes, dh <b>Raph Rhymes</b> , dh <b>Raph Rhymes</b> , gh Alex Bregman, ss Chris Chinea, 1b Antoine Duplantis Antoine Duplantis Antoine Duplantis Antoine Duplantis Cene Murphy, c Jim Lindsey, 1b Lee Hedges, ss-of Bob Meador, of Gene Murphy, c Jim Lindsey, 1b Lee Hedges, ss-of Bob Meador, of Gene Murphy, c Al Doggett, If Al Doggett, If Al Doggett, If Al Doggett, of Irv Delatte, 1b Irv Delatte, 1b Irv Delatte, 1b Don Hover, of Al Doggett, of Bob Meador, of Ronnie Johnston, cf Ronnie Johnston, cf Billy Barfield, cf Hadley Smith, If Bobby Theriot, fr Gene Achord, cf Bobby Cotten, rf Harry Morel, 3b six players Lyndon Morris, If-2b Steve Ogin, 1b-If-p Bob Leake, rf Craig Burns, cf Mike Sonderegger, If Gerald Keigley, ss Steve Frank, of-1b Mike Miley, ss	95 66 95 95 95 97 100 104 77 88 89 90 5 88 90 90 5 88 90 90 5 5 5 6 6 5 5 5 6 6 5 7 7 7 7 7 7 88 89 90 89 5 5 5 6 89 5 5 5 5 5 5 5 5 5 5 5 5 5 5 5 5 5 5
2005 2006 2007 2008 <b>2009</b> 2010 2011 <b>2012</b> 2013 2014 2015 2016 2017 <b>POLO</b> <b>YEAR</b> 1948 1950 1951 1955 1956 1957 1958 1955 1956 1957 1958 1955 1956 1961 1963 1964 1965 1966 1967 1968 1969 1970 1971	Nick Stavinoha, rf J.T. Wise, 2b Blake Dean, of Blake Dean, of Blake Dean, of/h <b>DJ LeMahieu, inf</b> Micah Gibbs, c Raph Rhymes, dh Raph Rhymes, dh Alex Bregman, ss Alex Bregman, ss Chris Chinea, 1b Antoine Duplantis Antoine Duplantis Antoine Duplantis S <b>LES</b> NAME, POS. DOUE Gene Murphy, c Jim Lindsey, 1b Lee Hedges, ss-of Bob Meador, of Gene Murphy, c Al Doggett, ff Al Doggett, ff Al Doggett, ff Al Doggett, of Irv Delatte, 1b Irv Delatte, 1b Irv Delatte, 1b Irv Delatte, 1b Don Hover, of Al White, 2b Ronnie Johnston, cf Ronnie Johnston, cf Bolby Catten, rf Bobby Cher, ff Harry Morel, 3b six players Lyndon Morris, If-2b Steve Ogin, 1b-If-p Bob Leake, rf Tom Giles, c Bill Bright, rf Craig Burns, cf Mike Sonderegger, If Gerad Keigley, ss Steve Frank, of-1b	95 66 65 95 96 95 97 100 104 77 88 89 90 107 78 88 90 90 5 5 6 6 5 5 5 6 6 5 5 5 5 6 6 5 77 77 77 90 88 90 90 5 77 77 77 88 89 90 5 5 5 5 5 5 5 6 6 5 5 5 5 5 5 5 5 5 5

1977	Larry Wright, cf	7
	Kevin Neromi, rf	7
1978	Tim Wadsworth, c-1b-dh	8
1979	Pete Almaguer, 2b	14
1980	Tony Lonero, c	12
1981	Andy Petrone, 3b	12
1982	Chris Brant, ss	13
1983	Tony Lonero, c John Morse, lf	12 14
1984	Tim Schneider, 3b	17
1985	Tim Sossamon	15
1986	Jeff Yurtin, 3b	24
1987	Craig Faulkner, c	19
1988	Craig Cala, rf	14
1989	Adam Terris, 1b	14 26
1990	Wes Grisham, dh Rich Cordani, 3b	20
1770	Keith Osik. c	23
1991	Johnny Tellechea, 1b	23
1992	Todd Walker, 2b	21
1993	Harry Berrios, rf	22
1994	Russ Johnson, ss	26
1995	Chad Cooley, If	24
1996	Eddy Furniss, 1b	21
1997 1998	Eddy Furniss, 1b Eddy Furniss, 1b	25 27
1999	Jeremy Witten, of	18
2000		36*
2001	Bryan Moore, 1b	25
2002	Wally Pontiff, 3b	20
2003	Aaron Hill, ss	27
2004	Ryan Patterson, lf	23
2005	Nick Stavinoha, rf	23
2007	Ryan Patterson, If	23
2006 2007	Will Harris, 3b Blake Dean, of	18 12
2007	Blake Dean, of/dh	18
2000	Rvan Schimpf, 2b	18
2009	Ryan Schimpf, inf/of	19
2010	Mikie Mahtook, of	19
2011	Mason Katz, of	21
2012	Austin Nola, ss	16
2013	Alex Bregman, ss	18
2014	Sean McMullen, dh Sean McMullen, of	18 18
2014	Alex Bregman, ss	22
2016	Kramer Robertson, ss	20
2017	Kramer Robertson, ss	18
* - al	so NCAA leader	
TRIP		
TRIP		
YEAR	NAME, POS. TRIP	LES
<b>YEAR</b> 1948	NAME, POS. TRIP	
YEAR	NAME, POS. TRIP	<b>LES</b> 2 2
<b>YEAR</b> 1948	NAME, POS. TRIP NA Bob Meador, of Jim Lindsey, 1b NA	2
<b>YEAR</b> 1948 1949 1950 1951	NAME, POS. TRIP NA Bob Meador, of Jim Lindsey, 1b NA Bob Meador, If	2 2 3
<b>YEAR</b> 1948 1949 1950 1951 1952	NAME, POS. TRIP NA Bob Meador, of Jim Lindsey, 1b NA Bob Meador, If Jim Barton, cf	2 2 3 4
YEAR 1948 1949 1950 1951 1952 1953	NAME, POS. TRIP NA Bob Meador, of Jim Lindsey, 1b NA Bob Meador, If Jim Barton, cf Jerry Marchand, c-of	2 2 3 4 5
YEAR 1948 1949 1950 1951 1952 1953 1954	NAME, POS. TRIP NA Bob Meador, of Jim Lindsey, 1b NA Bob Meador, lf Jim Barton, cf Jerry Marchand, c-of Roger Sigler, p-lf	2 2 3 4 5 8
YEAR 1948 1949 1950 1951 1952 1953	NAME, POS. TRIP NA Bob Meador, of Jim Lindsey, 1b NA Bob Meador, If Jim Barton, cf Jerry Marchand, c-of Roger Sigler, p-If Leonard Drude, p-rf	2 2 3 4 5 8 2
YEAR 1948 1949 1950 1951 1952 1953 1954	NAME, POS. TRIP NA Bob Meador, of Jim Lindsey, 1b NA Bob Meador, If Jim Barton, cf Jerry Marchand, c-of Roger Sigler, p-If Leonard Drude, p-rf John Pettis, c	2 2 3 4 5 8 2 2
YEAR 1948 1949 1950 1951 1952 1953 1954	NAME, POS. TRIP NA Bob Meador, of Jim Lindsey, 1b NA Bob Meador, If Jim Barton, cf Jerry Marchand, c-of Roger Sigler, p-If Leonard Drude, p-rf	2 2 3 4 5 8 2
<b>YEAR</b> 1948 1949 1950 1951 1952 1953 1954 1955	NAME, POS. TRIP NA Bob Meador, of Jim Lindsey, 1b NA Bob Meador, lf Jim Barton, cf Jerry Marchand, c-of Roger Sigler, p-lf Leonard Drude, p-rf John Pettis, c Dan Stovall, lf-if	2 2 3 4 5 8 2 2 2
<b>YEAR</b> 1948 1949 1950 1951 1952 1953 1954 1955	NAME, POS. TRIP NA Bob Meador, of Jim Lindsey, 1b NA Bob Meador, lf Jim Barton, cf Jerry Marchand, c-of Roger Sigler, p-lf Leonard Drude, p-rf John Pettis, c Dan Stovall, lf-if Ralph Richoux, c Gerald Hare, 2b Don Hover, of	2 2 3 4 5 8 2 2 2 2 2 2 2 2
<b>YEAR</b> 1948 1949 1950 1951 1952 1953 1954 1955	NAME, POS. TRIP NA Bob Meador, of Jim Lindsey, 1b NA Bob Meador, lf Jim Barton, cf Johr Pattis, c John Pettis, c Dan Stovall, lf-if Ralph Richoux, c Gerald Hare, 2b Don Hover, of Ralph Richoux, c	2 2 3 4 5 8 2 2 2 2 2 2 2 2 2 2
YEAR 1948 1949 1950 1951 1952 1953 1954 1955 1956	NAME, POS. TRIP NA Bob Meador, of Jim Lindsey, 1b NA Bob Meador, If Jim Barton, cf Jerry Marchand, c-of Roger Sigler, p-If Leonard Drude, p-rf John Pettis, c Dan Stovall, If-if Ralph Richoux, c Gerald Hare, 2b Don Hover, of Ralph Richoux, c Ronnie Johnston, 1b	2 2 3 4 5 8 2 2 2 2 2 2 2 2 2 2 2 2
<b>YEAR</b> 1948 1949 1950 1951 1952 1953 1954 1955 1956 1957	NAME, POS. TRIP NA Bob Meador, of Jim Lindsey, 1b NA Bob Meador, If Jim Barton, cf Jerry Marchand, c-of Roger Sigler, p-If Leonard Drude, p-rf Leonard Drude, p-rf John Pettis, c Dan Stovall, If-if Ralph Richoux, c Gerald Hare, 2b Don Hover, of Ralph Richoux, c Ronnie Johnston, 1b Bob Loftin, p-of	2 2 3 4 5 8 2 2 2 2 2 2 2 2 2 2 5
<b>YEAR</b> 1948 1949 1950 1951 1952 1953 1954 1955 1956 1957 1958 1959	NAME, POS. TRIP NA Bob Meador, of Jim Lindsey, 1b NA Bob Meador, lf Jim Barton, cf Jarry Marchand, c-of Roger Sigler, p-lf Leonard Drude, p-rf John Pettis, c Dan Stovall, lf-if Ralph Richoux, c Gerald Hare, 2b Don Hover, of Ralph Richoux, c Ronnie Johnston, 1b Bob Loftin, p-of Frank Naff, rf	2 2 2 3 4 5 8 2 2 2 2 2 2 2 2 2 5 3
<b>YEAR</b> 1948 1949 1950 1951 1952 1953 1954 1955 1956 1957	NAME, POS. TRIP NA Bob Meador, of Jim Lindsey, 1b NA Bob Meador, If Jim Barton, cf Jerry Marchand, c-of Roger Sigler, p-If Leonard Drude, p-rf John Pettis, c Dan Stovall, If-if Ralph Richoux, c Gerald Hare, 2b Don Hover, of Ralph Richoux, c Ronnie Johnston, 1b Bob Loftin, p-of Frank Naff, rf	2 2 3 4 5 8 2 2 2 2 2 2 2 2 2 2 2 5 3 3
<b>YEAR</b> 1948 1949 1950 1951 1955 1954 1955 1956 1957 1958 1959 1960	NAME, POS. TRIP NA Bob Meador, of Jim Lindsey, 1b NA Bob Meador, If Jim Barton, cf Jerry Marchand, c-of Roger Sigler, p-If Leonard Drude, p-rf Leonard Drude, p-rf Leonard Drude, p-rf Leonard Drude, p-rf Caraty Alare, 2b Don Hover, of Ralph Richoux, c Gerald Hare, 2b Don Hover, of Ralph Richoux, c Ronnie Johnston, 1b Bob Loftin, p-of Frank Naff, rf Carey Guglielmo, rf John Bailey, cf	2 2 2 3 4 5 8 2 2 2 2 2 2 2 2 2 5 3
YEAR 1948 1949 1950 1951 1952 1953 1954 1955 1956 1957 1958 1959 1960 1961	NAME, POS. TRIP NA Bob Meador, of Jim Lindsey, 1b NA Bob Meador, If Jim Barton, cf Jerry Marchand, c-of Roger Sigler, p-If Leonard Drude, p-rf John Pettis, c Dan Stovall, If-if Ralph Richoux, c Gerald Hare, 2b Don Hover, of Ralph Richoux, c Ronnie Johnston, 1b Bob Loftin, p-of Frank Naff, rf Carey Guglielmo, rf John Bailey, cf Lynn Amedee, p-If Tommy Demont, 3b	2 2 3 4 5 8 2 2 2 2 2 2 5 3 3 2 2 2 2 2 2 5 3 3 2 2
YEAR 1948 1949 1950 1951 1952 1953 1954 1955 1956 1957 1958 1959 1960 1961	NAME, POS. TRIP NA Bob Meador, of Jim Lindsey, 1b NA Bob Meador, If Jim Barton, cf Jerry Marchand, c-of Roger Sigler, p-If Leonard Drude, p-rf John Pettis, c Dan Stovall, If-if Ralph Richoux, c Gerald Hare, 2b Don Hover, of Ralph Richoux, c Gorald Hare, 2b Don Hover, of Ralph Richoux, c Ronnie Johnston, 1b Bob Loftin, p-of Frank Naff, rf Carrey Gugleimo, rf John Bailey, cf Lynn Amedee, p-If Tommy Demont, 3b	2 2 3 4 5 8 2 2 2 2 2 2 2 2 2 5 3 3 3 2 2 1
YEAR 1948 1949 1950 1951 1953 1954 1955 1956 1956 1957 1958 1959 1960 1961 1962	NAME, POS. TRIP NA Bob Meador, of Jim Lindsey, 1b NA Bob Meador, If Jim Barton, cf Jerry Marchand, c-of Roger Sigler, p-If Leonard Drude, p-rf Leonard Drude, p-rf John Pettis, c Dan Stovall, If-if Ralph Richoux, c Gerald Hare, 2b Don Hover, of Ralph Richoux, c Ronnie Johnston, 1b Bob Loftin, p-of Frank Naff, rf Carey Guglielmo, rf John Bailey, cf Lynn Amedee, p-If Tommy Demont, 3b Harry Morel, 3b	2 2 3 4 5 8 2 2 2 2 2 2 2 2 5 3 3 2 2 1 1
YEAR 1948 1949 1950 1951 1953 1954 1955 1956 1956 1957 1958 1959 1960 1961 1962	NAME, POS. TRIP NA Bob Meador, of Jim Lindsey, 1b NA Bob Meador, If Jim Barton, cf Jarry Marchand, c-of Roger Sigler, p-If Leonard Drude, p-If Leonard Drude, p-If John Pettis, c Dan Stovall, If-if Ralph Richoux, c Gerald Hare, 2b Don Hover, of Ralph Richoux, c Ronnie Johnston, 1b Bob Loftin, p-of Frank Naff, rf Carey Guglielmo, rf John Bailey, cf Lynn Amedee, p-If Tommy Demont, 3b Harry Morel, 3b Bobby Cotten, rf Gene Achord, cf	2 2 3 4 5 8 2 2 2 2 2 2 2 2 5 3 3 3 2 2 1 1 1
YEAR 1948 1949 1950 1951 1952 1953 1954 1955 1956 1957 1958 1959 1960 1961 1962 1963	NAME, POS.         TRIP           NA         Bob Meador, of           Jim Lindsey, 1b         NA           Bob Meador, If         Jim Barton, cf           Jerry Marchand, c-of         Roger Sigler, p-If           Leonard Drude, p-rf         John Pettis, c           Dan Stovall, If-if         Ralph Richoux, c           Ronnie Johnston, 1b         Bob Lotlin, p-of           Frank Naff, rf         Carey Guglielmo, rf           John Bailey, cf         Lynn Amedee, p-If           Tommy Demont, 3b         Harry Morel, 3b           Bobby Cotten, rf         Gene Achord, cf           Don Chatelain, If         Fon Chatelain, If	2 2 3 4 5 8 2 2 2 2 2 2 2 2 2 5 3 3 3 2 2 1 1 1 1 1
YEAR 1948 1949 1950 1951 1953 1954 1955 1956 1956 1957 1958 1959 1960 1961 1962	NAME, POS. TRIP NA Bob Meador, of Jim Lindsey, 1b NA Bob Meador, If Jom Darton, cf Jerry Marchand, c-of Roger Sigler, p-If Leonard Drude, p-rf John Pettis, c Dan Stovall, If-if Ralph Richoux, c Gerald Hare, 2b Don Hover, of Ralph Richoux, c Gerald Hare, 2b Don Hover, of Ralph Richoux, c Ronnie Johnston, 1b Bob Loftin, p-of Frank Naff, rf Carey Guglielmo, rf John Bailey, cf Lynn Amedee, p-If Tommy Demont, 3b Bobby Cotten, rf Gene Achord, cf Don Chatelain, If Bobby Morel, 3b	2 2 3 4 5 8 2 2 2 2 2 2 2 2 5 3 3 3 2 2 1 1 1
YEAR 1948 1949 1950 1951 1952 1953 1954 1955 1956 1957 1958 1959 1960 1961 1962 1963	NAME, POS.         TRIP           NA         Bob Meador, of           Jim Lindsey, 1b         NA           Bob Meador, If         Jim Barton, cf           Jerry Marchand, c-of         Roger Sigler, p-If           Leonard Drude, p-rf         John Pettis, c           Dan Stovall, If-if         Ralph Richoux, c           Ronnie Johnston, 1b         Bob Lotlin, p-of           Frank Naff, rf         Carey Guglielmo, rf           John Bailey, cf         Lynn Amedee, p-If           Tommy Demont, 3b         Harry Morel, 3b           Bobby Cotten, rf         Gene Achord, cf           Don Chatelain, If         Fon Chatelain, If	2 2 3 4 5 8 2 2 2 2 2 2 2 2 2 5 3 3 3 2 2 2 1 1 1 1 1 1 1 1
YEAR 1948 1949 1950 1951 1953 1953 1954 1955 1956 1957 1958 1959 1960 1961 1963 1963	NAME, POS.         TRIP           NA         Bob Meador, of           Jim Lindsey, 1b         NA           Bob Meador, If         Jim Lindsey, 1b           NA         Bob Meador, If           Jenry Marchand, c-of         Roger Sigler, p-If           Leonard Drude, p-rf         John Pettis, c           Dan Stovall, If-if         Ralph Richoux, c           Gerald Hare, 2b         Don Hover, of           Rahp Richoux, c         Gerak Hare, 2b           Don Hover, of         Frank Naff, rf           Carve Gugleinor, rf         John Bailey, cf           Lynn Amedee, p-If         Tommy Demont, 3b           Bobby Cotten, rf         Gon Chatelain, If           Bobby Morel, 3b         Bobby Morel, 3b           Bill Tripplett, rf         Harry Morel, 3b           Billy Ezell, If         Bill Y Ezell, If	2 2 3 4 5 8 2 2 2 2 2 2 2 2 5 3 3 3 2 2 1 1 1 1 1 1 3 3
YEAR 1948 1949 1950 1951 1952 1953 1954 1955 1956 1956 1957 1958 1959 1960 1961 1963	NAME, POS.     TRIP       NA     Bob Meador, of       Jim Lindsey, 1b     NA       Bob Meador, If     Jim Barton, cf       Jerry Marchand, c-of     Roger Sigler, p-If       Leonard Drude, p-rf     John Pettis, c       John Pettis, c     Dan Stovall, If-if       Raiph Richoux, c     Gerald Hare, 2b       Don Hover, of     Rannie Johnston, 1b       Bob Loftin, p-of     Frank Naff, rf       Carey Guglielmo, rf     John Bailey, cf       Lynn Amedee, p-If     Tommy Demont, 3b       Harry Morel, 3b     Bobby Kotten, rf       Gene Achord, cf     Don Ataleian, If       Bobby Mick, 3b     Bill Tripplett, rf       Harry Morel, 3b     Bill Ziezlel, If       Six Players     Six Players	2 2 3 4 5 8 2 2 2 2 2 2 2 2 5 3 3 3 2 2 1 1 1 1 1 1 3 3 1
YEAR 1948 1949 1950 1951 1952 1953 1954 1955 1956 1957 1958 1959 1960 1961 1963 1964 1964 1965	NAME, POS.     TRIP       NA     Bob Meador, of       Jim Lindsey, 1b     NA       Bob Meador, of     Jim Lindsey, 1b       NA     Bob Meador, of       John Pattis, c     Jan Saroal, If-if       John Pettis, c     Dan Stovall, If-if       Ralph Richoux, c     Gerald Hare, 2b       Don Hover, of     Ralph Richoux, c       Ronnie Johnston, 1b     Bob Loftin, p-of       Frank Naff, rf     Carey Guglielmo, rf       John Bailey, cf     Lynn Amedee, p-lf       John Moret, 3b     Boby Cotten, rf       Boh Moret, 3b     Bill Tripplett, rf       Harry Morel, 3b     Bill Tripplett, rf	2 2 3 4 5 8 2 2 2 2 2 2 2 2 2 5 3 3 3 2 2 1 1 1 1 1 1 3 3 1 3
YEAR 1948 1949 1950 1951 1952 1953 1954 1955 1956 1956 1957 1958 1959 1960 1961 1963	NAME, POS.         TRIP           NA         Bob Meador, of           Jim Lindsey, 1b         NA           Bob Meador, If         Jim Lindsey, 1b           NA         Bob Meador, If           Jenry Marchand, c-of         Roger Sigler, p-If           Leonard Drude, p-rf         John Pettis, c           Dan Stovall, If-if         Ralph Richoux, c           Gerald Hare, 2b         Don Hover, of           Ralph Richoux, c         Gerak Hare, 2b           Don Hover, of         Rahp Richoux, c           Carrey Gugleimo, rf         John Bailey, cf           John Bailey, cf         Lynn Amedee, p-If           Tommy Demont, 3b         Bobby Cotten, rf           Bobby Morel, 3b         Bobby Morel, 3b           Bill Tripplett, rf         Harry Morel, 3b           Billy Ezell, If         Six Players           Tom Giles, c         Tom Giles, c	2 2 3 4 5 8 2 2 2 2 2 2 2 2 2 5 3 3 3 2 2 1 1 1 1 1 1 3 3 1 3 1 3 1
YEAR 1948 1949 1950 1951 1952 1953 1954 1955 1956 1956 1957 1958 1959 1960 1961 1963 1964 1965 1966 1965	NAME, POS.     TRIP       NA     Bob Meador, of       Bob Meador, It     Jim Lindsey, 1b       NA     Bob Meador, If       Jim Darton, cf     Jerry Marchand, c-of       Roger Sigler, p-If     Leonard Drude, p-rf       John Pettis, c     Dan Stovall, If-if       Ralph Richoux, c     Gerald Hare, 2b       Don Hover, of     Ralph Richoux, c       Ronnie Johnston, 1b     Bob Loftin, p-of       Frank Naff, rf     Carey Guglielmo, rf       John Bailey, cf     Lynn Amedee, p-If       Tommy Demont, 3b     Bobby Cotten, rf       Gene Achord, cf     Don Chatelain, If       Bobby Cottel, 3b     Bill Tripplett, rf       Harry Morel, 3b     Bill Tripplett, ff       Six Players     Tom Giles, c       Tom Henner, 1b     Don Barteet, cf	2 2 3 4 5 8 2 2 2 2 2 2 2 2 2 5 3 3 3 2 2 1 1 1 1 1 1 3 3 1 3 1 1 1 1 1
YEAR 1948 1949 1950 1951 1952 1953 1954 1955 1956 1957 1958 1959 1960 1961 1963 1964 1964 1965	NAME, POS.     TRIP       NA     Bob Meador, of       Jim Lindsey, 1b     NA       Bob Meador, of     Jim Lindsey, 1b       NA     Bob Meador, of       John Tondsey, 1b     Jim Barton, cf       Jerry Marchand, c-of     Roger Sigler, p-If       Leonard Drude, p-rf     John Pettis, c       Dan Stovall, If-if     Ralph Richow, c       Ralph Richow, c     Gerald Hare, 2b       Don Hover, of     Ralph Richow, c       Ralph Richow, c     Ronnie Johnston, 1b       Bob Lottin, p-of     Frank Naff, rf       Carey Guglielmo, rf     John Bailey, cf       Lynn Amedee, p-If     Tommy Demont, 3b       Boby Cotten, rf     Gene Achord, cf       Don Chatelain, If     Bobby Morel, 3b       Bill Tripplett, rf     Harry Morel, 3b       Bill Tziplett, rf     Harry Morel, 3b       Bill Tziplettt, rf     Harry Morel, 3b	2 2 3 4 5 8 2 2 2 2 2 2 2 2 2 5 3 3 3 2 2 1 1 1 1 1 1 3 3 1 3 1 3 1
YEAR 1948 1949 1950 1951 1952 1953 1954 1955 1956 1957 1958 1959 1960 1961 1963 1964 1965 1966 1965	NAME, POS.     TRIP       NA     Bob Meador, of       Jim Lindsey, 1b     NA       Bob Meador, If     Jim Barton, cf       Jerry Marchand, c-of     Roger Sigler, p-If       Leonard Drude, p-rf     Jentry Marchand, c-of       John Pettis, c     Dan Stovall, If-if       Dah Richoux, c     Gerald Hare, 2b       Don Hover, of     Ralph Richoux, c       Ronnie Johnston, 1b     Bob Loftin, p-of       Frank Naff, rf     Carey Guglielmo, rf       John Bailey, cf     Lynn Amedee, p-If       Tommy Demont, 3b     Bobby Cotten, rf       Gene Achord, cf     Don Chatelain, If       Bobby Morel, 3b     Bill Tripplett, rf       Harry Morel, 3b     Bill Tripplett, ff       Six Players     Tom Giles, c       Tom Henner, 1b     Don Barteet, cf	2 2 3 4 5 8 2 2 2 2 2 2 2 2 5 3 3 3 2 2 1 1 1 1 1 1 3 3 1 3 1 1 3
YEAR 1948 1949 1950 1951 1952 1953 1954 1955 1956 1957 1958 1959 1960 1961 1963 1963 1964 1965 1966 1965 1966 1967 1968	NAME, POS.     TRIP       NA     Bob Meador, of       Jim Lindsey, 1b     NA       Bob Meador, of     Jim Lindsey, 1b       NA     Bob Meador, of       John Tonder, Polf     Jerry Marchand, c-of       Roger Sigler, p-If     Jeonard Drude, p-rf       John Pettis, c     Dan Stovall, If-if       Ralph Richow, c     Gerald Hare, 2b       Don Hover, of     Ralph Richow, c       Ralph Richow, c     Ronnie Johnston, 1b       Bob Lottin, p-of     Frank Naff, rf       Carey Guglielmo, rf     John Bailey, cf       Lynn Amedee, p-If     Tommy Demont, 3b       Bobby Cotten, rf     Gene Achord, cf       Don Chatelain, If     Bobby Cotten, rf       Bill Tripplett, rf     Harry Morel, 3b       Bill Tziplett, rf     Harry Morel, 3b       Bill Tziplett, rf     Harry Morel, 3b       Bill Tziplett, rf     Bill Bill Taiplett, rf       Harry Morel, 3b     Bill Tziplett, rf       Harry Morel, 3b     Bill Tziplett, rf       Bill Bill Tsiplett, rf     Harry Morel, 3b       Bill Tsiplett, rf     Bill Bill Tsiplett, rf       Harry Morel, 3b     Bill Tsiplett, rf       Rates, cf     Mike Monder, Spert       Mike Sonderegger, lf     Steve Collins, 1b	2 2 3 4 5 8 2 2 2 2 2 2 2 2 2 5 3 3 3 2 2 1 1 1 1 1 1 1 3 3 1 3 1 1 3 5 3 3
YEAR 1948 1949 1950 1951 1952 1953 1954 1955 1954 1956 1956 1957 1958 1959 1960 1961 1961 1963 1965 1966 1967 1968	NAME, POS.TRIPNABob Meador, ofJim Lindsey, 1bNABob Meador, IfJim Lindsey, 1bNABob Meador, IfJerry Marchand, c-ofRoger Sigler, p-IfLeonard Drude, p-rfJohn Pettis, cDan Stovall, If-ifRalph Richoux, cRonnie Johnston, 1bBob Lotlin, p-ofFrank Naff, rfCarey Guglielmo, rfJohn Bailey, cfLynn Amedee, p-IfTommy Demont, 3bHarry Morel, 3bBill Tripplett, rfHarry Morel, 3bBilly Ezell, IfSix PlayersTom Glies, cTom Henner, 1bDon Barteet, cfMike Moock, 2bBill Bright, rfStev Collins, 1bMike Sonderegger, IffStore Collins, 1bMike Koork, 2bBill Bright, rfStev Collins, 1bMike Moork, 2bMike Moork, 2bBill Bright, rfStev Collins, 1bMike Mike, Ss	2 2 3 4 5 8 2 2 2 2 2 2 2 2 5 3 3 3 2 2 1 1 1 1 1 1 1 3 3 1 3 1 1 3 5 3 3 2
YEAR 1948 1949 1950 1951 1952 1953 1954 1955 1954 1956 1956 1957 1958 1959 1963 1964 1965 1964 1965 1966 1967 1968 1969 1970 1971 1972 1973	NAME, POS.     TRIP       NA     Bob Meador, of       Jim Lindsey, 1b     NA       Bob Meador, If     Jim Lindsey, 1b       NA     Bob Meador, If       Jerry Marchand, c-of     Roger Sigler, p-If       Leonard Drude, p-rf     John Pettis, c       Dan Stovall, If-if     Ralph Richoux, c       Gerald Hare, 2b     Don Hover, of       Ralph Richoux, c     Gerak Hare, 2b       Don Hover, of     Ralph Richoux, c       Carey Guglelmo, rf     John Bailey, cf       Lynn Amedee, p-If     Tommy Demont, 3b       Bobby Cotten, rf     Gon Chatelain, If       Bobby Morel, 3b     Bill Tripplett, rf       Harry Morel, 3b     Billy Ezell, If       Six Players     Tom Giles, c       Tom Giles, c     Tom Hanner, 1b       Don Barteet, cf     Mike Moock, 2b       Bill Bright, rf     Steve Collins, 1b       Mike Sonderegger, If     Mike Miley, ss       Robert Woodward, of-p     Former, 1b	2 2 3 4 5 8 2 2 2 2 2 2 2 2 5 3 3 3 2 2 1 1 1 1 1 1 3 3 1 3 1 1 3 5 3 3 2 2 2
YEAR 1948 1949 1950 1951 1952 1953 1954 1955 1956 1957 1958 1959 1960 1961 1963 1963 1964 1965 1966 1965 1966 1967 1968	NAME, POS.     TRIP       NA     Bob Meador, of       Jim Lindsey, 1b     NA       Bob Meador, of     Jim Lindsey, 1b       NA     Bob Meador, of       John Tondsey, 1b     Jam Barton, cf       Jerry Marchand, c-of     Roger Sigler, p-If       Leonard Drude, p-rf     John Pettis, c       Dan Stovall, If-if     Ralph Richow, c       Ralph Richow, c     Gerald Hare, 2b       Don Hover, of     Ralph Richow, c       Ralph Richow, c     Ronnie Johnston, 1b       Bob Lottin, p-of     Frank Naff, rf       Carey Guglielmo, rf     John Bailey, cf       Lynn Amedee, p-If     Tommy Demont, 3b       Bobby Cotten, rf     Gene Achord, cf       Don Chatelain, If     Bobby Morel, 3b       Bill Tripplett, rf     Harry Morel, 3b       Bill Tziplett, rf     Harry Morel, 3b       Bill Tziplett, rf     Steve Collins, 1b       Mike Morek, 2b     Bill Bright, rf       Steve Collins, 1b     Mike Sonderegger, If       Mike Sonderegger, If     Mike Miley, ss       Roady Aldridge, If     Steve Yoodward, of-p	2 2 3 4 5 8 2 2 2 2 2 2 2 2 5 3 3 3 2 2 1 1 1 1 1 1 1 3 3 1 3 1 1 3 5 3 3 2 2 4
YEAR 1948 1949 1950 1951 1952 1953 1954 1955 1954 1956 1956 1957 1958 1959 1963 1964 1965 1964 1965 1966 1967 1968 1969 1970 1971 1972 1973	NAME, POS.TRIPNABob Meador, ofJim Lindsey, 1bNABob Meador, IfJim Landsey, 1bNABob Meador, IfJerry Marchand, c-ofRoger Sigler, p-IfJenard Drude, p-rfJohn Pettis, cDan Stovall, If-ifRalph Richoux, cRonnie Johnston, 1bBob Lotlin, p-ofFrank Naff, rfCarey Guglielmo, rfJohn Bailey, cfLynn Amedee, p-IfTommy Demont, 3bHarry Morel, 3bBill Tripplett, rfHarry Morel, 3bBilly Ezell, IfSix PlayersTom Glies, cTom Henner, 1bDon Barteet, cfMike Moock, 2bBill Bright, rfSteve Collins, 1bMike Moock, 2bBill Bright, rfSteve Collins, 1bMike Miley, ssRobert Woodward, of-pRandy Aldridge, If	22 34582222222533322111111331131135332244
YEAR 1948 1949 1950 1951 1952 1953 1954 1955 1954 1956 1956 1957 1958 1959 1963 1964 1965 1964 1965 1966 1967 1968 1969 1970 1971 1972 1973	NAME, POS.     TRIP       NA     Bob Meador, of       Jim Lindsey, 1b     NA       Bob Meador, of     Jim Lindsey, 1b       NA     Bob Meador, of       John Tondsey, 1b     Jam Barton, cf       Jerry Marchand, c-of     Roger Sigler, p-If       Leonard Drude, p-rf     John Pettis, c       Dan Stovall, If-if     Ralph Richow, c       Ralph Richow, c     Gerald Hare, 2b       Don Hover, of     Ralph Richow, c       Ralph Richow, c     Ronnie Johnston, 1b       Bob Lottin, p-of     Frank Naff, rf       Carey Guglielmo, rf     John Bailey, cf       Lynn Amedee, p-If     Tommy Demont, 3b       Bobby Cotten, rf     Gene Achord, cf       Don Chatelain, If     Bobby Morel, 3b       Bill Tripplett, rf     Harry Morel, 3b       Bill Tziplett, rf     Harry Morel, 3b       Bill Tziplett, rf     Steve Collins, 1b       Mike Morek, 2b     Bill Bright, rf       Steve Collins, 1b     Mike Sonderegger, If       Mike Sonderegger, If     Mike Miley, ss       Roady Aldridge, If     Steve Yoodward, of-p	2 2 3 4 5 8 2 2 2 2 2 2 2 2 5 3 3 3 2 2 1 1 1 1 1 1 1 3 3 1 3 1 1 3 5 3 3 2 2 4
YEAR 1948 1949 1950 1951 1952 1953 1954 1955 1954 1955 1956 1957 1958 1959 1960 1961 1962 1963 1964 1965 1964 1965 1966 1967 1976 1971 1972 1973 1974	NAME, POS.TRIPNABob Meador, ofJim Lindsey, 1bNABob Meador, IfJim Lindsey, 1bNABob Meador, IfJim Barton, cfJerry Marchand, c-ofRoger Sigler, p-IfJohn Pettis, cDan Stovall, If-ifRalph Richoux, cRonnie Johnston, 1bBob Lottin, p-ofFrank Naff, rfCarey Guglielmo, rfJohn Bailey, cfLynn Amedee, p-IfTommy Demont, 3bHarry Morel, 3bBilly Ezell, IfSix PlayersTom Giles, cTom Barteet, cfMike Moock, 2bBill Bright, rfSteve Collins, 1bMike Nodward, of-pRRandy Aldridge, IfSteve Spitz, 2bMike Miley, ssWalty McMakin, 3bTom Giles, cTom Giles, cTom Henner, 1bDon Barteet, cfMike Modry, sbSteve Spitz, 2bMike Miley, ssWalty McMakin, 3b	22 345822222222253332221111113311311353322444
YEAR 1948 1949 1950 1951 1952 1953 1954 1955 1954 1955 1956 1957 1958 1959 1960 1961 1962 1963 1964 1965 1964 1965 1966 1967 1976 1971 1972 1973 1974	NAME, POS.TRIPNABob Meador, ofJim Lindsey, 1bNABob Meador, IfJim Barton, cfJerry Marchand, c-ofRoger Sigler, p-IfLeonard Drude, p-rfJohn Pettis, cDan Stovall, If-ifRalph Richoux, cGerald Hare, 2bDon Hover, ofRalph Richoux, cRonnie Johnston, 1bBob Loftin, p-ofFrank Naff, rfCarey Guglielmo, rfJohn Bailey, cfLynn Amedee, p-IfTommy Demont, 3bBobby Cotten, rfGene Achord, cfDon Chatelain, IfBobby Morel, 3bBill Tripplett, rfHarry Morel, 3bBilly Ezell, IfSix PlayersTom Henner, 1bDon Barteet, cfMike Miley, ssRobert Woodward, of-pRandy Aldridge, IfSteve Spitz, 2bMike Miley, ssWally McMakin, 3b	22 345822222222533322211111113311135332244444

1977	Four Players
1978	Five Players
1979 1980	Jeff Harrell Mike Saab, rf
1981	Chip Moses, 2b
1982	John Morse, lf
1983	Mark Howie, ss
1984 1985	Manny Mantrana, 2b Tim Sossamon, rf
1705	Albert Belle, cf
1986	Jeff Yurtin, 3b
	Albert Belle, of
1987	Albert Belle, of
	Rich Vasquez, 3b Jack Voigt, of
1988	Craig Cala, rf
	Tookie Johnson, 3b
1989	Wes Grisham, dh
1990 1991	Rich Cordani, 3b Andy Sheets, ss
1992	Three players
1993	Todd Walker, 2b
1994	Russ Johnson, ss
1995	Mike Klostermeyer, 1b
1996 1997	Nathan Dunn, 3b Trey McClure, 3b
1998	Eddy Furniss, 1b
1999	Jeff Leaumont, 1b
	Jeremy Witten, of
2000	Ryan Theriot, 2b Mike Fontenot, 2b
2000	Ryan Theriot, ss
	Ray Wright, rf
2001	Ryan Theriot, ss
2002 2003	J.C. Holt, 2b
2003	Ivan Naccarata, 3b Blake Gill, ss
2005	Ryan Patterson, lf
	Derek Hebert, ss
2007	Bruce Sprowl, cf
2006 2007	Bruce Sprowl, lf Blake Dean, of
2007	J.T. Wise, inf
2008	Ryan Schimpf, 2b
2009	Jared Mitchell, of
2010 2011	Leon Landry, of Mikie Mahtook, of
2012	Arby Fields, of
2013	Alex Bregman, ss
2014	Andrew Stevenson, of
2015	Jake Fraley, of Andrew Stevenson, of
	Jake Fraley, of
2016	
2016 2017	Kramer Robertson, ss
2017	Kramer Robertson, ss Zach Watson, of
2017	Kramer Robertson, ss Zach Watson, of E RUNS
2017 HOM YEAR 1948	Kramer Robertson, ss Zach Watson, of E RUNS NAME, POS. NA
2017 HOM YEAR	Kramer Robertson, ss Zach Watson, of E RUNS NAME, POS. NA Lee Hedges, ss-of
2017 HOM YEAR 1948 1949	Kramer Robertson, ss Zach Watson, of E RUNS NAME, POS. NA Lee Hedges, ss-of Bill Michaelis, 3b
2017 HOM YEAR 1948	Kramer Robertson, ss Zach Watson, of E RUNS NAME, POS. NA Lee Hedges, ss-of Bill Michaelis, 3b NA
2017 HOM YEAR 1948 1949 1950	Kramer Robertson, ss Zach Watson, of E RUNS NAME, POS. NA Lee Hedges, ss-of Bill Michaelis, 3b NA Bob Meador, If Jim Lindsey, 1b
2017 HOM YEAR 1948 1949 1950 1951	Kramer Robertson, ss Zach Watson, of E RUNS NAME, POS. NA Lee Hedges, ss-of Bill Michaelis, 3b NA Bob Meador, lf Jim Lindsey, 1b Jim Barton, 1b
2017 HOM YEAR 1948 1949 1950	Kramer Robertson, ss Zach Watson, of E RUNS NAM Lee Hedges, ss-of Bill Michaelis, 3b NA Bob Meador, lf Jim Lindsey, 1b Jim Barton, 1b Al Doggett, lf
2017 HOM YEAR 1948 1949 1950 1951	Kramer Robertson, ss Zach Watson, of E RUNS NAME, POS. NA Lee Hedges, ss-of Bill Michaelis, 3b NA Bob Meador, lf Jim Lindsey, 1b Jim Barton, 1b Al Doggett, lf Jim Barton, cf
2017 HOM YEAR 1948 1949 1950 1951 1952	Kramer Robertson, ss Zach Watson, of E RUNS NAME, POS. NA Lee Hedges, ss-of Bill Michaelis, 3b NA Bob Meador, lf Jim Lindsey, 1b Jim Barton, 1b Al Doggett, lf Jim Barton, cf Tommy Howard, 3b Irv Delatte, 1b
2017 HOM YEAR 1948 1949 1950 1951 1952 1953 1954	Kramer Robertson, ss Zach Watson, of E RUNS NAME, POS. NA Lee Hedges, ss-of Bill Michaelis, 3b NA Bob Meador, lf Jim Barton, 1b Al Doggett, lf Jim Barton, cf Tommy Howard, 3b Irv Delatte, 1b Paul Zinser, 3b
2017 HOM YEAR 1948 1949 1950 1951 1952 1953 1954 1955	Kramer Robertson, ss Zach Watson, of E RUNS NAME, POS. NA Lee Hedges, ss-of Bill Michaelis, 3b NA Bob Meador, lf Jim Lindsey, 1b Jim Barton, 1b Al Doggett, lf Jim Barton, cf Tommy Howard, 3b Irv Delatte, 1b Paul Zinser, 3b Roger Sigler, of-p
2017 HOM YEAR 1948 1949 1950 1951 1952 1953 1954	Kramer Robertson, ss Zach Watson, of E RUNS NAME, POS. NA Lee Hedges, ss-of Bill Michaelis, 3b NA Bob Meador, lf Jim Barton, 1b Al Doggett, lf Jim Barton, cf Tommy Howard, 3b Irv Delatte, 1b Paul Zinser, 3b
2017 HOM YEAR 1948 1949 1950 1951 1952 1953 1954 1955 1956	Kramer Robertson, ss Zach Watson, of E RUNS NAME, POS. NA Lee Hedges, ss-of Bill Michaelis, 3b NA Bob Meador, lf Jim Lindsey, 1b Jim Barton, 1b Al Doggett, lf Jim Barton, cf Tommy Howard, 3b Irv Delatte, 1b Paul Zinser, 3b Roger Sigler, o-p Roger Sigler, p-1b Ralph Richoux, c
2017 HOM 1948 1949 1950 1951 1952 1953 1954 1955 1956 1957	Kramer Robertson, ss Zach Watson, of E RUNS NAME, POS. NA Lee Hedges, ss-of Bill Michaelis, 3b NA Bob Meador, If Jim Lindsey, 1b Jim Barton, 1b Al Doggett, If Jim Barton, cf Tormry Howard, 3b Irv Delatte, 1b Paul Zinser, 3b Roger Sigler, of-p Roger Sigler, p-1b Ralph Richoux, c Roger Sigler, p-f1
2017 HOM YEAR 1948 1949 1950 1951 1952 1953 1954 1955 1956 1957 1958	Kramer Robertson, ss Zach Watson, of ERUNS NAME, POS. NA Lee Hedges, ss-of Bill Michaelis, 3b NA Bob Meador, lf Jim Lindsey, 1b Jim Barton, 1b Al Doggett, lf Jim Barton, cf Tommy Howard, 3b Irv Delatte, 1b Paul Zinser, 3b Roger Sigler, of-p Roger Sigler, p-1b Ralph Richoux, c Roger Sigler, p-1b Ralph Richoux, c Roger Sigler, p-1f Ronnie Johnston, 1b Al White, 2b
2017 HOM 1948 1949 1950 1951 1952 1953 1954 1955 1956 1957	Kramer Robertson, ss Zach Watson, of E RUNS NAME, POS. NA Lee Hedges, ss-of Bill Michaelis, 3b NA Bob Meador, lf Jim Lindsey, 1b Jim Barton, 1b Al Doggett, lf Jim Barton, cf Tommy Howard, 3b Irv Delatte, 1b Paul Zinser, 3b Roger Sigler, o-p Roger Sigler, p-1b Ralph Richoux, c Roger Sigler, p-1f Ronnie Johnston, 1b Al White, 2b Andy Bourgeois, 3b
2017 HOM YEAR 1948 1949 1950 1951 1952 1953 1954 1955 1956 1957 1958 1959	Kramer Robertson, ss Zach Watson, of E RUNS NAME, POS. NA Lee Hedges, ss-of Bill Michaelis, 3b NA Bob Meador, If Jim Lindsey, 1b Jim Barton, 1b Al Doggett, If Jim Barton, cf Tommy Howard, 3b Irv Delatte, 1b Paul Zinser, 3b Roger Sigler, of-p Roger Sigler, p-1b Ralph Richoux, c Roger Sigler, p-1f Ronnie Johnston, 1b Al White, 2b Andy Bourgeois, 3b Bill Loftin, c
2017 HOM YEAR 1948 1949 1950 1951 1952 1953 1954 1955 1956 1957 1958 1959 1960 1961	Kramer Robertson, ss Zach Watson, of E RUNS NAME, POS. NA Lee Hedges, ss-of Bill Michaelis, 3b NA Bob Meador, lf Jim Barton, 1b Al Doggett, lf Jim Barton, cf Tommy Howard, 3b Irv Delatte, 1b Paul Zinser, 3b Roger Sigler, of-p Roger Sigler, of-p Roger Sigler, p-1b Ralph Richoux, c Roger Sigler, p-1b Ralph Richoux, c Roger Sigler, p-rf Ronnie Johnston, 1b Al White, 2b Andy Bourgeois, 3b Bill Loftin, c Charles Strange, cf
2017 HOM YEAR 1948 1949 1950 1951 1952 1953 1954 1955 1956 1957 1957 1957	Kramer Robertson, ss Zach Watson, of ERUNS NAME, POS. NA Lee Hedges, ss-of Bill Michaelis, 3b NA Bob Meador, lf Jim Lindsey, 1b Jim Barton, 1b Al Doggett, lf Jim Barton, cf Tommy Howard, 3b Irv Delatte, 1b Paul Zinser, 3b Roger Sigler, o-p1b Ralph Richoux, c Roger Sigler, p-ff Ronnie Johnston, 1b Al White, 2b Andy Bourgeois, 3b Bill Loftin, c Charles Strange, cf John Bailey, cf
2017 HOM YEAR 1948 1949 1950 1951 1952 1953 1954 1955 1956 1957 1958 1959 1960 1961 1962	Kramer Robertson, ss Zach Watson, of ERUNS NAME, POS. NA Lee Hedges, ss-of Bill Michaelis, 3b NA Bob Meador, If Jim Lindsey, 1b Jim Barton, 1b Al Doggett, If Jim Barton, cf Tormry Howard, 3b Irv Delatte, 1b Paul Zinser, 3b Roger Sigler, of-p Roger Sigler, of-p Charles Strange, cf John Bailey, cf Gene Achord, cf
2017 HOM YEAR 1948 1949 1950 1951 1952 1953 1954 1955 1956 1957 1957 1957	Kramer Robertson, ss Zach Watson, of ERUNS NAME, POS. NA Lee Hedges, ss-of Bill Michaelis, 3b NA Bob Meador, lf Jim Lindsey, 1b Jim Barton, 1b Al Doggett, lf Jim Barton, cf Tommy Howard, 3b Irv Delatte, 1b Paul Zinser, 3b Roger Sigler, o-p1b Ralph Richoux, c Roger Sigler, p-ff Ronnie Johnston, 1b Al White, 2b Andy Bourgeois, 3b Bill Loftin, c Charles Strange, cf John Bailey, cf
2017 HOMI YEAR 1948 1949 1950 1951 1952 1953 1954 1955 1955 1956 1957 1958 1959 1964 1963 1964 1965	Kramer Robertson, ss Zach Watson, of ERUNS NAME, POS. NA Lee Hedges, ss-of Bill Michaelis, 3b NA Bob Meador, If Jim Lindsey, 1b Jim Barton, 1b Al Doggett, If Jim Barton, cf Tormmy Howard, 3b Irv Delatte, 1b Paul Zinser, 3b Roger Sigler, o-Tp Roger Sigler, o-Tp Roger Sigler, o-Tp Roger Sigler, p-Tf Ronnie Johnston, 1b Al White, 2b Andy Bourgeois, 3b Bill Loftin, c Charles Strange, cf John Bailey, cf Gene Achord, cf <b>Gob Stewart, 1b</b> Joe Moock, ss
2017 <b>HOMM</b> <b>YEAR</b> 1949 1950 1951 1955 1955 1955 1955 1957 1957 1958 1959 1960 1961 1963 1964 1965 1965	Kramer Robertson, ss Zach Watson, of ERUNS NAME, POS. NA Lee Hedges, ss-of Bill Michaelis, 3b NA Bob Meador, lf Jim Lindsey, 1b Jim Barton, 1b Al Doggett, lf Jim Barton, cf Tommy Howard, 3b Irv Delatte, 1b Paul Zinser, 3b Roger Sigler, of-p Roger Sigler, of-p Roger Sigler, p-1b Ralph Richoux, c Roger Sigler, p-1b Ralph Ralph Ralph Ralph Ralph Ralph Ral
2017 HOMI YEAR 1948 1949 1950 1951 1952 1953 1954 1955 1955 1956 1957 1958 1959 1964 1963 1964 1965	Kramer Robertson, ss Zach Watson, of ERUNS NAME, POS. NA Lee Hedges, ss-of Bill Michaelis, 3b NA Bob Meador, lf Jim Barton, 1b Al Doggett, lf Jim Barton, cf Tommy Howard, 3b Irv Delatte, 1b Paul Zinser, 3b Roger Sigler, of-p Roger Sigler, of-p Roger Sigler, of-p Roger Sigler, p-1b Ralph Richoux, c Roger Sigler, p-1b Ralph Richoux, c Charles Strange, cf John Bailey, cf Gene Achord, cf Bob Stewart, 1b Joe Moock, ss Pete Coleman, rf Jack Achord, 2b Tom Giles, c
2017 <b>HOMM</b> <b>YEAR</b> 1949 1950 1951 1955 1955 1955 1955 1957 1957 1958 1959 1960 1961 1963 1964 1965 1965	Kramer Robertson, ss Zach Watson, of ERUNS NAME, POS. NA Lee Hedges, ss-of Bill Michaelis, 3b NA Bob Meador, lf Jim Lindsey, 1b Jim Barton, 1b Al Doggett, lf Jim Barton, cf Tommy Howard, 3b Irv Delatte, 1b Paul Zinser, 3b Roger Sigler, of-p Roger Sigler, of-p Roger Sigler, p-1b Ralph Richoux, c Roger Sigler, p-1b Ralph Ralph Ralph Ralph Ralph Ralph Ral
2017 HOMI YEAR 1949 1950 1951 1952 1953 1954 1955 1955 1956 1957 1958 1959 1960 1961 1963 1964 1965 1964 1965	Kramer Robertson, ss Zach Watson, of ERUNS NAME, POS. NA Lee Hedges, ss-of Bill Michaelis, 3b NA Bob Meador, lf Jim Barton, 1b Al Doggett, lf Jim Barton, cf Tommy Howard, 3b Irv Delatte, 1b Paul Zinser, 3b Roger Sigler, of-p Roger Sigler, of-p Roger Sigler, of-p Roger Sigler, p-1b Ralph Richoux, c Roger Sigler, p-1b Ralph Richoux, c Charles Strange, cf Gene Achord, cf Bob Stewart, 1b Joe Moock, ss Pete Coleman, rf Jack Achord, 2b Tom Giles, c
2017 HOMI YEAR 1949 1950 1951 1952 1953 1954 1955 1955 1956 1957 1958 1959 1960 1961 1963 1964 1965 1964 1965	Kramer Robertson, ss Zach Watson, of ERUNS NAME, POS. NA Lee Hedges, ss-of Bill Michaelis, 3b NA Bob Meador, lf Jim Barton, 1b Al Doggett, lf Jim Barton, cf Tommy Howard, 3b Irv Delatte, 1b Paul Zinser, 3b Roger Sigler, o-fP Roger Sigler, o-fP Roger Sigler, o-fP Roger Sigler, p-f1 Ronnie Johnston, 1b Al White, 2b Andy Bourgeois, 3b Bill Loftin, c Charles Strange, cf John Bailey, cf Gene Achord, cf Gene Achord, cf Bob Stewart, 1b Joe Mock, ss Pete Coleman, rf Jack Achord, 2b Tom Giles, c Steve Ogin, 1b-If-p Bob Leake, rf Steve Ogin, If
2017 HOMM YEAR 1949 1950 1951 1955 1955 1955 1956 1957 1958 1959 1960 1961 1963 1963 1964 1965 1966 1967 1968	Kramer Robertson, ss Zach Watson, of ERUNS NAME, POS. NA Bob Meador, If Jim Lindsey, 1b Jim Barton, 1b Al Doggett, If Jim Barton, cf Tommy Howard, 3b Irv Delatte, 1b Paul Zinser, 3b Roger Sigler, of-p Roger Sigler, of-p Roger Sigler, p-1b Ralph Richoux, c Roger Sigler, p-16 Ronnie Johnston, 1b Al White, 2b Andy Bourgeois, 3b Bill Loftin, c Charles Strange, cf John Bailey, cf Gene Achord, cf Gene Achord, cf Bob Stewart, 1b Joe Moock, ss Pete Coleman, rf Jack Achord, 2b Tom Giles, c Steve Ogin, 1b-If-p Bob Leake, rf Steve Ogin, 1f Tom McKay, 2b
2017 HOMI YEAR 1949 1950 1951 1952 1953 1954 1955 1955 1956 1957 1958 1959 1960 1961 1963 1964 1965 1964 1965	Kramer Robertson, ss Zach Watson, of ERUNS NAME, POS. NA Lee Hedges, ss-of Bill Michaelis, 3b NA Bob Meador, lf Jim Barton, 1b Al Doggett, lf Jim Barton, cf Tommy Howard, 3b Irv Delatte, 1b Paul Zinser, 3b Roger Sigler, o-fP Roger Sigler, o-fP Roger Sigler, o-fP Roger Sigler, p-f1 Ronnie Johnston, 1b Al White, 2b Andy Bourgeois, 3b Bill Loftin, c Charles Strange, cf John Bailey, cf Gene Achord, cf Gene Achord, cf Bob Stewart, 1b Joe Mock, ss Pete Coleman, rf Jack Achord, 2b Tom Giles, c Steve Ogin, 1b-If-p Bob Leake, rf Steve Ogin, If
2017 HOMM YEAR 1949 1950 1951 1955 1955 1955 1956 1956 1957 1968 1965 1966 1967 1968 1968 1969 1969	Kramer Robertson, ss Zach Watson, of ERUNS NAM Lee Hedges, ss-of Bill Michaelis, 3b NA Bob Meador, If Jim Lindsey, 1b Jim Barton, 1b Al Doggett, If Jim Barton, cf Tommy Howard, 3b Irv Delatte, 1b Paul Zinser, 3b Roger Sigler, of-p Roger Sigler, of-p Roger Sigler, p-1b Ralph Richoux, c Roger Sigler, p-1b Ralph Richoux, c Roger Sigler, p-16 Ronie Johnston, 1b Al White, 2b Andy Bourgeois, 3b Bill Loftin, c Charles Strange, cf John Bailey, cf Gene Achord, cf Gene Achord, cf Gene Achord, cf Bob Stewart, 1b Joe Moock, ss Pete Coleman, rf Jack Achord, 2b Tom Giles, c Steve Ogin, 1b-1f-p Bob Leake, rf Steve Ogin, 1f Tom Henner, 1b Tom McKay, 2b Craig Burns, cf Bill Bright, rf
2017 HOMI YEAR 1949 1950 1951 1952 1953 1954 1955 1956 1957 1958 1959 1960 1961 1962 1964 1965 1964 1965 1966 1968	Kramer Robertson, ss Zach Watson, of ERUNS NAME, POS. NA Lee Hedges, ss-of Bill Michaelis, 3b NA Bob Meador, lf Jim Lindsey, 1b Jim Barton, 1b Al Doggett, lf Jim Barton, cf Tommy Howard, 3b Irv Delatte, 1b Paul Zinser, 3b Roger Sigler, of-p Roger Sigler, of-p Roger Sigler, of-p Roger Sigler, p-1b Ralph Richoux, c Roger Sigler, p-1b Ralph Richoux, c Steve Ogin, 1b Steve Ogin, 1b-1f-p Bob Leake, rf Steve Ogin, lf Tom McKay, 2b Craig Burns, cf Bill Bright, rf Phil Lewis, ss
2017 HOMM YEAR 1949 1950 1951 1955 1955 1955 1956 1956 1957 1968 1965 1966 1967 1968 1968 1969 1969	Kramer Robertson, ss Zach Watson, of ERUNS NAM Lee Hedges, ss-of Bill Michaelis, 3b NA Bob Meador, If Jim Lindsey, 1b Jim Barton, 1b Al Doggett, If Jim Barton, cf Tommy Howard, 3b Irv Delatte, 1b Paul Zinser, 3b Roger Sigler, of-p Roger Sigler, of-p Roger Sigler, p-1b Ralph Richoux, c Roger Sigler, p-1b Ralph Richoux, c Roger Sigler, p-16 Ronie Johnston, 1b Al White, 2b Andy Bourgeois, 3b Bill Loftin, c Charles Strange, cf John Bailey, cf Gene Achord, cf Gene Achord, cf Gene Achord, cf Bob Stewart, 1b Joe Moock, ss Pete Coleman, rf Jack Achord, 2b Tom Giles, c Steve Ogin, 1b-1f-p Bob Leake, rf Steve Ogin, 1f Tom Henner, 1b Tom McKay, 2b Craig Burns, cf Bill Bright, rf

### **BOLD TYPE INDICATES SEC LEADERS**

5

3 

HR 

1973	Gerald Keigley, 3b	8 4
1974 1975	Tommy Saizan, c Vaughn Meiners, of	4
1976	Vaughn Meiners, 1b	4
1977	Joey Thibodeaux, c	3
1978	Tim Wadsworth, c-1b-dh	7
1979	Bobby Mariano, 3b	5
1980	Randy Olsen, lf-1b	4
1981	Bill Freidhof, 1b	9
1982 1983	Ken Mulshenock, dh Mark Cooper, c	8 10
1984	Tim Schneider, 3b	10
1985	Tim Sossamon, rf	12
1986	Albert Belle, of	21
1987	Albert Belle, of	21
1988	Craig Cala, rf	15
1989	Wes Grisham, dh	19 12
1990 <b>1991</b>	Tim Clark, rf	12 25
1991	Gary Hymel, c Todd Walker, 2b	12
1993	Todd Walker, 2b	22
1994	Todd Walker, 2b	18
1995	Nathan Dunn, 3b	15
1996		26 *
1997	Brandon Larson, ss	40
1998	Brad Cresse, c	29
1999	Trey McClure, of Jeff Leaumont, 1b	18 18
2000		30 *
2001	Todd Linden, of	20
2002	Matt Heath, If	10
2003	Ryan Patterson, dh	16
	Clay Harris, 1b	16
2004	Ryan Patterson, If	14
2005	Ryan Patterson, If	20
2006 2007	Quinn Stewart, rf Blake Dean, of	23 7
2007	Sean Ochinko, c	7
2008		28*
2009	Ryan Schimpf, inf/of	22
2010	Matt Gaudet, dh	19
2011	Mikie Mahtook, of	14
2012	Mason Katz, 1b/of	13
2013	Mason Katz, 1b	16
2014	Sean McMullen, of	7 7
2015	Kade Scivicque, c Chris Chinea, 1b	11
2016	Greg Deichmann, 1b	11
	Greg Deichmann, of	19
* _ >	lso NCAA Leader	
- 4		
RUNS	BATTED IN	-
RUNS YEAR	BATTED IN NAME, POS.	<b>RBI</b> 21
RUNS	BATTED IN NAME, POS. Bill Michaelis, if	21
RUNS YEAR 1948	BATTED IN NAME, POS.	
<b>RUNS</b> <b>YEAR</b> 1948 1949	BATTED IN NAME, POS. Bill Michaelis, if Lee Hedges, ss-of	21
<b>RUNS</b> <b>YEAR</b> 1948 1949 1950 1951 1952	5 BATTED IN NAME, POS. Bill Michaelis, if Lee Hedges, ss-of NA NA Jerry Marchand, c	21 13 15
<b>RUNS</b> <b>YEAR</b> 1948 1949 1950 1951 1952 1953	S BATTED IN NAME, POS. Bill Michaelis, if Lee Hedges, ss-of NA Jerry Marchand, c Tommy Howard, 3b	21 13 15 21
<b>RUNS</b> <b>YEAR</b> 1948 1949 1950 1951 1952 1953 1954	BATTED IN NAME, POS. Bill Michaelis, if Lee Hedges, ss-of NA Jerry Marchand, c Tommy Howard, 3b Irv Delatte, 1b	21 13 15 21 17
<b>RUNS</b> <b>YEAR</b> 1948 1949 1950 1951 1952 1953 1954 1955	BATTED IN NAME, POS. Bill Michaelis, if Lee Hedges, ss-of NA Jerry Marchand, c Tommy Howard, 3b Irv Delate, 1b Roger Sigler, of-p	21 13 15 21 17 23
<b>RUNS</b> <b>YEAR</b> 1948 1949 1950 1951 1952 1953 1954	5 BATTED IN NAME, POS. Bill Michaelis, if Lee Hedges, ss-of NA Jerry Marchand, c Tommy Howard, 3b Irv Delatte, 1b Roger Sigler, of-p Roger Sigler, p-of	21 13 15 21 17 23 12
<b>RUNS</b> <b>YEAR</b> 1948 1949 1950 1951 1952 1953 1954 1955	BATTED IN NAME, POS. Bill Michaelis, if Lee Hedges, ss-of NA Jerry Marchand, c Tommy Howard, 3b Irv Delate, 1b Roger Sigler, of-p	21 13 15 21 17 23
<b>RUNS</b> <b>YEAR</b> 1948 1949 1950 1951 1952 1953 1954 1955 1956	BATTED IN NAME, POS. Bill Michaelis, if Lee Hedges, ss-of NA Jerry Marchand, c Tommy Howard, 3b Irv Delatte, 1b Roger Sigler, n-of Gerald Hare, 2b	21 13 15 21 17 23 12 12
RUNS YEAR 1948 1950 1951 1952 1953 1954 1955 1956	BATTED IN NAME, POS. Bill Michaelis, if Lee Hedges, ss-of NA NA Jerry Marchand, c Tommy Howard, 3b Irv Delate, 1b Roger Sigler, p-of Gerald Hare, 2b Roger Sigler, p-rf	21 13 15 21 17 23 12 12 7
RUNS YEAR 1948 1949 1950 1951 1952 1953 1954 1955 1955 1955 1957 1958 1959 1960	BATTED IN NAME, POS. Bill Michaelis, if Lee Hedges, ss-of NA NA Jerry Marchand, c Tommy Howard, 3b Irv Delate, 1b Roger Sigler, of-p Roger Sigler, p-of Gerald Hare, 2b Roger Sigler, p-rf Andy Bourgeois, 3b Bruce Turner, 2b	21 13 15 21 17 23 12 12 7 21 28 16
RUNS YEAR 1948 1949 1950 1951 1955 1955 1955 1956 1957 1958 1959 1960 1961	BATTED IN NAME, POS. Bill Michaelis, if Lee Hedges, ss-of NA Jerry Marchand, c Tommy Howard, 3b Irv Delatte, 1b Roger Sigler, o-f- Roger Sigler, p-of Gerald Hare, 2b Roger Sigler, p-ff Andy Bourgeois, 3b Andy Bourgeois, 3b Bruce Turner, 2b Hadley Smith, If	21 13 15 21 17 23 12 12 7 21 28 16 17
RUNS YEAR 1948 1949 1950 1951 1952 1953 1954 1955 1956 1957 1958 1959 1960 1961 1962	S BATTED IN NAME, POS. Bill Michaelis, if Lee Hedges, ss-of NA Jerry Marchand, c Tommy Howard, 3b Irv Delatte, 1b Roger Sigler, of-p Roger Sigler, of-p Roger Sigler, p-of Gerald Hare, 2b Roger Sigler, p-rf Andy Bourgeois, 3b Andy Bourgeois, 3b Bruce Turner, 2b Hadley Smith, If Gene Achord, cf	21 13 15 21 17 23 12 12 7 21 28 16 17 23
RUNS YEAR 1948 1949 1950 1951 1952 1953 1954 1955 1956 1956 1959 1960 1961 1962 1963	BATTED IN NAME, POS. Bill Michaelis, if Lee Hedges, ss-of NA Jerry Marchand, c Tommy Howard, 3b Irv Delate, 1b Roger Sigler, of-p Roger Sigler, p-of Gerald Hare, 2b Roger Sigler, p-rf Andy Bourgeois, 3b Bruce Turner, 2b Hadley Smith, If Gene Achord, cf	21 13 15 21 17 23 12 7 21 28 16 17 23 24
RUNS YEAR 1948 1949 1950 1951 1952 1953 1954 1955 1956 1957 1958 1959 1960 1961 1962	BATTED IN NAME, POS. Bill Michaelis, if Lee Hedges, ss-of NA Jerry Marchand, c Tommy Howard, 3b Irv Delate, 1b Roger Sigler, of-p Roger Sigler, of-f Gerald Hare, 2b Roger Sigler, p-rf Andy Bourgeois, 3b Andy Bourgeois, 3b Bruce Turner, 2b Hadley Smith, If Gene Achord, cf Gene Achord, cf Bob Steward, 1b	21 13 15 21 17 23 12 12 7 21 28 16 17 23
RUNS YEAR 1948 1949 1950 1951 1952 1955 1956 1957 1958 1959 1960 1961 1962 1963	BATTED IN NAME, POS. Bill Michaelis, if Lee Hedges, ss-of NA Jerry Marchand, c Tommy Howard, 3b Irv Delate, 1b Roger Sigler, of-p Roger Sigler, p-of Gerald Hare, 2b Roger Sigler, p-rf Andy Bourgeois, 3b Bruce Turner, 2b Hadley Smith, If Gene Achord, cf	21 13 15 21 17 23 12 12 7 21 28 16 17 23 24 16
RUNS YEAR 1948 1949 1950 1951 1952 1955 1956 1957 1958 1959 1960 1961 1962 1963	BATTED IN NAME, POS. Bill Michaelis, if Lee Hedges, ss-of NA NA Jerry Marchand, c Tommy Howard, 3b Irv Delatte, 1b Roger Sigler, p-of Gerald Hare, 2b Roger Sigler, p-of Gerald Hare, 2b Roger Sigler, p-of Andy Bourgeois, 3b Bruce Turner, 2b Hadley Smith, If Gene Achord, cf Gene Achord, cf Bob Steward, 1b Joe Mock, ss Ralph Richoux, c Bob Leake, ss-3b	21 13 15 21 17 23 12 12 7 21 28 16 17 23 24 16 14 14
RUNS YEAR 1948 1949 1950 1951 1952 1955 1955 1955 1955 1956 1957 1958 1959 1960 1961 1962 1963 1966	BATTED IN NAME, POS. Bill Michaelis, if Lee Hedges, ss-of NA Jerry Marchand, c Tommy Howard, 3b Irv Delatte, 1b Roger Sigler, 0-f- Roger Sigler, p-of Gerald Hare, 2b Roger Sigler, p-rf Andy Bourgeois, 3b Andy Bourgeois, 3b Bruce Turner, 2b Hadley Smith, If Gene Achord, cf Bob Steward, 1b Joe Moock, ss Ralph Richoux, c Bob Leake, ss-3b Jack Achord, 2b	21 13 15 21 17 23 12 12 7 21 28 16 17 23 24 16 14 14 11
RUNS YEAR 1948 1950 1951 1952 1953 1954 1955 1956 1957 1958 1959 1960 1961 1962 1963 1964 1965	BATTED IN NAME, POS. Bill Michaelis, if Lee Hedges, ss-of NA Jerry Marchand, c Tommy Howard, 3b Irv Delate, 1b Roger Sigler, of-p Roger Sigler, p-of Gerald Hare, 2b Roger Sigler, p-of Gerald Hare, 2b Roger Sigler, p-of Gerald Hare, 2b Roger Sigler, p-ff Andy Bourgeois, 3b Bruce Turner, 2b Hadley Smith, If Gene Achord, cf Bob Steward, 1b Joe Moock, ss Ralph Richoux, c Bob Leake, ss-3b Jack Achord, 2b Tom Giles, c	21 13 15 21 17 23 12 7 21 28 16 17 23 24 16 14 14 11 11 23
RUNS YEAR 1948 1949 1950 1951 1952 1953 1954 1955 1956 1957 1958 1959 1960 1961 1962 1964 1965 1966	BATTED IN NAME, POS. Bill Michaelis, if Lee Hedges, ss-of NA NA Jerry Marchand, c Tommy Howard, 3b Irv Delate, 1b Roger Sigler, p-of Gerald Hare, 2b Roger Sigler, p-of Gerald Hare, 2b Roger Sigler, p-of Andy Bourgeois, 3b Bruce Turner, 2b Hadley Smith, If Gene Achord, cf Gene Achord, cf Bob Steward, 1b Joe Moock, ss Ralph Richoux, c Bob Leake, ss-3b Jack Achord, 2b Tom Giles, c	21 13 15 21 17 23 12 7 21 28 16 17 23 24 16 14 14 11 11 23 21
RUNS YEAR 1948 1949 1950 1951 1952 1955 1956 1957 1958 1959 1960 1961 1962 1964 1965 1966	BATTED IN NAME, POS. Bill Michaelis, if Lee Hedges, ss-of NA Jerry Marchand, c Tommy Howard, 3b Irv Delatte, 1b Roger Sigler, of-p Roger Sigler, p-of Gerald Hare, 2b Roger Sigler, p-rf Andy Bourgeois, 3b Andy Bourgeois, 3b Bruce Turner, 2b Hadley Smith, If Gene Achord, cf Gene Achord, cf Bob Steward, 1b Joe Moock, ss Ralph Richoux, c Bob Leake, ss-3b Jack Achord, 2b Tom Giles, c Bob Leake, rf Craig Burns, cf	21 13 15 21 17 23 12 12 7 21 28 16 17 23 24 16 14 14 11 11 23 21 18
RUNS YEAR 1948 1949 1950 1951 1952 1953 1954 1955 1956 1957 1958 1959 1960 1961 1962 1964 1965 1966	S BATTED IN NAME, POS. Bill Michaelis, if Lee Hedges, ss-of NA Jerry Marchand, c Tommy Howard, 3b Irv Delatte, 1b Roger Sigler, of-p Roger Sigler, p-of Gerald Hare, 2b Roger Sigler, p-rf Andy Bourgeois, 3b Andy Bourgeois, 3b Bruce Turner, 2b Hadley Smith, If Gene Achord, cf Bob Steward, 1b Joe Moock, ss Ralph Richoux, c Bob Leake, ss-3b Jack Achord, 2b Tom Giles, c Bob Leake, ff Craig Burns, cf Bill Bright, rf	21 13 15 21 17 23 12 7 21 28 16 17 23 24 16 14 14 11 11 23 21
RUNS YEAR 1948 1949 1950 1951 1952 1953 1954 1955 1956 1957 1958 1959 1960 1961 1962 1963 1966 1966 1966	BATTED IN NAME, POS. Bill Michaelis, if Lee Hedges, ss-of NA Jerry Marchand, c Tommy Howard, 3b Irv Delatte, 1b Roger Sigler, of-p Roger Sigler, p-of Gerald Hare, 2b Roger Sigler, p-rf Andy Bourgeois, 3b Andy Bourgeois, 3b Bruce Turner, 2b Hadley Smith, If Gene Achord, cf Gene Achord, cf Bob Steward, 1b Joe Moock, ss Ralph Richoux, c Bob Leake, ss-3b Jack Achord, 2b Tom Giles, c Bob Leake, rf Craig Burns, cf	21 13 15 21 17 23 12 12 7 21 28 16 17 23 24 16 14 14 11 11 23 21 18 25
RUNS YEAR 1948 1949 1950 1951 1952 1953 1955 1956 1957 1958 1959 1960 1961 1962 1963 1966 1966 1967 1968 1969 1970 1971	BATTED IN NAME, POS. Bill Michaelis, if Lee Hedges, ss-of NA NA Jerry Marchand, c Tommy Howard, 3b Irv Delate, 1b Roger Sigler, of-p Roger Sigler, p-of Gerald Hare, 2b Roger Sigler, p-rf Andy Bourgeois, 3b Bruce Turner, 2b Hadley Smith, If Gene Achord, cf Gene Achord, cf Gene Achord, cf Bob Steward, 1b Joe Moock, ss Ralph Richoux, c Bob Leake, ss-3b Jack Achord, 2b Tom Giles, c Bob Leake, rf Craig Burns, cf Bill Bright, rf	21 13 15 21 17 23 12 7 21 28 16 17 23 24 16 14 11 11 23 24 16 14 11 12 3 21 12 23 24 16 14 11 23 21 24 16 21 21 23 24 24 23 24 24 23 24 24 23 24 24 24 24 24 24 24 24 24 24 24 24 24
RUNS YEAR 1948 1949 1950 1951 1952 1953 1954 1955 1956 1957 1958 1959 1960 1961 1963 1964 1965 1966 1967 1968 1969 1970 1971 1972	BATTED IN NAME, POS. Bill Michaelis, if Lee Hedges, ss-of NA NA Jerry Marchand, c Tommy Howard, 3b Irv Delate, 1b Roger Sigler, of-p Roger Sigler, p-of Gerald Hare, 2b Roger Sigler, p-rf Andy Bourgeois, 3b Bruce Turner, 2b Hadley Smith, If Gene Achord, cf Gene Achord, cf Gene Achord, cf Bob Steward, 1b Joe Moock, ss Ralph Richoux, c Bob Leake, ss-3b Jack Achord, 2b Tom Giles, c Bob Leake, ff Craig Burns, cf Bill Bright, rf Craig Burns, cf Mike Miley, ss Gerald Keigley, 3b	21 13 15 21 17 23 12 7 21 28 16 17 23 24 16 17 23 24 16 14 11 11 23 21 12 23 24 22
RUNS YEAR 1948 1949 1950 1951 1952 1953 1954 1955 1956 1957 1958 1959 1960 1961 1962 1964 1965 1966 1967 1968 1969 1970 1970 1971 1972 1973 1974	BATTED IN NAME, POS. Bill Michaelis, if Lee Hedges, ss-of NA NA Jerry Marchand, c Tommy Howard, 3b Irv Delatte, 1b Roger Sigler, p-of Gerald Hare, 2b Roger Sigler, p-of Gerald Mare, 2b Roger Sigler, p-of Gene Achord, cf Gene Achord, cf Goen Achord, cf Bob Steward, 1b Joe Moock, ss Ralph Richoux, c Bob Leake, ss-3b Jack Achord, 2b Tom Giles, c Bob Leake, rf Craig Burns, cf Bill Bright, rf Craig Burns, cf Mike Miley, ss Gerald Keigley, 3b Randy Aldridge, lf Steve Frank, 1b	21 13 15 21 17 23 12 7 21 28 16 17 23 24 16 17 23 24 16 14 11 11 23 21 18 5 28 31 24 22 39
RUNS YEAR 1948 1949 1950 1951 1952 1955 1956 1957 1958 1959 1960 1961 1962 1963 1964 1965 1966 1967 1968 1969 1970 1971 1972 1973 1974	BATTED IN NAME, POS. Bill Michaelis, if Lee Hedges, ss-of NA Jerry Marchand, c Tommy Howard, 3b Irv Delatte, 1b Roger Sigler, of-p Roger Sigler, p-of Gerald Hare, 2b Roger Sigler, p-ff Andy Bourgeois, 3b Andy Bourgeois, 3b Bruce Turner, 2b Hadley Smith, If Gene Achord, cf Gene Achord, cf Bob Steward, 1b Joe Moock, ss Ralph Richoux, c Bob Leake, ss-3b Jack Achord, 2b Tom Giles, c Bob Leake, rf Craig Burns, cf Bill Bright, rf Craig Burns, cf Bill Bright, rf Craig Burns, cf Bill Bright, rf Steve Frank, 1b Vaughan Weiners, 1b	21 13 15 21 17 23 12 7 21 28 16 14 16 14 11 11 23 24 16 14 14 11 11 23 21 8 31 24 25 28 31 24 25 28 31 24 22 39 24
RUNS YEAR 1948 1949 1950 1951 1952 1953 1954 1955 1956 1957 1958 1959 1960 1961 1962 1963 1964 1965 1966 1967 1968 1969 1970 1971 1972	BATTED IN NAME, POS. Bill Michaelis, if Lee Hedges, ss-of NA NA Jerry Marchand, c Tommy Howard, 3b Irv Delate, 1b Roger Sigler, of-p Roger Sigler, p-of Gerald Hare, 2b Roger Sigler, p-of Gerald Kare, 2b Roger Sigler, p-of Gerald Kare, 2b Roger Sigler, p-of Gene Achord, cf Gene Achord, cf Bob Steward, 1b Joe Moock, ss Ralph Richoux, c Bob Leake, ss-3b Jack Achord, 2b Tom Giles, c Bob Leake, ff Craig Burns, cf Bill Bright, ff Craig Burns, cf Bill Bright, ff Steve Frank, 1b Vaughan Meiners, 1b Joey Thibodeaux, c	21 13 15 21 17 23 12 7 21 28 16 14 11 23 24 16 14 11 12 23 24 16 14 11 23 21 18 25 28 31 24 22 39 24 23
RUNS YEAR 1948 1949 1950 1951 1952 1953 1954 1955 1956 1957 1958 1959 1960 1961 1962 1963 1964 1965 1966 1967 1968 1969 1970 1971 1972 1973 1974	BATTED IN NAME, POS. Bill Michaelis, if Lee Hedges, ss-of NA NA Jerry Marchand, c Tommy Howard, 3b Irv Delatte, 1b Roger Sigler, of-p Roger Sigler, p-of Gerald Hare, 2b Roger Sigler, p-of Gerald Hare, 2b Roger Sigler, p-of Andy Bourgeois, 3b Bruce Turner, 2b Hadley Smith, If Gene Achord, cf Gene Achord, cf Gene Achord, cf Bob Steward, 1b Joe Moock, ss Ralph Richoux, c Bob Leake, ss-3b Jack Achord, 2b Tom Giles, c Bob Leake, rf Craig Burns, cf Bill Bright, rf Craig Burns, cf Mike Miley, ss Gerald Keigley, 3b Randy Aldridge, If Steve Frank, 1b Vaughan Meiners, 1b Joey Thibodeaux, c	21 13 15 21 17 23 12 7 12 28 16 17 23 24 16 17 23 24 16 17 23 24 16 14 11 11 23 21 12 23 24 25 28 31 24 22 39 24 23 27
RUNS YEAR 1948 1949 1950 1951 1952 1953 1954 1955 1956 1957 1958 1959 1960 1961 1962 1963 1964 1965 1966 1967 1968 1969 1970 1971 1972	BATTED IN NAME, POS. Bill Michaelis, if Lee Hedges, ss-of NA NA Jerry Marchand, c Tommy Howard, 3b Irv Delatte, 1b Roger Sigler, p-of Gerald Hare, 2b Roger Sigler, p-of Gerald Hare, 2b Roger Sigler, p-of Andy Bourgeois, 3b Bruce Turner, 2b Hadley Smith, If Gene Achord, cf Gene Achord, cf Gene Achord, cf Bob Steward, 1b Joe Moock, ss Ralph Richoux, c Bob Leake, ss-3b Jack Achord, 2b Tom Giles, c Bob Leake, rf Craig Burns, cf Bill Bright, rf Steve Frank, 1b Vaughan Meiners, 1b Joey Thibodeaux, c Tim Wadsworth, c-1b-dh Pete Almaguer, 2b	21 13 15 21 17 23 12 7 21 28 16 14 11 23 24 16 14 11 12 23 24 16 14 11 23 21 18 25 28 31 24 22 39 24 23
RUNS YEAR 1948 1949 1950 1951 1952 1953 1954 1955 1956 1957 1958 1959 1960 1961 1962 1964 1965 1966 1967 1968 1969 1970 1971 1972 1973 1974	BATTED IN NAME, POS. Bill Michaelis, if Lee Hedges, ss-of NA NA Jerry Marchand, c Tommy Howard, 3b Irv Delatte, 1b Roger Sigler, of-p Roger Sigler, p-of Gerald Hare, 2b Roger Sigler, p-of Gerald Hare, 2b Roger Sigler, p-of Andy Bourgeois, 3b Bruce Turner, 2b Hadley Smith, If Gene Achord, cf Gene Achord, cf Gene Achord, cf Bob Steward, 1b Joe Moock, ss Ralph Richoux, c Bob Leake, ss-3b Jack Achord, 2b Tom Giles, c Bob Leake, rf Craig Burns, cf Bill Bright, rf Craig Burns, cf Mike Miley, ss Gerald Keigley, 3b Randy Aldridge, If Steve Frank, 1b Vaughan Meiners, 1b Joey Thibodeaux, c	21 13 15 21 17 23 12 7 12 28 16 17 23 24 16 17 23 24 16 17 23 24 16 17 23 24 16 17 23 24 16 17 23 24 23 24 23 24 23 24 23 24 23 24 23 24 23 24 23 24 23 24 23 24 23 24 23 24 23 24 24 23 24 24 23 24 24 24 24 24 24 24 24 24 24 24 24 24
RUNS YEAR 1948 1949 1950 1951 1952 1953 1954 1955 1956 1957 1958 1959 1960 1961 1962 1963 1964 1965 1966 1967 1968 1969 1970 1971 1972 1973 1974 1975 1976 1977 1978	BATTED IN NAME, POS. Bill Michaelis, if Lee Hedges, ss-of NA NA Jerry Marchand, c Tommy Howard, 3b Irv Delatte, 1b Roger Sigler, p-of Gerald Hare, 2b Roger Sigler, p-of Gerald Hare, 2b Roger Sigler, p-of Andy Bourgeois, 3b Bruce Turner, 2b Hadley Smith, If Gene Achord, cf Gene Achord, cf Bob Steward, 1b Joe Moock, ss Ralph Richoux, c Bob Leake, ss-3b Jack Achord, 2b Tom Giles, c Bob Leake, sr-3b Bob Leake, rf Craig Burns, cf Bill Bright, rf Craig Burns, cf Mike Miley, ss Gerald Keigley, 3b Randy Aldridge, If Steve Frank, 1b Yaughan Meiners, 1b Joey Thibdoeaux, c Tim Wadsworth, c-1b-dh Pete Almaguer, 2b Randy Olsen, If-1b Bill Freidhof, 1b	21 13 15 21 17 23 12 7 21 28 16 17 23 24 16 14 11 23 24 16 14 11 23 21 23 24 23 24 23 24 23 24 23 24 23 24 23 24 23 24 23 24 23 24 23 24 23 24 24 23 24 24 25 24 26 27 21 23 24 26 26 27 21 23 24 26 26 26 26 26 26 26 26 26 26 26 26 26
RUNS YEAR 1948 1949 1950 1951 1952 1955 1956 1957 1958 1959 1960 1961 1962 1963 1964 1965 1966 1967 1968 1969 1970 1971 1972 1973 1974 1975 1976 1977 1978 1977	BATTED IN NAME, POS. Bill Michaelis, if Lee Hedges, ss-of NA Jerry Marchand, c Tommy Howard, 3b Irv Delate, 1b Roger Sigler, of-p Roger Sigler, p-of Gerald Hare, 2b Roger Sigler, p-of Gerald Kare, 2b Roger Sigler, p-of Gene Achord, cf Bob Steward, 1b Joe Moock, ss Ralph Richoux, c Bob Leake, ss-3b Jack Achord, 2b Tom Giles, c Bob Leake, rf Craig Burns, cf Mike Miley, ss Gerald Keigley, 3b Randy Aldridge, lf Steve Frank, 1b Vaughan Meiners, 1b Joey Thibodeaux, c Tim Wadsworth, c-1b-dh Pete Almaguer, 2b Randy Olsen, lf-1b Bill Freidhof, 1b Bill Freidhof, 1b Bill Freidhof, 1b	21 13 15 21 17 23 12 7 21 23 24 16 17 23 24 16 17 23 24 16 14 11 12 3 24 21 12 23 24 21 23 24 21 23 24 23 24 23 24 23 24 23 24 23 24 23 24 23 24 23 24 23 24 23 24 23 24 24 23 24 24 23 24 24 23 24 24 23 24 24 24 24 24 24 24 24 24 24 24 24 24
RUNS YEAR 1948 1949 1950 1951 1952 1953 1954 1955 1956 1957 1958 1959 1960 1961 1962 1963 1964 1965 1966 1967 1968 1969 1970 1971 1972 1973 1974 1975 1976 1977 1978 1979 1980 1981 1982 1983	BATTED IN NAME, POS. Bill Michaelis, if Lee Hedges, ss-of NA NA Jerry Marchand, c Tommy Howard, 3b Irv Delate, 1b Roger Sigler, of-p Roger Sigler, p-of Gerald Hare, 2b Roger Sigler, p-of Andy Bourgeois, 3b Bruce Turner, 2b Hadley Smith, If Gene Achord, cf Gene Achord, cf Gene Achord, cf Bob Steward, 1b Joe Moock, ss Ralph Richoux, c Bob Leake, ss-3b Jack Achord, 2b Tom Giles, c Bob Leake, ss-3b Jack Achord, 2b Tom Giles, c Bob Leake, ff Craig Burns, cf Bill Bright, rf Craig Burns, cf Bill Bright, rf Steve Frank, 1b Vaughan Meiners, 1b Joey Thibodeaux, c Tim Wadsworth, c-1b-dh Pete Almaguer, 2b Randy Jdiridge, If Steve Frank, 1b Vaughan Meiners, 1b Joey Thibodeaux, c	$\begin{array}{cccccccccccccccccccccccccccccccccccc$
RUNS YEAR 1948 1949 1950 1951 1952 1953 1954 1955 1956 1957 1958 1959 1960 1961 1962 1963 1964 1965 1966 1967 1968 1969 1970 1971 1972 1973 1974 1975 1976 1977 1978 1979 1980 1979 1980 1981 1982	BATTED IN NAME, POS. Bill Michaelis, if Lee Hedges, ss-of NA NA Jerry Marchand, c Tommy Howard, 3b Irv Delatte, 1b Roger Sigler, p-of Gerald Hare, 2b Roger Sigler, p-of Gene Achord, cf Goene Achord, cf Bob Steward, 1b Joe Moock, ss Ralph Richoux, c Bob Leake, ss-3b Jack Achord, 2b Tom Giles, c Bob Leake, rf Craig Burns, cf Bill Bright, rf Craig Burns, cf Mike Miley, ss Gerald Keigley, 3b Randy Aldridge, If Steve Frank, 1b Yaughan Meiners, 1b Joey Thibodeaux, c Tim Wadsworth, c-1b-dh Pete Almaguer, 2b Randy Olsen, If-1b Bill Freidhof, 1b Mark Cooper, c John Dixon, 1b Tim Sossamon, rf	$\begin{array}{c} 21 \\ 13 \\ 15 \\ 21 \\ 17 \\ 23 \\ 12 \\ 7 \\ 21 \\ 12 \\ 7 \\ 22 \\ 16 \\ 14 \\ 11 \\ 23 \\ 21 \\ 18 \\ 52 \\ 31 \\ 24 \\ 23 \\ 27 \\ 82 \\ 32 \\ 43 \\ 46 \\ 50 \end{array}$
RUNS YEAR 1948 1949 1950 1951 1952 1953 1954 1955 1956 1957 1958 1959 1960 1961 1962 1963 1964 1965 1966 1967 1968 1969 1970 1971 1972 1973 1974 1975 1976 1977 1978 1979 1980 1981 1982 1983	BATTED IN NAME, POS. Bill Michaelis, if Lee Hedges, ss-of NA NA Jerry Marchand, c Tommy Howard, 3b Irv Delate, 1b Roger Sigler, of-p Roger Sigler, p-of Gerald Hare, 2b Roger Sigler, p-of Andy Bourgeois, 3b Bruce Turner, 2b Hadley Smith, If Gene Achord, cf Gene Achord, cf Gene Achord, cf Bob Steward, 1b Joe Moock, ss Ralph Richoux, c Bob Leake, ss-3b Jack Achord, 2b Tom Giles, c Bob Leake, ss-3b Jack Achord, 2b Tom Giles, c Bob Leake, ff Craig Burns, cf Bill Bright, rf Craig Burns, cf Bill Bright, rf Steve Frank, 1b Vaughan Meiners, 1b Joey Thibodeaux, c Tim Wadsworth, c-1b-dh Pete Almaguer, 2b Randy Jdiridge, If Steve Frank, 1b Vaughan Meiners, 1b Joey Thibodeaux, c	$\begin{array}{cccccccccccccccccccccccccccccccccccc$
RUNS YEAR 1948 1949 1950 1951 1952 1955 1956 1957 1958 1959 1960 1961 1962 1964 1965 1966 1967 1968 1969 1970 1971 1972 1973 1974 1975 1976 1977 1978 1979 1980 1981 1982	BATTED IN NAME, POS. Bill Michaelis, if Lee Hedges, ss-of NA Jerry Marchand, c Tommy Howard, 3b Irv Delatte, 1b Roger Sigler, of-p Roger Sigler, of-p Roger Sigler, p-of Gerald Hare, 2b Roger Sigler, p-of Andy Bourgeois, 3b Andy Bourgeois, 3b Andy Bourgeois, 3b Bruce Turner, 2b Hadley Smith, If Gene Achord, cf Bob Steward, 1b Joe Mock, ss Ralph Richoux, c Bob Leake, ss-3b Jack Achord, 2b Tom Giles, c Bob Leake, srf Craig Burns, cf Bill Bright, rf Craig Burns, cf Bill Bright, rf Dir Wadsworth, c-1b-dh Pete Almaguer, 2b Randy Olsen, If-1b Bill Freidhof, 1b Mark Cooper, c John Dixon, 1b Tim Sossamo, rf Albert Belle, of	$\begin{array}{c} 21 \\ 13 \\ 15 \\ 17 \\ 21 \\ 12 \\ 71 \\ 228 \\ 16 \\ 173 \\ 224 \\ 16 \\ 14 \\ 111 \\ 23 \\ 18 \\ 228 \\ 31 \\ 22 \\ 39 \\ 243 \\ 239 \\ 243 \\ 239 \\ 243 \\ 239 \\ 243 \\ 239 \\ 243 \\ 239 \\ 243 \\ 239 \\ 243 \\ 25 \\ 310 \\ 20 \\ 310 \\ 310 \\ 310 \\ 310 \\ 310 \\ 310 \\ 310 \\ 310 \\ 310 \\ 310 \\ 310 \\ 310 \\ 310 \\ 310 \\ 310 \\ 310 \\ 310 \\ 310 \\ 310 \\ 310 \\ 310 \\ 310 \\ 310 \\ 310 \\ 310 \\ 310 \\ 310 \\ 310 \\ 310 \\ 310 \\ 310 \\ 310 \\ 310 \\ 310 \\ 310 \\ 310 \\ 310 \\ 310 \\ 310 \\ 310 \\ 310 \\ 310 \\ 310 \\ 310 \\ 310 \\ 310 \\ 310 \\ 310 \\ 310 \\ 310 \\ 310 \\ 310 \\ 310 \\ 310 \\ 310 \\ 310 \\ 310 \\ 310 \\ 310 \\ 310 \\ 310 \\ 310 \\ 310 \\ 310 \\ 310 \\ 310 \\ 310 \\ 310 \\ 310 \\ 310 \\ 310 \\ 310 \\ 310 \\ 310 \\ 310 \\ 310 \\ 310 \\ 310 \\ 310 \\ 310 \\ 310 \\ 310 \\ 310 \\ 310 \\ 310 \\ 310 \\ 310 \\ 310 \\ 310 \\ 310 \\ 310 \\ 310 \\ 310 \\ 310 \\ 310 \\ 310 \\ 310 \\ 310 \\ 310 \\ 310 \\ 310 \\ 310 \\ 310 \\ 310 \\ 310 \\ 310 \\ 310 \\ 310 \\ 310 \\ 310 \\ 310 \\ 310 \\ 310 \\ 310 \\ 310 \\ 310 \\ 310 \\ 310 \\ 310 \\ 310 \\ 310 \\ 310 \\ 310 \\ 310 \\ 310 \\ 310 \\ 310 \\ 310 \\ 310 \\ 310 \\ 310 \\ 310 \\ 310 \\ 310 \\ 310 \\ 310 \\ 310 \\ 310 \\ 310 \\ 310 \\ 310 \\ 310 \\ 310 \\ 310 \\ 310 \\ 310 \\ 310 \\ 310 \\ 310 \\ 310 \\ 310 \\ 310 \\ 310 \\ 310 \\ 310 \\ 310 \\ 310 \\ 310 \\ 310 \\ 310 \\ 310 \\ 310 \\ 310 \\ 310 \\ 310 \\ 310 \\ 310 \\ 310 \\ 310 \\ 310 \\ 310 \\ 310 \\ 310 \\ 310 \\ 310 \\ 310 \\ 310 \\ 310 \\ 310 \\ 310 \\ 310 \\ 310 \\ 310 \\ 310 \\ 310 \\ 310 \\ 310 \\ 310 \\ 310 \\ 310 \\ 310 \\ 310 \\ 310 \\ 310 \\ 310 \\ 310 \\ 310 \\ 310 \\ 310 \\ 310 \\ 310 \\ 310 \\ 310 \\ 310 \\ 310 \\ 310 \\ 310 \\ 310 \\ 310 \\ 310 \\ 310 \\ 310 \\ 310 \\ 310 \\ 310 \\ 310 \\ 310 \\ 310 \\ 310 \\ 310 \\ 310 \\ 310 \\ 310 \\ 310 \\ 310 \\ 310 \\ 310 \\ 310 \\ 310 \\ 310 \\ 310 \\ 310 \\ 310 \\ 310 \\ 310 \\ 310 \\ 310 \\ 310 \\ 310 \\ 310 \\ 310 \\ 310 \\ 310 \\ 310 \\ 310 \\ 310 \\ 310 \\ 310 \\ 310 \\ 310 \\ 310 \\ 310 \\ 310 \\ 310 \\ 310 \\ 310 \\ 310 \\ 310 \\ 310 \\ 310 \\ 310 \\ 310 \\ 310 \\ 310 \\ 310 \\ 310 \\ 310 \\ 310 \\ 310 \\ 310 \\ 310 \\ 310 \\ 310 \\ 310 \\ 310 \\ 310 \\ 310 \\ 310 \\ 310 \\ 310 \\ 310 \\ 310 \\ 310 \\ 310 \\ 310 \\ 310 \\ 310 \\ 310 \\ 310 \\ 310 \\ 310 \\ 310 \\ 310 \\ 310 \\ 310 \\ 310 \\ 310 \\ 310 \\ 310 \\ 310 \\ 310 \\ 310 \\ 310 \\ 310 \\ 310 \\ 310 \\ 310 $
RUNS YEAR 1948 1949 1950 1951 1952 1953 1954 1955 1956 1957 1958 1959 1960 1961 1962 1963 1964 1965 1966 1967 1968 1969 1970 1971 1972 1973 1974 1975 1976 1977 1978 1977 1978 1977 1978 1977 1978 1977 1978 1979 1981 1982 1984 1985 1984 1985	BATTED IN NAME, POS. Bill Michaelis, if Lee Hedges, ss-of NA NA Jerry Marchand, c Tommy Howard, 3b Irv Delate, 1b Roger Sigler, of-p Roger Sigler, of-p Roger Sigler, p-of Gerald Hare, 2b Roger Sigler, p-of Andy Bourgeois, 3b Bruce Turner, 2b Hadley Smith, If Gene Achord, cr Gene Achord, cf Gene Achord, cf Gone Achord, cf Bob Steward, 1b Joe Moock, ss Ralph Richoux, c Bob Leake, ss-3b Jack Achord, 2b Tom Giles, c Bob Leake, ss-3b Jack Achord, 2b Tom Giles, c Bob Leake, sf Craig Burns, cf Bill Bright, rf Craig Burns, cf Bill Bright, rf Craig Burns, cf Bill Bright, rf Steve Frank, 1b Vaughan Meiners, 1b Joey Thibodeaux, c Tim Wadsworth, c-1b-dh Pete Almaguer, 2b Randy Olsen, If-1b Bill Freidhof, 1b Bill Freidhof, 1b Craig Faulkmer, c	21 13 15 12 17 23 12 7 12 28 16 17 23 24 16 17 23 24 16 17 23 24 16 17 23 24 16 17 23 24 16 17 23 24 16 17 32 24 26 31 22 28 31 22 23 24 32 23 24 39 24 30 23 26 30 27 30 26 30 27 30 26 30 27 30 27 30 26 30 30 30 26 30 30 30 30 30 30 30 30 30 30 30 30 30

Ralph Richoux, c

1957 Redfield Bryan, ss

1959 Andy Bourgeois, 3b 1960 Frank Naff, 1b

1958 Al White, 2b

23 17

29

RECORDS

### **BOLD TYPE INDICATES SEC LEADERS**

1990	Wes Grisham, lf	72	2013	Mason K
1991		79	2014	Andrew
1992	Todd Walker, 2b Todd Walker, 2b	76 102 *	2015	Kade Sci Cole Fre
	Russ Johnson, ss	74	2018	Zach Wat
1995	Mike Klostermeyer, 1b	62	* - al	so NCAA
1996		103 *	STO	
	Brandon Larson, ss Brad Cresse, c	118 90		LEN BAS NAME, P
1999	Jeff Leaumont, 1b	82	1948	NA
	Brad Cresse, c	106 *	1949	Bob Mea
2001	Todd Linden, of Sean Barker, rf	<b>76</b> 62	1950 1951	NA NA
	Aaron Hill, ss	67	1952	NA
2004	Ryan Patterson, lf	67	1953	Irvin Del
	Nick Stavinoha, rf	65	1954	Dick McN
2006 2007	Quinn Stewart, rf Blake Dean. of	56 46	1955	Paul Zins Roger Si
2008	Blake Dean, of/dh	73	1956	Ed Blanc
2009	Blake Dean, of/dh	71	1957	Redfield
2010 2011	Blake Dean, 1b Mikie Mahtook, of	70 56	1958 1959	Redfield Ronnie J
2012	Raph Rhymes, If	53	1960	Carey Gu
	Mason Katz, 1b	70	1961	Larry Ed
2014 2015	Alex Bregman, ss	47 58	1962	Larry Ed
2015	Chris Chinea, 1b Greg Deichmann, 1b	56 57	1763	Bobby Co Bobby Th
2017		73	1964	Pat Scre
* — a	lso NCAA Leader		1965	NA
RATI	ING AVERAGE		1966	Lyndon M Lyndon M
YEAR		AVG.	1968	Steve Og
1948	NA		1969	Craig Bu
	Lee Hedges, ss-of	.303	1970	Mike Sor
1950 1951	Sinclair Kouns, 1b Gene Murphy, c	.366 .390	1971	Craig Bu Mike Sor
1952	Jerry Marchand, c	.313	1973	Mike Sor
1953		.371	1974	
	Roger Sigler, p-lf Roger Sigler, p-of	.356 .270	1975 1976	Larry W Larry Wr
	Roger Sigler, p-1b	.270	1978	
1957	Ralph Richoux, c	.308	1978	Larry Wr
	Al White, 2b	.388	1979	
1959 1960	Andy Bourgeois, 3b Carey Guglielmo, rf	.310 .295	1980 1981	Chip Mos Chip Mos
	Hadley Smith, If	.333	1982	
1962	Jimmy Field, lf	.356	1983	Mke Saa
1963 1964		.308	1984 1985	Manny M
1965	Bob Stewart, 1b Harry Morel, 3b	.302 .275	1986	Jeff Reb Rob Hart
1966	Terry Smith, 1b	.305	1987	Rob Har
1967	Tom Giles, c	.329	1988	Andy Gal
1968 1969	Bob Leake, rf Phil Lewis, 3b	.323 .238	1989 1990	Ron Lim, Ron Lim,
	Bill Bright, rf	.303	1770	Scott Bel
	Mike Nunally, rf	.395	1991	
1972	Mike Miley, ss	.333	1992	Harry Be
1973 1974	Gerald Keigley, 3b Randy Aldridge, lf	.325 .308	1993	Harry Be Russ Joh
1975	Steve Frank, 1b	.337	1995	Warren I
1976	Tony Toups, ss	.324	1996	Mike Koe
1977 1978	Kenny Klug, 3b Tim Wadsworth, c-1b-	.311 db 250	1997 1998	Mike Koe Josh Dal
1979	Bobby Mariano, 3b	.368	1999	Josh Dal
1980	Chip Moses, ss	.326	2000	Jeremy \
1981	Andy Petrone, 3b	.362	2001	Ryan The
1982 1983	Ken Mulshenock, dh Mark Cooper, c	.325 .377	2002 2003	Sean Bar J.C Holt,
1984	Mark Cooper, c	.326	2004	J.C. Holt,
	Marty Lanoux, 3b	.352	2005	Blake Gil
1986	Jeff Yurtin, 3b Jim Bowie, 1b	.361 .361	2006 2007	Bruce Sp Jared Mi
1987	Albert Belle, of	.349	2007	Jared Mi
1988	Craig Cala, rf	.323		Ryan Sch
1989	Wes Grisham, dh	.364	2009	Jared Mi
1990 1991	Wes Grisham, lf Lyle Mouton, rf	.360 .355	2010 2011	Mikie Ma Mikie Ma
1992	Todd Walker, 2b	.400	2012	JaCoby J
1993		.395	2013	Alex Bre
1994	Russ Johnson, ss	.410	2014	Alex Bre
1995 1996	Warren Morris, 2b Eddy Furniss, 1b	.369 .374	2015	Alex Bre Jake Fra
1997	Brandon Larson, ss	.381	2010	Cole Fre
	Eddy Furniss, 1b	.403		Antoine I
1999 2000	Jeff Leaumont, 1b Brad Cresse, c	.342	CTD	KEOUTS
2000 2001	Brad Cresse, c Bryan Moore, 1b	.388 .373	YEAR	
	Sean Barker, rf	.373	1948	Dick Tho
2003	Aaron Hill, ss	.358	1949	Dick Tho
2004 2005	J.C Holt, cf Nick Stavinoba, rf	.393 .370	1950 1951	NA NA
2005	Nick Stavinoha, rf Steven Waguespack, 1		1951	NA Benny M
2000	Blake Dean, of	.316	1953	Bill Lee .
	Blake Dean, of/dh	.353	1954	Bill Lee .
2009	DJ LeMahieu, inf Micah Gibbs, c	.350 .388	1955 1956	Bill Lee . Roger Si
2010 2011	Mican Gibbs, c Mikie Mahtook, of	.388 .383	1956	Roger Si Roger Si
		.431 *	1958	Bob Loft
			I	

n Katz, 1b	.370	1959	Butch Mixon
w Stevenson, of			Butch Mixon
Scivicque, c Freeman, 2b	.355 .329	1961	Allen Smith Fred Southerla
Watson, of	.327		Steve George
AA Leader			Steve George
		1965	Van Quigley
ASES			Bruce Baudier
E, POS.	SB		Bruce Baudier
leador, of	9		Dick Hicks Mike Lee
			Al Hoaglund
		1970	Randy Wiles
			Randy Wiles
Delatte, 1b	4 3		Randy Wiles
AcMurray, rf Zinser, 3b	3	1973	Randy Wiles Tom Charpenti
Sigler, p-of	4		Paul Stefan
anchard, ss	4		Paul Stefan
eld Bryan, ss	4		Paul Stefan
eld Bryan, 1b ie Johnston, cf	19 10		Mike Lloyd
r Guglielmo, rf	13		Mike Alvarez Don Schneider
Edmonson, 2b	8	1981	Billy Donathan
Edmonson, 2b	5	1982	Billy Donathan Billy Donathan
y Cotten, rf	7		Cal Santarelli
/ Theriot, 1b	7		Robbie Smith
creen, lf	6		Eric Hetzel Mark Guthrie
on Morris. lf-2b	8	1987	
on Morris, ss-lf	4		Russ Springer
Ogin, lf	5		Ben McDonald
Burns, cf	8		Paul Byrd
Sonderegger, lf	9		Chad Ogea
Burns, cf Sonderegger, lf	14 19		Lloyd Peever Mike Sirotka
Sonderegger, of	11		Scott Schultz
Toups, 3b	11		Scott Schultz
Wright, of	25	1996	Eddie Yarnall
Wright, of	20		Doug Thompso
Wright, cf Wright, cf	14 8		Randy Keisler Kurt Ainswort
nan Trimm, cf	20		Brian Tallet
Moses, ss	12		Lane Mestepey
Moses, 2b	15		Bo Pettit
Morse, lf	13		Bo Pettit
Saab, rf	19	2004	Justin Meier
y Mantrana, 2b leboulet, ss	17 34	2005 2006	Greg Smith Clay Dirks
lartwig, of	31	2000	Charlie Furbus
lartwig, of	42		Jared Bradford
Galy, 2b	15	2009	Anthony Ranau
im, cf	33	2010	Austin Ross
im, cf Bethea. ss	24 24		Kevin Gausmar
fouton, rf	24		Kevin Gausma Aaron Nola
Berrios, rf	22		Aaron Nola
Berrios, rf	21		Alex Lange
Johnson, ss	26	2016	Alex Lange
en Morris, 2b	18	2017	Alex Lange
Koerner, cf Koerner, cf	24 17	EADN	ED RUN AVE
Dalton, ss	28		NAME
Dalton, ss	24		Benny McArdle
ny Witten, lf	24	1953	Benny McArdle
Theriot, ss	17	1954	Tom Barfield
Barker, rf	24		Leonard Drude
olt, cf olt, cf	16 21	1956	Roger Sigler Jim Burt
Gill, dh	8	1958	Fred Falkenhei
Sprowl, lf	9	1959	Bob Flowers
Mitchell, cf	18		Bob Flowers
Mitchell, If	16		Allen Smith
Schimpf, 2b Mitchell, of	16 36	1962	Allen Smith Wiley Dial
Mahtook, of	22		Steve George
Mahtook, of	29	1965	Van Quigley
y Jones, 2b	11	1966	Bruce Baudier
Bregman, ss	16		Bruce Baudier
Bregman, ss	12	1968	Mike Tullier
Bregman, ss Fraley, of	38 28		Craig Pemberto Rick Farizo
Freeman, 2b	19		Craig Pemberto
ne Duplantis, of	19		Randy Wiles
		1973	Pat Moock
TS PITCHED	~~	1974	Tom Charpenti
E Fhompson	<b>SO</b> 53		Guy Hollingswo Paul Stefan
Thompson	53 53		Randy Olsen
	55		Mike Lloyd
		1979	Kevin Karcher
y McArdle	64		Don Schneider
ee Jr.	44		Mike Murdock
ee Jr. ee Jr.	24 42		Billy Donathan Cal Santarelli
sigler	42		Mark Guthrie
Sigler	28		Mark Guthrie
oftin	32	1986	Barry Manuel
		I	

ch Mixon	87	19
ch Mixon In Smith	61 75	19 19
d Southerland	64	19
ve George ve George	50 56	19
Quigley	54	19
ce Baudier ce Baudier	53 65	19 19
Hicks	62	19
e Lee	35 35	19
loaglund Idy Wiles	35 70	19
dy Wiles I <b>dy Wiles</b>	65 <b>116</b>	20 20
dy Wiles	59	20
n Charpentier	40	20
ıl Stefan Il Stefan	79 83	20
l Stefan	51	20
e Lloyd e Alvarez	32 43	20
Schneider	48	20
y Donathan y Donathan	38 64	20
Santarelli	91	20
bie Smith Hetzel	87 99	20 20
k Guthrie	122	20
gg Patterson s Springer	109 <b>156</b>	20
McDonald	202	
l Byrd d Ogea	130 <b>140</b>	IN YE
/d Peever	116	19
e Sirotka tt Schultz	105 131	19
tt Schultz	150	19
ie Yarnall 1g Thompson	156 158	19 19
ig mompson idy Keisler	135	19
t Ainsworth	157	19
an Tallet e Mestepey	134 79	19
Pettit	121	19
Pettit tin Meier	99 75	19
g Smith	82	19
/ Dirks rlie Furbush	84 88	19
ed Bradford	90	19
hony Ranaudo tin Ross	159 98	19 19
in Gausman	86	19
in Gausman on Nola	135 122	19 19
on Nota on Nota	134	19
k Lange	131	19
k Lange K Lange	125 150	19 19
		19
RUN AVERAGE ME	ERA	19 19
ny McArdle	2.31	19
ny McArdle n Barfield	2.89 1.33	19
nard Drude	4.25	19
er Sigler Burt	1.74 2.33	19
d Falkenheiner	2.40	19
Flowers	3.00 1.90	19
en Smith	1.34	19
n Smith ey Dial	1.93 2.23	19
ve George	2.32	19
Quigley ce Baudier	3.52 1.10	19 19
ce Baudier ce Baudier	2.11	19
e Tullier	1.35	19
ig Pemberton k <b>Farizo</b>	2.59 <b>0.21</b>	19
ig Pemberton	2.18	19
dy Wiles Moock	1.79 2.71	19 19
n Charpentier	2.50	19
Hollingsworth I Stefan	1.83 1.94	20 20
dy Olsen	3.37	20
e Lloyd in Karcher	2.13	20 20
in Karcher Schneider	2.36 <b>1.38</b>	20
e Murdock	3.73	20
y Donathan Santarelli	3.40 2.74	20
k Guthrie	2.00	20
k Guthrie <b>ry Manuel</b>	3.39 <b>2.37</b>	20

1987	Gregg Patterson	1.84
1988	Ben McDonald	2.65
1989	Curtis Leskanic	3.19
1990	John O'Donoghue	2.88
1991	Mike Sirotka	2.80
1992	Lloyd Peever	1.98
1993	Brett Laxton	1.98
1994	Bhrett McCabe	2.84
1995	Scott Schultz	3.46
1996	Eddie Yarnall	2.38
1997 1998	Chris Demouy	3.63 4.24
1990	Doug Thompson Kurt Ainsworth	4.24 3.45
2000	Brian Tallet	3.45
2001	Lane Mestepev	3.75
2002	Lane Mestepey	2.59
2003	Justin Meier	2.83
2004	Clay Dirks	3.43
2005	Jason Determann	2.30
2006	Derik Olvey	3.50
2007	Jared Bradford	4.41
2008	Louis Coleman	1.95
2009	Louis Coleman	2.93
2010	Austin Ross	5.22
2011 2012	Kurt McCune Kevin Gausman	3.31 2.77
2012	Aaron Nola	1.57
2013	Aaron Nola	1.57
2015	Alex Lange	1.97
2016	Jared Poche'	3.35
2017	Alex Lange	2.97
	NGS PITCHED	IP
YEAR 1948		IP 72.2
1940	Dick Thompson Dick Thompson	58.2
1950	NA	30.2
1951	Bud McDonald	41.2
1952	Benny McArdle	78
1953	Benny McArdle	56
1954	Roger Sigler	33
1955 1956	Leonard Drude	72 83.1
1957	Roger Sigler Leonard Drude	47
1958	Bob Loftin	58.2
1959	Butch Mixon	69
1960	Allen Smith	70.1
1961	Allen Smith	88
1962	Allen Smith	79
1963 1964	Steve George Steve George	68.2 69.2
1965	Van Quigley	69
1966	Van Quigley	55.2
1967	Bruce Baudier	72.2
1968	Dick Hicks	74.1
1969	Dale Burch	59.1
1970 1971	Randy Wiles	79.1
1971	Louis Farmer Randy Wiles	81.1 90.2
1973	Pat Moock	66.1
1974	Pat Moock	56.2
1975	Pat Moock	96.2
1976	Paul Stefan	97.1
1977	Paul Stefan	94.2
1978	Jim Uremovich	76.1
1979	Mike Alvarez	84.1
1980	Mike Alvarez	70
1981	Mike Murdock	67.2
1982 1983	Billy Donathan Cal Santarelli	65 82
1984	Robbie Smith	105
	Eric Hetzel	
1985	EFIC Helzel	105
1985 1986	Stan Loewer	105 123.2
		123.2 122
1986 1987 1988	Stan Loewer Gregg Patterson Russell Springer	123.2 122 119
1986 1987 1988 1989	Stan Loewer Gregg Patterson Russell Springer Ben McDonald	123.2 122 119 152.1
1986 1987 1988 1989 1990	Stan Loewer Gregg Patterson Russell Springer Ben McDonald Paul Byrd	123.2 122 119 152.1 140.2
1986 1987 1988 1989 1990 1991	Stan Loewer Gregg Patterson Russell Springer Ben McDonald Paul Byrd Chad Ogea	123.2 122 119 152.1 140.2 131.1
1986 1987 1988 1989 1990	Stan Loewer Gregg Patterson Russell Springer Ben McDonald Paul Byrd Chad Ogea Lloyd Peever	123.2 122 119 152.1 140.2
1986 1987 1988 1989 1990 1991 1992 1993 1994	Stan Loewer Gregg Patterson Russell Springer Ben McDonald Paul Byrd Chad Ogea Lloyd Peever Mike Sirotka Scott Schultz	123.2 122 119 152.1 140.2 131.1 104.2 145 118.2
1986 1987 1988 1989 1990 1991 1992 1993 1994 1995	Stan Loewer Gregg Patterson Russell Springer Ben McDonald Paul Byrd Chad Ogea Lloyd Peever Mike Sirotka Scott Schultz Scott Schultz	123.2 122 119 152.1 140.2 131.1 104.2 145 118.2 117
1986 1987 1988 1989 1990 1991 1992 1993 1994 1995 1996	Stan Loewer Gregg Patterson Russell Springer Ben McDonald Paul Byrd Chad Ogea Lloyd Peever Mike Sirotka Scott Schultz Scott Schultz Eddie Yarnall	123.2 122 119 152.1 140.2 131.1 104.2 145 118.2 117 124.2
1986 1987 1988 1990 1991 1992 1993 1994 1995 1996 1997	Stan Loewer Gregg Patterson Russell Springer Ben McDonald Paul Byrd Chad Ogea Lloyd Peever Mike Sirotka Scott Schultz Scott Schultz Eddie Yarnall Patrick Coogan	123.2 122 119 152.1 140.2 131.1 104.2 145 118.2 117 124.2 125
1986 1987 1988 1989 1990 1991 1992 1993 1994 1995 1996	Stan Loewer Gregg Patterson Russell Springer Ben McDonald Paul Byrd Chad Ogea Lloyd Peever Mike Sirotka Scott Schultz Scott Schultz Eddie Yarnall	123.2 122 119 152.1 140.2 131.1 104.2 145 118.2 117 124.2
1986 1987 1988 1989 1990 1991 1992 1993 1994 1995 1996 1997 <b>1998</b> 1999 2000	Stan Loewer Gregg Patterson Russell Springer Ben McDonald Paul Byrd Chad Ogea Lloyd Peever Mike Sirotka Scott Schultz Scott Schultz Eddie Yarnall Patrick Coogan <b>Doug Thompson</b> Kurt Ainsworth Brian Tallet	123.2 122 119 152.1 140.2 131.1 104.2 145 118.2 117 124.2 125 <b>121</b> 130.1 143.1
1986 1987 1988 1989 1990 1991 1992 1993 1994 1995 1996 1997 <b>1998</b> 1999 2000 <b>2001</b>	Stan Loewer Gregg Patterson Russell Springer Ben McDonald Paul Byrd Chad Ogea Lloyd Peever Mike Sirotka Scott Schultz Eddie Yarnall Patrick Coogan Doug Thompson Kurt Ainsworth Brian Tallet Lane Mestepey	123.2 122 119 152.1 140.2 131.1 104.2 145 118.2 117 124.2 125 <b>121</b> 130.1 143.1 <b>139.1</b>
1986 1987 1988 1990 1991 1992 1993 1994 1995 1996 1997 <b>1998</b> 1999 2000 <b>2001</b> <b>2002</b>	Stan Loewer Gregg Patterson Russell Springer Ben McDonald Paul Byrd Chad Ogea Lloyd Peever Mike Sirotka Scott Schultz Eddie Yarnall Patrick Coogan <b>Doug Thompson</b> Kurt Ainsworth Brian Tallet <b>Lane Mestepey</b> Lane Mestepey	123.2 122 119 152.1 140.2 131.1 104.2 145 118.2 117 124.2 125 <b>121</b> 130.1 143.1 <b>139.1</b> 142.1
1986 1987 1988 1990 1991 1992 1993 1994 1995 1996 1997 <b>1998</b> 1999 2000 <b>2001</b> <b>2002</b> 2003	Stan Loewer Gregg Patterson Russell Springer Ben McDonald Paul Byrd Chad Ogea Lloyd Peever Mike Sirotka Scott Schultz Scott Schultz Eddie Yarnall Patrick Coogan <b>Doug Thompson</b> Kurt Ainsworth Brian Tallet <b>Lane Mestepey</b> Lane Mestepey	123.2 122 119 152.1 140.2 131.1 104.2 145 118.2 125 <b>121</b> 130.1 130.1 139.1 139.1 142.1 110
1986 1987 1988 1990 1991 1992 1993 1994 1995 1996 1997 <b>1998</b> 1999 2000 <b>2001</b> <b>2002</b> 2003 2004	Stan Loewer Gregg Patterson Russell Springer Ben McDonald Paul Byrd Chad Ogea Lloyd Peever Mike Sirotka Scott Schultz Scott Schultz Eddie Yarnall Patrick Coogan <b>Doug Thompson</b> Kurt Ainsworth Brian Tallet <b>Lane Mestepey</b> Lane Mestepey Justin Meier	123.2 122 119 152.1 140.2 131.1 104.2 145 118.2 125 <b>121</b> 130.1 143.1 <b>139.1</b> <b>139.1</b> <b>110</b> <b>110</b> <b>110</b> <b>110</b>
1986 1987 1988 1990 1991 1992 1993 1994 1995 1996 1997 <b>1998</b> 1999 2000 <b>2001</b> <b>2002</b> 2003	Stan Loewer Gregg Patterson Russell Springer Ben McDonald Paul Byrd Chad Ogea Lloyd Peever Mike Sirotka Scott Schultz Scott Schultz Eddie Yarnall Patrick Coogan <b>Doug Thompson</b> Kurt Ainsworth Brian Tallet <b>Lane Mestepey</b> Lane Mestepey	123.2 122 119 152.1 140.2 131.1 104.2 145 118.2 125 <b>121</b> 130.1 130.1 139.1 139.1 142.1 110
1986 1987 1988 1989 1990 1991 1992 1993 1994 1995 1996 1997 <b>1998</b> 1999 <b>2000</b> <b>2001</b> <b>2002</b> 2003 2004 2004 2005 2006	Stan Loewer Gregg Patterson Russell Springer Ben McDonald Paul Byrd Chad Ogea Lloyd Peever Mike Sirotka Scott Schultz Scott Schultz Eddie Yarnall Patrick Coogan <b>Doug Thompson</b> Kurt Ainsworth Brian Tallet <b>Lane Mestepey</b> Lane Mestepey Lane Mestepey Justin Meier Greg Smith Clay Dirks Jared Bradford	123.2 122 119 152.1 140.2 131.1 104.2 145 118.2 125 <b>121</b> 130.1 143.1 <b>139.1</b> 142.1 110 100.2 104 88 896
1986 1987 1988 1989 1990 1991 1992 1993 1994 1995 1996 1997 <b>1998</b> 2000 <b>2001</b> <b>2002</b> 2003 2004 2005 2004	Stan Loewer Gregg Patterson Russell Springer Ben McDonald Paul Byrd Chad Ogea Lloyd Peever Mike Sirotka Scott Schultz Eddie Yarnall Patrick Coogan <b>Doug Thompson</b> Kurt Ainsworth Brian Tallet <b>Lane Mestepey</b> Lane Mestepy Lane Mestepy Justin Meier Greg Smith Clay Dirks Jared Bradford	123.2 122 119 152.1 140.2 131.1 104.2 118.2 117 124.2 125 <b>121</b> 130.1 143.1 <b>139.1</b> 143.1 <b>139.1</b> 110 100.2 104 88 96.
1986 1987 1988 1989 1990 1991 1992 1993 1994 1995 1994 1995 1996 2000 2001 2001 2002 2003 2004 2005 2006 2007 2008 2008 2008	Stan Loewer Gregg Patterson Russell Springer Ben McDonald Paul Byrd Chad Ogea Lloyd Peever Mike Sirotka Scott Schultz Eddie Yarnall Patrick Coogan <b>Doug Thompson</b> Kurt Ainsworth Brian Tallet <b>Lane Mestepey</b> Nate Bumstead Justin Meier Greg Smith Clay Dirks Jared Bradford Jared Bradford	123.2 122 119 152.1 140.2 131.1 104.2 145 118.2 125 <b>121</b> 130.1 142.1 139.1 142.1 100 100.2 104 88 96 98.1 <b>129</b>
1986 1987 1988 1989 1990 1991 1992 1993 1994 1995 1996 1997 <b>1998</b> 2000 <b>2001</b> <b>2002</b> 2003 2004 2005 2004	Stan Loewer Gregg Patterson Russell Springer Ben McDonald Paul Byrd Chad Ogea Lloyd Peever Mike Sirotka Scott Schultz Eddie Yarnall Patrick Coogan <b>Doug Thompson</b> Kurt Ainsworth Brian Tallet <b>Lane Mestepey</b> Lane Mestepy Lane Mestepy Justin Meier Greg Smith Clay Dirks Jared Bradford	123.2 122 119 152.1 140.2 131.1 104.2 118.2 117 124.2 125 <b>121</b> 130.1 143.1 <b>139.1</b> 143.1 <b>139.1</b> 110 100.2 104 88 96.

2012	Kevin Gausman Kevin Gausman	89.2 123.2
2012	Aaron Nola	123.2 126
2014	Aaron Nola	116.1
2015	Alex Lange	114
2016 2017	Alex Lange Alex Lange	111.2 124.1
	-	124.1
	HING VICTORIES	
<b>YEAR</b> 1948	NAME Dick Thompson	WINS 2
1740	Julius Bensel	2
1949	Bud McDonald	2
1950	Dick Thompson NA	2
1951	Benny McArdle	3
	Bud McDonald	3
1952 1953	Benny McArdle Benny McArdle	7 4
1954	Bill Lee, Jr	2
	Al King	2
1955	Roger Sigler Leonard Drude	2 2
1755	Bill Lee, Jr.	2
1956	Roger Sigler	6
1957 1958	Roger Sigler Bob Loftin	4 5
1950	Butch Mixon	5
1960	Butch Mixon	5
1961	Allen Smith Allen Smith	5 10
1962	Allen Smith	7
1963	Wiley Dial	6
1964	Steve George	6
1965 1966	Van Quigley Bruce Baudier	4
	Ken Schuetz	3
1967	Van Quigley	3
1967	Bruce Baudier Dick Hicks	6
1969	Dale Burch	5
1970	Randy Wiles	5
1971 <b>1972</b>	Louis Farmer Randy Wiles	7 8
1973	Pat Moock	8
1974	Tom Charpentier	6
1975 1976	Pat Moock Paul Stefan	10 10
1977	Paul Stefan	6
1978	Mike Lloyd Jim Uremovich	3 3
	Don Schneider	3
1979	Mike Alvarez	9
1980 1981	Don Schneider Bill Van Loon	8 8
1982	Billy Donathan	9
1983 1984	Cal Santarelli Robbie Smith	9 7
1704	Clay Parker	7
1985	Eric Hetzel	10
1986	Stan Loewer	<b>14</b> 11
1987 1988	Gregg Patterson Ben McDonald	13
1989	Curtis Leskanic	15
1990 1991	Paul Byrd Chad Ogea	17 14
1992	Lloyd Peever	14
1993	Mike Sirotka	12
1994	Brett Laxton Scott Schultz	12 12
1995	Scott Schultz	11
1996	Eddie Yarnall	11
1997 1998	Patrick Coogan Doug Thompson	14 12
1999	Kurt Ainsworth	13
2000	Brian Tallet	15
2001 2002	Lane Mestepey Lane Mestepey	11 11
2003	Nate Bumstead	11
2004	Nate Bumstead	10
2005	Clay Dirks Greg Smith	10 10
2006	Derik Olvey	6
2005	Chase Dardar	6 10
2007 2008	Jared Bradford Jared Bradford	10 10
2009	Louis Coleman	14
2010 2011	five pitchers Kurt McCune	5 7
2011 2012	Kurt McCune Kevin Gausman	12
2013	Aaron Nola	12
2014 2015	Aaron Nola	11 12
2015	Alex Lange Jared Poche'	9
2017	Jared Poche'	12



First Baseman Eddy Furniss (1995-98)



Shortstop Jason Williams (1993-96)



## **Batting**

### MOST GAMES

Season:	73 by Ryan Schimpf (2009); by Johnny
	Tellechea, Andy Sheets, Tookie Johnson
	(1991); by Wes Grisham, Tim Clark,
	Scott Bethea (1990)

Career: 266 by Jason Williams (1993-96)

### MOST AT BATS

Game:	8 by Jim Hathorne and Duane Dewey vs.
	Tulane (4-5-79)
Season:	293 by Ryan Patterson (2004)

Career: 1,019 by Jason Williams (1993-96)

### MOST RUNS SCORED

- Game: 5 by 10 players; most recently by Kramer Robertson vs. Georgia (3-17-17) Season: 95 by Nathan Dunn (1996)
- Career: 270 by Jason Williams (1993-96) SEC RECORD

### MOST HITS

Game:	6 by Antoine Duplantis vs. Georgia (3-17-17)	
	( ,	
Soscon.	110 by Brandon Larson (1997)	

Career: 352 by Eddy Furniss (1995-98) - SEC RECORD

### MOST SINGLES

Game: 5 by Craig Faulkner vs. Oral Roberts (3-21-87); by Antoine Duplantis vs. Georgia (3-17-17) Season: 85 by Raph Rhymes (2012)

Career: 238 by Jason Williams (1993-96)

### MOST DOUBLES

Game: 3 on 20 occasions; most recently by Kramer Robertson vs. Georgia (3-17-17) Season: 36 by Brad Hawpe (2000) - SEC RECORD Career: 87 by Eddy Furniss (1995-98) - SEC RECORD

### MOST TRIPLES

Game: 2 on 13 occasions; most recently by Jake Fraley vs. Princeton (2-28-15) Season: 11 by Todd Walker (1993) Career: 15 by Todd Walker (1992-94)

### MOST HOME RUNS

Game: 3 by Mark Cooper vs. Ole Miss (4-9-83);by Eddy Furniss at Arkansas (4-21-95); by Eddy Furniss vs. Georgia (3-17-96);by Brandon Larson vs. Duke (2-23-97); by Brandon Larson at La. Tech (3-25-97); by Eddy Furniss at Auburn (3-13-98); by Eric Hendrickson vs. Ohio (3-5-99); by Brad Cresse vs. UL-Monroe (5-27-00); by Zeph Zinsman vs. Duquesne (2-23-01); by Quinn Stewart vs. Stetson (3-11-06); by Leon Landry at Mississippi State (5-16-09)

Season:40 by Brandon Larson (1997) - SEC RECORD

Career: 80 by Eddy Furniss (1995-98) - SEC RECORD

### MOST RUNS BATTED IN

Game: 9 by Eric Hendrickson vs. Ohio (3-5-99) Season: 118 by Brandon Larson (1997) - SEC RECORD

Career: 308 by Eddy Furniss (1995-98) - SEC RECORD

### **MOST TOTAL BASES**

Game: 16 by Eddy Furniss at Auburn (3-13-98) Season: 250 by Brandon Larson (1997) - SEC RECORD

Career: 689 by Eddy Furniss (1995-98) - SEC RECORD

### HIGHEST SLUGGING PERCENTAGE

Season: .898 by Eddy Furniss (1998) Career: .727 by Eddy Furniss (1995-98)

### MOST SACRIFICE FLIES

Game: 2 on several occasions; most recently by Greg Deichmann vs. Maryland (2-25-17) Season: 10 by Wes Grisham (1990); by Blake Dean (2009)

Career: 27 by Blake Dean (2007-10)

### MOST SACRIFICE BUNTS

Game:	2 on several occasions; most recently by Cole Freeman vs. Georgia (3-17-17)
Season:	16 by Cole Freeman (2017)
Career:	37 by Tyler Hanover (2009-12)

### MOST WALKS

Game:	4 on several occasions; most recently by
	Greg Deichmann at Miss. State (5-18-17)
Season	: 77 by Andy Galy (1987)
Career:	191 by Eddy Furniss (1995-98)

### MOST STRIKEOUTS

- Game: 5 by Tim Lanier at Nicholls State (4-26-94); by Casey Cuntz vs. South Carolina (4-5-97)
- Season: 73 by Gary Hymel (1991) Career: 213 by Brad Cresse (1997-2000)

MOST STOLEN BASES Game: 4 by Wally McMakin vs. Michigan State (3-21-75); by Jared Mitchell vs. Kentucky (3-15-09); by Leon Landry vs. William & Mary (2-28-10); by Alex Bregman vs. Northwestern State (4-8-15) Season: 42 by Rob Hartwig (1986-87) Career: 73 by Rob Hartwig (1986-87)

### **HIGHEST BATTING AVERAGE**

(Minimum of two at bats per team game) Season: .431 by Raph Rhymes (2012) Career: .396 by Todd Walker (1992-94)

### LONGEST HITTING STREAK

Season: 33 games by Todd Walker (1993)

RECORDS

## **Individual Records**

## Pitching

## MOST INNINGS PITCHED

Game: 10.2 by Russell Springer vs. Kentucky (3-20-88) Season: 152.1 by Ben McDonald (1989) Career: 480 by Lane Mestepey (2001-05)

### **MOST APPEARANCES**

Season: 41 by Barry Manuel (1986); by Rick Greene (1991) Career: 110 by Paul Bertuccini (2007-10)

### MOST STRIKEOUTS

Game: 24 by Butch Mixon vs. Southwestern Louisiana (4-28-59) - SEC RECORD Season: 202 by Ben McDonald (1989) - SEC RECORD

Career: 409 by Scott Schultz (1992-95)

### MOST WALKS

Game: 11 by Eddie Olsen vs. Ole Miss (3-20-77); by John Chadwick vs. Miss. State (4-4-66) Season: 79 by Dan Kite (1988) Career: 183 by Dan Kite (1986-88)

### MOST HITS ALLOWED

Game: 15 by Scott Schultz at Auburn (5-6-94) Season: 158 by Lane Mestepey (2001) Career: 535 by Lane Mestepey (2001-05)

### **MOST WILD PITCHES**

Game: 6 by Scott Schultz vs. Alabama (4-28-95) Season: 20 by Kurt Ainsworth (1999) Career: 45 by Scott Schultz (1992-95)

### MOST STARTS

Season: 22 by Ben McDonald (1988); by Mark Guthrie (1986) Career: 70 by Jared Poche' (2014-17)

### MOST SHUTOUTS

Season: 3 by Randy Wiles (1970); by Ben McDonald (1989); by Brian Tallet (2000); by Aaron Nola (2013) Career: 7 by Randy Wiles (1970-73)

### MOST COMPLETE GAMES

Season: 10 by Mike Sirotka (1993); by Ben McDonald (1988); by Paul Stefan (1976) Career: 27 by Pat Moock (1972-75)

### LOWEST EARNED RUN AVERAGE

Season: 0.21 by Rick Farizo (1970) - SEC RECORD Career: 1.70 by Bruce Baudier (1966-67)

### HIGHEST WON-LOST PERCENTAGE

Season: 1.000 by Lloyd Peever (14-0, 1992); by Alex Lange (12-0, 2015) Career: .880 by Patrick Coogan (22-3, 1995-97)

### MOST WINS

Season: 17 by Paul Byrd (17-6, 1990) Career: 39 by Jared Poche' (39-13, 2014-17)

### **MOST LOSSES**

Season: 9 by Charlie Furbush (2007) Career: 20 by Lane Mestepey (2001-05)

### **MOST SAVES**

Season: 16 by Matty Ott (2009); by Chris Cotton (2013) Career: 33 by Matty Ott (2009-11)

### FEWEST HITS ALLOWED

(Per Nine Innings) Season: 4.07 by Fred Southerland (25 hits in 55.1 IP, 1962) Career: 5.33 by Barry Manuel (80 hits in 135 IP, 1985-87)

### FEWEST WALKS ALLOWED (Per Nine Innings)

(Per Nine Innings) Season: 0.58 by Chris Cotton (3 walks in 46.2 IP, 2013) Career: 1.13 by Chris Cotton (16 walks in 127.1 IP, 2010-13)

MOST STRIKEOUTS

### (Per Nine Innings)

Season: 14.33 by Russell Springer (68 Ks in 42.2 IP, 1987) Career: 11.88 by Eddie Yarnall (260 Ks in 197 IP, 1994-96)

### MOST RUNS ALLOWED

Game: 15 by Chuck Voorhies vs. Michigan State (3-22-75) Season: 77 by Lane Mestepey (2001) Career: 249 by Lane Mestepey (2001-05)

### MOST EARNED RUNS ALLOWED

Game: 11 by Ben McDonald vs. Texas (6-8-89) Season: 68 by Brandon Bowe (1999); by Bo Pettit (2003) Career: 192 by Lane Mestepey (2001-05)

**MOST PICKOFFS** Season: 19 by John O'Donoghue (1990)

## Fielding

### MOST PUT OUTS

Game: 25 by Chris Chinea at Alabama (4-2-15) Season: 633 by Kenny Jackson (1993) Career: 1598 by Eddy Furniss (1995-98)

### MOST ASSISTS

Game: 10 on four occasions; most recently by Michael Hollander vs. Ole Miss (4-14-07)

Season: 246 by Ryan Theriot (2001) Career: 625 by Jason Williams (1993-96); by Ryan Theriot (1999-2001)

### **MOST ERRORS**

Game: 4 on four occasions; most recently by Michael Hollander vs. New Orleans (3-29-05) Season: 33 by Keith Osik (1989)

Career: 74 by Mike Croswell (1975-78)



Pitcher Randy Wiles (1970-73)



Pitcher Scott Schultz (1992-95)



Pitcher Russ Springer

(1987-89)



Pitcher Rick Farizo (1968-71)



Head Coach Jim Smith (1966-78)



## Batting

 MOST AT BATS

 Game:
 61 at Alabama (4-20-13)

 Season:
 2,542 (2000)

 MOST RUNS SCORED

 Inning:
 18 vs. Georgia Tech (7th inning, 5-26-96)

 Game:
 29 vs. Georgia Tech (5-26-96)

 Season:
 673 (1997)

 MOST HITS

 Game:
 27 vs. Evansville (3-14-90)

 Season:
 864 (2000)

 MOST SINGLES

 Game:
 19 at Miss. State (5-19-95)

 Season:
 558 (2000)

MOST DOUBLESGame:10 vs. Arkansas (3-22-98)Season:194 (2000) - SEC RECORD

MOST TRIPLES Game: 3 on 16 occasions; most recently vs. Maryland (2-25-17) Season: 37 (1993)

MOST HOME RUNSGame:8 vs. Southern California (5-30-98)Season:188 (1997) - NCAA RECORD

MOST RUNS BATTED INGame:28 vs. Georgia Tech (5-26-96)Season:632 (1997) - SEC RECORD

MOST TOTAL BASESGame:54 at Louisiana College (3-14-92)Season:1,523 (1997)

HIGHEST SLUGGING PERCENTAGE Game: 1.073 vs. Northwestern State (5-13-14) Season: .607 (1997)

MOST SACRIFICE FLIES

Game: 4 on three occasions, most recently vs. Jackson State (5-31-13) Season: 48 (1996)

### MOST SACRIFICE BUNTS

Game: 4 on nine occasions, most recently at Alabama (4-2-15) Season: 56 (2011)

### MOST WALKS RECEIVED

Game: 16 vs. Mercer (2-18-89); vs. Mercer (2-19-89); vs. Florida (3-2-91) Season: 444 (1989)

### MOST STRIKEOUTS

 Game:
 21 vs. Tulane (11 innings, 4-30-65)

 Season:
 585 (1997)

 MOST STOLEN BASES

 Game:
 10 vs. Michigan St. (3-21-75)

 Season:
 156 (1987)

 MOST LEFT ON BASE

 Game:
 22 vs. Tulane (14 innings, 4-5-79)

 Season:
 613 (2000)

BATTING AVERAGE High: .340 (2000) Low: .210 (1969)

HITS PER GAME High: 12.52 (2000) Low: 6.06 (1969)

**RUNS PER GAME** High: 9.67 (1996) Low: 2.83 (1969)

 WALKS PER GAME

 High:
 6.17 (1989)

 Low:
 2.79 (1965)

 STRIKEOUTS PER GAME

 High:
 8.37 (1998)

 Low:
 3.81 (1981)

## Fielding

HIGHEST FIELDING PERCENTAGE Season: .980 (2012, 2013, 2017)

MOST PUT OUTS

Game: 48 vs. South Alabama (16 innings, 4-10-72); at Alabama (16 innings, 4-20-13); at Alabama (16 innings, 4-2-15) Season: 1,933 (2009)

MOST ASSISTS Game: 29 at Alabama (16 innings, 4-2-15) Season: 830 (1993)

 MOST ERRORS


 Game:
 8 vs. Auburn (3-4-84)

 Season:
 125 (1993)

MOST DOUBLE PLAYS TURNED Game: 5 vs. Georgia (4-13-02); vs. Mississippi State (3-26-04) Season: 73 (2002)

MOST TRIPLE PLAYS TURNED

Game: 1 vs. New Orleans (4-28-81); vs. Oklahoma (5-23-97); vs. Ole Miss (3-28-99) Season: 1 (1981, 1997, 1999)



Pitcher Clay Parker (1982-85)

RECORDS

## **Team Records**

## Pitching

 
 MOST INNINGS PITCHED

 Game:
 16 vs. South Alabama (4-10-72); 16 at Alabama (4-20-13); 16 at Alabama (4-2-15)

 Season:
 644.1 (2009)

MOST STRIKEOUTS PITCHED Game: 24 vs. Southwestern La. (4-28-59) Season: 682 (1997)

MOST WALKS ALLOWED Game: 16 vs. Tulane (3-10-83) Season: 292 (1988)

 MOST RUNS ALLOWED

 Inning:
 12 vs. Miss. St. (3rd inning, 4-10-78)

 Game:
 28 at Alabama (5-10-97)

 Season:
 402 (1999)

MOST EARNED RUNS ALLOWEDGame:22 at Alabama (5-10-97)Season:351 (2010)

MOST HITS ALLOWEDGame:28 at Alabama (5-10-97)Season:661 (2000)

MOST WILD PITCHES Game: 6 vs. Alabama (4-28-95) Season: 69 (1999)

MOST APPEARANCES Game: 11 vs. McNeese State (3-11-15); vs. Grambling (4-4-17) Season: 289 (2013)

SAVES High 22 (2009) Low: 0 (1976)

**COMPLETE GAMES** High: 25 (1979, 1968)

Low: 1 (2010)

 EARNED RUN AVERAGE

 High:
 6.08 (1981)

 Low:
 1.75 (1968)

 STRIKEOUTS PITCHED PER GAME

 High:
 9.74 (1997)

 Low:
 3.78 (1978)

 WALKS ALLOWED PER GAME

 High:
 5.22 (1982)

 Low:
 2.46 (2012)

 HITS ALLOWED PER GAME

 High:
 10.4 (2007)

 Low:
 4.79 (1968)

**RUNS ALLOWED PER GAME** High: 6.92 (1981) Low: 1.91 (1968)

## Season

 GAMES PLAYED

 High:
 73 (1990, 1991. 2009)

 Low:
 19 (1965)

 GAMES WON

 High:
 57 (1997, 2013) - SEC RECORD

 Low:
 6 (1965)

GAMES LOST High: 34 (1978) Low: 11 (2013)

**CONSECUTIVE GAMES WON** Season: 23 (2008)

**CONSECUTIVE GAMES LOST** Season: 11 (1982)

 GAMES
 WON AT HOME

 High:
 39 (2013)

 Low:
 6 (1965)

 GAMES WON AWAY FROM HOME

 High:
 24 (1989, 2000)

 Low:
 0 (1965)

 CONFERENCE WINS

 High:
 23 (2013)

 Low:
 4 (1977, 1969, 1966, 1965)

 CONFERENCE LOSSES

 High:
 18 (1978)

 Low:
 3 (1975)

 WON-LOST PERCENTAGE

 High:
 .838 (57-11, 2013)


 Low:
 .282 (12-34, 1978)



Outfielder Ryan Patterson (2003-05)



Pitcher Pat Moock (1972-75)



Jason Determann posted a 19-5 mark and a 3.13 ERA during his LSU career (2002-05).



Head Coach Ray Didier led LSU to the 1961 SEC title.

## **Individual Honors**

Louis Coleman • 2009 First-Team All-American



### **ALL-AMERICA**

2017 **Greg Deichmann**, OF, Collegiate Baseball, Baseball America, ABCA, NCBWA, D1 Baseball, Perfect Game (1st Team) **Alex Lange**, RHP, Collegiate Baseball, Baseball

America, ABCA, NCBWA, D1 Baseball (2nd Team) Kramer Robertson, SS, Collegiate Baseball (3rd Team); Perfect Game (Honorable Mention)

- 2016 Kramer Robertson, SS, Collegiate Baseball (2nd Team)
- 2015 Alex Bregman, SS, Collegiate Baseball, Baseball America, D1 Baseball (1st Team); NCBWA, ABCA, Perfect Game (2nd Team)
  Alex Lange, RHP, Collegiate Baseball, Baseball America, NCBWA, Perfect Game (1st Team); ABCA, D1 Baseball (2nd Team)
  Kade Scivicque, C, D1 Baseball (1st Team); Collegiate Baseball, Baseball America (2nd Team); NCBWA, Perfect Game (3rd Team)
  Andrew Stevenson, OF, Baseball America, D1 Baseball (3rd Team)
  Chies Chines, 18, Collegiate Baseball

Chris Chinea, 1B, Collegiate Baseball, NCBWA (3rd Team)

- 2014 Aaron Nola, RHP, Baseball America, Collegiate Baseball, ABCA, Perfect Game, NCBWA (1st Team)
- 2013 Alex Bregman, SS, Baseball America, ABCA, Perfect Game (1st Team); NCBWA (2nd Team); Collegiate Baseball (3rd Team) Mason Katz, 1B, NCBWA (1st Team); ABCA, Collegiate Baseball, Perfect Game (2nd Team) Aaron Nola, RHP, Baseball America, Collegiate Baseball, ABCA, Perfect Game, NCBWA (1st Team)
- 2012 **Raph Rhymes**, OF, Collegiate Baseball, ABCA, NCBWA (1st Team); Baseball America (3rd Team) **Kevin Gausman**, RHP, Collegiate Baseball, Perfect Game, ABCA (1st Team); Baseball America, NCBWA (2nd Team)
- Austin Nola, SS, Perfect Game (2nd Team)

   2011
   Mikie Mahtook, OF, Baseball America (1st Team);
- ABCA (1st Team); Collegiate Baseball (2nd Team) 2010 Micah Gibbs, C, Baseball America (2nd Team); NCBWA (2nd Team); ABCA (3rd Team)
- 2009 Louis Coleman, RHP, Baseball America (1st Team); Collegiate Baseball (1st Team); NCBWA (1st Team); ABCA (1st Team)

Matty Ott, RHP, NCBWA (2nd Team); ABCA (3rd Team) Anthony Ranaudo, RHP, NCBWA (3rd Team)

 2008
 Blake Dean, OF, Baseball America (1st Team)

 2005
 Ryan Patterson, LF, USA Today/SportsWeekly

 (1st Team); NCBWA (1st Team); ABCA (2nd

 Team); Collegiate Baseball (2nd Team);

Baseball America (3rd Team) Greg Smith, LHP,Collegiate Baseball (3rd Team) 2004 Jon Zeringue, RF,USA Today/SportsWeekly

(1st Team); NCBWA (1st Team); Collegiate Baseball (2nd Team)

Kevin Gausman • 2012 First-Team All-American



J.C. Holt, CF, Baseball America (3rd Team) Clay Dirks, LHP, NCBWA (3rd Team) 2003 Aaron Hill, SS, Baseball America (1st Team);

- Collegiate Baseball (2nd Team); ESPN/ SportsWeekly (2nd Team); ABCA (2nd Team)
- 2002 Lane Mestepey, LHP, Collegiate Baseball (3rd Team)
- 2001 Lane Mestepey, LHP, Collegiate Baseball (3rd Team) Todd Linden, OF, Baseball America (3rd Team)
- 2000 Brad Cresse, C, Baseball Weekly (1st Team); Collegiate Baseball (1st Team), NCBWA (1st Team), Baseball America (1st Team); ABCA (1st Team);The Sporting News (2nd Team) Brad Hawpe, 1B, Baseball America (2nd Team); Collegiate Baseball (3rd Team) Brian Tallet, LHP, Baseball America (2nd Team)
- Brad Cresse, C, NCBWA (2nd Team)
   Jeff Leaumont, 1B, NCBWA (3rd Team)
- 1998 Eddy Furniss, 1B, NCBWA (1st Team); Collegiate Baseball (1st Team); Baseball America (1st Team); The Sporting News (1st Team); ABCA (1st Team); USA Today (2nd Team) Brad Cresse, C, The Sporting News (1st Team); NCBWA (2nd Team); ABCA (3rd Team) Trey McClure, INF, NCBWA (2nd Team); The Sporting News (3rd Team)
- Doug Thompson, RHP, NCBWA (2nd Team)

   1997
   Brandon Larson, SS, Baseball America (1st Team); NCBWA (1st Team); The Sporting News (1st Team); ABCA (1st Team); Collegiate Baseball (3rd Team)

   Patrick Coogan, RHP, NCBWA (1st Team); Collegiate Baseball (2nd Team); Baseball America (3rd Team)

   Eddy Furniss, 1B, NCBWA (3rd Team)
- 1996 Eddy Furniss, 1B, Collegiate Baseball (1st Team); Baseball America (1st Team); ABCA (1st Team); NCBWA (1st Team) Eddie Yarnall, LHP, Baseball America (1st Team); ABCA (1st Team); Collegiate Baseball (2nd Team); NCBWA (2nd Team) Jason Williams, SS, NCBWA (2nd Team); ABCA (3rd Team) Nathan Dunn, 3B, NCBWA (2nd Team);

Collegiate Baseball (3rd Team) Warren Morris, 2B, NCBWA (Honorable Mention) Chad Cooley, OF, NCBWA (Honorable Mention) Chris Demouy, LHP, NCBWA (Honorable Mention)

- 1995 Scott Schultz, RHP, NCBWA (1st Team); Collegiate Baseball (3rd Team); Baseball America (3rd Team); ABCA (3rd Team) Warren Morris, 2B, NCBWA (2nd Team) Mike Klostermeyer, 1B, NCBWA (3rd Team) Jason Williams, SS, NCBWA (Honorable Mention)
- 1994 Todd Walker, 2B, Collegiate Baseball (1st Team); Baseball America (1st Team); NCBWA (1st Team); ABCA (1st Team) Russ Johnson, SS, NCBWA (1st Team); Collegiate Baseball (2nd Team);

Mason Katz • 2013 First-Team All-American



Baseball America (2nd Team); ABCA (2nd Team) Scott Schultz, RHP, NCBWA (2nd Team); Collegiate Baseball (3rd Team)

- 1993 Todd Walker, 2B, Collegiate Baseball (1st Team); Baseball America (1st Team); ABCA (1st Team); NCBWA (1st Team) Brett Laxton, RHP, NCBWA (1st Team); Collegiate Baseball (2nd Team); Baseball America (2ndTeam); ABCA (3rd Team) Harry Berrios, OF, ABCA (2nd Team); NCBWA (2nd Team)
- 1992 Lloyd Peever, RHP, Collegiate Baseball (1st Team); Baseball America (1st Team); ABCA (1st Team) Todd Walker, 2B, Collegiate Baseball (2nd Team); Baseball America (2nd Team)
- Rick Greene, RHP, Collegiate Baseball (2nd Team)

   1991
   Chad Ogea, RHP, Baseball America (2nd Team)

   Rick Greene, RHP, Collegiate Baseball
   (2nd Team);

   (2nd Team); ABCA (3rd Team)
   (2nd Team)
- Lyle Mouton, OF, Collegiate Baseball (3rd Team) 1990 Wes Grisham, OF, Baseball America (1st Team); ABCA (2nd Team); The Sporting News (2nd Team) Paul Byrd, RHP, Baseball America (2nd Team)
- 1989 **Ben McDonald**, RHP, Baseball America (1st Team); Collegiate Baseball (1st Team); The Sporting News (1st Team); ABCA (1st Team)
- 1988 Ben McDonald, RHP, Baseball America (1st Team)
- 1987 Gregg Patterson, LHP, Baseball America (2nd Team)
- 1986 Barry Manuel, RHP, ABCA (3rd Team); Baseball America (2nd Team) Albert Belle, OF, Baseball America (2nd Team)
- 1983 Cal Santarelli, P, ABCA (3rd Team)
- 1974 Mike Miley, 2B, The Sporting News (1st Team)
- 1961 Allen Smith, P, ABCA (1st Team)

### **FRESHMAN ALL-AMERICA**

- 2017 Zack Hess, RHP, NCBWA (2nd Team) Josh Smith, INF, Collegiate Baseball (1st Team) Eric Walker, RHP, Collegiate Baseball, Perfect Game, Baseball America, D1 Baseball (1st Team); NCBWA (Second Team) Zach Watson, OF, Collegiate Baseball, D1 Baseball, Perfect Game (1st Team); Baseball America (2nd Team)
- 2016 Antoine Duplantis, OF, Collegiate Baseball (1st Team); NCBWA (2nd Team); Perfect Game (2nd Team); D1 Baseball (2nd Team)
- 2015 Jesse Stallings, RHP, Collegiate Baseball, NCBWA (1st Team) Alex Lange, RHP, Collegiate Baseball, NCBWA,
- Baseball America (1st Team) 2014 Jared Poche', LHP, Collegiate Baseball (1st Team); Baseball America, Perfect Game,

NCBWA (2nd Team) Jake Fraley, OF, NBCWA (2nd Team)

2013 Alex Bregman, SS, Collegiate Baseball, Baseball America, NCBWA, Perfect Game (1st Team)

142

RECORDS

## 2018 BASEBALL OFFICIAL YEARBOOK

Brad Cresse • 2000 Johnny Bench Award Recipient



- 2012 Aaron Nola, RHP, Collegiate Baseball, Perfect Game (1st Team); Baseball America (2nd Team)
- 2011 **JaCoby Jones**, 2B, Baseball America (2nd Team) **Kurt McCune**, RHP, Baseball America (2nd Team)
- 2009 Matty Ott, RHP, Baseball America (1st Team); Collegiate Baseball (1st Team)
- 2008 Micah Gibbs, C, Baseball America (1st Team); Rivals.com (1st Team)
- 2007 Blake Dean, OF, Collegiate Baseball (1st Team)
- 2006 J.T. Wise, 2B, Collegiate Baseball (1st Team)
- 2004 Clay Dirks, LHP, Collegiate Baseball (1st Team); Baseball America (2nd Team)
- 2003 Jason Determann, LHP, Collegiate Baseball (Freshman 1st Team) Justin Meier, RHP, Collegiate Baseball (Freshman 1st Team)
- 2002 J.C. Holt, 2B, Baseball America (2nd Team); Collegiate Baseball (Honorable Mention)
   Clay Harris, RHP, Collegiate Baseball (Honorable Mention)
   Jason Vargas, LHP, Collegiate Baseball (Honorable Mention)
- 2001 Lane Mestepey, LHP, Baseball America (1st Team); Collegiate Baseball (1st Team); Baseball Weekly (1st Team)
   Aaron Hill, OF, Collegiate Baseball (Honorable Mention)
- 2000 Mike Fontenot, 2B, Collegiate Baseball (1stTeam); Baseball America (1st Team) Wally Pontiff, OF, Collegiate Baseball (Honorable Mention) Bo Pettit, RHP, Collegiate Baseball (Honorable Mention)
- 1997 Blair Barbier, 2B; Collegiate Baseball (1st Team)
- 1995 Eddy Furniss, DH, Collegiate Baseball (Honorable Mention)
- 1994 Warren Morris, LF, Collegiate Baseball (Honorable Mention)
- 1993 Brett Laxton, RHP, Collegiate Baseball (1st Team)
- 1992 Todd Walker, 2B, Collegiate Baseball (1st Team); Baseball America (1st Team)
  Russ Johnson, 3B, Collegiate Baseball (1st Team); Baseball America (1st Team)
  Scott Schultz, RHP, Baseball America (1st Team); Collegiate Baseball (Honorable Mention)
- 1989 Paul Byrd, RHP, Collegiate Baseball (1st Team)
- 1986 Dan Kite, RHP, Baseball America (1st Team)

#### ACADEMIC ALL-AMERICA

- 2005 Jason Determann (2nd Team)
- 1998 Eddy Furniss, 1B (2nd Team)
- 1997 Eddy Furniss, 1B (1st Team)
- 1996 Eddy Furniss, 1B (2nd Team) Chris Demouy, P (3rd Team)
- 1995 Warren Morris, 2B (1st Team)
- 1994 Tim Lanier, C (3rd Team)

Micah Gibbs • 2008 Freshman All-American



#### SEC SCHOLAR ATHLETE OF THE YEAR 2005 Jason Determann, LHP

#### SEC ACADEMIC HONOR ROLL

- 2017 Bryce Adams, OF (Sport Administration) Brennan Breaux, OF (General Business) Nick Coomes, C/INF (General Business) Antoine Duplantis, OF (Sport Administration) Cole Freeman, INF (Interdisciplinary Studies) Caleb Gilbert, RHP (Civil Engineering) Beau Jordan, OF (General Business) Hunter Kiel, RHP (Sport Administration) Alex Lange, RHP (Finance) Michael Papierksi, C (Sport Administration) Russell Reynolds, RHP (Sport Administration) Kramer Robertson, SS (Sport Administration) Collin Strall, RHP (Sport Administration)
   2016 Austin Bain, RHP (Sport Administration)
- 2016 Austin Bain, RHP (Sport Administration) Parker Bugg, RHP (Accounting) Greg Deichmann, 1B (Sport Administration) Cody Ducote, OF (Sport Administration) Cole Freeman, 2B (General Business) Alex Lange, RHP (Finance) Jared Poche', LHP (Kinesiology) Jesse Stallings, RHP (Natural Resource Ecology) Collin Strall, RHP (Sport Administration) John Valek III, LHP (Sport Administration)
- 2015 Kyle Bouman, LHP (Sport Administration) Parker Bugg, RHP (Accounting) Hunter Devall, LHP (Agricultural Business) Mark Laird, OF (Kinesiology) Zac Person, LHP (Kinesiology) Kade Scivicque, C (Management) Andrew Stevenson, OF (Kinesiology) Collin Strall, RHP (Sport Administration)
- 2014 Brady Domangue, RHP (Sport Administration) Nate Fury, RHP (Sport Administration) Mark Laird, OF (Agricultural Business) Sean McMullen, OF (Kinesiology) Zac Person, LHP (Kinesiology) Chris Sciambra, OF (Construction Management) Andrew Stevenson, OF (Kinesiology)
- 2013 Kevin Berry, RHP (Sport Administration) Brent Bonvillain, LHP (Interdisciplinary Studies) Joey Bourgeois, RHP (Interdisciplinary Studies) Chris Cotton, LHP (International Trade & Finance) Nate Fury, RHP (Sport Administration) Mason Katz, 1B (Sport Administration) Will LaMarche, RHP (Sport Administration) Kurt McCune, RHP (Sport Administration) Sean McMullen, OF (Kinesiology) Raph Rhymes, OF (Sport Administration) Nick Rumbelow, RHP (Interdisciplinary Studies) Chris Sciambra, OF (Construction Management) Casey Yocom, INF (Sport Administration)
- 2012 Kevin Berry, RHP (Sport Commerce) Grant Dozar, INF (Management) Nick Goody, RHP (Sport Commerce)

## **Individual Honors**





Tyler Hanover, INF (Sport Leadership) Mason Katz, 1B/OF (Sport Commerce) Austin Nola, SS (Sport Commerce) Raph Rhymes, OF (Sport Commerce) Ty Ross, C (Sport Commerce) Nick Rumbelow, RHP (General Studies) Jordy Snikeris, C (Finance) Casey Yocom, INF (Sport Leadership)

- 2011 Ben Alsup, RHP (Sports Administration) Kevin Berry, RHP (Sports Administration) Daniel Bradshaw, RHP (Finance) Kirk Cunningham, 1B (Sports Administration) Grant Dozar, INF (Management) Matt Fury, INF (Chemical Engineering) Mike Lowery, INF (Management) Mikie Mahtook, OF (Sports Administration) Austin Nola, SS (Sports Administration) Raph Rhymes, DH (Sports Administration) Jordy Snikeris, C (Finance)
- 2010 Paul Bertuccini, RHP (Management) Daniel Bradshaw, RHP (Management) Johnny Dishon, OF (Management) Matt Fury, INF (Chemical Engineering) Matt Gaudet, DH (Graduate School) Mike Lowery, INF (Management) Matty Ott, RHP (Undeclared) Anthony Ranaudo, RHP (Sport Administration) Austin Ross, RHP (Petroleum Engineering)
- 2009 Paul Bertuccini, RHP (Management) Daniel Bradshaw, RHP (Undeclared) Nolan Cain, RHP (General Studies) Kevin Farnsworth, C (Biological Sciences) Micah Gibbs, C (Undeclared) Buzzy Haydel, INF/P (Kinesiology) Spencer Mathews, RHP (Kinesiology) Chris McGhee, INF/OF (Mass Communication) Nicholas Pontiff, INF/OF (Management) Austin Ross, RHP (Undeclared) Ryan Schimpf, INF/OF (General Studies)
- 2008 Kyle Beerbohm, LHP (Kinesiology) Paul Bertuccini, RHP (Management) Jared Bradford, RHP (General Studies) Ryan Byrd, LHP (General Studies) Matt Clark, 1B (General Studies) Kevin Farnsworth, C (Biology) Matt Gaudet, 1B (General Studies) Buzzy Haydel, INF (General Studies) Michael Hollander, 3B(Communications) Jason Lewis, C (General Studies) Blake Martin, LHP (General Studies) Nicholas Pontiff, OF (Management) Ryan Schimpf, 2B (Undeclared) Ryan Verdugo, LHP (General Studies)
- RECORDS

Parker Bugg • 2015 SEC Academic Honor Roll



- 2007 Jared Bradford, RHP (General Studies) Steven Broschofsky, OF (Management) Will Davis, C (Secondary Education) Kevin Farnsworth, C (Biology) Jeffrey Garidel, INF (General Studies) Cade Gautreau, C (Accounting) Michael Hollander, INF (Communication Studies) Nicholas Pontiff, INF (Management)
- 2006 Steven Broschofsky, OF (Management) Chris Cahill, RHP (General Studies) Chase Dardar, RHP (General Studies) Michael Hollander, SS (Undeclared) Derik Olvey, RHP (General Studies) Nicholas Pontiff, INF (Communication Studies) Trey Simon, OF (Undeclared) Bruce Sprowl, OF (Mass Communication) Gee Victoriano, C (Kinesiology) Steven Waguespack, INF (General Studies)
- 2005 Brad Bass, C (Kinesiology) Steven Broschofsky, OF (Undeclared) Chase Dardar, RHP (General Studies) Will Davis, C (Secondary Education) Jason Determann, LHP (Biology) Jordan Faircloth, RHP (Political Science) Bryan Harris, INF (Kinesiology) Chris McDougall, LHP (Kinesiology) Lane Mestepey, LHP (Kinesiology) Brandon Nall, RHP (Horticulture) Bruce Sprowl, OF (Mass Communication) Nick Stavinoha, OF (Management)
- 2004 Steven Broschofsky, OF (Undeclared) Jason Determann, LHP (Biological Sciences) Bobby DiLiberto, INF (Political Science) Jordan Faircloth, RHP (Political Science) Bryan Harris, INF (Kinesiology) J.C. Holt, CF (Management) Matt Horwath, INF (Undeclared) Chris McDougall, LHP (Kinesiology) Lane Mestepey, LHP (Kinesiology) Brandon Nall, RHP (Turfgrass Management) Bruce Sprowl, OF (Mass Communication) Nick Stavinoha, DH (Management)
- 2003 Lukas Guidroz, RHP, 3.11 (General Studies) Weylin Guidry, RHP, 3.33 (Marketing) Justin Hill, RHP, 3.70 (General Studies) David Miller, RHP, 3.17 (Civil Engineering) Wally Pontiff, 3B, 3.73 (Biology) Rocky Scelfo, 2B, 3.16 (General Studies) Chad Vaught, RHP, 3.31 (Biology)
  - 2002 Brad David, LHP, 3.13 (Management) Justin Hill, RHP, 3.49 (General Studies) David Miller, RHP, 3.14 (Civil Engineering) Tim Nugent, LHP, 3.16 (General Business) Wally Pontiff, 3B, 3.25 (Biology) Chad Vaught, RHP, 3.53 (Zoology)
  - 2001 Billy Brian, RHP, 3.25 (Construction Management) Brad David, LHP, 3.05 (Construction Management)

Mikie Mahtook • 2011 First-Team All-SEC



David Miller, RHP, 3.00 (General Studies) Tim Nugent, LHP, 3.33 (General Studies) Wally Pontiff, 3B, 3.06 (Undergraduate Studies) Chad Vaught, 3.13 (Zoology) 2000 Blair Barbier, 3B, 3.33 (Finance) Billy Brian, RHP, 3.25 (Construction Management) Mike Daly, INF, 3.40 (Marketing) Brad Hawpe, 1B, 3.01 (Finance) Trey Hodges, RHP, 3.02 (Kinesiology) Jeremy Loftice, RHP, 3.01 (Kinesiology) Billy McBride, OF, 3.11 (Undergraduate Studies) Tommy Morel, OF, 3.11 (Microbiology) Tim Nugent, LHP, 3.44 (General Business) Jeremy Witten, OF, 3.44 (Kinesiology) 1999 Kurt Ainsworth, RHP, 3.41

- (Management Information Systems)
   Christian Bourgeois, OF, 3.24 (Zoology)
   Josh Dalton, SS, 3.16 (Kinesiology)
   Mike Daly, INF, 3.11 (Marketing)
   Tim Nugent, LHP, 3.05 (Undergraduate Studies)
   Jeremy Witten, OF, 3.11 (Kinesiology)
- Blair Barbier, INF, 3.17 (Undergraduate Studies) Matt Colvin, LHP, 3.38 (Management Information Systems)
   Chris Demouy, LHP, 3.33 (Business Administration)
   Eddy Furniss, 1B, 3.47 (Zoology)
   Doug Thompson, RHP, 3.22 (Kinesiology)
- 1997 Eric Berthelot, LHP, 3.26 (Kinesiology)
  John Blancher, INF, 3.22 (Liberal Arts)
  Patrick Coogan, RHP, 3.0 (Business Administration)
  Casey Cuntz, 3B, 3.62 (Mass Communications)
  Brian Daugherty, RHP, 3.37 (General Studies)
  Chris Demouy, LHP, 3.63 (Management)
  Eddy Furniss, 1B, 3.66 (Zoology)
  Jeff Harris, RHP, 3.77 (Kinesiology)
  Joey Painich, RHP, 3.16 (Kinesiology)
- 1996 Warren Morris, 2B, 3.5 (Zoology)
  Eddy Furniss, 1B, 3.7 (Pre-Medicine)
  Brad Wilson, DH, 3.0 (General Studies)
  Kevin Ward, C, 3.6 (Electrical Engineering)
  Tim Lanier, C, 3.6 (Kinesiology)
  Brian Daugherty, RHP, 3.1 (Kinesiology)
  Chris Demouy, LHP, 3.8 (Management)
- 1995 Warren Morris, 2B, 3.73 (Zoology)
   Kevin Ainsworth, OF, 3.25 (Management)
   Bhrett McCabe, RHP, 3.06 (Psychology)
   Kevin Ward, C, 3.34, (Electrical Engineering)
   Tim Lanier, C, 3.10 (Kinesiology)
   Brian Winders, RHP, 3.53 (General Studies)
   Casey Cuntz, SS, 3.42 (General Studies)
- 1994 Kevin Ainsworth, RF, 3.07 (Business Management) Scott Berardi, C, 3.12 (Advertising) Tim Lanier, C, 3.25 (Kinesiology) Bhrett McCabe, RHP, 3.11 (Zoology) Warren Morris, LF, 3.68 (Accounting) Kevin Ward, C, 3.40 (Accounting) 1993 Mike Sirotka, LHP, 3.15 (Psychology)

Matty Ott • 2009 First-Team All-SEC



Matt Chamberlain, RHP, 3.28 (Microbiology) Brian Winders, RHP, 3.10 (Microbiology)

- 1992 Tim Bauer, C, 3.50 (Marketing) Matt Chamberlain, RHP, 3.32 (Microbiology) David Herry, RHP, 3.10 (Business Administration) Jared Mula, OF, 3.20 (General Studies) Bhrett McCabe, RHP, 3.00 (General Studies) Mike Sirotka, LHP, 3.20 (Psychology)
- 1991 Tim Bauer, C, 3.60 (Marketing) Paul Byrd, RHP, 3.04 (General Studies) Matt Chamberlain, RHP, 3.35 (Pre-Medicine) Pat Garrity, DH, 3.03 (General Studies)
- 1988
   Daniel Edwards, C, 3.81 (Philosophy)

   1987
   Rob Hartwig, OF, 3.15 (General Studies)

   Mark Guthrie, LHP, 3.13 (General Studies)
- Pete Bush, 1B, 3.05 (Management) 1986 Joe Zimmerman, P, 3.25 (Physical Education) Terry Belle, OF, 3.00 (Accounting)
- 1985 Joe Zimmerman, P, 3.57 (Physical Therapy)
- 1984 Mark Howie, SS, 3.25 (Business Administration)
- 1983 Mark Howie, SS, 3.00 (Marketing)
- 1980 Randy Olson, OF, 3.00 (Education)
- 1979 Lucien Tujague, OF, 3.20 (Petroleum Eng.)1976 Wally McMakin, 3B, 3.30 (Education)
- Tony Toups, SS, 3.20 (Business Administration) 1975 Wally McMakin, DH, 3.00 (Education)
- Randy Aldridge, OF, 3.40 (Education) Guy Hollingsworth, P, 3.20 (Pre-Law)
- 1974 Randy Aldridge, OF, 3.75 (Education) Tom Charpentier, P, 3.00 (Business Administration)
- 1973 Steve Spitz, 2B, 3.00 (Business Administration)
- 1971 Mike Moock, 2B, 3.20 (Business Administraion) Lou Farmer, P, 3.20 (Business Administration)

#### SEC FRESHMAN ACADEMIC HONOR ROLL


2017 Blair Frederick, LHP Zack Hess. RHP Will Reese, RHP Jake Slaughter, INF Josh Smith, INF Eric Walker, RHP Rankin Woley, RHP 2016 Trent Forshag, C Caleb Gilbert, RHP O'Neal Lochridge, INF 2015 Greg Deichmann, INF Alex Lange, RHP Jake Latz. LHP Jesse Stallings, RHP 2014 Parker Bugg, RHP 2013 Mark Laird, OF 2012 Chris Sciambra, OF 2011 Jackson Slaid, C 2010 Chris Cotton, LHP

2009 Grant Dozar, INF

Austin Nola, INF

Raph Rhymes • 2012 SEC Player of the Year





- 2008 Daniel Bradshaw, RHP Austin Ross, RHP 2006 Paul Bertuccini, RHP Chris McGhee, OF Jason Ogata, INF Andrew York, RHP
- 2005 Michael Hollander, INF

#### FIRST TEAM ALL-SEC

LIKO	
2017	Greg Deichmann, OF
	Alex Lange, RHP
2016	Kramer Robertson, SS
	Bryce Jordan, DH
2015	Alex Bregman, SS
2015	•
	Alex Lange, RHP
	Andrew Stevenson, OF
	Kade Scivicque, C
	Conner Hale, 3B
2014	Aaron Nola, RHP
2013	Mason Katz, 1B
	Christian Ibarra, 3B
	Alex Bregman, SS
	Raph Rhymes, OF
	Aaron Nola, RHP
2012	
2012	Kevin Gausman, RHP
	Raph Rhymes, OF
2011	Mikie Mahtook, OF
	Micah Gibbs, C
2009	
	Blake Dean, DH
	Matty Ott, RHP
2006	Quinn Stewart, OF
2005	Ryan Patterson, LF
	Greg Smith, LHP
2004	J.C Holt, CF
	Jon Zeringue, RF
2003	Aaron Hill, SS
	Rvan Patterson. DH
	Clay Harris, 1B
2002	Lane Mestepey, LHP
2002	Lane Mestepey, LHP
2001	
	Wally Pontiff, 3B
	Mike Fontenot, 2B
2000	Brad Cresse, C
1998	Eddy Furniss, 1B
1997	Brandon Larson, SS
	Patrick Coogan, RHP
1996	Eddy Furniss, 1B
	Nathan Dunn, 3B
	Eddie Yarnall, LHP
1995	Scott Schultz, RHP
1994	Russ Johnson, SS
	Todd Walker, 2B
1993	Todd Walker, 2B
1775	Brett Laxton, RHP
1992	Lloyd Peever, RHP
1772	
	Todd Walker, 2B

1991 Tookie Johnson, 2B	
1990 Wes Grisham, OF	
Chad Ogea, RHP	
Keith Osik, C	
Tookie Johnson, 2B	
1989 Ben McDonald, RHP	_
Wes Grisham, DH	
1988 Craig Cala, OF	
Ben McDonald, RHP	
1987 Albert Belle, OF	
Gregg Patterson, LHP	
1986 Jim Bowie, 1B	_
Mark Guthrie, LHP	
1985 Marty Lanoux, 3B	
1984 Mark Cooper, C	
1983 Mark Cooper, C	
Cal Santarelli, P	
1980 Don Schneider, P	
1979 Bobby Mariano, 3B	
1976 Paul Stefan, P	
Tony Toups, SS	
1975 Steve Frank, 1B	
Wally McMakin, 3B	
Pat Moock, P	
1973 Gerald Keigley, UT	
Pat Moock, P	
1972 Mike Miley, UT	
Randy Wiles, P	
1971 Craig Burns, OF	
1969 Tom Giles, C	
1968 Bob Leake, OF	
1967 Tom Giles, C	
Steve Ogin, OF	
1964 Steve George, P	
1963 Gene Achord, OF	
1962 Allen Smith, P	
1961 Allen Smith, P	
John Bailey, OF	
1958 Bob Loftin, P	
Al White, 2B	
1953 Jerry Marchand, C	
1952 Jerry Marchand, C	
Benny McArdle, P	
1951 Gene Murphy, C	
i voi vene mui pity, c	
SEC PLAYER OF THE YEAR	
2012 Raph Rhymes, OF	
2004 Jon Zeringue, RF	
2003 Aaron Hill, SS	
1996 Eddy Furniss, 1B	
1996 Eddy Furniss, TB 1994 Russ Johnson, SS	
1994 Russ Johnson, 55 1993 Todd Walker, 2B	
1773 IOUU WALKEF, 28	
SEC PITCHER OF THE YEAR	
JES FILGHER OF THE TEAK	

#### SEC PITCHER OF THE YEAR

2014 Aaron Nola, RHP 2013 Aaron Nola, RHP

- 2009 Louis Coleman, RHP

## SEC FRESHMAN OF THE YEAR

2015	Alex Lange, RHP
2013	Alex Bregman, SS
2009	Matty Ott, RHP
2001	Lane Mestepey, LHP
2000	Mike Fontenot, 2B

#### SECOND-TEAM ALL-SEC

	JND-TEAM ALL-SEC
2017	Kramer Robertson, SS
2015	Chris Chinea, 1B
2014	Alex Bregman, SS
	JaCoby Jones, 2B
	Mason Katz. OF
2012	
	Austin Nola, SS
2010	
	Matt Gaudet, DH
2009	Anthony Ranaudo, RHP
	Ryan Schimpf, OF
2007	
	Michael Hollander, SS
2005	Nick Stavinoha, RF
	Blake Gill, DH
	Clay Dirks, LHP
2004	Clay Harris, 3B
	Ryan Patterson, LF
2003	Nate Bumstead, RHP
	Blake Gill. 2B
	Jon Zeringue, OF
2002	
2002	Jake Tompkins, RHP
2001	· · ·
2001	
	Todd Linden, OF
	Bryan Moore, 1B
1999	Trey McClure, OF
	Jeff Leaumont, 1B
1998	
	Brad Cresse, C
	Doug Thompson, RHP
1997	Blair Barbier, 2B
	Eddy Furniss, 1B
1996	Chad Cooley, OF
	Justin Bowles, OF
	Justin Bowles, OF Jason Williams, SS
1995	Jason Williams, SS
1995	Jason Williams, SS Warren Morris, 2B
1994	Jason Williams, SS Warren Morris, 2B Scott Schultz, RHP
1994 1993	Jason Williams, SS Warren Morris, 2B Scott Schultz, RHP Harry Berrios, RF
1994	Jason Williams, SS Warren Morris, 2B Scott Schultz, RHP Harry Berrios, RF Gary Hymel, C
1994 1993	Jason Williams, SS Warren Morris, 2B Scott Schultz, RHP Harry Berrios, RF Gary Hymel, C Lyle Mouton, RF
1994 1993 1991	Jason Williams, SS Warren Morris, 2B Scott Schultz, RHP Harry Berrios, RF Gary Hymel, C Lyle Mouton, RF Rich Cordani, LF
1994 1993	Jason Williams, SS Warren Morris, 2B Scott Schultz, RHP Harry Berrios, RF Gary Hymel, C Lyle Mouton, RF Rich Cordani, LF Rich Cordani, DH
1994 1993 1991 1990	Jason Williams, SS Warren Morris, 2B Scott Schultz, RHP Harry Berrios, RF Gary Hymel, C Lyle Mouton, RF Rich Cordani, LF Rich Cordani, DH Paul Byrd, RHP
1994 1993 1991	Jason Williams, SS Warren Morris, 2B Scott Schultz, RHP Harry Berrios, RF Gary Hymel, C Lyle Mouton, RF Rich Cordani, LF Rich Cordani, DH Paul Byrd, RHP Craig Cala, RF
1994 1993 1991 1990 1989	Jason Williams, SS Warren Morris, 2B Scott Schultz, RHP Harry Berrios, RF Gary Hymel, C Lyle Mouton, RF Rich Cordani, LF Rich Cordani, DH Paul Byrd, RHP Craig Cala, RF Curtis Leskanic, RHP
1994 1993 1991 1990 1989	Jason Williams, SS Warren Morris, 2B Scott Schultz, RHP Harry Berrios, RF Gary Hymel, C Lyle Mouton, RF Rich Cordani, LF Rich Cordani, DH Paul Byrd, RHP Craig Cala, RF
1994 1993 1991 1990 1989	Jason Williams, SS Warren Morris, 2B Scott Schultz, RHP Harry Berrios, RF Gary Hymel, C Lyle Mouton, RF Rich Cordani, LF Rich Cordani, DH Paul Byrd, RHP Craig Cala, RF Curtis Leskanic, RHP Dave Cunningham, SS

Jeff Reboulet, SS

#### Albert Belle, RF Rob Leary, C Barry Manuel, RHP

**Individual Honors** 

# ALL-SEC WESTERN DIVISION (1951-85)

(175	1-85)
1985	Jeff Reboulet, SS
	Marty Lanoux, 3B
	Robbie Smith, P
1984	Mark Cooper, C
	Tim Sossamon, OF
	John Dixon, DH
1983	Mark Cooper, C
	Cal Santarelli, P
1982	Dan Karp, C
	Billy Donathan, P
1981	-
1980	Don Schneider, P
	Mike Alvarez, P
	Randy Olson, 1B
1979	Bobby Mariano, 3B
	Duane Dewey, C
	Pete Almaguer, 2B
	Mike Alvarez, P
1976	Paul Stefan, P
	Tony Toups, SS
1975	Steve Frank, 1B
	Wally McMakin, 3B
	Pat Moock, P
	Vaughn Meiners, OF
	Tommy Saizan, C
1974	Randy Aldridge, OF
1774	Tom Charpentier, P
	Mike Miley, UT
1973	Gerald Keigley, UT
1775	Pat Moock, P
	Mike Sonderegger, OF
1972	Mike Miley, UT
1772	Randy Wiles, P
1971	Craig Burns. OF
1771	Lou Farmer, P
1970	Bill Bright, OF
	Tom Giles, C
1968	
1700	Ron Hunt, UT
1967	
1707	Steve Ogin, OF
1966	Bruce Baudier, P
	Steve George, P
1704	Gene Achord, OF
	Harry Morel, 3B
1963	Gene Achord, OF
. / 00	Wiley Dial, P
1962	
. / 52	Larry Edmondson, UT
	Jimmy Field, OF
1961	
1701	Joint Balley, Or

# RECORDS

REC



#### Chris Cotton • 2013 SEC Tournament MVP

Allen Smith, P Lynn Amedee, P Larry Edmondson, SS 1958 Bob Loftin, P Al White, 2B 1953 Jerry Marchand, C 1952 Jerry Marchand, C Benny McArdle, P 1951 Gene Murphy, C

## SEC ALL-TOURNAMENT

- 2017 Alex Lange, RHP Cole Freeman, 2B Kramer Robertson, SS Greg Deichmann, OF Antoine Duplantis, OF
- 2015 Jared Foster, 2B 2014 Jared Poche', LHP Aaron Nola, RHP Kade Scivicque, C Tyler Moore, 1B Conner Hale, 2B Alex Bregman, SS Mark Laird, OF Sean McMullen, DH
- 2013 Chris Cotton, LHP Christian Ibarra, 3B Jared Foster, OF Sean McMullen, DH
- 2012 Mason Katz, OF
- 2010 Ben Alsup, RHP Blake Dean, 1B Tyler Hanover, 2B Austin Nola, SS Mikie Mahtook, OF 2009 Daniel Bradshaw, RHP Austin Nola, SS Mikie Mahtook, OF

Blake Dean, DH

2008 Blake Martin, LHP

Matt Clark. 1B

Rvan Schimpf, 2B

Blake Dean, DH

- RECORDS
- 2001 Matt Heath, C Todd Linden, OF 2000 Brian Tallet, LHP Brad Hawpe, 1B

2003 Aaron Hill, SS

2002 Matt Heath, OF

- Blair Barbier, 3B Wally Pontiff, OF Cedrick Harris, OF 1998 Randy Keisler, LHP 1997 Danny Higgins, DH Blair Barbier, 2B
- Blair Barbier, 2B Brandon Larson, SS 1996 Eddie Yarnall, LHP

- 1995 Warren Morris, 2B Nathan Dunn, 3B Chad Coolev. OF Eddy Furniss. DH 1994 Russ Johnson, SS Kevin Ainsworth, OF Brad Wilson, DH 1993 Jason Williams, 3B Russ Johnson, SS Harry Berrios, OF Mike Neal, OF Will Hunt, LHP 1992 Todd Walker, 2B Andv Sheets, SS Chris Moock, OF Mike Neal, DH Llovd Peever. RHP Ronnie Rantz, LHP 1991 Chris Moock, OF 1990 Wes Grisham, OF Chad Ogea, RHP Scott Bethea, SS Ron Lim. OF 1988 Rich Vasquez, OF 1987 Dave Cunningham, SS Craig Faulkner, C 1986 Jeff Yurtin, 3B Mike Papajohn, OF Albert Belle. OF Barry Manuel, P 1985 Jeff Reboulet, SS 1979 Bobby Mariano, 3B Steve Bollman, UT **OUTSTANDING PLAYER SEC** TOURNAMENT 2014 Tyler Moore, 1B 2013 Chris Cotton, LHP 2010 Austin Nola, SS 2009 Mikie Mahtook, OF
  - 2008
     Blake Dean, DH

     2000
     Wally Pontiff, OF

     1994
     Russ Johnson, SS

     1993
     Harry Berrios, OF

     1992
     Andy Sheets, SS

     1986
     Jeff Yurtin, 3B

## **ABCA ALL SOUTH REGION**

- 2017 Alex Lange, RHP (1st Team) Greg Deichmann, OF (1st Team) Cole Freeman, 2B (2nd Team)
- 2015 Chris Chinea, 1B (1st Team) Alex Bregman, SS (1st Team) Alex Lange, RHP (1st Team) Kade Scivicque, C (2nd Team) Andrew Stevenson, OF (2nd Team)
- 2014 Aaron Nola, RHP (1st Team)



Austin Nola • 2010 SEC Tournament MVP

- 2013 Alex Bregman, SS (1st Team) Mason Katz, 1B (1st Team) Aaron Nola, RHP (1st Team)
- 2012 Raph Rhymes, OF (1st Team) Kevin Gausman, RHP (1st Team)
- Mason Katz, OF (1st Team) 2011 Mikie Mahtook, OF (1st Team)
- 2010 Micah Gibbs, C (1st Team)
- 2009 Louis Coleman, RHP (1st Team) Anthony Ranaudo, RHP (1st Team) Matty Ott, RHP (1st Team)
- Ryan Schimpf, OF (2nd Team) 2008 Blake Dean, OF (2nd Team)
- Ryan Verdugo, RHP (2nd Team)
- 2007 Jared Bradford, RHP (2nd Team)
- 2006 Quinn Stewart, RF (1st Team)
- 2005 Ryan Patterson, LF (1st Team) Greg Smith, LHP (1st Team) Nick Stavinoha, RF (2nd Team) 2004 Jon Zeringue, RF (1st Team)
- **Clay Harris**, 3B (1st Team) **J.C. Holt**, CF (2nd Team)
- 2003 Aaron Hill, SS (1st Team) Nate Bumstead, RHP (2nd Team) Ryan Patterson, DH (2nd Team)
- 2002 Lane Mestepey, LHP
- 2001 Todd Linden, OF Bryan Moore, 1B (2nd Team) Mike Fontenot, 2B (2nd Team) 2000 Brad Cresse. C
- 1998 Eddy Furniss, 1B Brad Cresse, C Randy Keisler, LHP (2nd team)
- 1997 Brandon Larson, SS Patrick Coogan, RHP Mike Koerner, CF (2nd Team)
   1996 Eddy Furniss, 1B Jason Williams, SS Nathan Dunn, 3B
- Justin Bowles, OF Eddie Yarnall, LHP 1995 Scott Schultz, RHP 1994 Todd Walker, 2B
- Russ Johnson, SS 1993 Todd Walker, 2B Harry Berrios, OF Brett Laxton, RHP 1992 Lloyd Peever, RHP
- Todd Walker, 2B Rick Greene, RHP (2nd Team) 1991 Tookie Johnson, 2B
- Rick Greene, RHP 1989 Ben McDonald, RHP
  - Wes Grisham, DH (2nd Team)

 1986
 Barry Manuel, RHP

 Mark Guthrie, LHP (2nd Team)

 Jim Bowie, 1B (2nd Team)

 Jeff Reboulet, SS (2nd Team)

 1984

 Mark Cooper, C

 1983

 Cal Santarelli, P

 1976

 Paul Stefan, P

 1975

 Steve Frank, 1B

 Wally McMakin, INF



Michael Papierski 2017 CWS All-Tournament



Cole Freeman 2017 SEC All-Tournament



Lyle Mouton 1990 NCAA South I Regional All-Tournament Team



Barry Manuel 1986 & 1987 NCAA Regional All-Tournament Team

## NCAA REGIONAL ALL-TOURNAMENT (The NCAA ceased selecting all-tournament teams in 2017.)

#### 2016

Baton Rouge Regional Alex Lange, RHP Greg Deichmann, 1B Kramer Robertson, SS Jake Fraley, OF

#### 2015

Baton Rouge Regional Alex Lange, RHP Chris Chinea, 1B Conner Hale, 3B Andrew Stevenson, 0F

#### 2014

**Baton Rouge Regional** Aaron Nola, RHP Alex Bregman, SS Sean McMullen, DH

#### 2013

Baton Rouge Regional Aaron Nola, RHP Brent Bonvillain, LHP Ty Ross, C Mason Katz, 1B Alex Bregman, SS Raph Rhymes, OF

#### 2012

Baton Rouge Regional Kevin Gausman, RHP Aaron Nola, RHP Ty Ross, C Austin Nola, SS

#### 2010

Los Angeles Regional Leon Landry, OF

#### 2009

Baton Rouge Regional Anthony Ranaudo, RHP Louis Coleman, RHP Micah Gibbs, C Sean Ochinko, 1B Austin Nola, SS Jared Mitchell, OF

#### 2008 Baton Rouge Regional

Paul Bertuccini, RHP Matt Clark, 1B Ryan Schimpf, 2B DJ LeMahieu, SS Leon Landry, OF Jared Mitchell, OF Blake Dean, DH

#### 2005

Baton Rouge Regional Clay Harris, 2B Chris Jackson, 3B Nick Stavinoha, OF Ryan Patterson, OF

## 2004

Baton Rouge Regional Nate Bumstead, RHP Blake Gill, SS Will Harris, 1B J.C. Holt, CF Matt Liuzza, C Justin Meier, RHP Nick Stavinoha, DH Jon Zeringue, RF

#### 2003

Baton Rouge Regional Matt Liuzza, C Blake Gill, 2B Aaron Hill, SS Ivan Naccarata, 3B J.C. Holt, OF Ryan Patterson, DH

#### 2002 Baton Rouge Regional Chris Phillips, C Rocky Scelfo, 1B

J.C. Holt, 2B Sean Barker, OF Matt Heath, OF David Raymer, DH Jake Tompkins, RHP

#### 2001 Baton Rouge Regional Mike Fontenot, 2B Lane Mestepey, LHP Bryan Moore, 1B Wally Pontiff, 3B Zeph Zinsman, DH

#### 2000

Baton Rouge Regional Brad Hawpe, 1B Mike Fontenot, 2B Brad Cresse, C Johnnie Thibodeaux, OF Jeremy Witten, OF Wally Pontiff, OF Brian Tallet, LHP

#### 1999

Baton Rouge Regional Jeff Leaumont, 1B Ryan Theriot, 2B Jeremy Witten, OF Brad Hawpe, OF Trey McClure, DH Kurt Ainsworth, RHP Ben Saxon, RHP

## 1998 South II Regional

Brad Cresse, C Eddy Furniss, 1B Trey McClure, 2B Josh Dalton, SS Cedrick Harris, OF Wes Davis, DH Doug Thompson, RHP Brandon Bowe, RHP

## 1997

South I Regional Eddy Furniss, 1B Brandon Larson, SS Trey McClure, 3B Tom Bernhardt, RF Mike Koerner, CF Doug Thompson, RHP Patrick Coogan, RHP

#### 1996

South II Regional Eddy Furniss, 1B Warren Morris, 2B Jason Williams, SS Nathan Dunn, 3B Chad Cooley, OF Eddie Yarnall, LHP

#### 1995

**South Regional** Scott Schultz, RHP Mike Klostermeyer, 1B

#### 1994

South Regional Todd Walker, 2B Russ Johnson, SS Chad Cooley, OF Brett Laxton, RHP Tim Lanier, C

## 1993

**South Regional** Kenny Jackson, 1B Todd Walker, 2B Harry Berrios, OF Armando Rios, OF Mike Neal, DH Mike Sirotka, LHP

**1992 South I Regional** Chris Moock, OF

#### 1991

South Regional Tookie Johnson, 2B Chris Moock, 3B Rich Cordani, OF Gary Hymel, C Mike Sirotka, LHP

## 1990

South I Regional Chad Ogea, P Tim Clark, OF Lyle Mouton, DH Johnny Tellechea, 1B

## 1989

**Central Regional** Ben McDonald, P Curtis Leskanic, P Wes Grisham, DH Tookie Johnson, 2B Matt Gruver, LF

#### 1987

1986

**South II Regional** Dave Cunningham, SS Craig Faulkner, C Mike Papajohn, OF Gregg Patterson, LHP Barry Manuel, P

**South I Regional** Jim Bowie, 1B Jeff Yurtin, 3B Albert Belle, OF Barry Manuel, P

#### **1985 Central Regional** Tim Sossamon, OF

#### **Outstanding Player**

NCA	A Regional	Tournament
2016	Baton Rouge	Greg Deichmann, 1B
2015	Baton Rouge	Alex Lange, RHP
2013	Baton Rouge	Alex Bregman, SS
2012	Baton Rouge	Austin Nola, SS
2009	Baton Rouge	Anthony Ranaudo, RHP
2008	Baton Rouge	Blake Dean, DH
2005	Baton Rouge	Nick Stavinoha, OF
2004	Baton Rouge	Blake Gill, SS
2003	Baton Rouge	J.C. Holt, OF
2002	Baton Rouge	Jake Tompkins, RHP
2000	Baton Rouge	Brad Hawpe, 1B
1999	Baton Rouge	Kurt Ainsworth, RHP
1998	South II	Eddy Furniss, 1B
1997	South I	Trey McClure, 3B
1996	South II	Jason Williams, SS
1994	South	Todd Walker, 2B
1993	South	Mike Sirotka, LHP
1989	Central	Ben McDonald, RHP
1987	South II	Gregg Patterson, LHP
1986	South I	Albert Belle, OF

#### **College World Series All-Tournament**

2017	Antoine Duplantis, OF	
	Zach Watson, OF	
2015	Michael Papierski, C	
2015 2009	Kade Scivicque, C	
2009	DJ LeMahieu, 2B	
	Jared Mitchell, OF Ryan Schimpf, OF	
	Anthony Ranaudo, RHP	
2000	Mike Fontenot, 2B	
2000	Blair Barbier, 3B	
	Ryan Theriot, SS	
	Brad Hawpe, DH	
	Trey Hodges, RHP	
1998	Cedrick Harris. OF	
1997	Eddy Furniss, 1B	
	Brandon Larson, SS	
	Mike Koerner, CF	
	Tom Bernhardt, RF	
1996	Tim Lanier, C	
	Justin Bowles, OF	
	Eddie Yarnall, LHP	
1994	Todd Walker, 2B	
1993	Adrian Antonini, C	
	Todd Walker, 2B	
	Jim Greely, OF	
	Armando Rios, OF	
	Brett Laxton, RHP	
	Mike Sirotka, LHP	
1991	Gary Hymel, C	
	Johnny Tellechea, 1B	
	Lyle Mouton, OF	
1990	Chad Ogea, RHP Tim Clark, OF	
1770	Lyle Mouton, DH	
1987	Jack Voigt, OF	
1707	Gregg Patterson, LHP	
College World Series		
Most Outstanding Player		

2009	Jared Mitchell, OF	
2000	Trey Hodges, RHP	
1997	Brandon Larson, SS	
1993	Todd Walker, 2B	
1991	Gary Hymel, C	

#### **Dick Howser Award Winner** 1998 Eddy Furniss, 1B

#### **Golden Spikes Award Winner** Ben McDonald, RHP 1989

#### **Golden Spikes Award Finalists**

2015	Alex Bregman, SS
2014	Aaron Nola, RHP
2000	Brad Cresse, C
1998	Eddy Furniss, 1B
1997	Brandon Larson, SS
1994	Todd Walker, 2B
	Russ Johnson, SS
1993	Todd Walker, 2B
1992	Lloyd Peever, RHP
1989	Ben McDonald, RHP

#### **Smith Award Winner**

1989 Ben McDonald, RHP

**Johnny Bench Award Winner** Brad Cresse, C 2000

**Brooks Wallace Award Winner** 2013 Alex Bregman, SS

## **College Baseball Foundation**

**National Pitcher of the Year** 2014 Aaron Nola, RHP

#### **Baseball America**

**National Player of the Year** Ben McDonald, RHP 1989

#### **Collegiate Baseball**

**National Player of the Year** 1992 Lloyd Peever, RHP 1989 Ben McDonald, RHP

## **Collegiate Baseball**

#### **National Freshman of the Year**

2015	Alex Lange, RHP	
2013	Alex Bregman, SS	
2001	Lane Mestepey, LHP	
2000	Mike Fontenot, 2B	
1993	Brett Laxton, RHP	
1992	Todd Walker, 2B	

#### **Baseball America**

## **National Freshman of the Year**

2013	Alex Bregman, SS
1993	Brett Laxton, RHP
1992	Todd Walker, 2B

#### **Perfect Game**

National Freshman of the Year 2013 Alex Bregman, SS

#### **NCBWA National Freshman of the Year**

2015 Alex Lange, RHP 2013 Alex Bregman, SS

#### **Corbett Award Outstanding Louisiana Amateur Athlete**

2015	Alex Lange, RHP	
2013	Aaron Nola, RHP	
2010	Louis Coleman, RHP	
2000	Brad Cresse, C	
1997	Brandon Larson, SS	



Blake Dean earned 2009 First-Team All-SEC recognition, and he was a First-Team All-American in 2008.

1996	Warren Morris, 2B	
1994	Russ Johnson, SS	
1993	Todd Walker, 2B	

#### **United States Olympians**

- Kurt Ainsworth, RHP (Gold) 2000
- Warren Morris, 2B (Bronze) 1996 Jason Williams, SS (Bronze)
- Skip Bertman, Head Coach (Bronze)
- 1992 Rick Greene, RHP
- 1988 Ben McDonald, RHP (Gold) Skip Bertman, Asst. Coach (Gold)

#### **College Baseball Hall of Fame Members**

- Eddy Furniss, 1B 2010
- 2009 Todd Walker, 2B
- 2008 Ben McDonald, RHP
- 2006 Skip Bertman, Head Coach

#### **ABCA Hall of Fame Members**

2014 Paul Mainieri, Head Coach 2003 Skip Bertman, Head Coach

#### Louisiana Sports Hall of Fame Members


Joe Bill Adcock, 1B	
Albert Belle, OF	
Skip Bertman, Head Coach	
Buddy Blair, 3B	
Alvin Dark, SS	
Mel Didier, P	
Eddy Furniss, 1B	
Ben McDonald, RHP	
Harry Rabenhorst, Head Coach	
Connie Ryan, 2B	
Todd Walker, 2B	

#### LSU Athletic Hall of Fame Members

2013	Kurt Ainsworth, RHP
2011	Skip Bertman, Head Coach
	Lloyd Peever, RHP
2008	Harry Rabenhorst, Head Coach
2007	Eddy Furniss, 1B
2006	Todd Walker, 2B
1981	Alvin Dark, SS
1978	Joe Bill Adcock, 1B

#### LSU Retired Jersev Numbers

2017	Todd Walker, 2B (#12)
2016	Eddy Furniss, 1B (#36)
2009	Ben McDonald, RHP (#19)
2001	Skip Bertman, Head Coach (#15)



Skip Bertman (left) was a six-time National Coach of the Year.

## Collegiate Baseball

#### **National Coach of the Year**

2009	Paul Mainieri
2000	Skip Bertman
1997	Skip Bertman
1996	Skip Bertman
1993	Skip Bertman
1991	Skip Bertman

#### **ABCA** National

## **Coach of the Year**

2009	Paul Mainieri
2000	Skip Bertman
1997	Skip Bertman
1996	Skip Bertman
1993	Skip Bertman
1991	Skip Bertman

#### **The Sporting News**

National Coach of the Year1986Skip Bertman

#### **Baseball America**

National	Coach	of the	Year
----------	-------	--------	------

2009	Paul Mainieri	
1996	Skip Bertman	
1986	Skip Bertman	

#### NCBWA National Coach of the Year 2015 Paul Mainieri

## College Baseball Foundation National Coach of the Year (Skip Bertman Award)

2015 Paul Mainieri

#### **Rivals.com**

## National Coach of the Year

2009	Paul Mainieri
2008	Paul Mainieri

SEC Coach of the Year		ach of the Year
	2015	Paul Mainieri
	2009	Paul Mainieri
	2003	Smoke Laval
	1997	Skip Bertman
	1996	Skip Bertman
	1993	Skip Bertman
	1992	Skip Bertman
	1991	Skip Bertman
	1990	Skip Bertman
	1986	Skip Bertman
	1975	Jim Smith

#### Louisiana Sportswriters Association Coach of the Year

2017	Paul Mainieri
2015	Paul Mainieri
2013	Paul Mainieri
2012	Paul Mainieri
2009	Paul Mainieri
2008	Paul Mainieri
2004	Smoke Laval
2003	Smoke Laval
2002	Smoke Laval
1998	Skip Bertman
1993	Skip Bertman
1992	Skip Bertman
1990	Skip Bertman
1986	Skip Bertman
1985	Skip Bertman

# Skip Bertman

LSU Leadersnip Award		adersnip Award
	2017	Kramer Robertson, SS
	2016	Jake Fraley, OF
	2015	Alex Bregman, SS
	2014	Aaron Nola, RHP
	2013	Raph Rhymes, OF
	2012	Grant Dozar, INF
	2011	Mikie Mahtook, OF
	2010	Blake Dean, 1B
	2009	Louis Coleman, RHP
	2008	Jared Bradford, RHP

#### Wally Pontiff Jr.

#### LSU Scholar-Athlete Award

2017	Cole Freeman, 2B
2016	Jared Poche', LHP
2015	Chris Sciambra, OF
2014	Sean McMullen, OF
2013	Mason Katz, 1B
2012	Austin Nola, SS
2011	Daniel Bradshaw, RHP;
	Ben Alsup, RHP
2010	Paul Bertuccini, RHP
2009	Nicholas Pontiff, OF/INF
2008	Michael Hollander, INF

LSU defeated UL-Lafayette in the 2015 Super Regional



#### **2017 College World Series** June 17, 2017 at Omaha, Neb.

Florida State...... 201 010 000 - 4 9 3 (45-22) LSU..... 101 010 02X - 5 9 0 (49-17) WP-Jared Poche' (11-3) Save-Zack Hess(2) LP-HOLTON, Tyler (10-3) T-3:14 A-25305 HR FS -BUSBY, Dylan (15) HR LSU - Michael Papierski (9)

#### June 19, 2017 at Omaha, Neb.

Oregon State...... 100 025 320 - 13 11 1 (56-4) WP-Fehmel (6-2) LP-Eric Walker (8-2) T-3:42 A-24874 HR OSU - Harrison (9) HR LSU - Zach Watson (9)

#### June 21, 2017 at Omaha, Neb.

LSU...... 050 000 002 - 7 10 1 (50-18) Florida State...... 010 001 002 - 4 7 2 (46-23) WP-Jared Poche' (12-3) Save-Zack Hess(3) LP-SANDS,Cole (6-4) T-3:18 A-22872 HR LSU -Jake Slaughter (3) HR FS - NIEPORTE, Quincy (11), RALEIGH, Cal (9), MENDOZA, Drew (10) Danny Collins takes over as 2B umpire prior to top of 7th inning. Florida State eliminated.

#### June 23, 2017 at Omaha, Neb.

LSU...... 020 000 100 - 3 7 0 (51-18) Oregon State...... 001 000 000 - 1 2 0 (56-5) WP-Alex Lange (10-5) Save-Zack Hess(4) LP-Thompson (14-1) T-3:09 A-21257 HR LSU - Josh Smith (5)

#### June 24, 2017 at Omaha, Neb.

Oregon State...... 000 000 010 - 1 3 0 (56-6) LSU......031 101 00X - 6 8 0 (52-18) WP-Caleb Gilbert (7-1) LP-Fehmel (6-3) T-2:40 A-15618 HR OSU - Gretler (5)HR LSU - Beau Jordan (4), Michael Papierski 2 (11)

#### June 26, 2017 at Omaha, Neb.

Florida...... 000 300 100 - 4 6 0 (51-19) WP-Singer (9-5) Save-Byrne(19) LP-Russell Reynolds (1-2) T-3:22 A-25679 HR LSU - Antoine Duplantis (2)

Florida leads Best-of-3 CWS Finals, 1-0.

#### June 27, 2017 at Omaha, Neb.

LSU...... 000 000 100 - 1 8 3 (52-20) Florida...... 110 000 04X - 6 10 0 (52-19) WP-Dyson (4-0) Save-Kowar(1) LP-Jared Poche' (12-4) T-3:16 A-26607 Florida wins Best-of-3 CWS Finals, 2-0.

## 2017 NCAA Super Regional

June 10, 2017 at Baton Rouge, La. Mississippi State... 100 000 020 - 3 4 0 (40-26) LSU...... 000 000 04X - 4 8 1 (47-17) WP-Zack Hess (7-1) LP-Riley Self (5-2) T-3:21 A-11836

#### June 11, 2017 at Baton Rouge, La.

LSU...... 210 060 005 - 1410 0 (48-17) Mississippi State... 004 000 000 - 4 5 2 (40-27) WP-Caleb Gilbert (6-1) LP-Denver McQuary (3-4) T-4:00 A-11706 HR MS - Harrison Bragg (3) 31 minute rain delay in the top of the 6th inning; 28 minute rain delay in the top of the 9th inning

#### 2017 NCAA Regional June 2, 2017 at Baton Rouge, La.

LSU...... .041 040 42X - 15 12 5 (44-17) WP-Caleb Gilbert (5-1) LP-Anthony Martinez (4-4) T-3.25 A-10537 HR LSU - Michael Papierski (8), Zach Watson 2 (6)

#### June 3, 2017 at Baton Rouge, La.

Southeastern La..... . 140 000 100 - 6 9 3 (37-21) LSU...... 401 032 10X - 11 12 0 (45-17) WP-Alex Lange (9-5) LP-Sceroler, Mac (9-2) T-3:26 A-11661 HR SLU - Byers, Ryan (12), Schwaner, Taylor (15) HR LSU - Zach Watson 2 (8), Josh Smith (4)

#### June 4, 2017 at Baton Rouge, La.

LSU...... 031 100 000 - 5 6 0 (46-17) Rice...... 000 000 000 - 0 7 2 (33-31) WP-Eric Walker (8-1) LP-Addison Moss (3-2) T-2:44 A-10639

#### 2016 NCAA Super Regional

June 11, 2016 at Baton Rouge, La. LSU ...... 000 310 103 - 8 11 2 (45-20) WP-HOLMES, Bobby (5-2) Save-MORRISON, Mike(11) LP-Alex Lange (8-4) T-4:24 A-11516 HR COASTAL - OWINGS, Connor (16), REMILLARD, Zach (19), YOUNG, G.K. (17) HR LSU - Greg Deichmann (11)

#### June 12, 2016 at Baton Rouge, La.

LSU ......001 000 101 - 3 10 2 (45-21) WP-HOLMES, Bobby (6-2) LP-Hunter Newman (1-1) T-3:39 A-11606

#### 2016 NCAA Regional

June 3, 2016 at Baton Rouge, La.

Utah Valley ......010 000 000 - 1 6 1 (37-22) WP-Jared Poche' (8-4) LP-Beddes, Danny (9-4) T-3:03 A-9770 HR LSU - Jake Fraley (4), Greg Deichmann (8)

#### June 5, 2016 at Baton Rouge, La.

Rice......000 011 000 - 2 6 0 (36-23) LSU ...... 400 000 00X - 4 6 0 (44-18) WP-Alex Lange (8-3) Save-Hunter Newman(7) LP-Jon Duplantier (7-7) T-3:03 A-10282 HR RICE - Grayson Lewis (4) HR LSU - Greg Deichmann (9) 56 minute rain delay in the top of the 6th inning

#### June 6, 2016 at Baton Rouge, La.

LSU ...... 000 130 020 - 6 15 0 (44-19) WP-Glenn Otto (10-2) LP-Riley Smith (2-1) T-3:46 A-10261 HR LSU - Jake Fraley (5), Kramer Robertson (2)

June 7, 2016 at Baton Rouge, La.

LSU ...... 000 000 320 - 5 6 1 (45-19) WP-Jared Poche' (9-4) Save-Hunter Newman(8) LP-Willy Amador (2-2) T-2:34 A-9854 HR LSU - Greg Deichmann (10), Michael Papierski (3)

#### 2015 College World Series

#### June 14, 2015 at Omaha, Neb.

TCU ......000 240 400 - 10 9 0 (50-13) LSU......000 100 020 - 3 8 4 (53-11) WP-Morrison, Preston (12-3) LP-Jared Poche' (9-2) T-3:16 A-24506 HR LSU - Jared Foster (10)

June 16, 2015 at Omaha, Neb.

LSU ......004 000 100 - 5 13 0 (54-11) WP-Alex Lange (12-0) LP-Seabold, Connor (5-4) T-3:06 A-18751

#### June 18, 2015 at Omaha, Neb.

LSU	102 000 001 - 4 7 0 (54-12)
TCU	030 030 20X - 8 10 0 (51-14)
WP-Teakell, Trey (3-1)	) LP-Austin Bain (2-3) T-3:22
A-26803	

RECORDS

HR RICE - Tristan Gray (5)



Anthony Ranaudo recorded 14 strikeouts versus Baylor in the 2009 NCAA Regional.

#### 2015 NCAA Super Regional

#### June 7, 2015 at Baton Rouge, La.

LSU .......000 000 141 - 6 7 2 (53-10) UL-Lafayette ......000 000 012 - 3 7 1 (42-23) WP-Jared Poche' (9-1) LP-Leger, Gunner (6-5) T-2:59 A-11795 HR LSU - Kade Scivicque (6)

#### 2015 NCAA Regional

#### May 30, 2015 at Baton Rouge, La.

LSU ......000 000 101 - 2 10 0 (50-10) UNC Wilmington ......000 000 000 - 0 6 3 (40-17) WP-Alex Lange (11-0) LP-Phillips, Evan (2-2) T-2:53 A-11251

#### June 1, 2015 at Baton Rouge, La.

#### 2014 NCAA Regional

May 30, 2014 at Baton Rouge, La. Southeastern La...... 100 012 000 - 4 8 4 (37-24) LSU ....... 011 000 24X - 8 14 0 (45-14-1) WP-Nate Fury (3-1) LP-Hills, Dylan (6-4) T-2:40 A-11382 HR SLU - Godbold, Andrew (9), Roberson, Sam (4); HR LSU - Sean McMullen (7) Actual Attendance: 9.328

#### May 31, 2014 at Baton Rouge, La.



J.C. Holt was the 2003 NCAA Regional Most Outstanding Player.

#### June 1, 2014 at Baton Rouge, La.

#### June 2, 2014 at Baton Rouge, La.

## 2013 College World Series

June 16, 2013 at Omaha, Neb. UCLA......000 001 010 - 2 5 1 (45-17) LSU ......000 100 000 - 1 5 2 (57-10) WP-Plutko, Adam (9-3) Save-Berg, David(22) LP-Aaron Nola (12-1) T-3:10 A-26344 HR LSU - Mason Katz (16)

#### June 18, 2013 at Omaha, Neb.

N. Carolina.....201 000 100 - 4 11 0 (58-11) LSU .....000 010 100 - 2 10 0 (57-11) WP-Trent Thornton (12-1) Save-Chris McCue(2) LP-Cody Glenn (7-3) T-3:01 A-21380 HR NC - Brian Holberton (12) LSU eliminated.

#### 2013 NCAA Super Regional

June 7, 2013 at Baton Rouge, La. Oklahoma .......000 000 000 - 0 2 0 (43-20) LSU ......000 000 02X - 2 6 0 (56-9) WP-Aaron Nola (12-0) LP-Gray, J. (10-3) T-2:18 A-12007 Actual Attendance: 11,095

#### June 8, 2013 at Baton Rouge, La.

#### 2013 NCAA Regional

 May 31, 2013 at Baton Rouge, La.

 Jackson St......200 000 032 - 7 12 4 (34-21)

 LSU......202 402 01X - 11 11 0 (53-9)

 WP-Kurt McCune (4-1) LP-JUDAY,A. (7-5) T-3:20

 A-11577

2018 BASEBALL OFFICIAL YEARBOOK



Ryan Theriot was named to the 2000 CWS All-Tournament team.

#### HR JSUBASE - HAMPTON, Fred (1)

HR LSU - Mason Katz (15), Jared Foster (2) 25 minute rain delay starting at 2:16 pm in the top of the 1st inning Actual Attendance: 9,316

#### June 1, 2013 at Baton Rouge, La.

#### June 2, 2013 at Baton Rouge, La.

LSU ......000 013 010 - 5 10 1 (55-9) UL-Lafayette ......000 001 000 - 1 3 1 (43-20) WP-Brent Bonvillain (3-0) LP-Boutte, C. (8-4) T-2:57 A-11838 HR LSU - Alex Bregman (6) Actual Attendance: 10,191

## 2012 NCAA Super Regional

#### June 9, 2012 at Baton Rouge, La.

#### June 10, 2012 at Baton Rouge, La.

#### 2012 NCAA Regional

June 1, 2012 at Baton Rouge, La.				
UL-Monroe	001 000 000 - 1 4 2 (31-29)			
LSU	001 000 30X - 4 6 0 (44-16)			
WP-Aaron Nola (7-4)	Save-Chris Cotton(1) LP-Zeigler,			

(5-7) T-2:23 A-10989 Actual Attendance: 9,902

#### June 2, 2012 at Baton Rouge, La.

Oregon State ...... 001 000 000 - 1 7 2 (39-19) WP-Kevin Gausman (11-1) LP-Child, Dan (6-4) T-3:16 A-11535 Actual Attendance: 10,367

Paid attendance is an LSU postseason record. Actual attendance is the largest in Alex Box Stadium history.

#### June 3, 2012 at Baton Rouge, La.

LSU ...... 300 000 101 1- 6 7 1 (46-16) Oregon State ...... 110 102 000 0 - 5 10 4 (40-20) WP-Chris Cotton (7-0) Save-Nick Goody(11) LP-Davis, Dylan (1-1) T-3:38 A-11036 HR LSU - Raph Rhymes (4) Actual Attendance: 8,978

#### 2010 NCAA Regional

#### June 4, 2010 at Los Angeles, Calif.

UC Irvine ......020 010 222 01 - 10 18 1 (37-20) WP-Ben Alsup (5-0) LP-Pettis, Eric (9-4) T-4:02 A-1414 HR UCI - Larson, Francis 2 (7), Fisher, Ryan (4) HR LSU - Micah Gibbs (10), Alex Edward (2)

#### June 5, 2010 at Los Angeles, Calif.

UCLA......011 101 101 - 6 11 2 (45-13) LSU ......000 000 003 - 3 7 0 (41-21) WP-Bauer, Trevor (10-3) LP-Anthony Ranaudo (5-3) T-3:19 A-2613 HR UCLA - Espy, Dean (8), Regis, Cody (5), Gelalich, Jeff (1)

#### June 6, 2010 at Los Angeles, Calif.

LSU ...... 000 001 200 - 3 10 0 (41-22) UC Irvine ...... 010 201 00X - 4 7 0 (39-20) WP-Brock, Evan (6-4) Save-Hoover, Nick(1) LP-Ben Alsup (5-1) T-3:00 A-1015 HR LSU - Blake Dean (12) HR UCI - Hillman, Drew (3)

#### 2009 College World Series

June 13, 2009 at Omaha, Neb. Virginia...... 001 120 100 - 5 14 1 (48-14-1) LSU ...... 102 030 03X - 9 14 0 (52-16) WP-Austin Ross (6-7) LP-Matt Packer (3-5) T-3:40 A-24904 HR VA - Steven Proscia (10), Franco Valdes (6) HR LSU - Ryan Schimpf (20), Sean Ochinko (8)

#### June 15, 2009 at Omaha, Neb.

Arkansas ...... 100 000 000 - 1 9 2 (40-23) WP-Louis Coleman (14-2) LP-Brett Eibner (5-5) T-3:24 A-23417

HR LSU - Blake Dean (16), Mikie Mahtook (7), Austin Nola (3)

#### June 19, 2009 at Omaha, Neb.

LSU ...... 103 011 503 - 14 16 0 (54-16) Arkansas ...... 000 000 203 - 5 9 2 (41-24) WP-Anthony Ranaudo (11-3) LP-Stephen Richards (6-2) T-3:14 A-19734 HR LSU - Ryan Schimpf (21), Blake Dean (17), Jared Mitchell (10), Tyler Hanover (5) HR AR - Chase Leavitt (2), Brett Eibner (12) Start of game delayed 2 hours and 30 minutes due to rain



Brad Cresse delivered the game-winning hit in the 2000 CWS title contest versus Stanford.

#### June 22, 2009 at Omaha, Neb.

LSU ...... 100 002 102 01 - 7 11 0 (55-16) WP-Matty Ott (4-2) LP-Workman, B. (3-4) T-4:09 A-23019 HR LSU - DJ LeMahieu (5), Ryan Schimpf (22) HR TX - Tucker, T. (3), Moldenhauer 2 (3), Keyes, K. (8), Rowe, C. (8)

#### June 23, 2009 at Omaha, Neb.

Texas ...... 113 000 000 - 5 12 3 (50-15-1) LSU ...... 010 000 000 - 1 5 2 (55-17) WP-Jungmann, T. (11-3) LP-Austin Ross (6-8) T-3:10 A-21871 HR TX - Moldenhauer (4), Clark, P. (3)

#### June 24, 2009 at Omaha, Neb.

LSU ...... 310 005 011 - 11 12 0 (56-17) Texas ...... 002 020 000 - 4 9 1(50-16-1) WP-Anthony Ranaudo (12-3) LP-Workman, B. (3-5) T-3:42 A-19986 HR LSU - Sean Ochinko (9), Jared Mitchell (11) HR TX - Keyes, K. (9)

#### 2009 NCAA Super Regional

June 5, 2009 at Baton Rouge, La. Rice...... 020 110 023 - 9 9 2 (43-17) LSU ...... 000 162 03X - 12 12 4 (50-16) WP-Anthony Ranaudo (10-3) LP-Taylor Wall (7-6) T-3:27 A-9923 HR RICE - Brock Holt (11), Anthony Rendon (20), Steven Sultzbaugh (8) HR LSU - Ryan Schimpf (19) Actual attendance: 9,375

#### June 6, 2009 at Baton Rouge, La.

LSU ...... 100 121 000 - 5 10 1 (51-16) Rice...... 001 101 000 - 3 9 0 (43-18) WP-Louis Coleman (13-2) Save-Matty Ott(16) LP-Ryan Berry (7-2) T-3:00 A-10279 HR LSU - Derek Helenihi (4) HR RICE - Brock Holt (12), Diego Seastrunk (7) Actual Attendance: 9,651

#### 2009 NCAA Regional

#### May 29, 2009 at Baton Rouge, La.

Southern ...... 200 000 000 - 2 7 4 (30-16) LSU ...... 000 001 72X - 10 14 1 (47-16) WP-Paul Bertuccini (2-0) LP-Chase Richard (6-4) T-2:42 A-9874 HR SU - Victor Franklin (11) Actual attendance: 8,641



LSU is one of only three schools to win six CWS titles.

#### May 30, 2009 at Baton Rouge, La.

LSU ...... 010 100 000 1 - 3 9 1 (48-16) WP-Anthony Ranaudo (9-3) Save-Matty Ott(15) LP-Volz, Kendal (3-7) T-3:17 A-9936 HR LSU - Jared Mitchell (9) HR BU - Glime, Gregg (3) Actual Attendance: 9.149

#### May 31, 2009 at Baton Rouge, La.

LSU ...... 043 002 010 - 10 17 1 (49-16) WP-Louis Coleman (12-2) LP-Allen Bechstein (0-1) T-2:44 A-9759 HR LSU - Ryan Schimpf (18), Blake Dean (15) HR MINN - Kyle Knudson (4), Nick O'Shea (11) Actual attendance: 8,820 Minnesota pitcher Tyler Oakes ejected in the bottom of the 6th. Minnesota pitching coach Todd Oakes ejected in the top of the 8th.

#### 2008 College World Series

June 15, 2008 at Omaha, Neb. LSU ...... 110 000 020 - 4 8 1 (48-18-1) WP-Alex White (11-3) Save-Rob Wooten(5) LP-Ryan Verdugo (9-4) T-2:59 A-22239 HR LSU - Michael Hollander (6), Matt Clark (27)

#### June 17, 2008 at Omaha, Neb.

Rice...... 020 011 100 - 5 10 3 (47-15) LSU ...... 000 000 114 - 6 11 0 (49-18-1) WP-Louis Coleman (8-0) LP-Cole St.Clair (10-3) T-3:02 A-19103 HR RICE - Aaron Luna (10)

#### June 19, 2008 at Omaha, Neb.

North Carolina ...... 200 010 004 - 7 9 2 (53-13) LSU ...... 010 002 000 - 3 4 0 (49-19-1) WP-Alex White (12-3) LP-Louis Coleman (8-1) T-3.15 A-30422 HR NC - Tim Federowicz (5) HR LSU - Matt Clark (28)

#### 2008 NCAA Super Regional

June 7, 2008 at Baton Rouge, La. UC Irvine ...... 200 013 230 - 11 13 2 (42-16) LSU ...... 010 001 030 - 5 9 1 (46-17-1) WP-Gorgen, Scott (12-3) LP-Ryan Verdugo (9-3) T-3:23 A-8023 HR UCI - Bardeen, Brock (5), Madigan, Sean (2) HR LSU - DJ LeMahieu (6) Actual attendance: 7,460

#### June 8, 2008 at Baton Rouge, La.

#### June 9, 2008 at Baton Rouge, La.

#### 2008 NCAA Regional

#### May 30, 2008 at Baton Rouge, La.

#### May 31, 2008 at Baton Rouge, La.

#### June 1, 2008 at Baton Rouge, La.

Southern Miss.......000 110 101 - 4 11 0 (42-22) LSU ......120 006 20X - 11 9 1 (46-16-1) WP-Paul Bertuccini (2-0) Save-Jared Bradford(5) LP-Brian Leach (2-4) T-3:09 A-7870 HR LSU - Leon Landry (5) Actual attendance: 7,161

#### 2005 NCAA Regional

June 3, 2005 at Baton Rouge, La.

#### June 4, 2005 at Baton Rouge, La.

LSU......000 100 060 - 7 12 3 (39-21) RICE.....030 200 40X - 9 9 1 (43-17) WP-Savery (8-4) LP-Smith, G. (10-3) T-3:07 A-7645 HR LSU - Patterson (20), Gill (7) Actual attendance: 6,631 June 6, 2005 at Baton Rouge, La. Northwestern La......010 002 100 - 4 11 6 (41-20) LSU...........010 106 40X - 12 12 1 (40-21) WD Mactacaga (7.0) Scare Deviation (1)

WP-Mestepey (7-8) Save-Ramirez(1) LP-Johnston, S (2-2) T-3:08 A-6742 HR NWLA - DeRosa, Case (2) Game delayed 1:04 in top of fourth due to rain. Game



LSU defeated Alabama, 13-6, to win the 1997 NCAA title.

suspended until Monday (June 6) in bottom of seventh. Actual attendance: 3,614.

#### June 6, 2005 at Baton Rouge, La.

#### 2004 College World Series

#### June 21, 2004 at Omaha, Neb.

South Carolina...... 100 006 062 -15 19 1 (51-16) LSU......001 200 010 - 4 16 4 (46-19) WP-Rawl (13-4) LP-Mestepey (7-4) T-3:15 A-24857

#### 2004 NCAA Super Regional

#### June 13, 2004 at Baton Rouge, La.

#### 2004 NCAA Regional

**June 4, 2004 at Baton Rouge, La.** Army......000 000 000 - 0 7 2 (37-14) LSU ......000 300 42X - 9 15 0 (42-17) WP-Meier (6-2) LP-Hill, N (10-3) T-2:51 A-7601 June 5, 2004 at Baton Rouge, La.

#### June 6, 2004 at Baton Rouge, La.

#### 2003 College World Series

HR LSU - Harris, C. (16), Stewart (7) HR SC - Harris (4), Melillo (12)

#### 2003 NCAA Super Regional

June 6, 2003 at Baton Rouge, La.

Baylor......000 001 030 - 4 10 2 (45-21) LSU......000 001 000 - 1 7 0 (43-20-1) WP-White (9-4) Save-LaMotta(3) LP-Bumstead (11-3) T-2:51 A-7669

#### June 7, 2003 at Baton Rouge, La.

2018 BASEBALL OFFICIAL YEARBOOK

#### June 8, 2003 at Baton Rouge, La.

#### 2003 NCAA Regional

#### May 31, 2003 at Baton Rouge, La.

LSU ......021 000 505 - 13 18 1 (42-19-1) Tulane .....011 000 201 - 5 11 2 (44-18) WP-Bumstead (11-2) LP-Crowel (8-1) T-2:59 A-7642 HR LSU - Harris, C. (13), Gill (5), Naccarata (5) HR TU - Kaplan (11), Swackhamer (10), Southard (4)

#### June 1, 2003 at Baton Rouge, La.

UNC Wilmington...014 020 000 10 - 8 8 4 (40-23) LSU ......200 311 000 11 - 9 15 1 (43-19-1) WP-Determann (6-0) LP-Hill (7-2) T-3:31 A-7567 HR NCW - Wright 2 (11), Sutton (12), Simmerman (9) HR LSU - Patterson (14), Zeringue (12)

#### 2002 NCAA Super Regional

#### June 8, 2002 at Houston, Texas

Rice......002 000 010 - 3 11 1 (52-12) LSU......000 000 000 - 0 5 0 (44-22) WP-Crowder (10-2) LP-Wilson (10-5) T-2:24 A-4615 HR RICE - Arnold (8)

#### 2002 NCAA Regional

May 31, 2002 at Baton Rouge, La. Southern......000 022 000 - 4 13 1 (45-9) LSU.......111 000 101 - 5 15 0 (41-19) WP-Tompkins (6-1) LP-Day (0-1) T-2:53 A-7407 HR LSU - Pontiff (6), Heath (8)

#### June 1, 2002 at Baton Rouge, La.

#### June 1, 2002 at Baton Rouge, La.

LSU......011 200 000 - 4 11 1 (42-20) Tulane ......010 010 000 - 2 7 0 (36-27) WP-Pettit (9-7) LP-Kline (4-5) T-2:31 A-7248 HR LSU - Hill, A. (8), Raymer (4) HR TU - Manzella (3)

#### June 2, 2002 at Baton Rouge, La.

#### T-3:08 A-7500

HR LSU - Hill, A. (8), Barker (8), Heath (9), Welch (1) HR ULL - Carboni (3)

Bair and UL-Lafayette coach Tony Robichaux ejected in ninth when Bair threw at Heath ... Hill ejected in ninth for flinging bat into UL-Lafayette dugout.

#### June 2, 2002 at Baton Rouge, La.

#### 2001 NCAA Super Regional

June 1, 2001 at Metairie, La.

#### June 2, 2001 at Metairie, La.

#### June 3, 2001 at Metairie, La.

LSU......000 010 000 - 1 7 1 (44-22-1) Tulane ......100 600 00X - 7 12 0 (55-11) WP-Richardson (7-2) LP-Nugent (7-3) T-3:07 A-11870

#### 2001 NCAA Regional

#### May 26, 2001 at Baton Rouge, La.

Va. Commonwealth .. 000 050 310 - 9 11 2 (39-18) LSU......253 001 02X - 13 12 4 (42-19-1) WP-Corcoran (8-4) LP-Marshall, S. (9-4) T-3:48 A-7613 HR LSU - Fontenot (13), Moore (7)

#### May 27, 2001 at Baton Rouge, La.

#### May 27, 2001 at Baton Rouge, La.


## 2000 College World Series

 June 10, 2000 at Omaha, Neb.

 Texas.......010 011 020 - 5 9 1 (46-20)

 LSU.............410 016 10X - 13 14 1 (49-17)

 WP-Tallet (15-3) LP-Hale (12-6)



LSU has won 21 regionals and eight super regionals in Alex Box Stadium.

T-3:03 A-23975 HR TX - Anderson HR LSU - Fontenot, Barbier 2

#### June 12, 2000 at Omaha, Neb.

#### June 15, 2000 at Omaha, Neb.

Florida State ......000 001 020 - 3 9 0 (53-19) LSU ......100 110 03X - 6 9 1 (51-17) WP-Guidry (1-2) Save-Hodges(2) LP-Varnes (11-4) T-3:09 A-19209 HR LSU - Hawpe, Wright

#### June 17, 2000 at Omaha, Neb.

Stanford......000 401 000 - 5 13 0 (51-15) LSU.......020 000 031 - 6 8 0 (52-17) WP-Hodges (5-2) LP-Wayne (15-4) T-3:42 A-24282 HR STAN - Thompson (12) HR LSU - Barbier (9), Witten (7)

#### 2000 NCAA Super Regional

June 2, 2000 at Baton Rouge, La. UCLA......000 000 200 - 2 2 2 (38-25) LSU......102 030 20X - 8 6 0 (47-17) WP-Tallet (14-3) LP-Henkel (6-4) T-3:14 A-7624 HR UCLA - Johnson (23)

HR LSU - Cresse (30) Actual crowd of 7,467 sets Alex Box Stadium record

#### June 3, 2000 at Baton Rouge, La.

LSU......202 601 012 - 14 15 1 (48-17) UCLA.....000 500 210 - 8 10 4 (38-26) WP-Brian (6-2) Save-Guidry(7) LP-Karp (10-2) T-4:00 A-7667 HR UCLA - Utley (22), Shelley (7)

201



LSU's regional championships are celebrated with a victory lap around Alex Box Stadium.

#### 2000 NCAA Regional

HR JS - Nelson (13) HR LSU - Cresse (26), Fontenot (16), Pontiff 2 (7), Witten (6) Fontenot sets LSU freshman record for home runs, formerly held by Barbier.

#### May 27, 2000 at Baton Rouge, La.

LSU......20(14) 410 000 - 21 19 1 (45-17) UL-Monroe ......000 000 000 - 0 7 0 (40-21) WP-Tallet (13-3) Save-Brian(2) LP-Wombacher (7-4) T-2:56 A-7461 HR LSU - Cresse 3 (29)

#### May 28, 2000 at Baton Rouge, La.

LSU......000 003 101 - 5 9 1 (46-17) UL-Monroe ......000 003 000 - 3 9 0 (41-22) WP-Youman (3-0) Save-Guidry(6) LP-Durham (7-3) T-2:44 A-7391 HR LSU - Hawpe 2 (9) LSU outscores opponents 45-4 in regional play.

#### **1999 NCAA Super Regional**

#### 1999 NCAA Regional

#### May 29, 1999 at Baton Rouge, La.

#### May 29, 1999 at Baton Rouge, La.

LSU ......000 202 200 - 6 7 1 (39-22-1) Southern......011 100 000 - 3 4 4 (29-16) WP-Saxon (2-0) LP-Ashford (5-5) T-2:16 A-6941 HR LSU - Leaumont (16), Hawpe (11) HR SU - Blackburn (9), Primus (10)

#### May 30, 1999 at Baton Rouge, La.

#### May 31, 1999 at Baton Rouge, La.

#### **1998 College World Series**

May 30, 1998 at Omaha, Neb. LSU......000 113 520 - 12 14 2 (47-17) S. California......02 205 000 - 10 12 2 (44-17) WP-Thompson (12-4) LP-Lane (8-2) T-3:30 A-19470 HR LSU - Higgins (14), McClure (27), Furniss (28), Cresse 2 (28), Earnhart (11), Davis (9), Harris (8) HR USC - Gorr (14), Freitas (14) LSU sets a school and CWS record for home runs in a game with eight ...LSU also ties a CWS single-game record with 39 total bases.

#### June 1, 1998 at Omaha, Neb.

#### June 4, 1998 at Omaha, Neb.

LSU...... 101 000 101 - 4 7 1 (48-18) S. California...... 010 001 21X - 5 11 1 (47-17) WP-Etherton (13-3) Save-Krawczyk(22) LP-Esteves (9-3) T-3:16 A-17460 HR LSU - Dalton (3), Harris (10) HR USC - Munson (16), Ensberg (20)

#### June 5, 1998 at Omaha, Neb.

S. California.......000 031 210 - 7 11 0 (48-17) LSU......000 000 030 - 3 8 1 (48-19) WP-Penney (8-4) LP-Thompson (12-5) T-2:38 A-13000 HR USC - Ensberg (21), Lane 2 (13) HR LSU - Leaumont (10)

## **1998 NCAA South II Regional**

#### May 22, 1998 at Baton Rouge, La.

#### May 23, 1998 at Baton Rouge, La.

(7) HR LSU - Cresse (24), Earnnart (9), Barbler (8), Davis

#### May 24, 1998 at Baton Rouge, La.



Skip Bertman led LSU to five NCAA titles in 10 seasons (1991-2000).

#### **1997 College World Series**

May 30, 1997 at Omaha, Neb. Rice......010 002 010 - 4 8 1 (47-15) LSU......010 100 03X - 5 9 1 (54-13) WP-Demouy (6-1) LP-Anderson (10-2) T-2:31 A-20551

HR LSU - Larson (38)

#### June 1, 1997 at Omaha, Neb.

#### June 4, 1997 at Omaha, Neb.

Stanford......000 040 302 - 9 16 1 (45-20) LSU......024 140 02X - 13 9 1 (56-13) WP-Berthelot (7-3) Save-Coogan(3) LP-Hutchinson (8-4) T-3:18 A-22218 HR STAN - Hochgesang HR LSU - Koerner 2

#### June 7, 1997 at Omaha, Neb.

Alabama ......002 200 020 - 6 11 3 (56-14) LSU ......630 002 11X - 13 15 1 (57-13) WP-Thompson (12-3) LP-Daniel (5-1) T-3:15 A-24401 HR UA - Caruso HR LSU - Higgins, Bernhardt

#### **1997 NCAA South I Regional**

#### May 22, 1997 at Baton Rouge, La.

#### May 23, 1997 at Baton Rouge, La.

season mark held by BYU with 161 in 1988.Larson has 105 RBI, breaking Eddy Furniss' single-season SEC record of 103 set in 1996.



Russ Johnson helped lead LSU to the 1993 CWS title.

#### May 24, 1997 at Baton Rouge, La.

#### May 25, 1997 at Baton Rouge, La.

#### May 26, 1997 at Baton Rouge, La.

#### May 26, 1997 at Baton Rouge, La.

LSU......000 (11)30 010 - 15 19 0 (53-13) S. Alabama.....010 1 02 000 - 4 10 1 (43-19) WP-Painich (9-2) Save-Daugherty(1) LP-Sparks (11-1) T-2:55 A-7041 HR LSU - Higgins (10), Larson 2 (37), Koerner (20) HR SA - Jackson (9), Stacy (15), Salvagio (5)

## **1996 College World Series**

#### June 3, 1996 at Omaha, Neb.

#### June 6, 1996 at Omaha, Neb.

Florida.....000 010 000 - 1 7 3 LSU.....010 001 00X - 2 5 1



Chris Moock and the Tigers captured LSU's first College World Series title in 1991.

WP-Yarnall (11) Save-Esteves (2) LP-Kaufman (11-5) T-3:06 A-17212

#### June 8, 1996 at Omaha, Neb.

Miami ......200 032 001 - 8 14 2 LSU .....003 000 222 - 9 15 2 WP-Coogan (6-0) LP-Morrison (4-2) T-3:19 A-23905 HR LSU – Morris (1)

#### **1996 NCAA South II Regional**

May 23, 1996 at Baton Rouge, La. Austin Peay......000 100 002 - 3 8 3 LSU .......401 000 22X - 9 8 1 WP-Yarnall (9-1) LP-C.Smith (10-6) T-2:53 A-6231

#### May 24, 1996 at Baton Rouge, La.

LSU ......000 131 200 - 7 12 2 Nevada-Las Vegas......051 000 000 - 6 10 1 WP-Painich (3-0) Save-Demouy (2) LP-Bauder (8-4) T-3:22 A-5070 HR LSU – Furniss (26)

#### May 25, 1996 at Baton Rouge, La.

#### May 26, 1996 at Baton Rouge, La.

#### **1995 NCAA South Regional**

#### May 26, 1995 at Baton Rouge, La.

156



Catcher Mike Bianco launched a home run in LSU's 1989 CWS win over Miami.

#### May 27, 1995 at Baton Rouge, La.

#### May 27, 1995 at Baton Rouge, La.

#### **1994 College World Series**

#### June 5, 1994 at Omaha, Neb.

LSU......0 01 400 001 - 6 11 3 Cal State Fullerton....(11)21 500 10X - 20 15 1 WP-Ricabal (11-1) LP-Laxton (4-5) T-3:13 A-20682 HR CSF – Ferguson (12), Giambi (1)

#### 1994 NCAA South Regional

May 26, 1994 at Baton Rouge, La. SE Louisiana ......100 001 103 - 6 12 3 LSU .............001 010 17X - 10 11 2 WP-Schultz (12-1) LP-Laiche (11-3) T-2:35 A-6707 HR LSU – Huffman (3), Lanier (8), Walker (13) HR SLU – Ferrand (5), Langlois (6), Millican (16)

#### May 27, 1994 at Baton Rouge, La.

#### May 28, 1994 at Baton Rouge, La.



The 1987 Tigers became the first SEC team to make back-to-back CWS trips.

#### May 29, 1994 at Baton Rouge, La.

## 1993 College World Series

June 4, 1993 at Omaha, Neb. LSU......000 000 322 - 7 8 1 Long Beach State......000 001 000 - 1 3 1 WP-Sirotka (11-5) LP-Choi (16-2) T-2:40 A-16963 HR LSU – Greely 2 (5), Johnson (8)

#### June 6, 1993 at Omaha, Neb.

Texas A&M ......000 251 000 - 8 13 5 LSU .....000 240 16X - 13 10 2 WP-Schultz (7-3) LP-Clemons (6-2) T-3:43 A-18316 HR LSU – Walker (20)

#### June 9, 1993 at Omaha, Neb.

LSU ......020 006 000 - 8 10 1 Long Beach State......110 030 14X - 10 14 2 WP-Gonzalez (4-2) LP-Sirotka (11-6) T-3:28 A-13727HR LBS - Liefer (12), Davis (5), Curtis (12)

#### June 11, 1993 at Omaha, Neb.

#### June 12, 1993 at Omaha, Neb.

#### 1993 NCAA South Regional

May 27, 1993 at Baton Rouge, La. Western Carolina......000 200 000 - 2 7 2 LSU......202 000 21X - 7 8 0 WP-Siroka (9-5) LP-Grundy (4-7) T-2:30 A-6021 HR LSU – Rios (9) HR WCU – Doherty (5)

#### May 28, 1993 at Baton Rouge, La.

Kent State......050 100 090 - 15 19 2 LSU......401 213 010 - 12 15 2 WP-Nartker (9-0) LP-Rutledge (4-2) T-3:17 A-4672 HR LSU – Walker (17), Greely 2 (3) HR KS – Middleton (2), Fails (2)

#### May 29, 1993 at Baton Rouge, La.

#### May 29, 1993 at Baton Rouge, La.

#### May 30, 1993 at Baton Rouge, La.

#### **1992 NCAA South I Regional**

 May 21, 1992 at Baton Rouge, La.

 Providence
 000 001 000 - 1 3 2

 LSU
 410 120 00X - 8 13 2

 WP-Peever (14-0)
 LP-Mangiafico (5-3)

 T-2:40
 A-5814

 HR LSU – Sheets (7), Walker (12), Moock (7)

#### May 22, 1992 at Baton Rouge, La.

#### May 23, 1992 at Baton Rouge, La.

#### May 23, 1992 at Baton Rouge, La.

LSU ...... 000 000 000 - 0 4 6 Cal State Fullerton...... 012 104 03X - 11 11 1

2018 BASEBALL OFFICIAL YEARBOOK



The 1986 Tigers earned LSU's first College World Series berth.

WP-Parisi (4-1) Save-Chavez (3) LP-Chamberlain (8-2) T-2:36 A-5972

#### **1991 College World Series**

May 31, 1991 at Omaha, Neb. Florida......000 100 000 - 1 8 1 LSU......100 210 40X - 8 11 0 WP-Ogea (13-5) LP-Burke (8-5) T-2:59 A-12403 HR LSU – Mouton 2 (12), Garrity (2)

#### June 2, 1991 at Omaha, Neb.

#### June 5, 1991 at Omaha, Neb.

#### June 8, 1991 at Omaha, Neb.

LSU ...... 220 200 000 - 6 8 0 Wichita State...... 100 100 010 - 3 5 1 WP-Ogea (14-5) Save-Greene (14) LP-Green (11-2) T-2:54 A-16612 HR LSU – Rios (4) HR WS – Tilma (6)

#### **1991 NCAA South Regional**

#### May 24, 1991 at Baton Rouge, La.

Northwestern State.......000 001 001 - 2 7 6 LSU......150 032 02X - 13 17 0 WP-Ogea (11-5) LP-Benson (6-3) T-2:55 A-5388 HR LSU – Hymel (20) HR NSU – Hartsburg (3)

#### May 26, 1991 at Baton Rouge, La.

#### May 27, 1991 at Baton Rouge, La.

Texas A&M......000 000 010 - 1 8 2 LSU.....011 004 10X - 7 9 1 WP-Sirotka (10-0) LP-Wunsch (4-6) T-2:48 A-5493 HR LSU – Cordani (11), Hymel (21)

#### May 28, 1991 at Baton Rouge, La.

#### **1990 College World Series**

#### June 4, 1990 at Omaha, Neb.

#### June 5, 1990 at Omaha, Neb.

LSU......000 030 030 - 6 10 1 The Citadel......000 000 10X - 1 8 3 WP-0-Donoghue (12-3) LP-Baker (8-3) T-2:28 A-14614 HR LSU - Clark (12)

#### June 2, 1990 at Omaha, Neb.

#### 1990 NCAA South I Regional

May 24, 1990 at Baton Rouge, La. Southwestern La ...... 000 000 000 - 0 3 0 LSU ...... 030 202 01X - 8 11 1 WP-Ogea (13-1) LP-McDonald (8-2) T-2:50 A-5642 HR LSU - Clark (9)



Jeff Yurtin homered in LSU's 1986 South I Regional win over Tulane.

#### May 25, 1990 at Baton Rouge, La.

LSU ......030 213 101 - 11 13 2 Georgia Tech ......001 110 011 - 5 13 1 WP-Byrd (16-5) LP-Creek (11-4) T-3:43 A-3660 HR GT – Bragg (10)

#### May 26, 1990 at Baton Rouge, La.


#### May 26, 1990 at Baton Rouge, La.

#### May 27, 1990 at Baton Rouge, La.

#### May 28, 1990 at Baton Rouge, La.

#### **1989 College World Series**

#### June 5, 1989 at Omaha, Neb.



Skip Bertman (center) and his 1984 coaching staff laid the groundwork for the Tigers' postseason success.

#### June 6, 1989 at Omaha, Neb.

#### June 8, 1989 at Omaha, Neb.

#### **1989 NCAA Central Regional**

#### May 25, 1989 at College Station, Texas

#### May 26, 1989 at College Station, Texas

LSU......011 002 000 - 4 9 6 South Alabama.....001 001 40X - 6 10 0 WP-Bray (14-3) Save-Perez (2) LP-LaRosa (4-5) T-3:12 A-1873 HR LSU – Schneidewind (3)

#### May 27, 1989 at College Station, Texas

LSU ...... 104 512 000 - 13 18 1 Nevada-Las Vegas...... 000 101 015 - 8 12 3 WP-Ogea (2-0) LP-Gledhill (4-3) T-2:43 A-932 HR UNLV - Lofthus 3(26), Flowers (2)

#### May 27, 1989 at College Station, Texas

#### May 28, 1989 at College Station, Texas

Texas A&M ......012 002 000 - 5 10 1 LSU .....020 312 41X - 13 15 1 WP-McDonald (14-2) LP-Langston (12-1) T-3:24 A-5822 HR LSU - Gruver (5), Bianco (7) HR A&M - Byington (15)

#### May 28, 1989 at College Station, Texas

LSU......010 020 010 01 - 5 15 3 Texas A&M.......301 000 000 00 - 4 5 1 WP-Leskanic (14-2) Save-McDonald (3) LP-Centala (5-1) T-4:25 A-4177 HR LSU – Grisham (19)

#### **1987 College World Series**

 May 29, 1987 at Omaha, Neb.

 LSU
 000 010 000 5 - 6 7 1

 Florida St.
 000 000 001 1 - 2 8 2

 WP-Patterson (10-2) Save-Manuel (9)
 LP-R. Lewis

 HR FS – Blackwell
 Harden and the second seco

#### June 1, 1987 at Omaha, Neb.

Oklahoma St. .....002 401 100 - 8 14 1 LSU......114 100 000 - 7 11 3 WP-Rockman (12-0) LP-McDonald (2-2) T-3:15 A-10661 HR OS - Barragan (21)

#### June 3, 1987 at Omaha, Neb.

Arkansas.....000 020 000 - 2 4 0 LSU.....000 000 41X - 5 10 0 WP-Patterson (11-2) LP-Cebuhar (11-2) T-2:58 A-11000 HR LSU – Voigt (16)

#### June 5, 1987 at Omaha, Neb.

LSU......001 100 000 3 - 5 7 1 Stanford......020 000 000 4 - 6 9 3 WP-Chitren (8-3) LP-McDonald (2-3) T-3:13 A-13000 HR SU – P. Carey (12)

#### 1987 NCAA South II Regional

May 21, 1987 at New Orleans, La. LSU.....001 111 100 - 5 7 1 Tulane .....002 010 000 - 3 10 3 WP-Patterson (8-2) LP-Amarena (10-2) T-2:21 A-4268 HR LSU - Faulkner (12), Bush (3) HR TU - Smith (9)

#### May 22, 1987 at New Orleans, La.

LSU......024 101 024 - 14 19 0 New Orleans.....000 000 001 - 1 3 2 WP-Kite (7-3) LP-Muller (8-4) T-3:03 A-4448 HR LSU – Bush (4), Belle (8) HR NO – Schmitt (18)

#### May 23, 1987 at New Orleans, La.

#### May 24, 1987 at New Orleans, La.

#### **1986 College World Series**

#### May 30, 1986 at Omaha, Neb.

LSU......000 000 120 - 3 8 2 Loyola Marymount.......030 000 01X - 4 6 0 WP-Goettsch (9-4) LP-Manuel (10-3) T-3:01 A-10000

#### June 1, 1986 at Omaha, Neb.

LSU......203 101 100 - 8 8 1 Maine.....000 112 000 - 4 11 2 WP-Loewer (14-4) Save-Patterson (1) LP-Plympton (8-3) T-2:36 A-9000 HR LSU - Yurtin (10) HR UM - Reynolds (18)

#### June 5, 1986 at Omaha, Neb.

## **1986 NCAA South I Regional**

May 22, 1986 at Baton Rouge, La. LSU......001 704 011 - 14 15 2 Jackson State......015 005 000 - 11 10 5 WP-Kite (7-3) Save-Manuel (7) LP-Sanders (11-2) T-3:26 A-3957 HR LSU – J. Belle (17) HR JS – Sanders 2 (17), Daniels (8)

#### May 23, 1986 at Baton Rouge, La.

2018 BASEBALL OFFICIAL YEARBOOK



Coach Jim Smith guided LSU to its first NCAA Regional appearance in 1975.

#### May 24, 1986 at Baton Rouge, La.

Louisiana Tech......000 030 001 - 4 6 3 LSU......150 010 00X - 7 8 3 WP-Kite (8-3) Save-Manuel (8) LP-Faircloth (7-6) T-2:36 A-3048

#### May 26, 1986 at Baton Rouge, La.

LSU......100 300 021 - 7 9 2 WP-Manuel (10-2) Save-Loewer (4) LP-Little (8-4) T-2:53 A-5189 HR LSU - J. Belle 2 (19), Bowie (16), Yurtin (9) HR TU – Rapp (5)

#### **1985 NCAA Central Regional**

May 23, 1985 at Austin, Texas LSU......003 000 001 - 4 8 4 WP-Walker (12-7) LP-Guthrie (6-8) T-3:18

#### May 24, 1985 at Austin, Texas

LSU......000 210 000 - 3 10 4 Lamar......000 000 112 - 4 10 0 WP-Terrill LP-Parker

#### **1975 NCAA South Regional**

May 23, 1975 at Starkville, Miss. Murray State ...... 000 001 010 - 2 7 2 LSU .....014 000 11X - 7 7 3 WP-Moock (10-0) LP-Oliver (9-2) T-2:17 A-1600

May 24, 1975 at Starkville, Miss. LSU ......000 200 000 - 2 4 3 Florida State ......000 010 21X - 4 7 1 WP-Jones (15-0) Save-Rothschild LP-Hollingsworth (6-3) T-2:19

#### May 24, 1975 at Starkville, Miss.

Miami (Fla.) ......110 015 000 - 8 7 0 LSU.....000 000 100 - 1 5 6 WP-Lynch (9-3) LP-Whealy (8-3) T-2:23 A-1100



The Tigers greet LSU fans at the College World Series in Omaha.



Wally McMakin helped lead LSU to its first regional appearance in 1975.



LSU has a 152-61 (.714) NCAA Tournament record.

YEAR         W         L         PCT.           2017         9         3         .750           2016         3         3         .500           2015         6         2         .750           2014         2         .500           2013         5         2         .714           2012         4         2         .667           2010         1         2.909         10         1           2005         2         2         .500           2004         5         2         .714           2005         2         2         .500           2004         5         2         .714           2003         5         3         .625           2002         4         3         .571           2001         4         3         .571           2001         4         3         .571           2001         4         3         .571           2000         9         0         1.000           1999         4         2         .667           1997         9         1         .900	NCAA	NCAA Tournament Record				
2016         3         3         .500           2015         6         2         .750           2014         2         2         .500           2013         5         2         .714           2012         4         2         .667           2010         1         2         .333           2009         10         1         .909           2008         6         3         .667           2005         2         2         .500           2004         5         2         .714           2003         5         3         .625           2002         4         3         .571           2001         4         3         .571           2002         4         3         .571           2004         5         2         .750           1999         4         3         .571           2004         5         2         .750           1997         9         1         .900           1997         9         1         .900           1995         2         2         .500           19	YEAR	W	L	PCT.		
2015         6         2         .750           2014         2         2         .500           2013         5         2         .714           2012         4         2         .667           2010         1         2         .333           2009         10         1         .909           2008         6         3         .667           2005         2         2         .500           2004         5         2         .714           2003         5         3         .625           2002         4         3         .571           2000         9         0         1.000           1999         4         3         .571           2000         9         0         1.000           1999         4         3         .571           1998         6         2         .750           1997         9         1         .900           1997         9         1         .900           1997         8         2         .667           1993         8         2         .500	2017	9	3			
2014         2         2.500           2013         5         2         .714           2012         4         2         667           2010         1         2         .333           2009         10         1         .909           2005         2         2         .500           2004         5         2         .714           2003         5         3         .667           2004         5         2         .714           2003         5         3         .625           2002         4         3         .571           2001         4         3         .571           2000         9         0         1.000           1999         4         3         .571           1998         6         2         .750           1997         9         1         .900           1996         8         0         1.000           1997         9         1         .900           1996         8         0         1.000           1997         2         2         .500           1994	2016	3	3	.500		
2013         5         2         .714           2012         4         2         667           2010         1         2         .333           2009         10         1         .909           2008         6         3         .667           2005         2         2         .500           2004         5         2         .714           2003         5         3         .625           2002         4         3         .571           2000         4         3         .571           2000         9         0         1.000           1999         4         3         .571           2000         9         0         1.000           1999         4         3         .571           1998         6         2         .750           1997         9         1         .900           1996         8         0         1.000           1997         2         2         .500           1991         8         0         1.000           1992         2         2         .500 <td< td=""><td>2015</td><td>6</td><td>2</td><td>.750</td></td<>	2015	6	2	.750		
2012         4         2         667           2010         1         2         .333           2009         10         1         .909           2008         6         3         .667           2005         2         2         .500           2004         5         2         .714           2003         5         3         .625           2002         4         3         .571           2000         9         0         1.000           1999         4         3         .571           1998         6         2         .750           1997         9         1         .900           1996         8         0         1.000           1997         9         1         .900           1997         9         1         .900           1997         2         2         .500           1997         8         0         1.000           1992         2         2         .500           1991         8         0         1.000           1992         2         2         .500 <td< td=""><td>2014</td><td>2</td><td>2</td><td>.500</td></td<>	2014	2	2	.500		
2010         1         2         .333           2009         10         1         .909           2008         6         3         .667           2005         2         2         .500           2004         5         2         .714           2003         5         3         .625           2002         4         3         .571           2001         4         3         .571           2001         4         3         .571           2001         4         3         .571           2002         4         3         .571           2001         4         3         .571           1997         9         1         .900           1997         9         1         .900           1997         9         1         .900           1997         2         2         .500           1994         8         0         1.000           1992         2         2         .500           1991         8         0         1.000           1992         2         2         .500	2013	5	2	.714		
2009         10         1         .909           2008         6         3         .667           2005         2         2         .500           2004         5         2         .714           2003         5         3         .625           2002         4         3         .571           2000         9         0         1.000           1999         4         3         .571           2000         9         0         1.000           1999         4         3         .571           1998         6         2         .750           1997         9         1         .900           1995         2         2         .500           1994         4         2         .667           1993         8         2         .800           1992         2         2         .500           1991         8         0         1.000           1992         2         2         .500           1991         8         0         1.000           1992         2         .2         .500           <	2012	4	2	667		
2008         6         3        667           2005         2         2         .500           2004         5         2         .714           2003         5         3         .625           2002         4         3         .571           2000         9         0         1.000           1999         4         3         .571           2000         9         0         1.000           1999         4         3         .571           1998         6         2         .750           1997         9         1         .900           1996         8         0         1.000           1995         2         2         .500           1994         4         2         .667           1993         8         2         .800           1992         2         2         .500           1991         8         0         1.000           1991         8         0         1.000           1992         2         2         .500           1991         8         0         1.000	2010	1	2	.333		
2005         2         2         .500           2004         5         2         .714           2003         5         3         .625           2002         4         3         .571           2001         4         3         .571           2000         9         0         1.000           1999         4         3         .571           1998         6         2         .750           1997         9         1         .900           1996         8         0         1.000           1997         2         2         .500           1994         4         2         .667           1993         8         2         .800           1992         2         2         .500           1991         8         0         1.000           1992         2         2         .500           1991         8         0         1.000           1999         7         3         .700           1989         7         3         .700           1987         6         2         .750 <td< td=""><td>2009</td><td>10</td><td>1</td><td>.909</td></td<>	2009	10	1	.909		
2004         5         2         .714           2003         5         3         .625           2002         4         3         .571           2001         4         3         .571           2000         9         0         1.000           1999         4         3         .571           1998         6         2         .750           1997         9         1         .900           1996         8         0         1.000           1995         2         2         .500           1994         4         2         .667           1993         8         2         .800           1992         2         2         .500           1991         8         0         1.000           1992         2         2         .500           1991         8         0         1.000           1992         2         2         .500           1994         7         3         .700           1989         7         3         .700           1987         6         2         .755 <td< td=""><td>2008</td><td>6</td><td>3</td><td>.667</td></td<>	2008	6	3	.667		
2003         5         3         .625           2002         4         3         .571           2001         4         3         .571           2000         9         0         1.000           1999         4         3         .571           1999         4         3         .571           1998         6         2         .750           1997         9         1         .900           1996         8         0         1.000           1995         2         2         .500           1994         4         2         .667           1993         8         2         .800           1992         2         2         .500           1991         8         0         1.000           1992         2         2         .500           1991         8         0         1.000           1992         2         2         .500           1989         7         3         .700           1986         5         2         .714           1985         0         2         .303 <td< td=""><td>2005</td><td>2</td><td>2</td><td>.500</td></td<>	2005	2	2	.500		
2002         4         3         .571           2001         4         3         .571           2000         9         0         1.000           1999         4         3         .571           1998         6         2         .750           1997         9         1         .900           1996         8         0         1.000           1995         2         2         .500           1994         4         2         .667           1993         8         2         .800           1992         2         2         .500           1994         4         2         .667           1993         8         2         .800           1992         2         2         .500           1991         8         0         1.000           1992         2         2         .500           1991         8         0         1.000           1989         7         3         .700           1986         5         2         .714           1985         0         2         .000 <td< td=""><td>2004</td><td></td><td></td><td></td></td<>	2004					
2001         4         3         .571           2000         9         0         1.000           1997         4         3         .571           1998         6         2         .750           1997         9         1         .900           1996         8         0         1.000           1995         2         2         .500           1994         4         2         .667           1993         8         2         .800           1992         2         2         .500           1991         8         0         1.000           1992         2         2         .500           1991         8         0         1.000           1992         2         2         .500           1991         8         0         1.000           1992         7         3         .700           1989         7         3         .700           1987         6         2         .750           1986         5         2         .114           1985         0         2         .303 <t< td=""><td>2003</td><td></td><td></td><td></td></t<>	2003					
2000         9         0         1.000           1999         4         3         .571           1998         6         2         .750           1997         9         1         .900           1996         8         0         1.000           1995         2         2         .500           1994         4         2         .667           1993         8         2         .800           1992         2         2         .500           1991         8         0         1.000           1990         7         3         .700           1989         7         3         .700           1987         6         2         .750           1985         0         2         .000           1975         1         2         .333           Total         152         61         .714           (40-27 in CWS; 18-12 in Super	2002					
1999         4         3         .571           1998         6         2         .750           1997         9         1         .900           1996         8         0         1.000           1995         2         2         .500           1994         4         2         .667           1993         8         2         .800           1992         2         2         .500           1991         8         0         1.000           1992         2         2         .500           1991         8         0         1.000           1997         3         .700           1989         7         3         .700           1987         6         2         .750           1985         0         2         .000           1975         1         2         .333           Total         152         61         .714           (40-27 in CWS; 18-12 in Super	2001		3			
1998         6         2         .750           1997         9         1         .900           1996         8         0         1.000           1995         2         2         .500           1994         4         2         .667           1993         8         2         .800           1992         2         2         .500           1991         8         0         1.000           1992         2         2         .500           1991         8         0         1.000           1992         2         2         .500           1991         8         0         1.000           1997         7         3         .700           1987         6         2         .750           1986         5         2         .714           1985         0         2         .000           1975         1         2         .333           Total         152         61         .714           (40-27 in CWS; 18-12 in Super	2000	9	0			
1997         9         1         .900           1996         8         0         1.000           1995         2         2         .500           1995         2         2         .667           1993         8         2         .800           1992         2         2         .500           1991         8         0         1.000           1990         7         3         .700           1989         7         3         .700           1987         6         2         .750           1985         0         2         .000           1975         1         2         .333           Total         152         61         .714           (40-27 in CWS; 18-12 in Super						
1996         8         0         1.000           1995         2         2         .500           1994         4         2         .667           1993         8         2         .800           1992         2         2         .500           1991         8         0         1.000           1990         7         3         .700           1989         7         3         .700           1987         6         2         .750           1986         5         2         .714           1985         0         2         .000           1975         1         2         .333           Total         152         61         .714           (40-27 in CWS; 18-12 in Super	1998					
1995         2         2         .500           1994         4         2         .667           1993         8         2         .800           1992         2         2         .500           1991         8         0         1.000           1990         7         3         .700           1989         7         3         .700           1987         6         2         .750           1986         5         2         .714           1985         0         2         .000           1975         1         2         .333           Total         152         61         .714           (40-27 in CWS; 18-12 in Super         .714						
1994         4         2         .667           1993         8         2         .800           1992         2         2         .500           1991         8         0         1.000           1990         7         3         .700           1987         6         2         .750           1986         5         2         .714           1985         0         2         .000           1975         1         2         .333           Total         152         61         .714           (40-27 in CWS; 18-12 in Super         .714			0	1.000		
1993         8         2         .800           1992         2         2         .500           1991         8         0         1.000           1990         7         3         .700           1987         6         2         .750           1986         5         2         .714           1985         0         2         .000           1975         1         2         .333           Total         152         61         .714           (40-27 in CWS; 18-12 in Super         .714						
1992         2         2         .500           1991         8         0         1.000           1990         7         3         .700           1989         7         3         .700           1987         6         2         .750           1986         5         2         .714           1985         0         2         .000           1975         1         2         .333           Total         152         61         .714           (40-27 in CWS; 18-12 in Super						
1991         8         0         1.000           1990         7         3         .700           1989         7         3         .700           1987         6         2         .750           1986         5         2         .714           1985         0         2         .000           1975         1         2         .333           Total         152         61         .714           (40-27 in CWS; 18-12 in Super         .714						
1990         7         3         .700           1989         7         3         .700           1987         6         2         .750           1986         5         2         .714           1985         0         2         .000           1975         1         2         .333           Total         152         61         .714           (40-27 in CWS; 18-12 in Super         .714						
1989         7         3         .700           1987         6         2         .750           1986         5         2         .714           1985         0         2         .000           1975         1         2         .333           Total         152         61         .714           (40-27 in CWS; 18-12 in Super         .714						
1987         6         2         .750           1986         5         2         .714           1985         0         2         .000           1975         1         2         .333 <b>Total 152 61</b> .714           (40-27 in CWS; 18-12 in Super						
1986         5         2         .714           1985         0         2         .000           1975         1         2         .333           Total         152         61         .714           (40-27 in CWS; 18-12 in Super						
1985         0         2         .000           1975         1         2         .333           Total         152         61         .714           (40-27 in CWS; 18-12 in Super						
1975         1         2         .333           Total         152         61         .714           (40-27 in CWS; 18-12 in Super						
Total         152         61         .714           (40-27 in CWS; 18-12 in Super						
(40-27 in CWS; 18-12 in Super						
	(40-27 in CWS; 18-12 in Super					

Regionals; 92-20 in Regionals)

At Home: 81-15 in Regionals; 17-7 in Super Regionals

College	World	Series	Record
YEAR	W	L	FINISH
2017	4	3	2nd
2015	1	2	5th
2013	0	2	7th
2009	5	1	1st
2008	1	2	5th
2004	0	2	7th
2003	0	2	7th
2000	4	0	1st
1998	2	2	3rd
1997	4	0	1st
1996	4	0	1st
1994	0	2	7th
1993	4	1	1st
1991	4	0	1st
1990	2	2	3rd
1989	2	2	3rd
1987	2	2	4th
1986	1	2	5th
TOTAL	40	27	.597

## **Great Moments in LSU Baseball Regional/Super Regional History**

#### June 10, 2017

LSU overcomes a three-run deficit with a fourrun eighth inning to defeat Mississippi State, 4-3, in the opening game of the 2017 NCAA Super Regional. Trailing 3-0 in the bottom of the eighth, LSU mounts an offensive threat to win its 15th straight game. Relief pitcher Zack Hess finishes off the ninth by working around a leadoff single that would reach third base after two groundball outs. Hess strikes out Hunter Stovall on three pitches to end the game and send Alex Box Stadium into a frenzy.

#### June 7, 2016

First baseman Greg Deichmann unloads a tworun homer in the seventh inning to give LSU a 3-2 lead, and the Tigers capture the NCAA Baton Rouge Regional title with a 5-2 win over Rice. Left-hander Jared Poche' fires six scoreless relief innings, retiring 18 of the 19 Rice batters that he faces.

#### June 6, 2015

Designated hitter Chris Sciambra launches a solo walk-off home run in the bottom of the ninth inning to defeat UL-Lafayette, 4-3, in Game 1 of the NCAA Super Regional in Alex Box Stadium. The Tigers capture Game 2 of the series the following night to advance to the College World Series.

#### June 7, 2013

LSU right-hander Aaron Nola delivers one of the greatest pitching performances in Fighting Tiger postseason history, limiting Oklahoma to no runs on two hits with six strikeouts in nine innings, as the Tigers post a 2-0 victory in Game 1 of the NCAA Super Regional in Alex Box Stadium, Skip Bertman Field. Nola outduels OU ace Jonathan Gray, who holds the Tigers scoreless until the eighth inning when Tyler Moore delivers a runscoring double and Mark Laird adds an RBI single. LSU goes on to advance to the CWS the next day with an 11-1 victory over the Sooners.

#### June 3, 2012

LSU erases a 5-4, ninth-inning deficit and defeats Oregon State, 6-5, in 10 innings to win the NCAA Baton Rouge Regional in Alex Box Stadium. Alex Edward's RBI double ties the contest in the ninth, and Austin Nola scores the game-winning run on a wild pitch in the 10th.

#### June 6, 2009

LSU starter Louis Coleman allows only three runs in eight innings, and the top-ranked Tigers complete a two-game NCAA Super Regional sweep of No. 6 Rice with a 5-3 victory in Alex Box Stadium to advance to the College World Series. Coleman earns his fourth straight win as the SEC Pitcher of the Year allows nine hits and strikes out five. Freshman closer Matty Ott secured the victory with his 16th save of the season. Third baseman Derek Helenihi leads the Tigers at the plate with two hits - including a solo homer - and two RBI.

#### May 30, 2009

LSU shortstop Austin Nola delivers a gamewinning RBI single in the top of the 10th inning to break a 2-2 tie and lead the second-ranked Tigers past Baylor, 3-2, in the semifinal round of the NCAA Baton Rouge Regional. LSU starter Anthony Ranaudo records the victory with a magnificent performance as the right-hander limits Baylor to only three hits and one earned run in a career-high nine innings with 14 strikeouts. Right-hander Matty Ott finishes off the Bears with a perfect 10th inning to register his school-record 15th save of the season.

#### June 8-9, 2008

Facing elimination in Game 2 of the Super Regional versus UC Irvine, the Tigers erupt for seven runs in their final two at-bats to rally for a 9-7 victory. Sean Ochinko's base hit provides the go-ahead run in a five-run ninth inning, and Louis Coleman fires three scoreless innings to secure the win. In Game 3 the next day -- before an Alex Box Stadium record crowd of 8,173 -- the Tigers explode for six runs in the first inning and cruise to a 21-7 triumph. LSU collects 24 hits, including seven home runs.

#### June 13, 2004

Lane Mestepey fires a masterful five-hit shutout in Game 2 of a Super Regional series against Texas A&M. Will Harris' ninth-inning homer clinches LSU's 4-0 triumph and sends the Tigers to the College World Series for the second straight season.

#### June 7-8, 2003

LSU blasts Baylor 20-5, using an 11-run sixth inning highlighted by Clay Harris' grand slam to reach its 12th College World Series. The Tigers faced elimination a day earlier after Baylor captured the first contest in the best-of-three set. Harris and Ivan Naccarata belted back-to-back homers to lead off the eighth inning to lift LSU over Baylor, 6-5, to set up the rubber match.

#### June 1, 2003

Jon Zeringue's one-out, walk-off home run in the bottom of the 11th sends LSU to the super regional round as the Tigers defeat a pesky UNC-Wilmington club, 9-8. Despite defeat, UNC-W becomes the first opposing team to make a congratulatory lap around the field following the game.

#### June 2, 2002

LSU comes through the loser's bracket to defeat UL-Lafayette twice by identical 12-2 scores to win its seventh consecutive regional championship. The Tigers are the only regional winner of 2002 to come through the loser's bracket to win twice on the final day.

#### May 30-31, 1999


Facing a seven-run deficit and in danger of being eliminated, LSU rallies to take a 12-10 lead it would not relinquish against East Carolina to force a second championship game. Kurt Ainsworth gets an extra day of rest thanks to rain, which forces the second contest to be moved to Monday. Ainsworth blanks the Pirates, 9-0, hurling the Tigers to a super regional matchup with SEC foe Alabama.

#### May 28, 1999

LSU tags UL-Monroe starter and current Milwaukee Brewer star Ben Sheets, opening the Baton Rouge Regional with a convincing 11-4 victory over the Indians.

#### May 23, 1998

LSU falls behind Cal State Fullerton, 7-0 through two innings, but Cedrick Harris' two-run double in the eighth caps a four-run inning to complete a comeback as the Tigers earn a 13-11 victory. LSU routs the Titans 14-3 the next day to reach Omaha.



The Tigers swept two games versus Mississippi State to win the 2017 Super Regional.

#### May 25, 1997

A classic five-hour marathon comes to an end as LSU outlasts Long Beach State by scoring seven runs in the 11th inning for a 14-7 victory. One day later, the Tigers avenge their second round loss to South Alabama by sweeping the Jaguars, 14-4 and 15-4, before defending its national championship in Omaha.

#### May 26, 1996

In one of the largest hit outputs in school history, LSU uses 18 runs on 13 hits in the seventh inning of the South II Regional championship game to rout Georgia Tech, 29-13. The Tigers wear new gold jerseys during the regional and throughout the 1996 College World Series.

#### May 29, 1994

LSU holds on to a 12-10 win over Southern Cal in the South Regional final. Former Trojan and current Minnesota Twins star Jacque Jones smashes three homers in defeat.

#### May 28, 1990

Rich Cordani's dramatic two-run blast in the seventh inning lifts LSU to a thrilling 7-6 South Regional championship game win over Southern California.

#### May 28, 1989

LSU completes perhaps its most improbable journey in the program's history to reach its third College World Series. The Tigers win five of six games at the 1989 Central Regional in College Station, Texas. LSU shocks top-ranked Texas A&M - which entered the final day of the tournament with a 58-5 record - with two wins, including a 5-4, 11-inning victory in the championship game. Ben McDonald earns the win in seven innings of work in the first game and then comes back to earn a save in the clincher. All four LSU pitchers in the final game -- Russ Springer, Paul Byrd, Curtis Leskanic and McDonald -- reach the Major Leagues.

#### May 25, 1986

Albert Belle smashes a pair of two-run homers in the South I Regional championship game, leading the Tigers to their first College World Series with a 7-6 win over Tulane at Alex Box Stadium. Belle was named tournament MVP for his efforts.

## **SEC Postseason Results**



LSU defeated Arkansas to win the 2017 SEC Tournament title.

#### 2017

TOURNAMENT AT HOOVER, ALA.				
10	Missouri	3		
10	Kentucky (7 innings)	0		
11	South Carolina (7 innings)	0		

4 Arkansas 2 Won 4, Lost 0 - Finished 1st

#### 2016

#### TOURNAMENT AT HOOVER, ALA.

5	Tennessee	4	
5	Florida (14 innings)	3	
6	Mississippi State	2	
0	Florida	1	
Won 3, Lost 1 - Finished 3rd			

#### 2015

TOU	TOURNAMENT AT HOOVER, ALA.					
9	Auburn	8				
10	Arkansas	5				
1	Florida	2				
Wor	Won 2. Lost 1 - Finished 3rd					

#### 2014

14/	/ Loot 0 Einished fat		
2	Florida	0	
11	Arkansas (8 innings)	1	
7	Arkansas	2	
11	Vanderbilt (7 innings)	1	

#### Won 4, Lost 0 - Finished 1st

#### 2013

#### TOURNAMENT AT HOOVER, ALA.

Won 4, Lost 1 - Finished 1st			
5	Vanderbilt (11 innings)	4	
3	Arkansas	1	
3	Alabama	2	
1	Arkansas	4	
3	Alabama	0	

#### REC 2012 TOURN 2 11

TOUR	NAMENT AT HOOVER, ALA.	
2	Mississippi St.	3

Won	1, Lost 2 - Finished 5th	
3	Mississippi St. (10 innings)	4
11	Ole Miss	2

#### 2010

#### TOURNAMENT AT HOOVER, ALA.

10	Florida	6				
7	Vanderbilt	5				
8	Ole Miss (7 innings)	0				
4	Alabama (11 innings)	3				
Won	Won 4, Lost 0 - Finished 1st					

#### 2009

#### TOURNAMENT AT HOOVER, ALA.

1	Vanderbilt	4				
9	Alabama	6				
4	South Carolina	1				
16	Georgia (7 innings)	0				
3	Georgia (7 innings)	2				
6	Vanderbilt	2				
Won 5, Lost 1 - Finished 1st						

#### 2008

	•						
του	TOURNAMENT AT HOOVER, ALA.						
5	South Carolina (10 innings)	4					
8	Vanderbilt	2					
12	Alabama	8					
8	Ole Miss	2					
Won 4, Lost 0 - Finished 1st							

#### . . .

200	)6			
TOURNAMENT AT HOOVER, ALA.				
4	Alabama	3		
1	Ole Miss	12		

3	Alabama	8
Won	1, Lost 2 - Finished 5th	

#### 2005

TOURNAMENT AT HOOVER, ALA.					
2	Miss. State	9			
1	Tennessee	5			

Won 0, Lost 2 - Finished 7th

#### 2004

TOU	RNAMENT AT HOOVER, ALA	۱.
4	Florida (10 innings)	5

0	Georgia	
-	r torida (ro minigs)	

Won	0,	Lost	2	-	Finished	7th

#### 2003

TOURNAMENT AT HOOVER, ALA.					
5	Arkansas	4			
7	Miss. State	2			
17	Miss. State	5			
3	Alabama	10			

3 Alabama Won 3, Lost 1 - Finished 2nd

## 2002

#### TOURNAMENT AT HOOVER, ALA.

2	Auburn	1				
8	South Carolina	3				
8	South Carolina	10				
4	South Carolina	5				
Won 2, Lost 2 - Finished 3rd						

#### 2001

#### TOURNAMENT AT HOOVER, ALA.

10	Florida	0	
13	Ole Miss	2	
12	Ole Miss	6	
1	Miss. State	4	
Won 3, Lost 1 - Finished 2nd			

#### 2000

#### TOURNAMENT AT HOOVER, ALA.

Won 4, Lost 0 - Finished 1st			
9	Florida	6	
6	Alabama	5	
18	Alabama	12	
11	Georgia	3	

#### 1999

#### TOURNAMENT AT HOOVER, ALA.

2	Auburn	6	
10	Kentucky	0	
8	Arkansas	9	
Won	1. Lost 2 - Finished 5th		

#### 1998

#### TOURNAMENT AT HOOVER, ALA.

4	Arkansas	8	
6	South Carolina	0	
5	Mississippi State	7	
Wor	1, Lost 2 - Finished 5th		

#### 1997

TOU	TOURNAMENT AT COLUMBUS, GA.				
5	Auburn	2			
12	Tennessee	5			
12	Alabama	7			
2	Alabama	12			
Wor	Won 3, Lost 1 - Finished 2nd				

#### 1996

TOU	TOURNAMENT AT HOOVER, ALA.			
3	Tennessee	1		
2	Florida	6		
11	Kentucky	12		
Wor	Won 1, Lost 2 - Finished 5th			

#### 1995

# WESTERN DIVISION TOURNAMENT AT STARKVILLE. MISS.

Wor	Won 3, Lost 2 - Finished 2nd			
8	Alabama	9		
7	Arkansas	6		
7	Auburn	5		
14	Miss. State	6		
8	Alabama	9		

#### 1994

# WESTERN DIVISION TOURNAMENT AT OXFORD, MISS.

Wo	h Lost 0 - Finished 1st		
5	Auburn	4	
3	Auburn	2	
6	Arkansas	4	
3	Alabama	2	

Won 4, Lost 0 - Finished 1st

## 1993

WES	WESTERN DIVISION TOURNAMENT AT				
BAT	BATON ROUGE, LA.				
6	Ole Miss	1			
3	Miss. State	5			
13	Arkansas	7			
16	Auburn	5			

## **SEC Postseason Results**

#### 7 Miss. State Won 4, Lost 1 - Finished 1st

#### 1992

#### TOURNAMENT AT NEW ORLEANS, LA.

7	Vanderbilt	2	
8	Arkansas	1	
1	Florida	3	
5	Georgia	3	
6	South Carolina	3	
12	Florida	1	
Won 5, Lost 1 - Finished 1st			

3

#### 1991

TOU	TOURNAMENT AT BATON ROUGE, LA.				
8	Kentucky	7			
8	Miss. State	2			
1	Florida	7			
9	Miss. State	4			
4	4 Florida 8				
Wor	Won 3, Lost 2 - Finished 2nd				

#### 1990

#### TOURNAMENT AT HOOVER, ALA.

6	Florida	4			
17	Miss. State	8			
13	Vanderbilt	5			
1	Miss. State	3			

## Won 3, Lost 1 - Finished 1st (tie)

(championship game canceled due to rain; LSU and Mississippi State declared tournament co-champions)

#### 1989

#### TOURNAMENT AT GAINESVILLE, FLA.

5	Auburn	8
6	Florida	8
6	Georgia	3

Won 1, Lost 2 - Finished 4th

#### 1988

TOURNAMENT AT STARKVILLE, MISS.					
7	Kentucky	9			
7	Georgia	3			
2	Florida	7			

Won 1, Lost 2 - Finished 5th

#### 1987

#### TOURNAMENT AT ATHENS, GA.

8	Auburn	9
4	Georgia	2
4	Kentucky	1
4	Auburn	2
3	Miss. State	13
Wor	n 3, Lost 2 - Finished 2n	d

#### 1986

TOURNAMENT AT BATON ROUGE, LA.					
10	Georgia	6			
10	Alabama	7			
8	Georgia	4			

Won 3, Lost 0 - Finished 1st

#### 1985

TOURNAMENT AT BATON ROUGE, LA.				
6	Georgia	8		
2	Florida	5		
Won 0, Lost 2 - Finished 4th				

#### 1979

TOURNAMENT AT STARKVILLE, MISS.							
5	Florida	2					
5	Miss. State	12					
1	1 Florida 5						
Won 1, Lost 2 - Finished 3rd							

#### 1975

LSU won series 2-0 to claim SEC title					
8	Georgia (A)	3			
6	Georgia (H)	5			

#### 1968

4	Alabama (H)	6
Alab	ama won single-gam	e playoff to claim
Wes	t Division title	

#### 1967


2	Ole Miss (A)	6	
	Miss won single-ga st Division title	ame playoff to claim	

#### 1961

4	Auburn (A)	3			
6	Auburn (H)	5			
LSU won series 2-0 to claim SEC title					

2018 BASEBALL OFFICIAL YEARBOOK

SEC Postseason Record						
YEAR	w	L	PCT.			
2017	4	0	1.000			
2016	3	1	.750			
2015	2	1	.667			
2014	4	0	1.000			
2013	4	1	.800			
2012	1	2	.333			
2010	4	0	1.000			
2009	5	1	.833			
2008	4	0	1.000			
2006	1	2	.333			
2005	0	2	.000			
2004	0	2	.000			
2003	3	1	.750			
2002	2	2	.500			
2001	3	1	.750			
2000	4	0	1.000			
1999	1	2	.333			
1998	1	2	.333			
1997	3	1	.750			
1996	1	2	.333			
1995	3	2	.667			
1994	4	0	1.000			
1993	4	1	.800			
1992	5	1	.833			
1991	3	2	.600			
1990	3	1	.750			
1989	1	2	.333			
1988	1	2	.333			
1987	3	2	.600			
1986	3	0	1.000			
1985	0	2	.000			
1979	1	2	.333			
1975	2	0	1.000			
1968	0	1	.000			
1967	0	1	1.000			
1961	2	0	1.000			
Total	85	42	.669			
(Tournament only)	81	40	.669			



All-American Wes Grisham helped the 1990 Tigers collect an SEC-record 807 hits.



Trey McClure served as team captain of LSU's 1997 SEC Championship squad.

## Outstanding Pitching Performances



The Tigers celebrate Bruce Baudier's perfect game in 1967 versus Alabama.

## **Bruce Baudier's Perfect Game**

May 5, 1967 — Baton Rouge, La. Second Game of Doubleheader

Alabama	AB	R	н	RBI	BB	<b>S</b> 0	PO	A
Cargo, rf	3	0	0	0	0	1	1	0
Johnson, cf	3	0	0	0	0	1	0	0
Moss, 3b	2	0	0	0	0	0	0	2
Limbaugh, c	0	0	0	0	0	0	3	0
Holley, ph	1	0	0	0	0	1	0	0
McCorquodale, 1b	2	0	0	0	0	0	7	0
Traffenstedt, lf	2	0	0	0	0	1	0	0
Bailey, 2b	0	0	0	0	0	0	0	0
Fisher, 2b-ss	2	0	0	0	0	1	0	2
Ranelli, ss	1	0	0	0	0	1	0	2
Parker, lf	1	0	0	0	0	1	0	0
Harris, c	1	0	0	0	0	0	7	0
Brown, 3b	1	0	0	0	0	0	0	0
Glover, p	2	0	0	0	0	1	0	1
Totals	21	0	0	0	0	8	18	7
LSU	AB	R	н	RBI	BB	<b>S</b> 0	PO	A
Morris, ss	3	0	0	0	1	2	0	2
Felps, 3b	3	0	1	0	0	2	1	0
Ogin, lf	3	0	0	0	0	2	2	0
Giles, c	3	1	0	0	0	0	8	0
Achord, 2b	2	1	1	0	1	1	1	2
Domingue, 1b	3	0	2	1	0	0	6	0
Abernathy, cf	1	0	0	0	0	0	1	0
Cockerham, ph	1	0	1	1	0	0	0	0
Tatum, cf	0	0	0	0	0	0	1	0
Bergman, rf	3	0	1	0	0	2	1	0
Baudier, p	2	0	0	0	0	1	0	2
Totals	24	2	6	2	2	10	21	6
Alabama	0.0	000	00-	001				
LSU				260				
E-Moss. LOB-Alabama 0, LSU 8. 2B-Domingue. SB-Tatum. SH-Abernathy, Baudier.								
Alabama	IP	н	R	ER	BB	<b>SO</b>		


Alabama	IP	н	R	ER	BB	<b>SO</b>
Glover (L, 5-7)	6	6	2	1	2	10
LSU						
Baudier (W, 6-4)	7	0	0	0	0	8

WP-Glover. PB-Harris. U-Wiggins, Knight. T-1:47. A-450. (Baudier threw perfect game using 72 pitches.)

PERFECT (	SAME							
	OPPONENT	DATE	IP		н		BB	<b>S</b> 0
Bruce Baudier	2-0 vs. Alabama	May 5, 1967	7		0		0	8
OTHER INC	DIVIDUAL NO-HI	T GAMES						
	OPPONENT	DATE		IP		н	BB	S0
Fred Southerlan	d 2-0 vs. Tulane	May 4, 1962		9		0	2	14
Van Quigley	1-0 at Tulane	May 7, 1966		7		0	4	4
Randy Wiles	3-0 vs. Rice	March 3, 1972		7		0	1	11
Bobby Landry	1-0 vs. Southern Miss	March 14, 1979		7		0	3	7
Jared Poche'	6-0 vs. Army	Feb. 18, 2017		7		0	0	4
INDIVIDUA	L ONE-HIT GAM	ES						
	OPPONENT	DATE	IP		н		BB	<b>S</b> 0
Dick Hicks	4-0 vs. Nicholls State	April 11, 1968	7		1		2	12
Randy Wiles	6-0 vs. Miss. State	April 13, 1973	7		1		3	6
Paul Stefan	4-0 at Alabama	April 12, 1976	7		1		0	5
Mike Alvarez	7-0 vs. Canisius	March 13, 1980	7		1		0	9
Clay Parker	5-1 vs. Navy	March 10, 1982	7		1		4	2
Guy Rutledge	3-0 vs. Auburn	May 30, 1983	7		1		5	6
Ben McDonald	10-0 vs. Florida	March 11, 1989	9		1		4	13
Mark LaRosa	5-0 vs. Texas A&M	Feb. 23, 1991	7		1		4	6
Brett Laxton	6-1 vs. South Carolina	March 27, 1993	7		1		4	10
Brian Winders	2-1 at Ole Miss	April 15, 1995	9		1		2	9
Patrick Coogan	7-1 vs. Ole Miss	April 18, 1997	9		1		0	15
Ben Alsup	8-0 vs. Ole Miss	May 29, 2010	7		1		2	7
INDIVIDUA	L TWO-HIT GAN	<b>IES</b>						
Randy Wiles								
0-1 vs. Ole Miss	5	March	22,	1973				
2-1 vs. Kansas	State	March	16,	1972				
1-0 vs. Northea	st Louisiana	March	26,	1970				
Wally McMakin								
5-1 vs. Memphi	s State	March	9, 1	973				
Tom Charpentier	•							
2-1 vs. Ole Miss	5	March	29,	1975				
4-0 vs. Ole Miss	5	April 2	6, 1	974				
Mike Lloyd								
1-0 vs. Auburn		March	25,	1978				
Jim Uremovich								
1-0 vs. Auburn		March	26,	1978				
Chuck Voorhies								
3-0 vs. Northwe	estern State	April 2	6, 1	978				
Mike Alvarez								

5-1 vs. Memphis State	March 9, 1973	
Tom Charpentier		
2-1 vs. Ole Miss	March 29, 1975	
4-0 vs. Ole Miss	April 26, 1974	
Mike Lloyd		
1-0 vs. Auburn	March 25, 1978	
Jim Uremovich		
1-0 vs. Auburn	March 26, 1978	
Chuck Voorhies		
3-0 vs. Northwestern State	April 26, 1978	
Mike Alvarez		
4-0 vs. Southwestern Louisiana	Feb. 19, 1979	
1-0 at Ole Miss	March 11, 1979	
Mike Lloyd		
11-2 at Ole Miss	March 11, 1979	
Jerry Powell		
3-0 vs. Northeast Louisiana	March 26, 1979	
Ronnie Robbins		
4-3 at Southeastern Louisiana	April 20, 1983	
Cal Santarelli		
3-1 vs. Northeast Louisiana	April 27, 1983	
Gregg Patterson		
5-1 vs. Louisiana Tech	May 2, 1985	
Robbie Smith		
5-0 vs. Auburn	May 4, 1985	
Ben McDonald		
7-1 vs. UCLA	March 27, 1988	
Lloyd Peever		
7-0 at Tulane	March 11, 1992	
4-1 at South Carolina	March 21, 1992	
Brett Laxton		
4-1 at Tennessee	April 3, 1993	
Brian Tallet		
6-0 at Vanderbilt	March 17, 2000	
Louis Coleman		
5-0 at Arkansas	May 2, 2009	
Aaron Nola		
2-0 vs. Oklahoma	June 7, 2013	

## Varsity Lettermen



Gene Achord

Following is a list of all-time LSU Tiger Baseball varsity letter winners. The LSU Sports Information Office will appreciate your assistance in correcting any errors. Current players are listed in bold.

Α ABELL, P.T. ABERNATHY, S. ACHORD, Gene ACHORD. Jack ADAMS, Bryce ADCOCK, Joe Bill ADKINS, Ken AINSWORTH, Kevin AINSWORTH, Kurt ALBRIGHT, J.G. ALBRITTON Jason ALDRIDGE, Randall J. ALFORD, Jeremy ALLEN, Gary ALLMEN,... ALMAGUER. Pete ALSTON, F.H. ALSUP. Ben ALVAREZ, Mike AMEDEE, Lynn ANASTASIO, Charles ANDREWS, David ANTONINI. Adrian ARDIZONE ARDOIN, Shane ASSEFF, A., AYCOCK, Jerry

## B

BABIN, L.W.	1919-20-23
BAGLEY, Wade	1994-95
BAILEY, John	1961
BAILEY, Sid	1943
BAIN, Austin	2015-16-17
BAIRD, A.W.	1916
BALDWIN, A.W.	1908
BALDWIN, Clyde	1947
BANKSTON	1911
BARASH, Michael	2013
BARBIER, Blair	1997-98-99-2000
BARBIN,	1897
BARFIELD, Billy,	1958-59-60
BARHAM, G.E.	1926
BARTEET, Donald	1968
BARFIELD, T.	1954-55-56-57
BARKEMEYER, Brian	1980
BARKER, Sean	2001-02
BARTEL, Darrin	1986
BARTON, Jim	1950-51-52
BASS, Brad	2004-05



Albert Belle



Harry Berrios

1905-06

1966-67

2016-17

1947

1949

1994-95

1998-99

1974-75

2001

1905

1979-80

1928-29

1979-80

1961-62

1932

1932

2007-08

1950-52-53

1939-40-41

1976-77-78

1991-92-93-94

2008-09-10-11

1907-08-09-10

1996-97-98

1976-77-78

1965-66-67


1962-63-64

BAUDIER, Bruce	1966-67
BAUDIN,	1929
BAUER, Tim	1991-92
BAUER, W.D.	1909
BAUMAN, J.	1929-30-31
BAZDWIN, A.	1908
BEARD, J.	1983
BECK, Matthew	2017
BECKNELL, F.J.	1942
BECNEL, Morris	1937
BEERBOHM, Kyle	2007-08
BELLE, Albert	1985-86-87
BELLE, Terry	1986-87-88
BENITEZ,	1913
BENNETT,	1899
BENNETT, Bryon	1997-98
BENOIT, R.L.	1918-19
BENSAL, Julius	1948-49
BERARDI, Scott	1992-93-94-95 1987-88
BERG, Andy BERGERON, LA.	1907-00
BERGMAN, Russell	1914
BERNHARDT, Tom	1994-95-96-97
BERRIOS, Harry	1991-92-93
BERRY,	1971-92-93
BERRY, Kevin	1989
BERRY, Kevin	2011-12-13
BERTHELOT, Eric	1994-95-97
BERTUCCINI, Paul	2007-08-09-10
BETHEA. Scott	1990
BETTS, Mike	1984
BIANCO, Mike	1988-89
BISLAND, R.B.	1923-24
BLACK, Douglas	1972-73
BLAIR, Buddy	1933-34-36
BLACK, Jack	1931
BLACKWELL, Tiger	1992
BLANCHARD, A.E.	1918-19
BLANCHARD, B.O.	1907-10
BLANCHARD, E.	1950-52-56-57
BOGANY, Jarred	2006
BOLIN, D.C.	1914
BOLLMAN, Steve	1975-76-77-79
BONADONA, M.	1981-82-83-84
BONURA, Michael	2004-06
BONVILLAIN, Brent	2012-13
BONVILLIAN, H.E.	1913
BOONE, J.R.	1922-23-24
B00TE,	1913
BORDELON, S.A.	1901-02-03
BORDEN, W.	1939
BOUDREAUX, A.T.	1977
BOUDREAUX, Brian	1977
BOUDREAUX, Scott	1986
BOUMAN, Kyle	2014-15
BOURGEOIS, A.,	1958-59-60



Pete Bush

2018 BASEBALL OFFICIAL YEARBOOK



Mark Cooper

BOURGEOIS, Christian
bookocois, chinstian
BOURGEOIS, Joey
BOWDEN, G.
BOWDEN, Ken
BOWE, Brandon
BOWIE, Jim
BOWLES, Justin
BOWMAN, S.S.
BOX, Alex
BOZEMAN, Kellen
BRADFORD, Jared
BRADSHAW, Daniel
BRANT, Chris
BRAUD, John
BREAUX, Brennan
BREAUX, E.
BREGMAN, Alex
BRIAN, Billy
BRIGANTE, V.
BRIGHT, Bill
BROSCHOFSKY, Steven
BROTHERTON, Paul
BROUSSARD, Joe
BROUSSARD, Burke
BROUSSARD, Ed
BROUSSARD, H.
BROUSSARD, Marty
BROUSSARD, Y.
BROWN, J.E.
BROWN, Jordan BROWN, L.P.,
BROWN, L.P.,
BROWN, Lefty
BROWN, R.
BROWN, Thomas
BROWNELL, C.R.
BRUCE,
BRUMFIELD, Victor
BRYAN, A.
BRYAN, Redfield
BUGG, Parker
BUMSTEAD, Nate
BURCH, Dale
BURLEIGH, C.
BURLEIGH, C. BURLEY, C.
BURLEIGH, C. BURLEY, C. BURNS, Craig
BURLEIGH, C. BURLEY, C. BURNS, Craig BURT, Jim
BURLEIGH, C. BURLEY, C. BURNS, Craig
BURLEIGH, C. BURLEY, C. BURNS, Craig BURT, Jim <b>BUSH, Nick</b>
BURLEIGH, C. BURLEY, C. BURNS, Craig BURT, Jim BUSH, Nick BUSH, Pete
BURLEIGH, C. BURLEY, C. BURNS, Craig BURT, Jim BUSH, Nick BUSH, Pete
BURLEIGH, C. BURLEY, C. BURNS, Craig BURT, Jim BUSH, Nick BUSH, Pete BUTEAU, Rhett BUTLER, Taylor
BURLEIGH, C. BURLEY, C. BURNS, Craig BURT, Jim BUSH, Nick BUSH, Pete
BURLEIGH, C. BURLEY, C. BURNS, Craig BURT, Jim BUSH, Nick BUSH, Nick BUSH, Pete BUTEAU, Rhett BUTEAU, Raylor BYRD, Grayson
BURLEIGH, C. BURLEY, C. BURNS, Craig BURT, Jim BUSH, Nick BUSH, Pete BUTEAU, Rhett BUTLER, Taylor BYRD, Grayson BYRD, Paul
BURLEIGH, C. BURLEY, C. BURNS, Craig BURT, Jim BUSH, Nick BUSH, Pete BUTEAU, Rhett BUTLER, Taylor BYRD, Grayson BYRD, Paul BYRD, Ryan
BURLEIGH, C. BURLEY, C. BURNS, Craig BURT, Jim BUSH, Nick BUSH, Pete BUTEAU, Rhett BUTLER, Taylor BYRD, Grayson BYRD, Paul BYRD, Ryan
BURLEIGH, C. BURLEY, C. BURNS, Craig BURT, Jim BUSH, Nick BUSH, Pete BUTEAU, Rhett BUTLER, Taylor BYRD, Grayson BYRD, Paul
BURLEIGH, C. BURLEY, C. BURNS, Craig BURT, Jim BUSH, Nick BUSH, Nick BUSH, Pete BUTEAU, Rhett BUTLER, Taylor BYRD, Grayson BYRD, Paul BYRD, Ryan
BURLEIGH, C. BURLEY, C. BURNS, Craig BURT, Jim BUSH, Nick BUSH, Nick BUSH, Nick BUTLER, Taylor BYRD, Grayson BYRD, Fyaul BYRD, Paul BYRD, Ryan C CAHILL, Chris
BURLEIGH, C. BURLEY, C. BURNS, Craig BURT, Jim BUSH, Nick BUSH, Pete BUTEAU, Rhett BUTLER, Taylor BYRD, Grayson BYRD, Paul BYRD, Paul BYRD, Ryan C CAHILL, Chris CAIN, Nolan
BURLEIGH, C. BURLEY, C. BURNS, Craig BURT, Jim BUSH, Nick BUSH, Nick BUSH, Pete BUTEAU, Rhett BUTEAU, Rhett BUTLER, Taylor BYRD, Grayson BYRD, Grayson BYRD, Paul BYRD, Ryan C CAHILL, Chris CAIN, Nolan CALA, Craig
BURLEIGH, C. BURLEY, C. BURNS, Craig BURT, Jim BUSH, Nick BUSH, Nick BUSH, Pete BUTEAU, Rhett BUTEAU, Rhett BUTLER, Taylor BYRD, Grayson BYRD, Grayson BYRD, Paul BYRD, Ryan C CAHILL, Chris CAIN, Nolan CALA, Craig
BURLEIGH, C. BURLEY, C. BURNS, Craig BURT, Jim BUSH, Nick BUSH, Nick BUSH, Pete BUTEAU, Rhett BUTLER, Taylor BYRD, Grayson BYRD, Grayson BYRD, Paul BYRD, Ryan C CAHILL, Chris CAILL, Chris CAIL, Craig CALDWELL, J.B.
BURLEIGH, C. BURLEY, C. BURNS, Craig BURT, Jim BUSH, Nick BUSH, Nick BUSH, Pete BUTEAU, Rhett BUTLER, Taylor BYRD, Grayson BYRD, Grayson BYRD, Paul BYRD, Ryan C CAHILL, Chris CAILL, Chris CAIL, Craig CALDWELL, J.B.
BURLEIGH, C. BURLEY, C. BURNS, Craig BURT, Jim BUSH, Nick BUSH, Nick BUTEAU, Rhett BUTEAU, Rhett BUTLER, Taylor BYRD, Grayson BYRD, Paul BYRD, Ryan CAHILL, Chris CAHILL, Chris CAHILL, Chris CAL, Craig CALDWELL, J.B. CALHOUN, S.L. CALHOUN, T.C.
BURLEIGH, C. BURLEY, C. BURNS, Craig BURT, Jim BUSH, Nick BUSH, Nick BUTEAU, Rhett BUTEAU, Rhett BUTLER, Taylor BYRD, Grayson BYRD, Paul BYRD, Ryan CAHILL, Chris CAHILL, Chris CAHILL, Chris CAL, Craig CALDWELL, J.B. CALHOUN, S.L. CALHOUN, T.C.
BURLEIGH, C. BURLEY, C. BURNS, Craig BURT, Jim BUSH, Nick BUSH, Nick BUTEAU, Rhett BUTEAU, Rhett BUTLER, Taylor BYRD, Grayson BYRD, Grayson BYRD, Paul BYRD, Ryan C CAHILL, Chris CAHILL, Chris CAIN, Nolan CALA, Craig CALDWELL, J.B. CALHOUN, S.L. CALHOUN, S.L. CALHOUN, S.L. CALHOUN, T.C. CALLENDAR, D.
BURLEIGH, C. BURLEY, C. BURNS, Craig BURT, Jim BUSH, Nick BUSH, Nick BUSH, Pete BUTEAU, Rhett BUTLER, Taylor BYRD, Grayson BYRD, Grayson BYRD, Paul BYRD, Ryan CAHILL, Chris CAHILL, Chris CAIN, Nolan CALA, Craig CALDWELL, J.B. CALHOUN, S.L. CALHOUN, S.L. CALHOUN, S.L. CALHOUN, S.L. CALHOUN, S.L. CALHOUN, S.L. CALHOUN, D. CARAWAY,
BURLEIGH, C. BURLEY, C. BURNS, Craig BURT, Jim BUSH, Nick BUSH, Pete BUTEAU, Rhett BUTLER, Taylor BYRD, Paul BYRD, Paul BYRD, Paul BYRD, Paul BYRD, Paul BYRD, Paul BYRD, Paul BYRD, Ryan CAHILL, Chris CAHILL, Chris CALHOUN, S.L. CALHOUN, S.L. CALHOUN, S.L. CALHOUN, S.L. CALHOUN, T.C. CALLENDAR, D. CARAWAY, CARAWAY,
BURLEIGH, C. BURLEY, C. BURNS, Craig BURT, Jim BUSH, Nick BUSH, Nick BUTEAU, Rhett BUTEAU, Rhett BUTLER, Taylor BYRD, Grayson BYRD, Paul BYRD, Ryan C CAHILL, Chris CAHILL, Chris CAHILL, Chris CALHOWELL, J.B. CALHOUN, S.L. CALHOUN, S.L. CALHOUN, S.L. CALHOUN, S.L. CALHOUN, T.C. CALLENDAR, D. CARAWAY, CARRA, J., CARRIERE, O.P.
BURLEIGH, C. BURLEY, C. BURNS, Craig BURT, Jim BUSH, Nick BUSH, Pete BUTEAU, Rhett BUTLER, Taylor BYRD, Paul BYRD, Paul BYRD, Paul BYRD, Paul BYRD, Paul BYRD, Paul BYRD, Paul BYRD, Ryan CAHILL, Chris CAHILL, Chris CALHOUN, S.L. CALHOUN, S.L. CALHOUN, S.L. CALHOUN, S.L. CALHOUN, T.C. CALLENDAR, D. CARAWAY, CARAWAY,
BURLEIGH, C. BURLEY, C. BURNS, Craig BURT, Jim BUSH, Nick BUSH, Nick BUTEAU, Rhett BUTEAU, Rhett BUTEAT, Taylor BYRD, Grayson BYRD, Grayson BYRD, Paul BYRD, Ryan C CAHILL, Chris CAHILL, Chris CAIN, Nolan CALA, Craig CALDWELL, J.B. CALDWELL, CARE, C.P. CARRIERE, O.P. CARTIERE, O.P. CARTWRIGHT, ALden
BURLEIGH, C. BURLEY, C. BURNS, Craig BURNS, Craig BURNS, Mick BUSH, Pete BUTEAU, Rhett BUTLER, Taylor BYRD, Paul BYRD, Paul BYRD, Paul BYRD, Ryan CAHILL, Chris CAHILL, Chris CAHILL, Chris CALDWELL, J.B. CALDWELL, J.B. CALHOUN, S.L. CALHOUN, S.L. CALHOUN, S.L. CALHOUN, S.L. CALHOUN, S.L. CALLENDAR, D. CARAWAY CARRIERE, O.P. CARTWRIGHT, Alden CARVELLO,
BURLEIGH, C. BURLEY, C. BURNS, Craig BURT, Jim BUSH, Nick BUSH, Pete BUTEAU, Rhett BUTLER, Taylor BYRD, Paul BYRD, Paul BYRD, Paul BYRD, Paul BYRD, Paul BYRD, Paul BYRD, Paul BYRD, Paul BYRD, Paul BYRD, Ryan CAHULL, Chris CAHULL, Chris CALHOUN, SL. CALHOUN, S.L. CALHOUN, S.L. CALHOUN, S.L. CALHOUN, S.L. CALHOUN, S.L. CALHOUN, S.L. CARAWAY, CARAWAY, CARRIERE, O.P. CARRIERE, O.P. CARVILLE, C
BURLEIGH, C. BURLEY, C. BURNS, Craig BURT, Jim BUSH, Nick BUSH, Nick BUTEAU, Rhett BUTEAU, Rhett BUTLER, Taylor BYRD, Grayson BYRD, Grayson BYRD, Paul BYRD, Ryan C CAHILL, Chris CAHILL, Chris CAHILL, Chris CAHILL, Chris CAL, Craig CALDWELL, J.B. CALHOUN, S.L. CALHOUN, S.L. CALHOUN, S.L. CALHOUN, S.L. CALLENDAR, D. CARRURE, O.P. CARRURE, O.P. CARTWRIGHT, Alden CARVURE, O.P. CARTWRIGHT, Alden CARVURE, O.P. CARTWRIGHT, Alden CARVURE, O.P.
BURLEIGH, C. BURLEY, C. BURNS, Craig BURT, Jim BUSH, Nick BUSH, Nick BUTEAU, Rhett BUTEAU, Rhett BUTLER, Taylor BYRD, Grayson BYRD, Grayson BYRD, Paul BYRD, Ryan C CAHILL, Chris CAHILL, Chris CAHILL, Chris CAHILL, Chris CAL, Craig CALDWELL, J.B. CALHOUN, S.L. CALHOUN, S.L. CALHOUN, S.L. CALHOUN, S.L. CALLENDAR, D. CARRURE, O.P. CARRURE, O.P. CARTWRIGHT, Alden CARVURE, O.P. CARTWRIGHT, Alden CARVURE, O.P. CARTWRIGHT, Alden CARVURE, O.P.
BURLEIGH, C. BURLEY, C. BURNS, Craig BURT, Jim BUSH, Nick BUSH, Nick BUSH, Pete BUTEAU, Rhett BUTEAU, Rhett BUTEAT, Taylor BYRD, Grayson BYRD, Qaul BYRD, Ryan C CAHILL, Chris CAHILL, Chris CAHILL, Chris CAIN, Nolan CALA, Craig CALMOUN, S.L. CALHOUN, S.L. CALHOUN, S.L. CALHOUN, S.L. CALHOUN, S.L. CALHOUN, S.L. CALHOUN, S.L. CALHOUN, S.L. CARLIER, O.P. CARRURE, O.P. CARRURE, O.P. CARTWRIGHT, Alden CARVELLO, CARVILE, CASHIO, John CASTANEDA, Danny
BURLEIGH, C. BURLEY, C. BURNS, Craig BURNS, Craig BURNS, Mick BUSH, Pete BUTEAU, Rhett BUTLER, Taylor BYRD, Paul BYRD, Paul BYRD, Paul BYRD, Ryan CALLAU CAHILL, Chris CALLAU CALL, Chris CALLAU CALLAU CALLAU CALLAU CALLAU CALLAU CALLAU CALLAU CALLAU CALLAU CALLAU CALLAU CALLAU CALLAU CALLAU CALLAU CALLAU CALLAU CALLAU CALLAU CALLAU CALLAU CALLAU CALLAU CALLAU CALLAU CALLAU CALLAU CALLAU CALLAU CALLAU CALLAU CALLAU CALLAU CALLAU CALLAU CALLAU CALLAU CALLAU CALLAU CALLAU CALLAU CALLAU CALLAU CALLAU CALLAU CALLAU CALLAU CALLAU CALLAU CALLAU CALLAU CALLAU CALLAU CALLAU CALLAU CALLAU CALLAU CALLAU CALLAU CALLAU CALLAU CALLAU CALLAU CALLAU CALLAU CALLAU CALLAU CALLAU CALLAU CALLAU CALLAU CALLAU CALLAU CALLAU CALLAU CALLAU CALLAU CALLAU CALLAU CALLAU CALLAU CALLAU CALLAU CALLAU CALLAU CALLAU CALLAU CALLAU CALLAU CALLAU CALLAU CALLAU CALLAU CALLAU CALLAU CALLAU CALLAU CALLAU CALLAU CALLAU CALLAU CALLAU CALLAU CALLAU CALLAU CALLAU CALLAU CALLAU CALLAU CALLAU CALLAU CALLAU CALLAU CALLAU CALLAU CALLAU CALLAU CALLAU CALLAU CALLAU CALLAU CALLAU CALLAU CALLAU CALLAU CALLAU CALLAU CALLAU CALLAU CALLAU CALLAU CALLAU CALLAU CALLAU CALLAU CALLAU CALLAU CALLAU CALLAU CALLAU CALLAU CALLAU CALLAU CALLAU CALLAU CALLAU CALLAU CALLAU CALLAU CALLAU CALLAU CALLAU CALLAU CALLAU CALLAU CALLAU CALLAU CALLAU CALLAU CALLAU CALLAU CALLAU CALLAU CALLAU CALLAU CALLAU CALLAU CALLAU CALLAU CALLAU CALLAU CALLAU CALLAU CALLAU CALLAU CALLAU CALLAU CALLAU CALLAU CALLAU CALLAU CALLAU CALLAU CALLAU CALLAU CALLAU CALLAU CALLAU CALLAU CALLAU CALLAU CALLU CALLAU CALLAU CALLAU CALLAU CALLAU CALLAU CALLAU CALLAU CALLAU CALLAU CALLAU CALLAU CALLAU CALLAU CALLAU CALLAU CALLAU CALLAU CALLAU CALLAU CALLAU CALLAU CALLAU CALLAU CALLAU CALLAU CALLAU CALLAU CALLAU CALLAU CALLAU CALLAU CALLAU CALLAU CALLAU CALLAU CALLAU CALLAU CALLAU CALLAU CALLAU CALLAU CALLAU CALLAU CALLAU CALLAU CALLAU CALLAU CALLAU CALLAU CALLAU CALLAU CALLAU CALLAU CALLAU CALLAU CALLAU CALLAU CALLAU CALLAU CALLAU CALLAU CALLAU CALLAU CALLAU CALLAU CALLAU CALLAU CALLAU CALLAU CALLAU CALLAU CALLAU
BURLEIGH, C. BURLEY, C. BURNS, Craig BURT, Jim BUSH, Nick BUSH, Nick BUSH, Pete BUTEAU, Rhett BUTLER, Taylor BYRD, Paul BYRD, Paul BYRD, Paul BYRD, Paul BYRD, Ryan CAHULL, Chris CAHULL, Chris CAHULL, Chris CALHOWELL, J.B. CALHOWELL, J.B. CALHOUN, S.L. CALHOUN, S.L. CALHOUN, S.L. CALHOUN, S.L. CALHOUN, S.L. CALHOUN, S.L. CALHOUN, S.L. CARAWAY, CARAWAY, CARAWAY, CARRIERE, O.P. CARTWRIGHT, Alden CARVILLE, CASHIO, John CASTINEDA, Danny CAVELL, Leo CAVETL, J.R.
BURLEIGH, C. BURLEY, C. BURNS, Craig BURT, Jim BUSH, Nick BUSH, Nick BUSH, Pete BUTEAU, Rhett BUTEAU, Rhett BUTEAT, Taylor BYRD, Grayson BYRD, Grayson BYRD, Paul BYRD, Ryan C CAHILL, Chris CAHILL, Chris CAHILL, Chris CAHILL, Chris CAHILL, Chris CALHOUN, S.L. CALHOUN, S.L. CALHOUN, T.C. CALLENDAR, D. CARENERE, O.P. CARTIERE, O.P. CARTWRIGHT, AIden CARVELLO, CARTIERE, O.P. CARTWRIGHT, AIden CARVELLE, Leo CASTANEDA, Danny CAVELL, Leo CAVET, J.R. CERVENKA, Chris
BURLEIGH, C. BURLEY, C. BURNS, Craig BURT, Jim BUSH, Nick BUSH, Nick BUSH, Pete BUTEAU, Rhett BUTEAU, Rhett BUTEAT, Taylor BYRD, Grayson BYRD, Grayson BYRD, Paul BYRD, Ryan C CAHILL, Chris CAHILL, Chris CAHILL, Chris CAHILL, Chris CAHILL, Chris CALHOUN, S.L. CALHOUN, S.L. CALHOUN, T.C. CALLENDAR, D. CARENERE, O.P. CARTIERE, O.P. CARTWRIGHT, AIden CARVELLO, CARTIERE, O.P. CARTWRIGHT, AIden CARVELLE, Leo CASTANEDA, Danny CAVELL, Leo CAVET, J.R. CERVENKA, Chris
BURLEIGH, C. BURLEY, C. BURNS, Craig BURT, Jim BUSH, Nick BUSH, Nick BUSH, Pete BUTEAU, Rhett BUTLER, Taylor BYRD, Paul BYRD, Paul BYRD, Paul BYRD, Paul BYRD, Ryan CAHULL, Chris CAHULL, Chris CAHULL, Chris CALHOWELL, J.B. CALHOWELL, J.B. CALHOUN, S.L. CALHOUN, S.L. CALHOUN, S.L. CALHOUN, S.L. CALHOUN, S.L. CALHOUN, S.L. CALHOUN, S.L. CARAWAY, CARAWAY, CARAWAY, CARRIERE, O.P. CARTWRIGHT, Alden CARVILLE, CASHIO, John CASTINEDA, Danny CAVELL, Leo CAVETL, J.R.

CHAMBERLAIN, W.B.

1998-99 2010-12-13 1954-55 1951(Manager) 1998-99 1986 1995-96 1930-31-32 1942 2007 2007-08 2008-09-10-11 1981-82 1963-64 2016-17 1937-38 2013-14-15 1999-00-01-02 1919-20-21-22 1970 2006-07 1939-40 2011-12-14 1985-86 1930 1903 1940-42-44 1937 1931 2008 1929-31 1941 1933-34-35 1969 1909 1905 1999-00-01 1937 1957-58 D 2014-15-16 2003-04 1970-71-72 1938 1939-40 1969-70-71 1957 2017 1987-88-89 2002-03-04-05 2013 2015 1989-90-91 2006-07-08-09 2005-06 2006-07-08-09 1988-89 1910 1925-27 1932-33-34 1935-36-37 1918 1922-24 1923-24-25-26 2014-15-16 1941 1897-98 1973-74-75-76 1981 1945 1917-18-19 1982-83 1980-81-82-83 1991-92-93 1899

CHAMPAIGN, E. 1929-30-31-32 CHARPENTIER Tom 1974 CHATELAIN. Don 1963-64 CHILDRESS, J. 1937-38 CHINEA, Chris 2013-14-15 CHOATE, Jimmy 1952-53-54-55 CHURCHILL. 1924 CHURCHILL, C.S. 1915-16 CLARK Matt 2008 CLARK, Ned 1950-52-53 CLARK, T. 1958 CLARK, Tim 1990 COATES, Ray 1947-48 COCKERHAM. Richard 1967-68-69 COHEN. Mike 1984 1900 COLE. C.G. COLEMAN, C. 1965 COLEMAN, Louis 2006-07-08-09 COLEMAN, Pete 1966 COLEMAN. W. 1947-48-49 COLLAZO 1944 COLLINS. Albin 1968 COLLINS, J. 1928 COLLINS, Steven 1970-71-72-73 COLUMBUS, Jason 2002 COLVIN. Matt 1998 COMEAUX ..... 1900 COOGAN Patrick 1995-96-97 COOK, Bill 1964-65-66 COOK, Keyaan 1991 COOLEY, Chad 1993-94-95-96 **COOMES**, Nick 2017 COOPER F 1929 COOPER H 1905 COOPER. Mark 1983-84 COPPONEX, Buddy 1938 CORCORAN, Roy 2001 CORDANI, Rich 1990-91 CORDARO, Emile 1978 COSTA. Billy 1940 COSTELLO. Vinnie 1984-85 COTTEN, Bobby 1963 COTTON, Chris 2010-11-12-13 COUVILLION, Ray 1944 CRAIN, Barry 1966-67 CRAFT. Carl 1981 1938-39 CRESS, Walker CRESSE, Brad 1997-98-99-2000 CRITZER, Bob 1947 CROSWELL, M. 1975-76-77-78 CROUERE, J. 1939-40-41 CUNNINGHAM. Dave 1987 CUNNINGHAM Kirk 2011 CUNTZ, Casey 1996-97 CUNTZ, Pat 1984-85 1981-82-84 CUNTZ, Warren DABADIE 1903 DABADIE, F. 1909 DAIGLE, Lester 1956 DALTON, Josh 1998-99 DALY, Mike 1998-99-2000 DANA J 1938-39-40 D'AQUIN, Richard 1949 DARDAR. Chase 2005-06 DARK, AL 1943 DARSEY, J.H. 1926 DASPIT, A.P. 1897-98-99 DASPIT. C. 1895 **DAUGHERTY**. Brian 1994-95-96-97 DAVID, Brad 2000-01-02 1909 DAVIS..... DAVIS, Sam 1951 DAVIS, Taylor 2008



Andy Galy

## **Varsity Lettermen**

DAVIS, Wes	1997-9
DAVIS, Will	2004-05-06-0
DAWSON, O.H.	191
DAWSON, Trey	201
DEAN, Blake	2007-08-09-1
DEAN, Dakota	201
DeHART, Jarret	201
DEICHMANN, Greg	2015-16-1
DELAFIELD, G.	1937-3
DELATTE, Irwin	1953-54-5
DELATTE, Wet	201
DELAUNE, Kenneth	197
DELGER, Lawrence	196
DEMONT, Tommy DEMOUY, Chris	1961-6 1996-97-9
DERE, AL	194
DETERMANN, Jason	2003-04-0
DEUTSCHMANN, Lou	195
DEVALL, Hunter	2013-14-15-1
DEWEY, Duane	197
DEXTON, Ames	197
DIAL, Wiley	1961-6
DICKEY,	192
DIDIER, Beau	2010-11-1
DIDIER, Mel	194
DILIBERTO, Bobby	200
DIMMICK, 0.	192
DIRKS, Clay	2004-05-06-0 2008-1
DISHON, Johnny DIXON, John	1984-8
DIXON, L.C.	1984-8
DOGGETT, AL	1952-5
DOIRON, Mark	197
DOLBY,	191
DOMANGUE, Brady	2014-1
DOMILISE, Jerry	194
DOMINGUE, Johnny	196
DONATHAN, Billy	1981-8
DONAHUE,	190
DOUGHTY, Richard	198
DOUGLAS, James	197
DOZAR, Grant	2009-10-11-1
DREW, A.S.	1917-1
DREW, H.C. DROUILHET,	180 190
DRUDE, Leonard	1954-55-56-5
DUCHIN, C.	1893-9
DUCOTE, Cody	201
DUGAS, C.J.	1921-22-23-2
DUGAS, J.	1917-1
DUNCAN, Trae	200
DUNN, Nathan	1994-95-9
DUPLANTIS, Antoine	2016-1
DUPLANTIS, Brad	198
DUPONT,	191
DYKSTRA, Jimmy	201
E	
EADES. Rvan	2011-12-1
EARNHART, Clint	1997-98-9
EDGE, Evan	1977-98-9
EDMONSON, Larry	1961-6
EDMUNSON, E.	193
EDWARD, Alex	2010-11-12-1
EDWARDS, Daniel	198
ENGLISH, Eric	200
ERDMAN, Charlie	1938-39-4
ESCOBAR, Rene	200
ESNARD, H.	190
ESNARD, M.	1900-01-0
ESPINOSA, Phil	198
ESTEVES, Jake EVANS,	1996-99 190
EZELL, Billy	196
	170
F	
- FAIRCLOTH, Jordan	2003-04-0
FALGOUT, R.	1956 (Manager
FALKENHEINER, F.	1958-5
FANCHER, P.D.	1917-1
FARNSWORTH, Kevin	2007-08-0
FARIZO, Richard	1968-69-70-7
FARMER, Louis	1969-70-71-7
FATHERREE, Jesse	1934-35-3
FAUCHEUX, Henri	201
FAULKNER, Craig	1984-85-86-8
FELPS, Irwin	1967-6
FENET, A. FERRARA, Greg	193 1973-7
FERRARA, Greg FETZER, Bobby	1973-75
FETZER, Ed	195
FETZER, John	194
FIELD, Jimmy	196
FIELDS, Arby	201
FIFE, Bob	193

07 00	
97-98	FITTERER, Scott
06-07	FLOWERS, Bob
1914	FLOYD, J.C.
2016	FLUKER, H.V.
09-10	FLYNN, A., "Bill"
2014	FONTENOT, Greg
2014	FONTENOT, Mike
	FONTENOT O
16-17	FONTENOT, Steve
37-38	FORBES, Willie
54-55	FORRER, Daniel
2010	FORREST, T.J.
1974	FORSHAG, Trent
1968	FORTIER, F.R.
61-62	
	FOSTER, Jared
97-98	FOURMY, J.M.
1947	FRALEY, Jake
04-05	FRANCIONI, J.B.
	EDANK Chara
1955	FRANK, Steve
15-16	FREDERICK, Blair
1979	FREEMAN, Cole
	FREIDHOF, Bill
1970	
61-63	FRENCH, Shawn
1929	FRERE, J.
11-12	FREIRE,
1947	FURBUSH, Charlie
2004	FURNISS, Eddy
1925	FURY, Matt
06-07	FURY, Nate
	roni, nate
08-10	C
84-85	G
1936	GALE, Mark
	CALLIOT
52-53	GALLIOT,
1979	GALY, Andy
1912	GARCIA, Luis
14-15	GARIDEL, Jamin
	OARIDEL, Jamin
1947	GARIDEL, Jeff GARRETT, Forrest
1967	GARRETT, Forrest
81-82	GARRISON, G.
1903	GARRITY, Pat
1989	GASPARD, Mitch
1972	GAUDET, Matt
11-12	GAUSMAN, Kevin
17-18	GAUTREAU, Cade
1807	GAYLE, F.L.
1902	GENUSA, Francis
56-57	GEORGE, Steve
93-95	GERMAN, Bobby
2016	GIAMBRONE, D.
23-24	GIBBS B B
23-24	GIBBS, B.B.
17-18	GIBBS, Micah
	GIBBS, Micah
17-18 2001	GIBBS, Micah GILBERT, Caleb
17-18 2001 95-96	GIBBS, Micah <b>GILBERT, Caleb</b> GILBERT, Pete
17-18 2001 95-96 <b>16-17</b>	GIBBS, Micah GILBERT, Caleb GILBERT, Pete GILHULY, Ed
17-18 2001 95-96 <b>16-17</b> 1986	GIBBS, Micah GILBERT, Caleb GILBERT, Pete GILHULY, Ed GILES, Tommy
17-18 2001 95-96 <b>16-17</b> 1986	GIBBS, Micah GILBERT, Caleb GILBERT, Pete GILHULY, Ed GILES, Tommy
17-18 2001 95-96 <b>16-17</b> 1986 1912	GIBBS, Micah GILBERT, Caleb GILBERT, Pete GILHULY, Ed GILES, Tommy GILL, Blake
17-18 2001 95-96 <b>16-17</b> 1986	GIBBS, Micah GILBERT, Caleb GILBERT, Pete GILHULY, Ed GILES, Tommy GILL, Blake GLAMP, Joe
17-18 2001 95-96 <b>16-17</b> 1986 1912	GIBBS, Micah GILBERT, Caleb GILBERT, Pete GILHULY, Ed GILES, Tommy GILL, Blake GLAMP, Joe GLENN, Cody
17-18 2001 95-96 <b>16-17</b> 1986 1912	GIBBS, Micah GILBERT, Caleb GILBERT, Pete GILHULY, Ed GILES, Tommy GILL, Blake GLAMP, Joe
17-18 2001 95-96 <b>16-17</b> 1986 1912 2011	GIBBS, Micah GILBERT, Caleb GILBERT, Pete GILHULY, Ed GILE, Tommy GILL, Blake GLAMP, Joe GLENN, Cody GODFREY, Jake
17-18 2001 95-96 <b>16-17</b> 1986 1912 2011 12-13	GIBBS, Micah GILBERT, Caleb GILBERT, Pete GILHULY, Ed GILES, Tommy GILL, Blake GLAMP, Joe GLENN, Cody GODFREY, Jake GODFREY, LT.
17-18 2001 95-96 <b>16-17</b> 1986 1912 2011 12-13 98-99	GIBBS, Micah GILBERT, Caleb GILBERT, Pete GILHULY, Ed GILES, Tommy GILL, Blake GLAMP, Joe GLAMP, Joe GLENN, Cody GODFREY, Jake GODFREY, LT. GOLDEN, Jack
17-18 2001 95-96 <b>16-17</b> 1986 1912 2011 12-13 98-99 1973	GIBBS, Micah GILBERT, Caleb GILBERT, Pete GILHULY, Ed GILLULY, Ed GLAMP, Joe GLAMP, Joe GLAMP, Joe GODFREY, Jake GODFREY, LT. GOLDEN, Jack GOMEZ, Hunter
17-18 2001 95-96 <b>16-17</b> 1986 1912 2011 12-13 98-99 1973 61-62	GIBBS, Micah GILBERT, Caleb GILBERT, Pete GILHULY, Ed GILES, Tommy GILL, Blake GLAMP, Joe GLAMP, Joe GLENN, Cody GODFREY, Jake GODFREY, LT. GOLDEN, Jack
17-18 2001 95-96 <b>16-17</b> 1986 1912 2011 12-13 98-99 1973 61-62	GIBBS, Micah GILBERT, Caleb GILBERT, Pete GILHULY, Ed GILE, Tommy GILL, Blake GLAMP, Joe GLENN, Cody GODFREY, Jake GODFREY, L.T. GOLDEN, Jack GOMEZ, Hunter GOOMZI, Hunter GOOMZI, Hunter
17-18 2001 95-96 <b>16-17</b> 1986 1912 2011 12-13 98-99 1973 61-62 1932	GIBBS, Micah GILBERT, Caleb GILBERT, Pete GILHULY, Ed GILES, Tommy GILL, Blake GLAMP, Joe GLENN, Cody GODFREY, Jake GODFREY, Jake GODFREY, L.T. GOLDEN, Jack GOMEZ, Hunter GODWIN, Will GOODY, Nick
17-18 2001 95-96 <b>16-17</b> 1986 1912 2011 12-13 98-99 1973 61-62 1932 12-13	GIBBS, Micah GILBERT, Caleb GILBERT, Pete GILHULY, Ed GILHULY, Ed GLAMP, Joe GLAMP, Joe GLENN, Cody GODFREY, Jake GODFREY, LT. GOLDEN, Jack GOMEZ, Hunter GODWIN, Will GODDY, Nick GORINSKI, Walt
17-18 2001 95-96 <b>16-17</b> 1986 1912 2011 12-13 98-99 1973 61-62 1932 12-13 1988	GIBBS, Micah GILBERT, Caleb GILBERT, Pete GILHULY, Ed GILLULY, Ed GLENK, Cody GODREY, Jake GODFREY, Jake GODFREY, L.T. GOLDEN, Jack GOMEZ, Hunter GOODWIN, Will GOODY, Nick GORINSKI, Walt GOSSEVAND, M.A.
17-18 2001 95-96 <b>16-17</b> 1986 1912 2011 12-13 98-99 1973 61-62 1932 12-13	GIBBS, Micah GILBERT, Caleb GILBERT, Pete GILHULY, Ed GILHULY, Ed GLAMP, Joe GLAMP, Joe GLENN, Cody GODFREY, Jake GODFREY, LT. GOLDEN, Jack GOMEZ, Hunter GODWIN, Will GODDY, Nick GORINSKI, Walt
17-18 2001 95-96 <b>16-17</b> 1986 1912 2011 12-13 98-99 1973 61-62 1932 12-13 1988 2005	GIBBS, Micah GILBERT, Caleb GILBERT, Pete GILHULY, Ed GILEJLY, Ed GLENV, Ed GODFREY, Jake GODFREY, Jake GODFREY, Jake GODFREY, L.T. GOLDEN, Jack GOMEZ, Hunter GOODZIN, Will GOODY, Nick GORINSKI, Walt GOSSEVAND, M.A. GOURRIER, Bat
17-18 2001 95-96 <b>16-17</b> 1986 1912 2011 12-13 98-99 1973 61-62 1932 12-13 1988 2005 39-40	GIBBS, Micah GILBERT, Caleb GILBERT, Pete GILHULY, Ed GILLES, Tommy GILL, Blake GLAMP, Joe GLENN, Cody GODFREY, Jake GODFREY, LT. GOLDEN, Jack GOMEZ, Hunter GODWIN, Will GODW, Nick GORINSKI, Walt GOSEVAND, M.A. GOURRIER, Bat GOVER, C.W.
17-18 2001 95-96 16-17 1986 1912 2011 12-13 98-99 1973 61-62 1932 12-13 1988 2005 39-40 2008	GIBBS, Micah GILBERT, Caleb GILBERT, Pete GILHULY, Ed GILHULY, Ed GLAMP, Joe GLENN, Cody GODFREY, Jake GODFREY, LT. GOLDEN, Jack GOMEZ, Hunter GODDWIN, Will GOODY, Nick GORINSKI, Walt GOSSEVAND, M.A. GOVERIER, Bat GOYER, C.W. GRACE, Bryan
17-18 2001 95-96 16-17 1986 1912 2011 12-13 98-99 1973 61-62 1932 12-13 1988 2005 39-40 2008 1901	GIBBS, Micah GILBERT, Caleb GILBERT, Pete GILHULY, Ed GILES, Tommy GILL, Blake GLAMP, Joe GLENN, Cody GODFREY, Jake GODFREY, L.T. GOLDEN, Jack GOMEZ, Hunter GOODY, Nick GORISKI, Walt GOSEVAND, M.A. GOURRIER, Bat GOVER, C.W. GRACE, Bryan GRAHAM, Mike
17-18 2001 95-96 16-17 1986 1912 2011 12-13 98-99 1973 61-62 1932 12-13 1988 2005 39-40 2008	GIBBS, Micah GILBERT, Caleb GILBERT, Pete GILHULY, Ed GILES, Tommy GILL, Blake GLAMP, Joe GLENN, Cody GODFREY, Jake GODFREY, L.T. GOLDEN, Jack GOMEZ, Hunter GOODY, Nick GORISKI, Walt GOSEVAND, M.A. GOURRIER, Bat GOVER, C.W. GRACE, Bryan GRAHAM, Mike
17-18 2001 95-96 16-17 1986 1912 2011 12-13 98-99 1973 61-62 1932 12-13 1988 2005 39-40 2008 1901 01-02	GIBBS, Micah GILBERT, Caleb GILBERT, Pete GILHULY, Ed GILEJULY, Ed GILEJULY, Ed GLENN, Cody GODFREY, Jake GODFREY, Jake GODFREY, L.T. GOLDEN, Jack GOMEZ, Hunter GOODY, Nick GOMZ, Hunter GOODY, Nick GORINSKI, Walt GOSEVAND, M.A. GOURRIER, Bat GOYER, C.W. GRACE, Bryan GRAHAM, Mike GRELY, Jim
17-18 2001 95-96 <b>16-17</b> 1986 1912 2011 12-13 98-99 1973 61-62 1932 12-13 1988 2005 39-40 2008 1901 01-02 1989	GIBBS, Micah GILBERT, Caleb GILBERT, Pete GILHULY, Ed GILHULY, Ed GILES, Tommy GILL, Blake GLAMP, Joe GLENN, Cody GODFREY, Jake GODFREY, LT. GOLDEN, Jack GOMEZ, Hunter GOODWIN, Will GOODY, Nick GORINSKI, Walt GOSSEVAND, M.A. GOURRIER, Bat GOYER, C.W. GRACE, Bryan GRALAM, Mike GRELEY, Jim GREENE, Rick
17-18 2001 95-96 <b>16-17</b> 1986 1912 2011 12-13 98-99 1973 61-62 1932 12-13 1988 61-62 2005 39-40 2008 1901 2008 1901 01-02 1989 96-98	GIBBS, Micah GILBERT, Caleb GILBERT, Pete GILHULY, Ed GILHULY, Ed GLAMP, Joe GLENN, Cody GODFREY, Jake GODFREY, LAT. GOLDEN, Jack GOMEZ, Hunter GODDWIN, Will GOODY, Nick GORNSKI, Walt GOSEVAND, M.A. GOVRRIER, Bat GOYER, C.W. GRACE, Bryan GRAHAM, Mike GREELY, Jim GREELY, Jim GREENE, Rick GRESNE, Rick
17-18 2001 95-96 <b>16-17</b> 1986 1912 2011 12-13 98-99 1973 61-62 1932 12-13 1988 2005 39-40 2008 1901 01-02 1999 96-98 1903	GIBBS, Micah GILBERT, Caleb GILBERT, Pete GILHULY, Ed GILHULY, Ed GILES, Tommy GILL, Blake GLAMP, Joe GLENN, Cody GODFREY, Jake GODFREY, LT. GOLDEN, Jack GOMEZ, Hunter GOODWIN, Will GOODY, Nick GORINSKI, Walt GOSSEVAND, M.A. GOURRIER, Bat GOYER, C.W. GRACE, Bryan GRALAM, Mike GRELEY, Jim GREENE, Rick
17-18 2001 95-96 <b>16-17</b> 1986 1912 2011 12-13 98-99 1973 61-62 1932 12-13 1988 2005 39-40 2008 1901 01-02 1999 96-98 1903	GIBBS, Micah GIBBS, Micah GILBERT, Caleb GILBULY, Ed GILHULY, Ed GILLS, Tommy GILL, Blake GLAMP, Joe GLENN, Cody GODFREY, Jake GODFREY, L.T. GOLDEN, Jack GOMEZ, Hunter GOODYIN, Will GOODY, Nick GORINSKI, Walt GOSEVAND, M.A. GOURRIER, Bat GOYER, C.W. GRACE, Bryan GRAHAM, Mike GREELY, Jim GREENE, Rick GREENE, Rick GREMILLION, E.
17-18 2001 95-96 <b>16-17</b> 1986 1912 2011 12-13 98-99 1973 61-62 1932 12-13 1988 61-62 2005 39-40 2008 1901 2008 1901 01-02 1989 96-98	GIBBS, Micah GIBBS, Micah GILBERT, Caleb GILBERT, Pete GILHULY, Ed GILLES, Tommy GILL, Blake GLAMP, Joe GLENN, Cody GODFREY, Jake GODFREY, Jake GODFREY, LT. GOLDEN, Jack GODFREY, LT. GOLDEN, Jack GOMEZ, Hunter GOODWIN, Will GODW, Nick GORINSKI, Walt GOSEVAND, M.A. GOVRRIER, Bat GOYER, C.W. GRACE, Bryan GRALER, Bat GREENE, Jim GREENE, Rick GREENE, Rick GREENE, Rick GREEVENBURG, J.H.
17-18 2001 95-96 <b>16-17</b> 1986 1912 2011 12-13 98-99 1973 61-62 1932 12-13 1988 2005 39-40 2008 1901 01-02 1999 96-98 1903	GIBBS, Micah GIBBS, Micah GILBERT, Caleb GILBERT, Pete GILHULY, Ed GILLS, Tommy GILL, Blake GLAMP, Joe GLENN, Cody GODFREY, Jake GODFREY, Jake GODFREY, LT. GOLDEN, Jack GOMEZ, Hunter GOODWIN, Will GOODY, Nick GORINSKI, Walt GOSSEVAND, M.A. GOURRIER, Bat GOYER, C.W. GRACE, Bryan GRAHAM, Mike GREELY, Jim GREENE, Rick GREGORY, Paul GREMILLION, E. GREVENBURG, J.H. GRISHAM, Wes
17-18 2001 95-96 <b>16-17</b> 1986 1912 2011 12-13 98-99 1973 61-62 1932 12-13 1988 2005 39-40 2008 1901 01-02 2008 1989 96-98 1903 1965	GIBBS, Micah GIBBS, Micah GILBERT, Caleb GILBERT, Pete GILHULY, Ed GILES, Tommy GILL, Blake GLAMP, Joe GLENN, Cody GODFREY, Jake GODFREY, Lat. GODEN, Jack GOMEZ, Hunter GODDWIN, Will GOODY, Nick GORNSKI, Walt GOSSEVAND, M.A. GOVERIER, Bat GOYER, C.W. GRACE, Bryan GRAHAM, Mike GREELY, Jim GREELY, Jim GREELY, Jim GREENE, Rick GREGORY, Paul GREMILLION, E. GREEVENBURG, J.H. GRISHAM, Wes GRUVER, Matt
17-18 2001 95-96 <b>16-17</b> 1986 1912 2011 12-13 98-99 1973 61-62 1932 12-13 1988 2005 39-40 2008 1901 01-02 1999 96-98 1903	GIBBS, Micah GIBBS, Micah GILBERT, Caleb GILBERT, Pete GILHULY, Ed GILLS, Tommy GILL, Blake GLAMP, Joe GLENN, Cody GODFREY, Jake GODFREY, Jake GODFREY, LT. GOLDEN, Jack GOMEZ, Hunter GOODWIN, Will GOODY, Nick GORINSKI, Walt GOSSEVAND, M.A. GOURRIER, Bat GOYER, C.W. GRACE, Bryan GRAHAM, Mike GREELY, Jim GREENE, Rick GREGORY, Paul GREMILLION, E. GREVENBURG, J.H. GRISHAM, Wes
17-18 2001 95-96 <b>16-17</b> 1986 1912 2011 12-13 98-99 1973 61-62 1932 2005 39-40 2008 1901 01-02 1989 1901 01-02 1996-98 1903 1965	GIBBS, Micah GIBBS, Micah GILBERT, Caleb GILBERT, Pete GILHULY, Ed GILES, Tommy GILL, Blake GLAMP, Joe GLENN, Cody GODFREY, Jake GODFREY, L.T. GOLDEN, Jack GOMEZ, Hunter GOODVIN, Will GOODY, Nick GORINSKI, Walt GOSEVAND, M.A. GOURRIER, Bat GOYER, C.W. GRACE, Bryan GRAHAM, Mike GREELY, Jim GREENE, Rick GREENE, Rick GREENE, Rick GREMILLION, E. GREEVENBURG, J.H. GREVENBURG, J.H. GREVEN, Matt GUESSFIELD, James
17-18 2001 95-96 <b>16-17</b> 1986 1912 2011 12-13 98-99 1973 61-62 1932 12-13 1982 2005 39-40 2008 1901 2005 39-40 2008 1901 1989 96-98 1903 1965	GIBBS, Micah GIBBS, Micah GILBERT, Caleb GILBERT, Pete GILHULY, Ed GILHULY, Ed GILHULY, Ed GLAMP, Joe GLENN, Cody GODFREY, Jake GODFREY, Jake GODFREY, Jake GODFREY, Jake GODEN, Jack GOMEZ, Hunter GOODWIN, Will GODY, Nick GORINSKI, Walt GOSSEVAND, M.A. GOURRIER, Bat GOYER, C.W. GRACE, Bryan GRAHAM, Mike GREENE, Rick GREENE, Rick GREENE, Rick GREENE, Rick GREENE, Rick GREENE, Rick GREENE, Matt GRESFIELD, James GUUVER, Matt GUSSFIELD, James
17-18 2001 95-96 <b>16-17</b> 1986 1912 2011 12-13 98-99 1973 61-62 1932 12-13 1988 2005 1932 12-13 1988 2008 1903 1965 1989 96-98 1903 1965 04-05 tager) 58-59	GIBBS, Micah GILBERT, Caleb GILBERT, Caleb GILBERT, Pete GILHULY, Ed GILHULY, Ed GILES, Tommy GILL, Blake GLAMP, Joe GLENN, Cody GODFREY, Jake GODFREY, Jake GODFREY, Jake GODFRLY, Jake GODEN, Jack GODEN, Jack GODEN, Jack GODEN, Make GODEN, Make GODEN, Nick GORINSKI, Walt GOSSEVAND, M.A. GOURRIER, Bat GOYER, C.W. GRACE, Bryan GRAHAM, Mike GREELY, Jim GREENE, Rick GREGORY, Paul GRENE, Rick GREGORY, Paul GRENE, Rick GREVENBURG, J.H. GREVENBURG, J.H. GREVEN, Matt GUESSFIELD, James GUGLIELMO, Carey GUIDROZ, Lukas
17-18 2001 95-96 <b>16-17</b> 1986 1912 2011 12-13 98-99 1973 61-62 1932 12-13 1982 2005 39-40 2008 1901 2005 39-40 2008 1901 1989 96-98 1903 1965	GIBBS, Micah GIBBS, Micah GILBERT, Caleb GILBERT, Pete GILHULY, Ed GILHULY, Ed GILES, Tommy GILL, Blake GLAMP, Joe GLENN, Cody GODFREY, Jake GODFREY, LT. GOLDEN, Jack GOMEX, Hunter GODDYI, Witl GOODY, Nick GORNISKI, Walt GOSSEVAND, M.A. GOVER, C.W. GRACE, Bryan GRAHAM, Mike GREELY, Jim GREENE, Rick GREORY, Paul GREMILLION, E. GREEVENBURG, J.H. GREVENBURG, J.H. GREVENBURG, J.H. GREVENBURG, J.H. GREVENBURG, J.H. GREVENBURG, J.H. GREVENBURG, J.H. GREVENBURG, J.H. GREVENBURG, J.H. GREVEN, Matt GUESSFIELD, James GUIDENZ, Lukas GUIDRY, Weylin
17-18 2001 95-96 <b>16-17</b> 1986 1912 2011 12-13 98-99 1973 61-62 1932 1932 2008 1901 01-02 2008 1901 01-02 96-98 1903 1965 04-05 58-59 17-18	GIBBS, Micah GIBBS, Micah GILBERT, Caleb GILBERT, Pete GILHULY, Ed GILHULY, Ed GILES, Tommy GILL, Blake GLAMP, Joe GLENN, Cody GODFREY, Jake GODFREY, LT. GOLDEN, Jack GOMEX, Hunter GODDYI, Witl GOODY, Nick GORNISKI, Walt GOSSEVAND, M.A. GOVER, C.W. GRACE, Bryan GRAHAM, Mike GREELY, Jim GREENE, Rick GREORY, Paul GREMILLION, E. GREEVENBURG, J.H. GREVENBURG, J.H. GREVENBURG, J.H. GREVENBURG, J.H. GREVENBURG, J.H. GREVENBURG, J.H. GREVENBURG, J.H. GREVENBURG, J.H. GREVENBURG, J.H. GREVEN, Matt GUESSFIELD, James GUIDENZ, Lukas GUIDRY, Weylin
17-18 2001 95-96 <b>16-17</b> 1986 1912 2011 12-13 98-99 1973 61-62 1932 12-13 1982 2005 39-40 2008 1901 01-02 1989 96-98 1903 1965 04-05 58-59 58-59	GIBBS, Micah GIBBS, Micah GILBERT, Caleb GILBERT, Pete GILHULY, Ed GILLES, Tommy GILL, Blake GLAMP, Joe GLENN, Cody GODFREY, Jake GODFREY, Jake GODFREY, Jake GODFREY, Jake GODFREY, LT. GOLDEN, Jack GODFREY, LT. GOLDEN, Jack GODFREY, LT. GOLDEN, Jack GODFREY, LT. GONEY, Mill GODY, Nick GORINSKI, Walt GOSEVAND, M.A. GOURRIER, Bat GOYER, C.W. GRACE, Bryan GRALEN, Jim GREENE, Rick GREENE, Rick GREENE, Rick GREEVENBURG, J.H. GRISHAM, Wes GRUVER, Matt GUSTIELD, James GUGLIELMO, Carey GUIDROZ, Lukas GUIDROY, Waytin GUILLORY, Dan
17-18 2001 95-96 <b>16-17</b> 1986 1912 2011 12-13 98-99 1973 61-62 2005 1932 12-13 1982 2005 39-40 2008 1901 2008 1901 1989 96-98 1905 01-02 1989 96-98 1965 04-05 tager) 58-59 17-18 08-09 70-71	GIBBS, Micah GIBBS, Micah GILBERT, Caleb GILBERT, Pete GILHULY, Ed GILLES, Tommy GILL, Blake GLAMP, Joe GLENN, Cody GODFREY, Jake GODFREY, Jake GODFREY, Jake GODFREY, Jake GODFREY, Jake GODFREY, LT. GOLDEN, Jack GOMEZ, Hunter GOODWIN, Will GODY, Nick GORINSKI, Walt GOSSEVAND, M.A. GOURIER, Bat GOYER, C.W. GRACE, Bryan GRALAM, Mike GREELE, James GRENE, Rick GREENE, Rick GREENE, Rick GREENEN, Jim GREENE, Rick GREENENBURG, J.H. GRESHLDN, E GRUVER, Matt GUSSFLD, James GUIDROZ, Lukas GUIDROZ, Lukas GUIDROZ, Lukas GUIDROZ, Lukas
17-18 2001 95-96 <b>16-17</b> 1986 1912 2011 12-13 98-99 1973 61-62 1932 1932 1932 1932 1932 1932 1932 193	GIBBS, Micah GIBBS, Micah GILBERT, Caleb GILBERT, Pete GILHULY, Ed GILLES, Tommy GILL, Blake GLAMP, Joe GLENN, Cody GODFREY, Jake GODFREY, Jake GODFREY, Jake GODFREY, Jake GODFREY, Jake GODFREY, LT. GOLDEN, Jack GOMEZ, Hunter GOODWIN, Will GODY, Nick GORINSKI, Walt GOSSEVAND, M.A. GOURIER, Bat GOYER, C.W. GRACE, Bryan GRALAM, Mike GREELE, James GRENE, Rick GREENE, Rick GREENE, Rick GREENEN, Jim GREENE, Rick GREENENBURG, J.H. GRESHLDN, E GRUVER, Matt GUSSFLD, James GUIDROZ, Lukas GUIDROZ, Lukas GUIDROZ, Lukas GUIDROZ, Lukas
17-18 2001 95-96 <b>16-17</b> 1986 1912 2011 12-13 98-99 1973 61-62 2005 1932 12-13 1982 2005 39-40 2008 1901 2008 1901 1989 96-98 1905 01-02 1989 96-98 1965 04-05 tager) 58-59 17-18 08-09 70-71	GIBBS, Micah GIBBS, Micah GILBERT, Caleb GILBERT, Pete GILHULY, Ed GILLES, Tommy GILL, Blake GLAMP, Joe GLENN, Cody GODFREY, Jake GODFREY, Jake GODFREY, Jake GODFREY, Jake GODFREY, LT. GOLDEN, Jack GODFREY, LT. GOLDEN, Jack GODFREY, LT. GOLDEN, Jack GODFREY, LT. GONEY, Mill GODY, Nick GORINSKI, Walt GOSEVAND, M.A. GOURRIER, Bat GOYER, C.W. GRACE, Bryan GRALEN, Jim GREENE, Rick GREENE, Rick GREENE, Rick GREEVENBURG, J.H. GRISHAM, Wes GRUVER, Matt GUSTIELD, James GUGLIELMO, Carey GUIDROZ, Lukas GUIDROY, Waytin GUILLORY, Dan
17-18 2001 95-96 <b>16-17</b> 1986 1912 2011 12-13 98-99 1973 61-62 1932 2008 1901 01-02 2008 1901 01-02 2008 1901 01-989 96-98 1903 1965 04-05 58-59 17-18 08-09 70-71 -72 35-36	GIBBS, Micah GIBBS, Micah GILBERT, Caleb GILBERT, Pete GILHULY, Ed GILES, Tommy GILL, Blake GLAMP, Joe GLENN, Cody GODFREY, Jake GODFREY, LT. GOLDEN, Jack GOMEZ, Hunter GOODWIN, Will GOODY, Nick GORNESKI, Walt GOSEVAND, MA. GOVER, C.W. GORRIER, Bat GOYER, C.W. GRACE, Bryan GRAHAM, Mike GREELY, Jim GREENE, Rick GREENE, Rick GREORY, Paul GREMILLION, E. GREEVENBURG, J.H. GREVENBURG, J.H. GREVENBURG, J.H. GREVENBURG, J.H. GREVENBURG, J.H. GREVENBURG, J.H. GREVENBURG, J.H. GREVENBURG, J.H. GREVENBURG, J.H. GREUL, Lukas GUIDRY, Weylin GUILLORY, Dan GUTHRIE, Mark
17-18 2001 95-96 <b>16-17</b> 1986 1912 2011 12-13 98-99 1973 61-62 1932 12-13 1982 2005 39-40 2008 1901 2005 39-40 2008 1905 1940 2005 39-40 2008 1901 1989 96-98 1903 1965 04-05 nager) 58-59 17-18 08-09 70-71 71-72 35-36 2014	GIBBS, Micah GIBBS, Micah GILBERT, Caleb GILBERT, Pete GILHULY, Ed GILHULY, Ed GILHULY, Ed GILHULY, Ed GLAMP, Joe GLENN, Cody GODFREY, Jake GODFREY, Jake GODFREY, Jake GODFREY, Jake GODEN, Jack GOMEZ, Hunter GOODWIN, Will GODY, Nick GORINSKI, Walt GOSSEVAND, M.A. GOURRIER, Bat GOYER, C.W. GRACE, Bryan GRAHAM, Mike GREENE, Rick GREENE, Rick GREENE, Rick GREENE, Rick GREENE, Rick GREENE, Rick GREENE, Matt GUSSFIELD, James GUUDRO, Lukas GUIDRO, Lukas GUIDRO, Lukas GUIDRY, Dan GUTHRIE, Mark
17-18 2001 95-96 <b>16-17</b> 1986 1912 2011 12-13 98-99 1973 61-62 1932 12-13 1988 2005 1932 12-13 1988 2008 1903 1940 2008 1901 01-02 1989 96-98 1905 04-05 1989 96-98 1905 04-05 1989 17-18 85-59 17-18 58-59 17-17 20-71 71-72 35-36 86-87	GIBBS, Micah GIBBS, Micah GILBERT, Caleb GILBUEY, Cale GILHUY, Ed GILHUY, Ed GILES, Tommy GILL, Blake GLAMP, Joe GLENN, Cody GODFREY, Jake GODFREY, LT. GODEN, Jack GOMEZ, Hunter GOODWIN, Will GOODY, Nick GORINSKI, Walt GOSSEVAND, MA. GOURIER, Bat GOYER, C.W. GRACE, Bryan GRAHAM, Mike GRELY, Jim GREELY, Jim GREELY, Jim GREELY, Jim GREELY, Jim GRENER, Rick GREGORY, Paul GREWILLION, E. GREVENBURG, J.H. GRISHAM, Wes GRUVER, Matt GUESSFIELD, James GUUDRZ, Lukas GUIDRZ, Lukas GUIDRY, Weylin GUIDRZ, Lukas GUIDRY, Dan GUTHRIE, Mark
17-18 2001 95-96 <b>16-17</b> 1986 1912 2011 12-13 98-99 1973 61-62 1932 12-13 1982 2005 39-40 2008 1901 2005 39-40 2008 1905 1940 2005 39-40 2008 1901 1989 96-98 1903 1965 04-05 nager) 58-59 17-18 08-09 70-71 71-72 35-36 2014	GIBBS, Micah GIBBS, Micah GILBERT, Caleb GILBERT, Pete GILHULY, Ed GILHULY, Ed GILHULY, Ed GILHULY, Ed GLAMP, Joe GLENN, Cody GODFREY, Jake GODFREY, Jake GODFREY, Jake GODFREY, Jake GODEN, Jack GOMEZ, Hunter GOODWIN, Will GODY, Nick GORINSKI, Walt GOSSEVAND, M.A. GOURRIER, Bat GOYER, C.W. GRACE, Bryan GRAHAM, Mike GREENE, Rick GREENE, Rick GREENE, Rick GREENE, Rick GREENE, Rick GREENE, Rick GREENE, Matt GUSSFIELD, James GUUDRO, Lukas GUIDRO, Lukas GUIDRO, Lukas GUIDRY, Dan GUTHRIE, Mark
17-18 2001 95-96 1912 2011 12-13 98-99 1973 61-62 1932 1932 1932 1932 1932 2008 1901 01-02 2008 1901 01-02 2008 1903 1965 04-05 58-59 17-18 08-09 17-71 71-72 35-36 2014	GIBBS, Micah GIBBS, Micah GILBERT, Caleb GILBERT, Caleb GILBULY, Ed GILHULY, Ed GILES, Tommy GILL, Blake GLAMP, Joe GDFREY, Lake GODFREY, Lake GODFREY, LT. GODEN, Jack GODEN, Jack GORINSKI, Walt GOSSEVAND, MAL GOVER, C.W. GRACE, Bryan GRAHAM, Mike GREELY, Jim GREENE, Rick GREGORY, Paul GREMILLION, E. GREEVENBURG, J.H. GREVENBURG, J.H. GREVENBURG, J.H. GREVENBURG, J.H. GREVENBURG, J.H. GUIDRZ, Lukas GUIDRY, Weylin GUILLORY, Dan GUTHRIE, Mark HAHN, Dustin HALE, Conner HALL, C.C.
17-18 2001 95-96 <b>16-17</b> 1986 1912 2011 12-13 98-99 1973 61-62 1932 12-13 1988 2005 39-40 2008 1901 2005 39-40 2008 1903 1940 2005 39-40 2008 1903 1965 04-05 nager) 58-59 70-71 71-72 2014 86-87 70-71 71-72 2014 86-87 1930	GIBBS, Micah GIBBS, Micah GILBERT, Caleb GILBERT, Pete GILHULY, Ed GILBES, Tommy GILL, Blake GLAMP, Joe GLENN, Cody GODFREY, Jake GODFREY, Jake GODFREY, Jake GODFREY, Jake GODFREY, Jake GODFREY, Jake GODREY, Jake GODREY, Jake GOMEZ, Hunter GOODWIN, Will GODV, Nick GORINSKI, Walt GODVRIER, Bat GOVRIER, Bat GOVR, C.W. GRACE, Bryan GRACE, Bryan GRACE, Bryan GRACE, Bryan GRACE, Bryan GRENE, Rick GREENE, Rick GREENE, Rick GREENE, Rick GREENE, Rick GREEVENBURG, J.H. GRESHAM, Wes GRUVER, Matt GUST, Lukas GUDROZ, LUKAS GUDRO
17-18 2001 95-96 <b>16-17</b> 1986 1912 2011 12-13 98-99 1973 61-62 2005 39-40 2008 1932 12-13 1989 96-98 1905 39-40 2008 1901 2005 39-40 2008 1905 39-40 2008 1905 39-40 2005 39-40 2005 39-40 2005 39-40 2005 39-40 2005 1930 73-75	GIBBS, Micah GIBBS, Micah GILBERT, Caleb GILBERT, Pete GILHULY, Ed GILHULY, Ed GILHULY, Ed GILHULY, Ed GLAMP, Joe GLENN, Cody GODFREY, Jake GODFREY, Jake GODFREY, Jake GODEN, Jack GOMEZ, Hunter GOODWIN, Will GODY, Nick GORINSKI, Walt GOSSEVAND, M.A. GOURNIER, Bat GOVER, C.W. GRACE, Bryan GRAMAM, Mike GRENE, Rick GREENE, Matt GUSSFIELD, James GUUDRO, Lukas GUIDRO, Lukas GUIDRY, Dan GUTHRIE, Mark HAHN, Dustin HALE, Conner HALL, C.C. HALL, Fred HALL, Jim
17-18 2001 95-96 <b>16-17</b> 1986 1912 2011 12-13 98-99 1973 61-62 2008 1973 2008 1902 2008 1901 2008 1901 2008 1905 04-05 1989 96-98 1905 04-05 1989 96-98 1905 04-05 1989 70-71 71-72 35-36 2014 86-87 67-68 1930	GIBBS, Micah GIBBS, Micah GILBERT, Caleb GILBERT, Caleb GILBULY, Ed GILHULY, Ed GILES, Tommy GILL, Blake GLAMP, Joe GLENN, Cody GODFREY, Lake GODFREY, Lake GODFREY, LA GODEN, Jack GODEN, Jack GORINSKI, Walt GOSSEVAND, MA. GOVER, C.W. GRACE, Bryan GRAHAM, Mike GREELY, Jim GEENE, Rick GREGORY, Paul GREENE, Rick GREGORY, Paul GREENE, Rick GREGORY, Paul GREENE, Rick GREVEN, Matt GUESSFIELD, James GUDRY, Weylin GUILDOY, Lukas GUDRY, Weylin GUILLONY, Dan GUTHRIE, Mark HAHN, Dustin HALE, Conner HALL, CC. HALL, Jim HAMILTON, F.S.
17-18 2001 95-96 <b>16-17</b> 1986 1912 2011 12-13 98-99 1973 61-62 2005 39-40 2008 1932 12-13 1989 96-98 1905 39-40 2008 1901 2005 39-40 2008 1905 39-40 2008 1905 39-40 2005 39-40 2005 39-40 2005 39-40 2005 39-40 2005 1930 73-75	GIBBS, Micah GIBBS, Micah GILBERT, Caleb GILBERT, Caleb GILBULY, Ed GILHULY, Ed GILHULY, Ed GILES, Tommy GILL, Blake GLAMP, Joe GLENN, Cody GODFREY, Lake GODFREY, Lake GODFREY, Lake GODFREY, LA GODEN, Jack GODEN, Jack GORINSKI, Walt GOSSEVAND, MAL GOVER, CAN GOVER, CAN GREELY, Jim GREENE, Rick GRESORY, Paul GREMILLION, E. GREEVENBURG, J.H. GREEVENBURG, J.H. GREVER, Matt GUESSFIELD, James GUUDRY, Weylin GUILLORY, Dan GUTHRIE, Mark HAHN, Dustin HALE, Conner HALL, Jim HAMILTON, F.S. HAMILTON, J.D.
17-18 2001 95-96 1912 2011 12-13 98-99 1973 61-62 1932 1932 1932 2008 1901 01-02 2008 1901 01-02 2008 1901 01-05 58-59 17-18 08-09 70-71 71-72 35-36 2014 1950	GIBBS, Micah GIBBS, Micah GILBERT, Caleb GILBERT, Caleb GILBULY, Ed GILHULY, Ed GILHULY, Ed GILES, Tommy GILL, Blake GLAMP, Joe GLENN, Cody GODFREY, Lake GODFREY, Lake GODFREY, Lake GODFREY, LA GODEN, Jack GODEN, Jack GORINSKI, Walt GOSSEVAND, MAL GOVER, CAN GOVER, CAN GREELY, Jim GREENE, Rick GRESORY, Paul GREMILLION, E. GREEVENBURG, J.H. GREEVENBURG, J.H. GREVER, Matt GUESSFIELD, James GUUDRY, Weylin GUILLORY, Dan GUTHRIE, Mark HAHN, Dustin HALE, Conner HALL, Jim HAMILTON, F.S. HAMILTON, J.D.
17-18 2001 95-96 <b>16-17</b> 1986 1912 2011 12-13 98-99 1973 61-62 1932 12-13 1988 39-40 2005 39-40 2005 39-40 2005 39-40 2005 1932 1905 1931 1944	GIBBS, Micah GIBBS, Micah GILBERT, Caleb GILBERT, Pete GILHULY, Ed GILHULY, Ed GILHULY, Ed GILHULY, Ed GLAMP, Joe GLENN, Cody GODFREY, Jake GODFREY, LT. GODEN, Jack GOMEZ, Hunter GOODWIN, Will GODY, Nick GORINSKI, Walt GOSSEVAND, M.A. GOURIER, Bat GOYER, C.W. GRACE, Bryan GRAHAM, Mike GRENE, Rick GREORY, Paul GREENE, Rick GREGORY, Paul GREENE, Rick GREGORY, Paul GREENE, Rick GREGORY, Paul GREENE, Mike GRUVER, Matt GUESEIELD, James GUUDROZ, Lukas GUIDROZ, Lukas GUIDROZ, Lukas GUIDRY, Weylin GUILLORY, Dan GUTHRIE, Mark HAHN, Dustin HALE, Conner HALL, CC. HALL, Fred HALL, Jim HAMILTON, J.D. HAMILTON, J.J.
17-18 2001 95-96 <b>16-17</b> 1986 1912 2011 12-13 98-99 1973 61-62 2008 1993 12-13 1988 2005 2008 1901 2008 1901 2008 1901 2008 1901 2008 1905 04-05 1965 04-05 1965 04-05 1965 04-05 1965 04-05 1965 04-05 1965 17-18 86-87 67-68 1930 70-71 71-72 2014 86-87 67-58 1950 1950 1950 1950 1950 1950 1950 1950	GIBBS, Micah GIBBS, Micah GILBERT, Caleb GILBERT, Pete GILHULY, Ed GILLS, Tommy GILL, Blake GLAMP, Joe GLENN, Cody GODFREY, Jake GODFREY, LT. GODEN, Jack GOMEZ, Hunter GOODWIN, Will GOODY, Nick GORINSKI, Walt GOSSEVAND, M.A. GOURRIER, Bat GOVER, C.W. GRACE, Bryan GRAHAM, Mike GREELY, Jim GREELY, Jim GREELY, Jim GREENE, Rick GREOGRY, Paul GREWILLION, E. GREVENBURG, J.H. GRISHAM, Wes GRUVER, Matt GUESSFIELD, James GUGLIELMO, Carey GUIDRZ, Lukas GUIDRY, Weylin GUIDRY, Weylin GUIDRY, Dan GUTHRIE, Mark HAHN, Dustin HALL, C.C. HALL, Fred HALL, Jim HAMILTON, J.J. HAMILTON, J.J. HAMILTON, J.B.
17-18 2001 95-96 <b>16-17</b> 1986 1912 2011 12-13 98-99 1973 61-62 1932 12-13 1988 39-40 2005 39-40 2005 39-40 2005 39-40 2005 1932 1905 1931 1944	GIBBS, Micah GIBBS, Micah GILBERT, Caleb GILBERT, Pete GILHULY, Ed GILHULY, Ed GILHULY, Ed GILHULY, Ed GLAMP, Joe GLENN, Cody GODFREY, Jake GODFREY, LT. GODEN, Jack GOMEZ, Hunter GOODWIN, Will GODY, Nick GORINSKI, Walt GOSSEVAND, M.A. GOURIER, Bat GOYER, C.W. GRACE, Bryan GRAHAM, Mike GRENE, Rick GREORY, Paul GREENE, Rick GREGORY, Paul GREENE, Rick GREGORY, Paul GREENE, Rick GREGORY, Paul GREENE, Mike GRUVER, Matt GUESEIELD, James GUUDROZ, Lukas GUIDROZ, Lukas GUIDROZ, Lukas GUIDRY, Weylin GUILLORY, Dan GUTHRIE, Mark HAHN, Dustin HALE, Conner HALL, CC. HALL, Fred HALL, Jim HAMILTON, J.D. HAMILTON, J.J.
17-18 2001 95-96 <b>16-17</b> 1986 1912 2011 12-13 98-99 1973 61-62 2008 1993 12-13 1988 2005 2008 1901 2008 1901 2008 1901 2008 1901 2008 1905 04-05 1965 04-05 1965 04-05 1965 04-05 1965 04-05 1965 04-05 1965 17-18 86-87 67-68 1930 70-71 71-72 2014 86-87 67-58 1950 1950 1950 1950 1950 1950 1950 1950	GIBBS, Micah GIBBS, Micah GILBERT, Caleb GILBERT, Pete GILHULY, Ed GILLS, Tommy GILL, Blake GLAMP, Joe GLENN, Cody GODFREY, Jake GODFREY, LT. GODEN, Jack GOMEZ, Hunter GOODWIN, Will GOODY, Nick GORINSKI, Walt GOSSEVAND, M.A. GOURRIER, Bat GOVER, C.W. GRACE, Bryan GRAHAM, Mike GREELY, Jim GREELY, Jim GREELY, Jim GREENE, Rick GREOGRY, Paul GREWILLION, E. GREVENBURG, J.H. GRISHAM, Wes GRUVER, Matt GUESSFIELD, James GUGLIELMO, Carey GUIDRZ, Lukas GUIDRY, Weylin GUIDRY, Weylin GUIDRY, Dan GUTHRIE, Mark HAHN, Dustin HALL, C.C. HALL, Fred HALL, Jim HAMILTON, J.J. HAMILTON, J.J. HAMILTON, J.B.

1995 1958-59-60 1920 1914 1933-34 2000-01 1979-80 2006 2007 2016 1914 2012-13-14-15 1986-87 2017 2014-15-16 1910-13 1972-73-74-75 2017 1917-73-74-75 2016-17 1981-82 2003 1993 1993 1993 1993 2007 1995-96-97-98 2010-11 2013-14 1988 1986-87-88 1986-87-88 1988-90-91 1998-90-91 1998-90-91 1998-90-91 1998-90-91 1998-90-91 1998-90-91 1998-90-91 1998-90-91 1998-90-91 1998-20-77-78 2008-10 2011-12 2007 1910-11-13 1960-61-62 1962-63-64 1944 1976-77-78 1988 2008-09-10 2016 2016 2017 1912-13-14 1944 1965-85 2002-03-04-05 1943 2012-13-14 1932 1905-06-07-08 1999 1999-91-92 1999-91-92 1999-91-92 1999-91-92 1999-91-92 1999-91-92 1999-91-92 1999-91-92 1999-91-92 1999-91-92 1999-91-92 1999-91-92 1999-91-92 1999-91-92 1999-91-92 1999-91-92 1999-91-92 1999-91-92 1999-91-92 1999-91-92 1999-91-92 1999-91-92 1998-85-86-87	
1898 1986-87-88 1989-90-91 2007 2011 1929 1989-90-91 1989-90-91 1989-90-91 1989-90-91 2011-12 2007 1910-11-13 1960-61-62 1962-63-64 1962-63-64 1962-63-64 1962-63-64 1962-63-64 1962-63-64 2008-09-10 <b>2016-17</b> 1923-25-27 1981-84 1967-68 2002-03-04-05 1943 2012-13-14 2015 1926-27-28 1942-47 1999-2000 2006 2012 1941-42-43 19912-13-14 1932 1905-06-07-08 1999 1990-91-92 1992-93 1990-91-92 1992-93 1990-91-92 1992-93 1990-91-92 1995-96 2002 1994-64-65 1988-89 1988-89 1974 1958-59-60 2002 1999-00-01-02 1995-97-98 1984-85-86-87 2002 2014-15 1908	1958-59-60 1920 1914 1933-34 1986 2000-01 1979-80 1986-87 2006 2007 2016 1914 2012-13-14-15 1902-03 2014-15-16 1910-13 1972-73-74-75 2016-17 1981-82 2003 1983 1993 2007 1995-96-97-98 2010-11
1984 2008-10 2011-12 2007 1910-11-13 1960-61-62 1962-63-64 1944 1976-77-78 1908 2008-09-10 <b>2016-17</b> 1923-25-27 1981-84 2002-03-04-05 1943 2012-13-14 2015 1926-27-28 1942-47 1997-2000 2006 2012 1941-42-43 1912-13-14 1932 1905-06-07-08 1999-91-92 1992-93 1990-91-92 1995-94 1997 1992-93 1990-91-92 1995-95 1995-96 2002 2014-15 1974 1978-58-86-87 2002 2014-15 1908 1994-42-43 1994-42-43 1994-85-86-87	1898 1986-87-88 1989-90-91 1998-99-00-01 2007 2011 1929
1962-63-64 1944 1976-77-78 1908 2008-09-10 <b>2016-17</b> 1923-25-27 1981-84 1967-68 2002-03-04-05 1943 2012-13-14 2012-13-14 2012-13-14 1992-2000 2006 2012 1944-22-43 1912-13-14 1932 1905-06-07-08 1999 1990-91-92 1999-91-92 1999-91-92 1999-91-92 1999-91-92 1999-91-92 1999-91-92 1999-91-92 1998-88-86 1978 1958-59-60 2002 1999-00-01-02 1998-88-87 1984-85-86-87 2002 2014-15 1908 1941-42-43 1910-11-12 1915-19 1914-15 1903 1918-19	1984 2008-10 2011-12 2007 1910-11-13
2016-17 1923-25-27 1981-84 1967-68 2002-03-04-05 1943 2012-13-14 2015 1926-27-28 1926-27-28 1926-27-28 1926-27-28 1997-2000 2006 2012 1941-42-43 1912-13-14 1932 1905-06-07-08 1999-91-92 1992-93 1990-91-92 1992-93 1990-91-92 1997-91-92 1995-95 1988-89 1974 1988-89 1974-42-43 1984-85-86-87 2002 2014-15 1908 1941-42-43 1942-43 1942-43 1942-43 1944-47 1926-97-98 1988-85-86-87 2002 2014-15 1908	1962-63-64 1944 1976-77-78 1908
2012-13-14 2015 1926-27-28 1942-47 1999-2000 2016 2012 1941-42-43 1912-13-14 1932 1905-06-07-08 1999 1990-91-92 1999-91-92 1999-91-92 1999-91-92 1999-91-92 1999-91-92 1998-89 1988-89 1974 1958-59-60 2002 1999-00-01-02 1996-97-98 1984-85-86-87 2002 2014-15 1908 1941-42-43 1942-43 1916-11-12 1915-19 1918-19	<b>2016-17</b> 1923-25-27 1981-84 1967-68 2002-03-04-05
2012 1941-42-43 1912-13-14 1932 1905-06-07-08 1999 1990-91-92 1992-93 1990-91-92 1994-47 1926-28 1988-89 1974 1958-59-60 2002 1999-00-01-02 1999-00-01-02 1999-00-01-02 1999-00-01-02 1999-00-01-02 1998-85-86-87 20042-15 1908 1941-42-43 1942-43 1942-43 1942-43 1945-19 1915-19 1914-15 1903 1918-19	2012-13-14 2015 1926-27-28 1942-47 1999-2000
1992-93 1990-91-92 1979 1944-47 1926-28 1988-90 1988-89 1974 1958-59-60 2002 1999-00-01-02 1996-97-98 1984-85-86-87 2014-15 1908 1941-42-43 1914-42-43 1916-11-12 1915-19 1914-15 1903 1918-19	2012 1941-42-43 1912-13-14 1932 1905-06-07-08
1988-89 1974 1958-59-60 2002 1999-00-01-02 1996-97-98 1984-85-86-87 2002 2014-15 1908 1941-42-43 1910-11-12 1915-19 1915-19 1914-15 1903 1918-19	1992-93 1990-91-92 1979 1944-47
1984-85-86-87 2002 2014-15 1908 1941-42-43 1942-43 1910-11-12 1915-19 1915-19 1914-15 1903 1918-19	1988-89 1974 1958-59-60 2002
1908 1941-42-43 1942-43 1910-11-12 1915-19 1914-15 1903 1918-19	1996-97-98 1984-85-86-87 2002
	1908 1941-42-43 1942-43 1910-11-12 1915-19 1914-15 1903 1918-19

HAMPTON, Jeff
HAMPTON, T.
HANLEY, W.B.
HANNA, Billy
HANOVER, Tyler
HANSON, E.
HANSON, R.
HARE, Gerald
HARRELL, Jeff HARRIS, Bryan
HARRIS, Cedrick
HARRIS, Clay
HARRIS, Jeff
HARRIS, Sulcer
HARRIS, Will
HARRISON,
HARTWIG, Rob HATHORN, Jim
HAWPE, Brad
HAYDEL, Buzzy
HAYDELL, Dick
HAYNIE, G.
HAZLIP, S.W.
HEARD, J. HEARD, W.
HEATH, J.L.
HEATH, Matt
HEBERT, A.W.
HEBERT, C.J.
HEBERT, Derek
HEBERT, E.B.
HEBERT, Jim HEBERT, R.A.
HECKER, D.
HEDGES, Lee
HEDRICK, B.
HELENIHI, Derek
HELVESTON, O.
HEMPHILL, James
HENDRICKSON, Eric HENDRIX, J.
HENNER, Thomas
HERBST, Jack
HERNANDEZ, Courtney
HEROMAN,
HERRING, P.S.
HERRY, David HESS, Zack
HETZEL, Eric
HERTZOG, M.
HICKS, Richard R.
HIGGINS, Danny
HIGGINS, Danny HIGHTOWER, C.W.
HIGGINS, Danny HIGHTOWER, C.W. HIGHTOWER, Gerald
HIGGINS, Danny HIGHTOWER, C.W. HIGHTOWER, Gerald HILBORN, W.B.
HIGGINS, Danny HIGHTOWER, C.W. HIGHTOWER, Gerald HILBORN, W.B. HILL, Aaron
HIGGINS, Danny HIGHTOWER, C.W. HIGHTOWER, Gerald HILBORN, W.B.
HIGGINS, Danny HIGHTOWER, C.W. HIGHTOWER, Gerald HILBORN, W.B. HILL, Aaron HILL, D. HILL, Justin HILLMAN, W.A.
HIGGINS, Danny HIGHTOWER, C.W. HIGHTOWER, Gerald HILDORN, W.B. HILL, Aaron HILL, J. HILL, Justin HILLMAN, W.A. HINES, L.
HIGGINS, Danny HIGHTOWER, C.W. HIGHTOWER, Gerald HILBORN, W.B. HILL, Aaron HILL, D. HILL, Justin HILLMAN, W.A. HINES, L. HOAGLUND, Walter
HIGGINS, Danny HIGHTOWER, C.W. HIGHTOWER, Gerald HILBORN, W.B. HILL, Aaron HILL, J. HILL, Justin HILL, Justin HILL, Justin HILL, MAN, W.A. HINES, L. HOAGLUND, Walter HOCHENDEL, B.F.
HIGGINS, Danny HIGHTOWER, C.W. HIGHTOWER, Gerald HILDRN, W.B. HILL, Aaron HILL, Jostin HILL, Justin HILL, Justin HILL, Justin HILL, MAN, W.A. HINES, L. HOAGLUND, Walter HOCHENDEL, B.F. HODGES, A.T.
HIGGINS, Danny HIGHTOWER, C.W. HIGHTOWER, Gerald HILDORN, W.B. HILL, Aaron HILL, J. HILL, Justin HILLMAN, W.A. HINES, L. HOAGLUND, Walter HOCHENDEL, B.F. HODGES, A.T. HODGES, Trey
HIGGINS, Danny HIGHTOWER, C.W. HIGHTOWER, Gerald HILBORN, W.B. HILL, Jaron HILL, J. HILL, Justin HILL, Justin HILL, Justin HILL, Justin HILL, MAN, W.A. HINES, L. HOAGLUND, Walter HOCHENDEL, B.F. HODGES, A.T. HODGES, A.T. HODGES, Trey HOLCOME, M. HOLDEN, T.D.
HIGGINS, Danny HIGHTOWER, C.W. HIGHTOWER, Gerald HILDORN, W.B. HILL, Aaron HILL, D. HILL, Justin HILL, Justin HILL, Justin HILL, Justin HILL, Justin HILL, MAN, W.A. HINES, L. HOAGLUND, Walter HOCHENDEL, B.F. HODGES, A.T. HODGES, Trey HOLCOMBE, M. HOLDEN, T.D. HOLLANDER, Michael
HIGGINS, Danny HIGHTOWER, C.W. HIGHTOWER, Gerald HILBORN, W.B. HILL, Aaron HILL, J. HILL, Justin HILLMAN, W.A. HINES, L. HOAGLUND, Walter HOCHENDEL, B.F. HODGES, A.T. HODGES, Trey HOLCOMBE, M. HOLLONDER, Michael HOLLINGSWORTH, G.
HIGGINS, Danny HIGHTOWER, C.W. HIGHTOWER, Gerald HILBORN, W.B. HILL, Aaron HILL, J. HILL, Justin HILL, Justin HILL, Justin HILL, Justin HILL, Justin HOAGLUND, Walter HOAGLUND, Walter HOAGLUND, Walter HOCHENDEL, B.F. HODGES, A.T. HODGES, A.T. HODGES, Trey HOLCOMBE, M. HOLDOR, T.D. HOLLANDER, Michael HOLLINDER, Michael HOLLINGESWORTH, G. HOLMES,
HIGGINS, Danny HIGHTOWER, C.W. HIGHTOWER, Gerald HILDORN, W.B. HILL, Jaron HILL, Justin HILL, Justin HILL, Justin HILL, Justin HILL, JUSTIN HOLGEL, B.F. HODGES, A.T. HODGES, A.T. HODGES, A.T. HODGES, Trey HOLCOMBE, M. HOLDEN, T.D. HOLLANDER, Michael HOLLINGSWORTH,G. HOLMES, HOLM, J.C.
HIGGINS, Danny HIGHTOWER, C.W. HIGHTOWER, Gerald HILBORN, W.B. HILL, Aaron HILL, J. HILL, Justin HILL, Justin HILL, Justin HILL, Justin HILL, Justin HOAGLUND, Walter HOAGLUND, Walter HOAGLUND, Walter HOCHENDEL, B.F. HODGES, A.T. HODGES, A.T. HODGES, Trey HOLCOMBE, M. HOLDOR, T.D. HOLLANDER, Michael HOLLINDER, Michael HOLLINGESWORTH, G. HOLMES,
HIGGINS, Danny HIGHTOWER, C.W. HIGHTOWER, Gerald HILDORN, W.B. HILL, Aaron HILL, D. HILL, Justin HILLA, Justin HILLAN, W.A. HINES, L. HOAGLUND, Walter HOCHENDEL, B.F. HODGES, A.T. HODGES, A.T. HODGES, Trey HOLCOMBE, M. HOLDEN, T.D. HOLLANDER, Michael HOLLINGSWORTH,G. HOLLMS, HOLT, J.C. HORTON, Conan
HIGGINS, Danny HIGHTOWER, C.W. HIGHTOWER, Gerald HILDORN, W.B. HILL, Jaron HILL, Justin HILL, Justin HILL, Justin HILL, JUSTIN HOLG, L. HOAGLUND, Walter HOCHENDEL, B.F. HODGES, A.T. HODGES, A.T. HODGES, T.P. HOLCAMBE, M. HOLDEN, T.D. HOLLANDER, Michael HOLLINGSWORTH,G. HOLMES, HOLT, J.C. HORTON, Conan HORWATH, Matt HOSKINS, Dick HOVER, Don
HIGGINS, Danny HIGHTOWER, C.W. HIGHTOWER, Gerald HILDORN, W.B. HILL, Aaron HILL, D. HILL, Justin HILLA, Justin HILLAN, W.A. HINES, L. HOAGLUND, Walter HOCHENDEL, B.F. HODGES, A.T. HODGES, A.T. HODGES, A.T. HODGES, Trey HOLCOMBE, M. HOLDEN, T.D. HOLLANDER, Michael HOLLINGSWORTH,G. HOLLINGSWORTH,G. HOLLNGS HORTON, Conan HORWATH, Matt HOSKINS, Dick HOVER, Don HOWARD, Tommy
HIGGINS, Danny HIGHTOWER, C.W. HIGHTOWER, Cerald HILBORN, W.B. HILL, Aaron HILL, J. HILL, J. HILL, J. HILL, J. HILL, J. HILL, J. HILL, J. HOAGLUND, Walter HOAGLUND, Walter HOAGLUND, Walter HOAGLUND, Walter HOAGLUND, Walter HOCHENDEL, B.F. HODGES, A.T. HODGES, A.T. HODGES, Trey HOLCOMBE, M. HOLDEN, T.D. HOLLANDER, Michael HOLLANDER, Michael HOLLINGSWORTH, G. HOLMES, HOLT, J.C. HORTON, Conan HORWATH, Matt HOSKINS, Dick HOVER, Don HOWARD, Tommy HOWELL, R.B.
HIGGINS, Danny HIGHTOWER, C.W. HIGHTOWER, Cerald HILBORN, W.B. HILL, Jaron HILL, Javin HILL, Justin HILL, Justin HILL, Justin HILL, JUSTIN HOAGLUND, Walter HOAGLUND, Walter HOAGLUND, Walter HOAGLUND, Walter HODGES, A.T. HODGES, A.T. HODGES, A.T. HODGES, A.T. HODGES, A.T. HODGES, Trey HOLCOMEE, M. HOLDEN, T.D. HOLLANDER, MICHAEL HOLLINGSWORTH, G. HOLLANDER, MICHAEL HOLL, J.C. HORTON, Conan HORWATH, Matt HOSKINS, Dick HOYER, Don HOWARD, Tommy HOWEL, R.B.
HIGGINS, Danny HIGHTOWER, C.W. HIGHTOWER, Gerald HILDORN, W.B. HILL, Jaron HILL, Jostin HILL, Justin HILL, Justin HILL, Justin HILL, JUSTIN HORGLUND, Walter HOCHENDEL, B.F. HODGES, A.T. HODGES, A.T. HODGES, A.T. HODGES, T.P. HOLLOMBE, M. HOLDEN, T.D. HOLLANDER, Michael HOLLINGSWORTH, G. HOLLINGSWORTH, G. HOLLINGSWORTH, G. HOLT, J.C. HORTON, Conan HORWATH, Matt HOSKINS, Dick HOVER, Don HOWARD, Tommy HOWELL, R.B. HOWIEL, Mark HUFFMAN, Ryan
HIGGINS, Danny HIGHTOWER, C.W. HIGHTOWER, Cerald HILBORN, W.B. HILL, Jaron HILL, Javin HILL, Justin HILL, Justin HILL, Justin HILL, JUSTIN HOAGLUND, Walter HOAGLUND, Walter HOAGLUND, Walter HOAGLUND, Walter HODGES, A.T. HODGES, A.T. HODGES, A.T. HODGES, A.T. HODGES, A.T. HODGES, Trey HOLCOMEE, M. HOLDEN, T.D. HOLLANDER, MICHAEL HOLLINGSWORTH, G. HOLLANDER, MICHAEL HOLL, J.C. HORTON, Conan HORWATH, Matt HOSKINS, Dick HOYER, Don HOWARD, Tommy HOWEL, R.B.
HIGGINS, Danny HIGHTOWER, C.W. HIGHTOWER, C.W. HIGHTOWER, Gerald HILLD, W.B. HILL, Jaron HILL, Justin HILL, Justin HILL, Justin HILL, JUSTIN HORES, L. HOAGLUND, Walter HOCHENDEL, B.F. HODGES, A.T. HODGES, A.T. HODGES, Trey HOLCOMBE, M. HOLDEN, T.D. HOLLANDER, Michael HOLLINGSWORTH, G. HOLLANDER, Michael HOLLINGSWORTH, G. HOLT, J.C. HORTON, Conan HORWATH, Matt HOSKINS, Dick HOVER, Don HOWARD, Tommy HOWELL, R.B. HOWIE, Mark HUFFMAN, Ryan HUMPHRES, Steve HUNDLEY, F.
HIGGINS, Danny HIGHTOWER, C.W. HIGHTOWER, Gerald HILDORN, W.B. HILL, Jarin HILL, Javin HILL, Justin HILL, Justin HILL, Justin HILL, Justin HOLG, L. B. HODGES, A.T. HODGES, A.T. HODGES, A.T. HODGES, A.T. HODGES, Trey HOLCOMBE, M. HOLDEN, T.D. HOLLANDER, MICHAEL HOLLINGSWORTH,G. HOLLNINGSWORTH,G. HOLLNINGSWORTH,G. HOLMAS, HORTON, Conan HORWATH, Matt HOSKINS, Dick HOVER, Don HOWARD, Tommy HOWELL, R.B. HOWELL, R.B. HOWELL, R.B. HOWEL, F.
HIGGINS, Danny HIGHTOWER, C.W. HIGHTOWER, C.W. HILL, Aaron HILL, Aaron HILL, J. HILL, J. HILL, J. HILL, J. HILL, J. HILL, J. HILL, J. HILL, J. HILL, J. HILL, J. HOLGEN, W.A. HOAGLUND, Walter HOAGLUND, Walter HOAGLUND, Walter HOAGLUND, Walter HOAGLUND, Walter HODGES, A.T. HODGES, A.T. HODGES, A.T. HODGES, Trey HOLCOMBE, M. HOLDEN, T.D. HOLLANDER, Michael HOLLANDER, Michael HOLLINGSWORTH, G. HOLMES, HOLT, J.C. HORTON, Conan HORWATH, Matt HOSKINS, Dick HOVER, Don HOWARD, Tommy HOWELL, R.B. HOWIE, Mark HUFFMAN, Ryan HUMPHREY, N. HUMPHRES, Steve HUNDLEY, F. HUNSICKER, G.R.
HIGGINS, Danny HIGHTOWER, C.W. HIGHTOWER, C.W. HILL, MARCR, Gerald HILL, Jaron HILL, J. HILL, Justin HILL, Justin HILL, Justin HILL, JUSTIN HOAGLUND, Walter HOAGLUND, Walter HOAGLUND, Walter HOAGLUND, Walter HOAGLUND, S. HOAGLUND, S. HODGES, A.T. HODGES, A.T. HODGES, A.T. HODGES, A.T. HODGES, A.T. HODGES, A.T. HODGES, Trey HOLCANDER, M. HOLDEN, T.D. HOLLANDER, M. HOLDEN, T.D. HOLLANDER, M. HOLLANDER, M. HOLLANDER, M. HOLLANDER, M. HOLT, J.C. HORTON, Conan HOWARD, Tommy HOWELL, R.B. HOWIE, Mark HUFFMAN, Ryan HUMPHREY, N. HUMPHRIES, Steve HUNDLEY, F. HUNSICKER HUNT, C.
HIGGINS, Danny HIGHTOWER, C.W. HIGHTOWER, Gerald HILDORN, W.B. HILL, Jaron HILL, Javin HILL, Justin HILL, Justin HILL, Justin HILL, JUSTIN HORE, L. HOAGLUND, Walter HOCHENDEL, B.F. HODGES, A.T. HODGES, A.T. HODGES, A.T. HODGES, T.P. HOLLANDER, MICHAEL HOLLINGSWORTH, G. HOLDEN, T.D. HOLLANDER, MICHAEL HOLLINGSWORTH, G. HOLLINGSWORTH, G. HOLLINGSWORTH, G. HOLLINGSWORTH, G. HOLLINGSWORTH, G. HOLLINGSWORTH, G. HOLL, J.C. HORTON, Conan HORWATH, Matt HOSKINS, Dick HOVER, Don HOWARD, Tommy HOWELL, R.B. HOWIE, Mark HUFFMAN, Ryan HUMPHRES, Steve HUNDLEY, F. HUNSICKER, G.R. HUNT, C. HUNT, C.
HIGGINS, Danny HIGHTOWER, C.W. HIGHTOWER, C.W. HILL, MARCR, Gerald HILL, Jaron HILL, J. HILL, Justin HILL, Justin HILL, Justin HILL, JUSTIN HOAGLUND, Walter HOAGLUND, Walter HOAGLUND, Walter HOAGLUND, Walter HOAGLUND, S. HOAGLUND, S. HODGES, A.T. HODGES, A.T. HODGES, A.T. HODGES, A.T. HODGES, A.T. HODGES, A.T. HODGES, Trey HOLCANDER, M. HOLDEN, T.D. HOLLANDER, M. HOLDEN, T.D. HOLLANDER, M. HOLLANDER, M. HOLLANDER, M. HOLLANDER, M. HOLT, J.C. HORTON, Conan HOWARD, Tommy HOWELL, R.B. HOWIE, Mark HUFFMAN, Ryan HUMPHREY, N. HUMPHRIES, Steve HUNDLEY, F. HUNSICKER HUNT, C.
HIGGINS, Danny HIGHTOWER, C.W. HIGHTOWER, C.W. HILL, Aaron HILL, Aaron HILL, J. HILL, J. HILL, J. HILL, J. HILL, J. HILL, J. HILL, J. HILL, J. HILL, J. HOLGEN, W.A. HINS, L. HOAGLUND, Walter HOAGLUND, Walter HOAGLUND, Walter HOCHENDEL, B.F. HODGES, A.T. HODGES, A.T. HODGES, Trey HOLCOMBE, M. HOLDEN, T.D. HOLLANDER, Michael HOLLANDER, Michael HOLLANDER, Michael HOLLANDER, Michael HOLLANDER, Michael HOLLANDER, Michael HOLLANDER, Michael HOLLANDER, Michael HOLLINGSWORTH, G. HOLMES, HOLT, J.C. HORTON, Conan HORWATH, Matt HOSKINS, Dick HOVER, Don HOWAED, Tommy HOWELL, R.B. HOWIE, Mark HUFFMAN, Ryan HUMPHRES, Steve HUNDLEY, F. HUNSICKER, G.R. HUNT, C. HUNT, C. HUNT, E.C. HUNT, Will
HIGGINS, Danny HIGHTOWER, C.W. HIGHTOWER, C.W. HILL, Aaron HILL, Jaron HILL, Jaustin HILL, Justin HILL, Justin HILL, Justin HILL, JUSTIN HOAGLUND, Walter HOAGLUND, Walter HOAGLUND, Walter HOAGLUND, Walter HOAGLUND, Walter HOAGES, A.T. HODGES, A.T. HODGES, A.T. HODGES, A.T. HODGES, Trey HOLCOMBE, M. HOLDEN, T.D. HOLLANDER, Michael HOLLANDER, Michael HOLLINGSWORTH, G. HOLT, J.C. HORTON, Conan HOWARD, Tommy HOWER, Don HOWARD, Tommy HOWEL, R.B. HOWIE, Mark HUFFMAN, Ryan HUMPHRIES, Steve HUNDLEY, F. HUNSICKER, G.R. HUNT, C. HUNT, C. HUNT, C. HUNT, Will HUNT, William
HIGGINS, Danny HIGHTOWER, C.W. HIGHTOWER, C.W. HILL, MATCH, Gerald HILL, JAaron HILL, J. HILL, Justin HILL, Justin HILL, JUSTIN HILL, JUSTIN HOAGLUND, Walter HOAGLUND, Walter HOAGLUND, Walter HOAGLUND, Walter HOAGLUND, T.D. HODGES, A.T. HODGES, A.T. HODGES, A.T. HODGES, A.T. HODGES, A.T. HODGES, A.T. HODGES, A.T. HOLDEN, T.D. HOLLANDER, Michael HOLLINGSWORTH, G. HOLT, J.C. HORTON, Conan HOLM, J.C. HORTON, Conan HOWARD, Tommy HOWEL, R.B. HOWIE, Mark HUFFMAN, Ryan HUMPHRIES, Steve HUNDLEY, F. HUNSICKER, G.R. HUNT, C. HUNT, C. HUNT, William HUSBAND, Frank HYMEL, Gary
HIGGINS, Danny HIGHTOWER, C.W. HIGHTOWER, C.W. HILL, HATONER, Gerald HILL, Jaron HILL, Javin HILL, Justin HILL, Justin HILL, Justin HILL, JUSTIN HORGUND, Walter HOAGLUND, Walter HOAGLUND, Walter HOAGLUND, Walter HOAGLUND, T.D. HODGES, A.T. HODGES, A.T. HODGES, A.T. HODGES, A.T. HODGES, A.T. HODGES, A.T. HODGES, A.T. HOLDEN, T.D. HOLLANDER, Michael HOLLINGSWORTH, G. HOLLANDER, Michael HOLLINGSWORTH, G. HOLT, J.C. HORTON, Conan HOWARD, Tommy HOWER, Don HOWARD, Tommy HOWEL, R.B. HOWIE, Mark HUFFMAN, Ryan HUMPHRIES, Steve HUNDLEY, F. HUNSICKER, G.R. HUNT, C. HUNT, C. HUNT, William HUSBAND, Frank HYMEL, Gary
HIGGINS, Danny HIGHTOWER, C.W. HIGHTOWER, C.W. HIGHTOWER, Gerald HILDORN, W.B. HILL, Jaron HILL, Javin HILL, Justin HILL, Justin HILL, Justin HILL, JUSTIN HOLG, L. HOAGLUND, Walter HOCHENDEL, B.F. HODGES, A.T. HODGES, Trey HOLCOMBE, M. HOLDEN, T.D. HOLLANDER, Michael HOLLINGSWORTH, G. HOLDER, M. HOLDER, MICHAEL HOLLINGSWORTH, G. HOLLANDER, Michael HOLLINGSWORTH, G. HOLMSS HOLT, J.C. HORTON, Conan HORWATH, Matt HOSKINS, Dick HOVER, Don HOWARD, Tommy HOWELL, R.B. HOWIE, Mark HUFFMAN, Ryan HUMPHREY, N. HUMPHRES, Steve HUNDLEY, F. HUNSICKER, G.R. HUNT, William HUSBAND, Frank HYMEL, Gary IBARRA, Christian
HIGGINS, Danny HIGHTOWER, C.W. HIGHTOWER, C.W. HILL, HATONER, Gerald HILL, Jaron HILL, Javin HILL, Justin HILL, Justin HILL, Justin HILL, JUSTIN HORGUND, Walter HOAGLUND, Walter HOAGLUND, Walter HOAGLUND, Walter HOAGLUND, T.D. HODGES, A.T. HODGES, A.T. HODGES, A.T. HODGES, A.T. HODGES, A.T. HODGES, A.T. HODGES, A.T. HOLDEN, T.D. HOLLANDER, Michael HOLLINGSWORTH, G. HOLLANDER, Michael HOLLINGSWORTH, G. HOLT, J.C. HORTON, Conan HOWARD, Tommy HOWER, Don HOWARD, Tommy HOWEL, R.B. HOWIE, Mark HUFFMAN, Ryan HUMPHRIES, Steve HUNDLEY, F. HUNSICKER, G.R. HUNT, C. HUNT, C. HUNT, William HUSBAND, Frank HYMEL, Gary

1994-95	Ľ
1959	
1920-21 1949-50-51	
2009-10-11-12	
1923 1923	
1956	
1979-81 2005	
2005 1998-99-2000	
2002-03-04-05	
1994 1943	
2003-04-05-06	
1900 1986-87	
1900-07	
1999-2000	
2006-07-08-09 1963-64	
1939-40-41	
1913 1898-1900	
1932-33	
1925-26-27	
2001-02 1914-15-17-18	
1905-06	
2004-05 1911	
1944	
1942 1939	
1939	
1939	
2008-09 1934-35-36	
1996	
1999 1928-29-30	
1928-29-30	
1942	
1998 1899	
1922	
1990-91-92 <b>2017</b>	
1985	
1915	
1967-68 1997-98	
1910-11	
1942 1924	
2001-02-03	
1959 2001-02	
1906-10	
1938	
1967-68-69 1905-08	
1943	
1999-2000 1938	
1929-30-31	
2005-06-07-08 1972-73-74-75	
1913	
2002-03-04 1996-97	
2004	
1943-44	
1943-44 1956-57	
1943-44 1956-57 1950-52-53 1910-11-12	
1943-44 1956-57 1950-52-53 1910-11-12 1982-83-84	
1943-44 1956-57 1950-52-53 1910-11-12	
1943-44 1956-57 1950-52-53 1910-11-12 1982-83-84 1993-94 1934-35-36 1981	
1943-44 1956-57 1950-52-53 1910-11-12 1982-83-84 1993-94 1934-35-36	
1943-44 1956-57 1950-52-53 1910-11-12 1982-83-84 1993-94 1934-35-36 1981 1936-38-39 1935-38-39 1935-1905-06	
1943-44 1956-57 1950-52-53 1910-11-12 1982-83-84 1993-94 1934-35-36 1981 1936-38-39 1935 1905-06 1934-35-36	
1943-44 1956-57 1950-52-53 1910-11-12 1982-83-84 1993-94 1934-35-36 1981 1936-38-39 1905-06 1934-35-36 1948 (Manager) 1992-93	
1943-44 1956-57 1950-52-53 1910-11-12 1982-83-84 1993-94 1934-35-36 1981 1936-38-39 1905-06 1934-35-36 1948 (Manager) 1992-93	
1943-44 1956-57 1950-52-53 1910-11-12 1982-83-84 1993-94 1934-35-36 1981 1936-38-39 1935- 1905-06 1934-35-36 1948 (Manager)	
1943-44 1956-57 1950-52-53 1910-11-12 1982-83-84 1993-94 1934-35-36 1981 1936-38-39 1935 1905-06 1934-35-36 1948 (Manager) 1992-93 1968-69 1952-53	
1943-44 1956-57 1950-52-53 1910-11-12 1982-83-84 1993-94 1934-35-36 1981 1936-38-39 1935- 1905-06 1934-35-36 1948 (Manager) 1942-93 1968-69 1952-53 1988-89-90-91	
1943-44 1956-57 1950-52-53 1910-11-12 1982-83-84 1993-94 1934-35-36 1981 1936-38-39 1935 1905-06 1934-35-36 1948 (Manager) 1992-93 1968-69 1952-53 1988-89-90-91	

J JACKSON,	1924
JACKSON, Chris	2005-07
JACKSON, J.S., JACKSON, Kenny	1914-15 1992-93
JACKSON, Matt	2007
JACOBS, JAMES	1939
JAMES,	1936 1913
JENSEN, Ty	2003-04
JEWELL, Wylie JOHNSON, Douglas	1948-49 1950-52
JOHNSON, Eric	1986
JOHNSON, Phil JOHNSON, Phillip	1938 1966
JOHNSON, R.E.	1912
JOHNSON, Russ	1992-93-94
JOHNSON, Tookie JOHNSTON, Ronny	1988-89-90-91 1957-58-59
JONES, C.	1942
JONES, Chad JONES, Forest	2009 1981-82
JONES, JaCoby	2011-12-13
JONES, L. JONES, R.D.	1920-21-22 1924-25-26
JONES, Tyler	2011
JORDAN, Beau	2015-16-17
JORDAN, Bryce JORGENSEN, Ryan	2015-16 2000
JOSEPH, Gary	1981-82-83
JOVETT, M. JUDICE, Frank	1929-30-31 1974-76-77
JUNE,	1916
Κ	
KARCHER, Kevin	1979-80
KARP, Dan KATZ, Mason	1981-82 2010-11-12-13
KAVANAUGH, K., Sr.	1938-39-40
KEIGLEY, Gerald	1971-72-73
KEISLER, Randy KELLER, J.	1998 1932-35
KELLER, Nolan	1963
KELLY, A.H. KENDA, J.	1906 1936-37
KENNEDY, R.M.	1900-01-02-03
KEOWEN, Kade KIEL, Hunter	2006 2017
KING, J.D.	1928
KING, L.	1938-39
KINCAID, Steve KIRKPATRICK, H.L.	1984 1931-32-33
KIRKWOOD, M.H.	1908
KIRKWOOD, W.H. KITCHENS. G.	1907 1958
KITE, Dan,	1986-87-88
KIZER, R.C. KLOSTERMEYER, Mike	1922-23 1995
KLOVEKORN, Henry	1977
KLING, Alonzo	1954-55-56
KLUG, Kenny KNIGHT, G. "Red"	1976-77 1944-45-46-47
KOERNER, Mike	1995-96-97
KOPPENS, Paul KOUNS, Sinclair	1973 1948-49
KOZIMINSKI, M.	1958 (Manager)
KUNDERT, R. KUPPER, Scott	1931-32 1988
-	1700
L LACROIX,	1895
LAGROUE, Fred	1895
LAIRD, Mark	2013-14-15
LAMARCHE, Will LANDRY,	2013 1920-22
8	
6 miles	
L.	
Y III	

Stan Loewer



Lyle Mouton

1900-02-03

1934-35-36

2008-09-10

1978-79-80

2015-16-17

1924-28

2006-07

1930-31

1986-87

1997

1937

2010

2016

1935

1966-68

1985-86

1998-99

1909-10

1919-20

2008-09

1994-96-97

1897-98-99-1900

1937

1897

1911

1989

2007

1987

1895

2001

1947

2016

1914

1958

1943

1999-00

1958-59

1903-05

1980-81

1973-74

1968-69

1941-42-43

2009-10-11

1956-57-58

1906-07-08

1993-94

1984-85

1990

1971

1906

1976

1893

2011

1921

1949-50-51

1998-99-00

1935-36-37

2003-04-05-06

1977-78-79-80

1984-85-86-87

1976-77

1969-70

1989-90

1953-54-55

1967-68-69

1901

1963

1985

1993-94-95-96

1988-89-90-91

1993-94-95-96

1914

1981

LANDRY, H.E. LANDRY, L.L. LANDRY, Leon LANDRY, R.J. LANDRY, Robert LANDRY, Wynn LANGE, Alex LANIER. Tim LANIER, W. "Fido' LANOUX, Marty LARA, Robert LARKIN, M LaROSA, Mark LaROSE, Randy LARSON, Brandon LARSEN, E. LaSUZZO, Zach LATZ, Jake LAWRIE, Joe LAXTON, Brett LEAKE. Robert LEARY, Rob LEAUMONT, Jeff LEBLANC. LEBLANC, Danny LEBLANC, P.O. LEE, Bill, Jr. LEE. Michael LEGUIN, F.G. LEMAHIEU, DJ LEMAK, Charlie LEONARDI, Antonio I ESAGE LESHER, L.R. LESKANIC. Curtis LESEUR, G.B. LEWIS, Jason LEWIS, Joe, LEWIS, Philip LEWIS, W.F. LIM. Ron LINDEN, Todd LINDSEY, Clyde LINDSEY, James LINDSEY, Ken I IPARI leff LIUZZA. Matt LLOYD, Mike LOCHRIDGE, O'Neal LOCKBAUM, Emile LOE, S.R. LOEWER, Stan LOFTICE, Jeremy LOFTIN, R. LOFTIN, W. LOMAX,.... LOMBARD. LONERO, Tony LORIO, Dennis LOWERY, Mike LOWRY,.... Μ MADDOX, Michael

#### MADDOX, Steven MADERE, E.L. MADISON, Dave MAINIERI, Paul MAGUIRE, W.S. MAHTOOK, Mikie MAILHOS, Joseph MALEJKO, Matt MALL. Kyle MANGHAM, H.E MANTRANA, Manny



Mike Sonderegger

MANUEL, Barry MARCHAND, Jerry G. MARIANO, Bobby MARQUETTE, G.H. MARRERO, F MARTIN, Blake MARTIN, D.A. MARTIN I H MARY, S.E. MASON, C.C. MASON, F. MATHEWS, Spencer MATLOCK, O. MATTA, L. MATULIS. Chris MAY, Ryan MAYER, Jordan McARDLE, Benny McBRIDE, Billy McBRIDE, W.E McCARE Bhrett McCALL. McCALL, Malcolm McCALL, Malcolm, Jr. McCANN, M.G. McCLUNG, H. McCLURE Trev McCOLLOM, A.M McCOLLISTER, E.P. McCUNE, Kurt McDADE, McDONALD, Ben McDONALD, William McDONOUGH, Bob McDOWELL, Red McDUFF. C.E McELROY,... McGHEE, Chris McKAY, Cole McKAY, Thomas McKEOGH, Mike McKNIGHT, J.B. McKNIGHT, R.E McKNIGHT, S. McMAKIN, Wally McMULLEN Sean McMURRAY, Heath McMURRAY, J.L. McMURRAY, Dick McNEESE, O.W. McSWEEN, "Red MEADORS, W.F. MEEKER ... MEIER, Justin MEINERS, Vaughn R. MELANCON, Joseph MENEFEE, J. MERCER, J. MESSA, R.H. MESTEPEY, Lane MICHAELIS, Billy MILEY, Mike MILLER, David MILLER, H. MIRE. G. MITCHELL, Jared MITTS, Lester MIXON, Wallace MONSOUR, E. MOOCK, Chris MOOCK, Gregg MOOCK, J. MOOCK, Joe MOOCK. Michael MOOCK, Pat

#### 1986-87 MOORE, Bryan 1952-53 MOORE, Jeramie 1979-80 MOORE. Tyler 1921-22-23-24 MORAN, Tim 1922-23-24-25 MOREL, Harry MOREL, Tommy 2008 MORGAN, George 1909-10-11 1909-13 MORMANN, Mitch MORRIS, Lyndon 1905-09 1926-27-28 MORRIS, O.L. 1919 MORRIS, Warren 2009 MORSE, John 1937 MOSES, Chip 1911-12-13 MOUTON, Lyle MOYSEE ... 2009-10 MULA, Jared 2015 2005-06-07 MULSHENOCK, Ken 1951-52-53 MUNGER. David 2000-01 MURDOCK, Mike 1920-21-22 MURPHY, Gene 1992-93-94-95 MURRAY, S. 1899 Ν 1951-52-53 1976 NACCARATA, Ivan 1925-26-27 NAFF, Frank, NALL, Brandon 1958 1996-97-98-99 NAQUIN, Greg NATTIN, George 1909-1910 NAVARRO, G.B. 1914-15 2011-12-13-14 NEAL, Mike NERONI, Kevin 1921 1987-88-89 NEUMANN, Leonard 1949-50-51 NEWMAN Donald NEWMAN, Hunter 1937-38 1940-41-42 NICHOLSON, Jordan 1924-25 NOLA, Aaron 1937 NOLA, Austin 2006-07-08-09 NOLAN, J. 2016 NOLAN, R 1968 NORMAN, Doug 1959-60 NUGENT. Tim 1898 NUNALLY, Michael 1897-98 0 1895-97 OCHINKO, Sean 1973-74-75-76 O'DONOGHUE John 2013-14 OGATA, Jason 2000 OGEA, Chad 1930 1952-53-54 OGIN, Steve OLEXY, Keith 1901 1944 OLIVERIO, John 1915 OLIVIER I A OLSEN. Eddie 1901 2003-04-05 OLSON, Randy 1975-76 OLVEY, Derik 1971-72 O'ROCK, Don 1932-33 OSER, F. 1912 OSHESKIE, Dan 1905 OSIK, Keith 2001-02-04-05 OTT. Matty 1944-47-48 OWEN, Chet 1972-73-74 Ρ 2002 PADRON, J.P 1934-35 PAINICH, Joey 1948 2007-08-09 PALMER, Ed PAPAJOHN, Mike 1961 1959-60 PAPIERSKI, Michael PARKER, Clay 1933 1988-91-92 PARSONS, PATTERSON, Gregg 1991-92 PATTERSON, Rvan 1940-41-42 1964-65 PAYER, Luther 1969-70-71 PAYNE, Bobby 1972-73-74-75 PEARCE, Chris



Cal Santarelli

2001

1984

1999-2000

1983-84

1966-67

1982-83

1980-81

1990-91

1982-83

1905

1930

2003-04

2005

1960

1900

1977

1965

1976

1936

1937

2006

1974

1974

1967-68

1899-1902

1979-80

1937-38

2006

1979

1981

1947

2005

1943

1947

1951

1979

1994

S

SAVAGE, James

SANFORD, J.

1996-97

1986-87

2008-09

1987-89

0

R

2010

1915

1994-95-96 2012-13-14 1963-64-65 1994-95-96 1990-91-92 1969-70-71-72 1981-83-84 1948-49-51 1959-60-61 1991-92-93 2013-15-16-17 2012-13-14 2009-10-11-12 2015-16-17 1998-99-00-01 1969-71-72 2007-08-09 1988-89-90 1989-90-91 1977-78-79-80 1988-89-90 2009-10-11 2015-16-17 1982-83-84-85 1985-86-87 2003-04-05

## **Varsity Lettermen**

1992

1900-01

1913-14

2014-15

2011

2008

2017

1899 1981-82

1954-55

2001-02

1952-53

1907

1915

1934

1893-95

1961-62

1961-62

1996-97

1940-41

1915-17

1916

2012

1979-80

1983-84

1925-26

1969

1956

1959

1940

1961

2005-06

1902-03

1991-92

2001-02

1985-86

1944

2010

1995

2017

2016-17

1976-77

1954-55

1969

1917

2009

2010

1919

1898

1893

1893

1929

1943

1920

1951

1963-64

1921-22

1983-84

1993

2003

1932

1982-83

1968-69-71

1901-02-03

2016-17

RECORDS

1982-83

PEEVER, Lloyd PEGUES, W.T. PEMBERTON, Craig 1969-70-71-72 PERKINS, A.M PERSON, Zac PETERSON, Samuel PETERSON, Stuart PETERSON, Todd PETIT, A.E. PETRONE, Andy, PETTISS, J. PETTIT, Bo 2000-01-02-03 PHILLIPS, Chris PIPES, B.N. PISTORIUS, Jerry PITCHER. PITCHER, Bill 1923-24-25 PITTMAN, J.C. PLEASANT, R.G. 2014-15-16-17 POCHE', Jared POCHE, Jim 1953 (Manager) POERSCHKE Fred POLOZOLA, Frank J. POLOZOLA, Keith PONTIFF. Nicholas 2006-07-08-09 PONTIFF, Wally 2000-01-02 PORETTO, Chuck POSTELL, F.K. POSTELL, W.D. POWELL, Evan POWELL, Jerry POURCIAU, Danny POURQUE, Conrad PRICE, V. PURDY, Kenneth PURVIS, Don QUIGLEY, Van 1964-65-66 RADOVICH, R. RAGGIO, Cecil RAMIREZ, Edgar RAMSEY, . RANAUDO, Anthony 2008-09-10 RANTZ Ronnie RAYMER. David RAYMOS, George REBOULET. Jeff REED, Michael REESE. Stan **REESE Will REID.** Chris REYMOND, R.P. 1905-06-07 **REYNOLDS**, Russell 2013-15-16-17 RHODEN, Robert RHYMES, Raph 2011-12-13 RHYMES, Ray RICHARDSON, Roland RICHE, G. RICHOUX, Ralph 1956-57-58 **RIEDIE**, Shane RIOS, Armando 1991-92-93 RITTINER, Jordan **ROBBINS**, Ronnie ROBERTS. ROBERTS, C.M. ROBERTSON, H.F. ROBERTSON, Kramer 2014-15-16-17 ROBERTSON, R 1899-1901 RODNEY W RODRIGUEZ. ROMAGOSA, M. 1936-37-38 ROMAINE, Blackie ROMERO, Jordan ROSS,... ROSS, Austin 2008-09-10 ROSS, Ty 2011-12-13 ROUSSOS, George ROUSSEAU, Ron ROY, A.J. RUMBELOW, Nick 2011-12-13 RUTLEDGE, Guy RUTLEDGE. Trev SAAB, Mike 1980-81-82-83 SADLER, Billy SAIZAN, Thomas 1973-74-75 SANBOURN F SANTARELLI, Cal

2018 BASEBALL OFFICIAL YEARBOOK

## Varsity Lettermen



The 1915 Tigers



The 1993 Tigers

SPAULDING, Steven

1980

SARRADET, Darren
SAUNDERS, Henri
SAVOIE, Ronnie
SAXON, Ben
SCELFO, Rocky
SCHEUTZ
SCHEXNAIDER, R.
SCHIMPF, Ryan
SCHNEIDER, D. SCHNEIDER, Tim
SCHNEIDER, Tim
SCHNEIDEWIND, Scott
SCHEUERING, R.
SCHULTZ, Scott
SCHWING, I.H.
SCIAMBRA, Chris
SCIVICQUE, Kade
SCOBIE, Jason
SCOTT, E.A.
SCOTT, Julius
SCREEN, Pat
SEAGO, Ernest
SEBASTIN, J.D.
SEWALD, Mitch
SEXTON, Ed
SHAFFER, Darryl
SHANK, David
SHARP,
SHARP, Ivoy
SHEEHY, Butch
SHEETS, Andy
SHIPP, Kevin
SIGLER, Roger
SILVERBLATT, Alan
SIMON, Antoine
SIMS, Bill
SINGLETARY,
SIROTKA, Mike
SLACK, J.S.
SLABOTSKY, H.
SLAID, Jackson
SLAUGHTER, Jake
SLAUGHTER, W.S.
SLOANE, Lea
SMITH,
SMITH, Allen
SMITH, B.
SMITH, Collin
SMITH, G.D.
SMITH, Greg
SMITH, Hadley
SMITH, J.C.
SMITH, Josh
SMITH, Josh SMITH, Mike
SMITH, Josh
SMITH, Josh SMITH, Mike SMITH, Riley
SMITH, Josh SMITH, Mike SMITH, Riley SMITH, Robbie
SMITH, Josh SMITH, Mike SMITH, Riley SMITH, Robbie SMITH, Terry
SMITH, Josh SMITH, Mike SMITH, Riley SMITH, Robbie SMITH, Terry SMYTH, C.R.
SMITH, Josh SMITH, Mike SMITH, Riley SMITH, Robbie SMITH, Terry SMITH, C.R. SNIKERIS, Jordy
SMITH, Josh SMITH, Mike SMITH, Riley SMITH, Robbie SMITH, Terry SMYTH, C.R. SNIKERIS, Jordy SNIYDER, J.E.
SMITH, Josh SMITH, Mike SMITH, Riley SMITH, Robbie SMITH, Terry SMYTH, C.R. SNIKERIS, Jordy SNYDER, J.E. SODERERG, Jon
SMITH, Josh SMITH, Mike SMITH, Riley SMITH, Robbie SMITH, Terry SMYTH, C.R. SNIKERIS, Jordy SNYDER, J.E. SODERERG, Jon SON, Chucky
SMITH, Josh SMITH, Mike SMITH, Ritey SMITH, Robbie SMITH, CR. SMYTH, C.R. SMYTH, C.R. SMIKERIS, Jordy SNYDER, J.E. SODERERG, Jon SON, Chucky SONDEREGGER, Mike
SMITH, Josh SMITH, Mike SMITH, Riley SMITH, Robbie SMITH, CR. SMYTH, C.R. SNIKERIS, Jordy SNYDER, J.E. SODERERG, Jon SON, Chucky SONDEREGGER, Mike SOSSAMON, Tim
SMITH, Josh SMITH, Mike SMITH, Ritey SMITH, Robbie SMITH, CR. SMYTH, C.R. SMYTH, C.R. SMIKERIS, Jordy SNYDER, J.E. SODERERG, Jon SON, Chucky SONDEREGGER, Mike

-----

1991 SPENCER, Fritz 1974-75 SPITZ, Steven 1999-2000 SPRINGER, Russell 2002 SPROWL, Bruce 1965 STAFFORD, Red 1929-30-31 STALES, T.M. 2007-08-09 ST. AMANT. Lou 1978-79-80-81 STANFORD, Bert 1983-84 STALLINGS, Jesse 1988-89 STAPLES, C. 1932-34 STAVINOHA, Nick 1992-93-94-95 STAYTON, W. "Bill" 1900-01 STAYTON, W.D. 2012-13-14-15 STEELE, J.E. 2014-15 STEFAN, Paul J. 2000-01 STELL, Jabbo 1897 STEVENS, Ed 1980-81-82-83 STEVENS, N.G. 1964 STEVENSON, Andrew 1934 STEWART, Bob 1918-20-21-22 STEWART, Quinn 2013 STOCCO, Mark 1970-71-72 STOFSKY, Wayne 2006 STOKES, Dale 2002 STONE, Cade 1903 STOVALL, D. 1941 STOVALL, H.H. 1980-81-82-83 STRALL, Collin 1991-92 STRANGE, Charles, "Bo" 1996-97 STRICKLAND, J. 1954-55-56-57 STRINGFIELD, Cliff 1970-71 STROVINK, Eric 1998-99 SUDDITH, Tom 1943 SUMMERS, Morris 1895-97 SWANSON, A.L. 1990-91-92-93 SWANSON, Art 1910-11-12 SWART, W. 1905 Т 2011-12 2017 TALBOT, E.L. 1899 TALLET, Brian 1943 TANDY, Joe 1938 TATE, A. 1960-61-62 TATUM, Willie L. 1920 TAYLOR, J.W. 2004 TAYLOR, W.T. 1907-08 TAYLOR, William 2003-04-05 TEAGUE, Sean 1961 TELLECHEA, Johnny 1941-42-43 TEMPLET, Mason 2017 TERRELL, Robbie 1927-28-29 TERRIS, Adam 2016 THEARD, AL 1984-85 THERIOT, Bobby 1966 THERIOT, Ryan 1905-06-07 THIBODEAUX, Joey 2011-12 THIBODEAUX, Johnnie 1895 THOMAS, Alvin 1980 THOMAS, Johnny 1999 THOMPSON, Doug 1970-71-72-73 THOMPSON, Richard 1984-85 THOMPSON, W.H. 1920 TILLINGHAST, A.Y. 1960-61-62 TINSLEY, Gaynell

$\begin{array}{c} 1969\\ 1947-48\\ 1973-74\\ 1987-88.89\\ 2003-05-06\\ 1944-47\\ 1917-18-19-20\\ 1959\\ 1948\\ 2015-16\\ 1917-19\\ 2004-05\\ 1972\\ 1920\\ 1932\\ 1902-03-05\\ 19724-25-26\\ 1975-76-77\\ 1938\\ 1932\\ 1926\\ 2013-14-15\\ 1964\\ 2003-05-06\\ 1993\\ 1987\\ 1983\\ 2014\\ 1995\\ 1983\\ 2014\\ 1955\\ 1925-26-28\\ 2015-16-17\\ 1960\\ 1927-28-29\\ 1953\\ 1989\\ 1941\\ 1961-62\\ 1925\\ 1925\\ 1954\\ 1906\\ \end{array}$
1913 1999-2000 1949 (Manager) 1915-16-17 1967 1893 1940-41-42 1972-73 1994 1990-91 2017 1961-62 1985, 88 1942-43 1961-62-63 1997-98-00-01 1977-88-09-80 1997-98-00-01 1977-88-09-80 1997-98 1948-49-50-51 1998-99 1931 1935-36-37

TOMPKINS, Jake	
TOUPS, Frank A.	
TRENE, J.	
TRIMM, Sherman	
TRIPLETT, Bill	
TRITTICO,	
TROXLER, A.	
TUJAGUE, Lucien	19
TULLIER, James	17
TUMINELLO, Bobby	
TURNER, Bill	
TURNER, Bruce	
TYSON, Jeremy	
U	
UREMOVICH, Jim	
V	
VACCARA, F.P.	
VALEK III, John	
VAN LOON, Bill	
VARGAS, Jason	
VASQUEZ, Rich	
VAUGHN, Jack	
VAUGHT, Chad	
VERDUGO, Ryan	
VERGES, Ernie	
VICTORIANO, Gerard	
VIRGETS, Tommy	19
VOIGT, Jack	.,
VOORHIES,	
VOORHIES, Charles	19
	.,
W	
WADDILL, G.D.	
WADE, F.M.	
WADSWORTH, Tim	
WAGGONER, Todd	
WAGUESPACK, Steven	
WAINWRIGHT, J.A.	
WALDEN, H.E.	19
WALET, P.H.	
WALKER, Edward	
WALKER, Eric	
WALKER, I.	
WALKER, Todd	
WALL, E.E.	
WALL, Jason	
WALLER, Red	
WALTERS, Bill	
WARD, Kevin	
WARDLOW, Spot	
WARE, Spencer	
WARMBROD, James	
WATKINS,	
WATKINS, E.	
WATKINS, 0.	
WATKINS, Trey	
WATSON, Toby	
WATSON, Zach	
WATTS,	
WAX, Daryl	
WEAVER, Dustin	
WEBER, D.L.	
WEBER, S.J.	
WEINER, R.	
WELCH, Darren	
WEST, J.C.	
WESTBROOK, J.T.	
WHEALY, Patrik	19
WHEELER, Red	
WHITE, AL	
WHITED, H.W.	
WHITTY, Daryl	

1934	And I
1977-78-79-80	
1968	-
1947-49	A
1941-42 1960-61	
1994-95	
1774 78	2
	1992-9
1978-79	greete
	Walke
1909	
2016 1981	
2002	WIESLER, B WIETHORN,
1987-88	WILBANKS,
1964	WILBERT, A
2001-02-03	WILBERT, E
2008	WILBERT, F
1951-52	WILBERT, J
2005-06	WILES, Ran
1952-53-54-55	WILHITE, Br
1986-87	WILHITE, Jo
1905 1975-76-77-78	WILKINSON
17/3-/0-//-/8	WILKINSON WILLIAMS,
	WILLIAMS,
1895-97	WILSON, Br
1911-12	WILSON, Br
1978	WINDERS, E
1987-88	WINSTON, F
2006-07	WISE, J.T.
1911	WITTEN, Je
1912-13-14-15	WOFFORD,
1912-13 1979-80	WOLEY, Ran
2017	WOMACK, WOMACK,
1935-36-37	WOMACK,
1992-93-94	WOODRUFF
1899	WOODWARD
1989-90	WRIGHT, La
1915-16	WRIGHT, Ra
1943-47-48	V
1996	I
1915-16 2011	YARNALL, E
1936-37-38	YERGER, M. YOCOM, Cas
1924	YOUMAN, S
1930	YOUNG,
1926-27	YOUNG, E.B
2010-11	YOUNG, T.W
1941	YURTIN, Jef
2017	Z
1895	
1976 2003-04-05	ZARDON, Da
1903-05-06	ZEIGLER, Ra ZERINGUE,
1956	ZIMMERMA
1938	ZIMMERMA
2002	ZINN, Jimm
1944	ZINSER, P.
1898	ZINSMAN, Z
1974-75-76-77	ZWEIG, Ivan
1943	
1957-58	
1903	

2002-03

1893

1979 1963-64

1934

193/

1974-75-76



1992-94 letterman Todd Walker is greeted by coach Paul Mainieri at Walker's 2017 Jersey Retirement Ceremony.

WIESLER, Billy	1981-82
WIETHORN, Eric	2001-02
WILBANKS, T.E.	1918
WILBERT, A.E.	1908-09
WILBERT, E.C.	1905-08
WILBERT, F.P.	1902-03
WILBERT, J.A.	1905
WILES, Randy	1970-71-72-73
WILHITE, Brian	1987-88
WILHITE, Jonathan	2006
WILKINSON, H.	1907
WILKINSON, J.P.	1912-17 1993-94-95-96
WILLIAMS, Jason	1993-94-95-96
WILLIAMS, J.Q. WILSON. Brad	1993-94-95-96
WILSON, Brad WILSON, Brian	2001-02
WILSON, Brian	1993-94-95
WINDERS, BITAIT	1975-74-75
WISE, J.T.	2006-07
WITTEN, Jeremy	1997-98-99-2000
WOFFORD, Brody	2016
WOLEY. Rankin	2017
WOMACK	1903
WOMACK,	1917
WOMBLE,	1898-99
WOODRUFF, Marvin	1976
WOODWARD, Robert	1971-73
WRIGHT, Larry D.	1975-76-77-78
WRIGHT, Ray	2000-01
v	
I	
YARNALL, Eddie	1994-95-96
YERGER, M.	1959
YOCOM, Casey	2012-13
YOUMAN, Shane	1999-00-01 1902
YOUNG, YOUNG, E.B.	1902
YOUNG, E.B.	1898
YURTIN. Jeff	1985-86
	1703-00
Z	
ZARDON, Danny	2014-15
ZEIGLER, Randy	2009
ZERINGUE, Jon	2002-03-04
ZIMMERMAN, Joe	1986-87
ZIMMERMAN	1913
ZINN, Jimmy	1947
ZINSER, P.	1954-55
ZINSMAN, Zeph	2001
ZWEIG, Ivan	1995



1953-54-55

LSU's 2017 College World Series team

## Year-by-Year W-L Records

	/OVERALL/ /SEC/									
						S	EC			
SEASON		L	Т	PCT.	W	Ľ	Ť	PCT.	FINIS	H COACH
1893	1	0	0	1.000						E.B. Young
1894		Games		405						
1895	0	3 Games	1	.125						No Coach
1896 1897	(INO 3	3	) 0	.500						E.A. Scott
1898	2	3	0	.400						A.W. Jeardeau
1899	5	5	1	.500						C.V. Cusachs
		-								
1900	2	3	2	.417						L.P. Piper
1901	6	3	0	.667 .500						L.P. Piper
1902 1903	4	5	0	.500						W.S. Borland W.S. Borland
1904		Games	-	.444						W.S. Durtanu
1905	4	6	, 0	.400						D.A. Killian
1906	10	3	0	.769						D.A. Killian
1907	11	7	0	.611						J. Phillips
1908	9	12	1	.432						E.R. Wingard
1909	7	10	0	.411						E.R. Wingard
1910	7	9	0	.438						J.W. Mayhew
1911	8	7	0	.533						J.W. Mayhew
1912	8	6	0	.571						Bob Pender
1913	7	11	0	.389						Bob Pender
1914	4	10	0	.333						Doc Stroud
1915	10	9	1	.525						Doc Stroud
1916	15	8	0	.652						Doc Stroud
1917	7	4	2	.636						Doc Stroud
1918 1919	8 12	4	0	.667 .750						Doc Stroud Doc Stroud
		-								
1920	10	8	1	.553						Doc Stroud
1921	9	11	1	.452						Doc Stroud
1922 1923	7 8	6 9	0	.538 .471						Branch Bocock Branch Bocock
1924	4	9	2	.308						Moon Ducote
1925	5	9	2	.357						M.J. Donahue
1926	10	6	1	.618						M.J. Donahue
1927	8	6	0	.571						Harry Rabenhorst
1928	7	11	0	.389						Harry Rabenhorst
1929	3	6	0	.333						Harry Rabenhorst
1930	6	8	0	.429						Harry Rabenhorst
1931	3	6	1	.350						Harry Rabenhorst
1932	4	7	1	.375						Harry Rabenhorst
1933	2	8	0	.200	0	4	0	.000	7th	Harry Rabenhorst
1934	6	8	1	.433	3	6	0	.333	7th	Harry Rabenhorst
1935	8	7	0	.533	4	6	0	.400	6th	Harry Rabenhorst
1936	15	4	0	.789	7	4	0	.636	2nd	Harry Rabenhorst
1937	12	14	0	.462	5	10	0	.333	7th	Harry Rabenhorst
1938	7	8	1	.469	3	6	1	.333	8th	Harry Rabenhorst
1939	22	6	0	.786	10	2	0	.883	1st	Harry Rabenhorst
1940	16	5	0	.762	10	4	0	.741	3rd	Harry Rabenhorst
1941	10	13	0	.435	5	9	0	.357	9th	Harry Rabenhorst
1942	9	9	0	.500	7	5	0	.583	4th	Harry Rabenhorst
1943	13	8	0	.619	11	3	0	.786	1st	A.L. Swanson
1944 1945	4	8	0	.333		Gam Gam				A.L. Swanson A.L. Swanson
1945	12	7 5	0	.611 .706				.786	1.04	
1940	10	9	1	.526	11 4	3 7	0	.766	1st 10th	Harry Rabenhorst Harry Rabenhorst
1948	7	14	1	.341	4	10	0	.384	9th	Harry Rabenhorst
1949	6	11	0	.353	5	9	0	.357	9th	Harry Rabenhorst
1950	5	9	1	.367	2	7	1	.250	11th	Harry Rabenhorst
1951	10	6	0	.625	6	6	0	.500	5th	Harry Rabenhorst
1952	9	11	0	.450	7	9	0	.438	7th	Harry Rabenhorst
1953	8	10	0	.444	7	8	0	.476	7th	Harry Rabenhorst
1954	8	11	0	.421	5	10	0	.333	10th	Harry Rabenhorst
1955	6	17	0	.261	4	11	0	.267	10th	Harry Rabenhorst
1956	9	11	0	.450	7	9	0	.438	7th	Harry Rabenhorst
1957	8	11	0	.421	6	8	0	.428	8th	Ray Didier
1958 1959	14 16	11 17	0	.560 .485	9 7	6 9	0	.650 .469	4th 3rd	Ray Didier Ray Didier
1737	10	17	U	.400	1	1	U	.407	JIU	Nay Diulei

		OVERA						/	SEC	
SEASON		L	Т	PCT.	W	L	Т	PCT.	FINISH	COACH
1960	15	14	0	.510	6	9	0	.400	4th	Ray Didier
1961	20	5	0	.800	11	4*	0	.733	1st	Ray Didier
1962	15	11	1	.574	8	7	1	.533	2nd	Ray Didier
963	16	10	0	.615	9	7	0	.563	2nd	Ray Didier
1964	11	11	1	.500	5	7	0	.417	4th	Jim Waldrop
1965	6	13	0	.316	4	11	0	.267	5th	Jim Waldrop
1966	9	14	0	.391	4	12	0	.250	5th	Jim Smith
1967	17	13	0	.567	9	8 **	0	.529	1st	Jim Smith
		14	0		10	8 ***	0			
1968	20			.588				.556	1st	Jim Smith
1969	11	24	0	.314	4	13	0	.235	4th	Jim Smith
1970	16	19	0	.457	5	11	0	.313	3rd	Jim Smith
1971	20	16	0	.528	10	8	0	.556	2nd	Jim Smith
1972	21	21	0	.500	7	11	0	.389	2nd	Jim Smith
1973	18	13	0	.581	6	7	0	.462	2nd 2nd	Jim Smith
1974	18	17	0	.514	7	10	0	.412	4th	Jim Smith
1975	40	16	0	.714	19	3@	0	.864	1st	Jim Smith
1976	19	23	0	.452	11	12	0	.478	3rd	Jim Smith
1977	17	27	0	.386	4	15	0	.211	5th	Jim Smith
1978	12	34	0	.282	6	18	0	.333	5th	Jim Smith
1979	34	20	0	.630	13	7	0	.650	2nd	Jack Lamabe
1000	22	10	0	F/0	<u>,</u>	•	0	/ 114	/4h	lask berieks
1980	23	19	0	.548	8	9	0	.471	4th	Jack Lamabe
1981	23	30	0	.434	7	14	0	.333	4th	Jack Lamabe
1982	26	25	0	.509	9	13	0	.409	4th	Jack Lamabe
1983	28	21	0	.571	9	12	0.	429	4th	Jack Lamabe
1984	32	23	0	.581	12	12	0	.500	3rd	Skip Bertman
1985	41	18	0	.694	17	7	0	.708	1st	Skip Bertman
1986	55	14	0	.797	22	5	0	.815	1st	Skip Bertman
1987	49	19	0	.721	12	10	0	.545	5th	
										Skip Bertman
1988	39	21	0	.650	16	11	0	.593	5th	Skip Bertman
989	55	17	0	.764	18	9	0	.666	2nd	Skip Bertman
1990	54	19	0	.740	20	7	0	.741	1st	Skip Bertman
1991	55	18	0	.753	19	7	0	.731	1st	Skip Bertman
1992	50	16	0	.758	18	6	0	.750	1st	Skip Bertman
1993	53	17	1	.754	18	8	1	.685	1st	
										Skip Bertman
1994	46	20	0	.697	21	6	0	.777	2nd	Skip Bertman
1995	47	18	0	.723	17	12	0	.586	5th	Skip Bertman
1996	52	15	0	.776	20	10	0	.667	1st	Skip Bertman
1997	57	13	0	.814	22	7	0	.759	1st	Skip Bertman
1998	48	19	0	.716	21	9	0	.700	2nd	Skip Bertman
1999	41	24	1	.629	18	11	1	.617	3rd	Skip Bertman
2000	52	17	0	.754	19	10	0	.655	2nd	Skip Bertman
2001	44	22	1	.664	18	12	0	.600	2nd	Skip Bertman
2002	44	22	0	.667	19	10	0	.655	4th	Smoke Laval
2003	45	22	1	.669	20	9	1	.683	1st	Smoke Laval
2004	46	19	0	.708	18	12	0	.600	3rd	Smoke Laval
2005	40	22	0	.645	18	12	0	.600	3rd	Smoke Laval
2006	35	24	0	.593	13	17	0	.433	8th	Smoke Laval
2007	29	26	1	.575	12	17	1	.433	10th	Paul Mainieri
								.617		
2008	49 56	19 17	1 0	.717 .767	18 20	11 10	1 0	.617	2nd 1st	Paul Mainieri Paul Mainieri
		••	5				•			
2010	41	22	0	.651	14	16	0	.467	8th	Paul Mainieri
2011	36	20	0	.643	13	17	0	.433	9th	Paul Mainieri
2012	47	18	0	.723	19	11	0	.633	1st	Paul Mainieri
2013	57	11	0	.838	23	7	0	.767	2nd	Paul Mainieri
2014	46	16	1	.738	17	11	1	.607	3rd	Paul Mainieri
2015	54	12	0	.818	21	8	0	.724	1st	Paul Mainieri
2016	45	21	0	.682	19	11	0	.633	5th	Paul Mainieri
2017	52	20	0	.722	21	9	0	.700	1st	Paul Mainieri

* - won two-game playoff over Auburn to claim 1961 SEC title ** - lost to Ole Miss 6-2 in single-game playoff for 1967 SEC Western Division title

*** - lost to Alabama 6-4 in single-game playoff for 1968 SEC Western Division title

@ - won two-game playoff over Georgia to claim 1975 SEC title

Note: SEC Western Division finishes are listed from 1959-1985.

2018 BASEBALL OFFICIAL YEARBOOK

## All-Time Coaching Records



Harry Rabenhorst 1927-42; 1946-56



**Ray Didier** 1957-63



**Jim Smith** 1966-78



Jack Lamabe 1979-83



Skip Bertman 1984-2001



Smoke Laval 2002-2006



Paul Mainieri 2007-Present

YEARS	COACH	SEASONS	GAMES	WON	LOST	TIED	PCT.	
1893	E.B. Young	1	1	1	0	0	1.000	
1895	No Coach	1	4	0	3	1	.125	
1897	E.A. Scott	1	6	3	3	0	.500	
1898	A.W. Jeardeau	1	5	2	3	0	.400	
1899	C.V. Cusachs	1	11	5	5	1	.500	
1900-01	L.P. Piper	2	15	8	6	1	.567	
1902-03	W.S. Borland	2	22	10	11	1	.477	
1905-06	D.A. Killian	2	23	14	9	0	.609	
1907	J. Phillips	1	18	11	7	0	.611	
1908-09	E.R. Wingard	2	39	16	22	1	.423	
1910-11	J.W. Mayhew	2	31	15	16	0	.484	
1912-13	Bob Pender	2	32	15	17	0	.469	
1914-21	Doc Stroud	8	138	75	58	5	.562	
1922-23	Branch Bocock	2	32	15	15	2	.500	
1924	Moon Ducote	1	13	4	9	0	.308	
1925-26	Mike Donahue	2	33	15	15	3	.500	
1927-42/46-56	Harry Rabenhorst	27	475	228	240	7	.487	
1943-45	A.L. Swanson	3	51	28	23	0	.549	
1957-63	Ray Didier	7	184	104	79	1	.568	
1964-65	Jim Waldrop	2	42	17	24	1	.417	
1966-78	Jim Smith	13	489	238	251	0	.487	
1979-83	Jack Lamabe	5	249	134	115	0	.538	
1984-2001	Skip Bertman	18	1,203	870	330	3	.724	
2002-2006	Smoke Laval	5	320	210	109	1	.658	
2007-present	Paul Mainieri	11	717	512	202	3	.716	
TOTALS	25 COACHES	122	4,153	2,550	1,572	31	.618	



## All-Time Series Records

	FIRST	LAST	TOTAL		
TEAM	GAME	GAME	GAMES	W-L-T	PCT.
Air Force	2012	2017	4	4-0-0	1.000
Alabama Alabama-Birmingham	1906 1982	2017 2005	369 7	170-196-3 5-2-0	.465
Alcorn State	2010	2015	7	7-0-0	1.000
Appalachian State Army	2012	2012 2017	3 4	1-2-0 4-0-0	.333 1.000
Arkansas	1960	2017	101	70-31-0	.693
Arkansas-Little Rock	2005	2005	3	3-0-0	1.000
Arkansas State Arizona State	1993 2000	1994 2005	6 8	5-1-0 6-1-1	.833 .813
Auburn	1907	2017	174	102-72-0	.586
Austin Peay Ball State	1996 2016	1996 2016	1 3	1-0-0 2-1-0	1.000
Baylor	1916	2018	13	10-3-0	.769
Bellarmine	1981	1981	1	1-0-0	1.000
Binghamton Birmingham-Southern	2010 2002	2010 2002	1 3	1-0-0 3-0-0	1.000
Boston College	2015	2015	3	3-0-0	1.000
Brown	2010	2013	4	4-0-0	1.000
Bucknell BYU	1908 2013	1908 2013	3	2-1-0 1-1-0	.667
Cal State Fullerton	1987	2015	11	7-4-0	.636
Canisius Centenary	1980 1895	1985 2010	2 42	2-0-0 33-8-1	1.000
Central Florida	1985	2010	20	16-4-0	.778
Central Michigan	1995	1995	2	2-0-0	1.000
Chamberlain Hunt Chicago White Sox	1901 1925	1908 1925	5 1	5-0-0 0-1-0	1.000
Cincinnati	2016	2016	3	3-0-0	1.000
The Citadel	1990	1990	2	2-0-0	1.000
Cleveland State	1983 1897	1983 1897	1 3	1-0-0 1-2-0	1.000 .333
Clinton Military Academy Coast Guard	1972	1973	3	3-0-0	1.000
Coastal Carolina	2016	2016	2	0-2-0	.000
Colgate College of Charleston	1975	1975	4	4-0-0 1-0-0	1.000
Connecticut A&M	1908	1908	1	0-1-0	.000
Cornell	1981	1981	1	1-0-0	1.000
Cumberland Dartmouth	1903 2012	1903 2012	2 3	1-1-0 3-0-0	.500
Dayton	1996	1996	2	1-1-0	.500
Delta State	1966	1966	2	1-1-0	.500
DePaul Drake	1931 1974	1961 1974	2	2-0-0 4-1-0	1.000
Duke	1997	1997	1	1-0-0	1.000
Duquesne	1996	2008	8	8-0-0	1.000
East Carolina Evansville	1999 1990	1999 1990	3	2-1-0 1-0-0	.667
Florida	1971	2017	111	61-49-1	.554
Florida Southern	1955	1955	2	1-1-0	.500
Florida State Fordham	1955 2016	2017 2016	18 3	9-9-0 3-0-0	.500
Fresno State	1991	1994	2	2-0-0	1.000
George Washington	1989 1975	1992	3 92	2-1-0	.667
Georgia Georgia Southern	1975	2017 1992	92	67-22-3 1-0-0	.745 1.000
Georgia Tech	1990	1996	3	3-0-0	1.000
Gettysburg Grambling State	1908 2009	1908 2017	1 7	0-1-0 7-0-0	.000 1.000
Harvard	2009	2009	2	2-0-0	1.000
Hattiesburg Normal	1921	1921	1	0-1-0	.000
Hofstra Holy Cross	2017 2011	2017 2011	1 3	1-0-0 3-0-0	1.000
Houston	1975	2011	45	20-25-0	.444
Illinois	1915	2009	22	11-9-2	.545
Illinois-Chicago Illinois State	1981 1966	1982 1980	6 13	6-0-0 8-5-0	1.000
Illinois Wesleyan	1947	1974	5	3-2-0	.600
Indiana	1926	2008	5	3-1-1	.700
Indiana State Iowa	1993 1925	1993 1947	2 7	2-0-0 2-3-2	1.000
Jackson State	1985	2013	5	5-0-0	1.000
Jacksonville	1981	1981 2004	3	1-2-0	.333
Jacksonville State Jefferson College	2004 1905	1921	3 18	3-0-0 15-2-1	1.000
Jefferson Military Academy	1899	1909	22	11-10-1	.523
Kansas Kansas State	1990 1967	2015 2001	12 19	7-5-0 11-8-0	.583 .579
Kent	1993	1993	1	0-1-0	.000
Kentucky	1975	2017	79	49-29-1	.627
Lafayette Lamar	1908 1984	1908 2017	1 12	0-1-0 6-6-0	1.000 .500
Lehigh	2015	2015	1	1-0-0	1.000
Lipscomb	2007	2007	3	1-2-0	.333
Long Beach State Louisiana College	1989 1914	2003 2017	11 23	7-4-0 21-2-0	.636 .913
Louisiana-Lafayette	1912	2017	79	55-24-0	.696
Louisiana-Monroe	1959	2012	47	39-8-0	.830
Louisiana Normal Louisiana Tech	1926 1902	1928 2016	4 59	3-1-0 41-18-0	.750 .695
Louisville	1979	1979	1	1-0-0	1.000
Loyola (New Orleans)	1915	2003	55	32-22-1	.591
Loyola-Marymount LSU-Shreveport	1986 1998	1986 1998	1	0-1-0 1-0-0	.000 1.000
Luther College	1939	1939	1	1-0-0	1.000
Maine	1986	1995	7	6-1-0	.857
MacMurray McNeese State	1965 1983	1965 2017	1 40	1-0-0 29-11-0	1.000 .725
Marion	1907	1907	3	1-2-0	.333
Marist	2005	2005	1	1-0-0	1.000
Maryland Memphis	2013 1964	2017 1975	6 11	6-0-0 9-2-0	1.000
Mercer	1988	2002	9	9-0-0	1.000
Miami (Fla.) Michigan	1975 1993	2004 2012	14 5	5-9-0 5-0-0	.357 1.000
Michigan	1773	2012	5	J-0-0	1.000

GAME	FIRST GAMES	LAST W-L-T	TOTATE	AM	GAME
GAME Michigan State	<b>GAMES</b> 1975	W-L-I 2008	4	3-1-0	.750
Middle Tennessee State	1980	1980	1	0-1-0	.000
Millsaps	1915	1920	5	5-0-0	1.000
Minnesota	1931	2009	18	15-3-0	.833
Mississippi Mississippi	1906 1901	2017 1937	323 38	175-148-0	.542
Mississippi College	1901 1905	1937 2017	38	20-17-1 184-203-1	.526 .476
Mississippi State Mississippi Valley State	2007	2017	4	4-0-0	1.000
Missouri	1986	2017	12	12-0-0	1.000
Murray State	1975	1975	1	1-0-0	1.000
Navy	1978	1983	12	9-3-0	.750
Nebraska	2015	2015	1	1-0-0	1.000
New Mexico	1993	1993	3	3-0-0	1.000
New Orleans	1976	2017	95	59-36-0	.621
Nevada-Las Vegas	1989	1996	9 76	8-1-0 54-22-0	.889
Nicholls State North Carolina	1968 1990	2017 2013	5	2-3-0	.711 .400
North Carolina-Greensboro	1997	1997	1	1-0-0	1.000
North Carolina State	1997	1997	1	1-0-0	1.000
North Carolina-Wilmington	2003	2015	3	3-0-0	1.000
North Florida	2006	2006	3	2-1-0	.667
North Texas	1985	1985	3	3-0-0	1.000
Northeastern	2003	2003	1	1-0-0	1.000
Northern Illinois Northwestern	1939	1970 1976	17 10	12-5-0	.706
Northwestern State	1937 1937	2017	68	6-3-1 57-11-0	.600
Northwestern State	1937	2017	7	4-3-0	.030
Ohio	1920	1999	3	3-0-0	1.000
Ohio State	1976	1992	3	1-2-0	.333
Oklahoma	1959	2013	12	8-4-0	.667
Oklahoma State	1973	1991	7	2-5-0	.286
Oral Roberts	1987	1989	3	3-0-0	1.000
Oregon State	2012	2017	5	4-1-0	.800
Pennsylvania Pennsylvania Normal	1908 1908	1908 1908	1	0-1-0 1-0-0	.000 1.000
Pennsylvania Normal Pensacola Naval Air	1908	1908	4	1-0-0	.250
Pepperdine	2010	2010	2	2-0-0	1.000
Princeton	1976	2015	9	7-2-0	.777
Providence	1992	1992	1	1-0-0	1.000
Purdue	1935	2014	7	7-0-0	1.000
Rice	1914	2017	29	17-12-0	.586
Rockhill College	1908	1908	1	1-0-0	1.000
Sacramento State	2016	2016	3	2-1-0	.667
Sacred Heart Saint Charles College	2011 1914	2014 1917	4	3-0-0 4-0-0	1.000 1.000
Saint John's	1914	1917	2	2-0-0	1.000
Saint John s Saint Louis	1989	1989	3	3-0-0	1.000
Saint Mary's	2007	2007	3	3-0-0	1.000
Saint Stanislaus	1920	1923	3	2-0-1	.700
Saint Vincent Academy	1900	1900	1	0-1-0	.000
Sam Houston State	2013	2013	1	1-0-0	1.000
South Alabama	1971	2017	40	15-25-0	.375
South Carolina South Florida	1992 1995	2017 1995	<b>64</b> 3	37-26-1 1-2-0	.586 .333
South Florida Southern Methodist	1995	1995	3	2-0-0	.333
Southeastern Louisiana	1987	2017	86	69-17-0	.802
Southern	1970	2016	53	51-2-0	.962
Southern California	1988	2000	10	7-3-0	.700
Southern Illinois	1952	1983	9	3-6-0	.333
Southern Mississippi	1970	2014	51	38-11-2	.765
Southwest Missouri St.	1984	1984	1	1-0-0	1.000
Southwestern (Texas)	1913	1913	3	2-1-0	.667
Southwestern (Tennessee)	1958	1958	1	1-0-0	1.000
Spring Hill Stanford	1920 1987	1930 2000	12	7-5-0 3-1-0	.583
Stanford Stephen F. Austin	1987	2000	4	3-1-0	1.000
Stetson	2006	2015	9	5-4-0	.555
Stony Brook	2000	2012	3	1-2-0	.333
Temple	2006	2006	3	3-0-0	1.000
Tennessee	1907	2016	78	56-22-0	.718
Tennessee Tech	2006	2006	3	3-0-0	1.000
Texas	1899	2009	32	10-21-1	.328
Texas A&M	1907	2017	43	20-22-1	.477
Texas-Arlington Texas Christian	1987 1967	1987 2017	2 10	2-0-0 6-4-0	1.000 .600
Texas Confistion Texas Southern	2008	2017	3	3-0-0	1.000
Texas State	2008	2017	3	3-0-0	1.000
Texas Tech	2017	2017	1	0-1-0	.000
Toledo	2014	2014	1	1-0-0	1.000
Tulane	1893	2017	313	180-130-3	.580
UC Irvine	2008	2010	5	3-2-0	.600
UCLA	1988	2013	5	3-2-0	.600
Utah Valley Vanderhilt	2016	2016	1 99	1-0-0	1.000
<b>Vanderbilt</b> Villanova	1954 2009	2016 2009	3	57-41-0 3-0-0	.576 1.000
Villanova Virginia	2009	2009	4	4-0-0	1.000
Virginia Commonwealth	1997	2007	6	5-1-0	.833
Virginia Tech	2014	2014	1	1-0-0	1.000
Wake Forest	2011	2011	3	3-0-0	1.000
Washington	2013	2013	3	3-0-0	1.000
West Florida	1982	1982	2	2-0-0	1.000
West Maryland	1908	1908	1	1-0-0	1.000
Western Carolina	1993	1993	1	1-0-0	1.000
Western Illinois	2005	2005	1	1-0-0	1.000
Western Kentucky	1996	1996	3	3-0-0	1.000
Wheaton Wichita State	1959 1987	1959 2017	1 13	1-0-0 9-4-0	1.000
William & Mary	2010	2017	3	3-0-0	1.000
Winthrop	2010	2010	3	3-0-0	1.000
Wisconsin	1975	1981	10	8-2-0	.800
WISCONSIII					
Yale	1908	2014	4	2-2-0	.500

1893 (1-0) • Coach E.B. Young	
Tulane	W, 10-8

#### 1894 • No Games

#### 1895 (0-3-1) • No Coach

Baton Rouge Reds	L, 5-14
Centenary (Jackson)	L, 4-5
Centenary (Jackson)	T, 11-11
Tulane	L, 11-12

#### 1896 • No Games

#### 1897 (3-3) • Coach E.A. Scott

Baton Rouge	W, 17-11
Clinton Mil. Academy	W, 7-6
Centenary (Jackson)	L, 16-17
at Clinton Mil. Acad.	L, 4-6
Clinton Mil. Acad.	L, 4-6
Tulane	W, 31-8

#### 1898 (2-3) • Coach A. W. Jeardeau

Centenary	W, 17-13
Tulane	L, 15-19
Centenary (Jackson)	L, 4-11
Centenary (Jackson)	W, 28-9
at Tulane	L, 8-13

#### 1899 (5-5-1) • Coach C.V. Cusachs

St. Vincent Academy	W, 10-0
Plaquemine Greys	W, 15-4
Texas	L, 6-8
at Plaquemine Greys	W, 9-8
at Jefferson Mil. Acad.	W, 12-1
at Jefferson Mil Acad.	W, 10-2
at Texas	L, 0-3
at Texas	L, 4-5
at Texas	L, 1-4
Tulane	T, 5-5
at Tulane	L, 5-7

#### 1900 (2-3-1) • Coach L.P. Piper

at Jefferson Mil. Acad.	T, 12-12
at Jefferson Mil. Acad.	L, 2-11
at Tulane	W, 8-7
Tulane	W, 9-5
Tulane	L, 7-10
St. Vincent Academy	L, 10-11

#### 1901 (6-3) • Coach L.P. Piper

L, 6-8
L, 1-14
W, 17-0
W, 2-1
L, 1-6
W, 7-6
W, 9-0
W, 8-4

#### 1902 (6-6-1) • Coach W.S. Borland

Chamberlain Hunt	W, 7-2
Chamberlain Hunt	W, 11-2
at Texas	L, 1-20
Texas (S)	L, 2-5
Texas (S)	T, 1-1
Texas	L, 2-5
Louisiana Tech	W, 5-0
Louisiana Tech	W, 24-0
Baton Rouge	L, 1-5
Plaquemine Greys	W, 7-3
N.O. YMCA	W, 21-0
Jefferson Mil. Acad.	L, 2-3
Jefferson Mil. Acad.	L, 9-10

## 1903 (4-5) • Coach W.S. Borland

St. Louis	L, 1-6
at Jefferson Mil. Acad.	W, 16-13
at Jefferson Mil. Acad.	W, 6-3
Jefferson Mil. Acad.	W, 11-5
Jefferson Mil. Acad.	L, 2-6
Texas	L, 7-8
Cumberland	L, 2-6
Cumberland	W, 14-9
at Donaldsonville	L, 1-9

## 1904 • No Games

#### 1905 (4-6) • Coach D.A. Killian

Baton Rouge	L, 0-14
Baton Rouge	L, 6-7
Baton Rouge	L, 4-7
Jefferson Mil. Acad.	W, 5-2
Jefferson Mil. Acad	L, 3-5
at Tulane	L, 4-5
at Tulane	L, 1-15
Miss. College	W, 12-8
Jefferson College	W, 7-1
Tulane	W, 16-5

#### 1906 (10-3) • Coach D.A. Killian

Alabama	W, 2-0
Alabama	W, 1-0
Alabama	W, 3-2
Tulane	L, 0-4
Tulane	W, 5-1
Texas	L, 0-5
Texas	W, 8-3
Texas	W, 7-3
at Tulane	W, 9-2
at Tulane	L, 4-6
at Jefferson College	W, 11-1
Mississippi	W, 4-2
Mississippi	W, 6-1

#### 1907 (11-8) • Coach J. Phillips

Baton Rouge Reds	L, 5-9
Auburn	L, 0-4
Auburn	L, 3-5
Auburn	W, 4-3
at Mississippi	L, 0-5
at Mississippi	W, 2-0
at Miss. State	W, 3-1
at Miss. State	W, 5-2
at Miss. State	L, 4-7
at Miss. State	W, 8-2
at Alabama	W, 3-1
at Alabama	W, 8-6
at Marion	L, 0-3
at Marion	L, 2-3
at Marion	W, 4-0
Texas A&M	W, 3-2
Tennessee	W, 2-0
Tennessee	W, 12-11

#### 1908 (9-12-1) • Coach E.R. Wingard

Chamberlain Hunt	W, 7-2
Chamberlain Hunt	W, 5-2
at Jefferson Mil. Acad.	L, 2-3
at Jefferson Mil. Acad.	W, 13-2
at Jefferson Mil. Acad	L, 3-7
O'Harrigans	T, 4-4
at Miss. State	L, 1-2
at Miss. State	L, 0-4
at Miss. State	L, 4-7
at Alabama	W, 3-1
at Alabama	L, 1-4
at Rockhill College	W, 3-2

at W. Maryland College	W, 7-2
at Gettysburg	L, 1-5
at Bucknell	L, 1-2
at Yale	L, 1-7
at Connecticut A&M	L, 4-5
at Lafayette	L, 0-1
at Penn	L, 2-7
at Bucknell	W, 3-2
at Renov	W, 4-3

W, 10-0

#### 1909 (7-10) • Coach E.R. Wingard

at Penn Normal

1707 (/-10) • COACH E.R. W	
Miss. State	W, 7-4
Miss. State	L, 7-10
Miss. State	W, 7-3
Miss. State	W, 3-0
Miss. State	L, 1-4
Miss. State	L, 0-1
at Jefferson Mil. Acad.	L, 1-5
at Jefferson Mil. Acad.	W, 2-1
at Jefferson Mil. Acad.	L, 5-6
at Mississippi	L, 1-7
at Mississippi	Loss
at Mississippi	W, 5-3
at Miss. College	L, 1-4
at Miss. College	L, 0-3
at Miss. College	L, 2-3
Nashville U.	W, 9-3
Nashville U.	W, 2-0
1910 (7-9) • Coach J.W. Ma	
Miss. College	W, 5-2
Miss. College Miss. College	W, 5-2 L, 3-7
Miss. College Miss. College Miss. College	W, 5-2 L, 3-7 L, 2-5
Miss. College Miss. College Miss. College at Mississippi	W, 5-2 L, 3-7 L, 2-5 W, 2-1
Miss. College Miss. College Miss. College at Mississippi at Mississippi	W, 5-2 L, 3-7 L, 2-5 W, 2-1 L, 5-8
Miss. College Miss. College at Mississippi at Mississippi at Mississippi at Mississippi	W, 5-2 L, 3-7 L, 2-5 W, 2-1 L, 5-8 W, 3-1
Miss. College Miss. College at Mississippi at Mississippi at Mississippi at Union	W, 5-2 L, 3-7 L, 2-5 W, 2-1 L, 5-8 W, 3-1 L, 1-2
Miss. College Miss. College at Mississippi at Mississippi at Mississippi at Union at Union	W, 5-2 L, 3-7 L, 2-5 W, 2-1 L, 5-8 W, 3-1 L, 1-2 W, 3-0
Miss. College Miss. College at Mississippi at Mississippi at Mississippi at Union at Union at Centenary	W, 5-2 L, 3-7 L, 2-5 W, 2-1 L, 5-8 W, 3-1 L, 1-2 W, 3-0 W, 16-4
Miss. College Miss. College at Mississippi at Mississippi at Mississippi at Union at Union at Centenary at Centenary	W, 5-2 L, 3-7 L, 2-5 W, 2-1 L, 5-8 W, 3-1 L, 1-2 W, 3-0 W, 16-4 W, 5-0
Miss. College Miss. College at Mississippi at Mississippi at Mississippi at Union at Union at Centenary at Centenary at Centenary	W, 5-2 L, 3-7 L, 2-5 W, 2-1 L, 5-8 W, 3-1 L, 1-2 W, 3-0 W, 16-4 W, 5-0 L, 2-13
Miss. College Miss. College at Mississippi at Mississippi at Mississippi at Union at Union at Centenary at Centenary at Centenary at Louisiana Tech	W, 5-2 L, 3-7 L, 2-5 W, 2-1 L, 5-8 W, 3-1 L, 1-2 W, 3-0 W, 16-4 W, 5-0 L, 2-13 L, 0-1
Miss. College Miss. College at Mississippi at Mississippi at Mississippi at Union at Union at Centenary at Centenary at Centenary at Louisiana Tech at Louisiana Tech	W, 5-2           L, 3-7           L, 2-5           W, 2-1           L, 5-8           W, 3-1           L, 1-2           W, 3-0           W, 16-4           W, 5-0           L, 2-13           L, 0-1           L, 0-2
Miss. College Miss. College at Mississippi at Mississippi at Mississippi at Union at Union at Centenary at Centenary at Centenary at Louisiana Tech at Louisiana Tech at Louisiana Tech	W, 5-2           L, 3-7           L, 2-5           W, 2-1           L, 5-8           W, 3-1           L, 1-2           W, 3-0           W, 16-4           W, 5-0           L, 2-13           L, 0-1           L, 0-2           W, 5-2
Miss. College Miss. College at Mississippi at Mississippi at Mississippi at Union at Union at Centenary at Centenary at Centenary at Louisiana Tech at Louisiana Tech	W, 5-2           L, 3-7           L, 2-5           W, 2-1           L, 5-8           W, 3-1           L, 1-2           W, 3-0           W, 16-4           W, 5-0           L, 2-13           L, 0-1           L, 0-2

#### 1911 (8-7) • Coach J.W. Mayhew

Tulane	W, 3-2
Tulane	L, 5-6
Miss. College	L, 3-8
Miss. College	W, 8-2
Miss. College	W, 5-3
Mississippi	W, 5-4
Mississippi	W, 11-6
Mississippi	W, 4-2
at Tulane	L, 3-5
at Tulane	L, 2-3
Miss. College	L, 0-3
Miss. College	W, 4-0
at Miss. State	L, 0-1
at Miss. State	W, 2-1
at Miss. State	L, 0-5

## 1912 (8-6) • Coach Bob Pender

SW Louisiana	W, 8-4
SW Louisiana	W, 19-2
Miss. College	L, 4-6
Miss. College	W, 11-1
Cleveland (NL)	L, 0-13
at Tulane	L, 1-5
at Tulane	W, 6-3

at Miss. College	W, 5-4
at Miss. State	L, 5-6
at Miss. State	L, 3-5
at Miss. State	L, 0-2
Tulane	W, 5-3
Tulane	W, 9-6
U.S.S. Nebraska	W, 2-1

#### 1913 (7-11) • Coach Bob Pender

Jefferson College	W, 7-1
Detroit (AL)	L, 0-17
Detroit (AL)	L, 5-13
SW Louisiana	W, 4-3
SW Louisiana	W, 8-4
Tulane	W, 4-2
Tulane	W, 12-2
at Texas	L, 6-13
at Texas	L, 3-10
at Southwestern (Texas)	W, 9-3
at Southwestern (Texas)	L, 1-10
at Texas A&M	L, 9-11
Miss. State	L, 2-10
Miss. State	L, 4-7
Miss. State	L, 7-1
at Tulane	L, 0-2
Tulane	L, 3-4
Southwestern (Texas)	W, 8-6

#### 1914 (4-10) • Coach Doc Stroud

SW Louisiana	W, 6-5
Mississippi	L, 1-3
Mississippi	Loss
La. College	W, 18-2
Tulane	L, 0-3
Tulane	L, 5-13
at Natalbany Reds	L, 2-7
at Rice	L, 3-5
at Rice	L, 6-9
at Texas	L, 2-4
at Texas	L, 0-5
at SW Louisiana	L, 0-10
at St. Charles College	W, 5-1
Tulane	W, 5-4

#### 1915 (10-9-1) • Coach Doc Stroud

Detroit (AL)	L, 3-9
Loyola	W, 10-2
Loyola	W, 12-1
Jefferson College	W, 7-6
Jefferson College	T, 3-3
SW Louisiana	W, 7-1
SW Louisiana	L, 4-9
Donaldsonville	W, 8-3
at Millsaps	W, 6-5
Tulane	W, 6-5
Tulane	W, 19-1
at Mississippi	L, 1-3
at Mississippi	W, 3-2
at Miss. State	L, 1-2
at Miss. State	L, 1-4
at Alabama	L, 4-10
at Alabama	L, 2-9
at Miss. College	W, 6-4
at Tulane	L, 1-2
at Tulane	L, 0-7

#### 1916 (15-8) • Coach Doc Stroud

Jefferson College	L, 1-2
Jefferson College	W, 7-4
Millsaps	W, 18-2
Miss. College	W, 3-2
Miss. College	W, 13-2
New York (NL)	L, 1-4

Illinois	W, 1-0
Illinois	W, 4-3
at SW Louisiana	W, 1-0
at St. Charles College	W, 14-4
at Rice	W, 3-0
at Rice	W, 1-0
at Texas A&M	L, 0-1
at Texas A&M	L, 3-6
at Baylor	W, 4-1
at Baylor	L, 8-11
Alabama	L, 8-9
Alabama	L, 2-3
Tulane	W, 2-0
Tulane	W, 14-8
Tulane	W, 16-1
Tulane	L, 2-6
Bogalusa (Pro)	W, 6-2

#### 1917 (7-4-2) • Coach Doc Stroud

at Jefferson College	L, 1-2
St. Charles College	W, 6-0
St. Charles College	W, 5-2
Texas A&M	T, 3-3
at Texas A&M	L, 3-6
at Jefferson College	W, 7-1
Jefferson College	W, 4-3
Illinois	W, 1-0
Illinois	W, 3-1
at Miss. State	T, 0-0
at Miss. State	L, 2-5
at Alabama	L, 2-12
at Alabama	W, 13-2

#### 1918 (8-4) • Coach Doc Stroud

Jefferson College	W, 5-0
at Jefferson College	W, 7-0
at Jefferson College	W, 15-8
U.S.N.R. (N.O.)	L, 1-4
Miss. State	L, 1-2
Miss. State	W, 11-5
at Alabama	L, 0-2
at Alabama	W, 5-2
at Miss. State	W, 1-0
at Miss. State	W, 1-0
at Alabama	L, 2-4
at Alabama	W, 1-0

#### 1919 (12-4) • Coach Doc Stroud

Jefferson College	W, 2-1
Jefferson College	W, 9-0
La. College	W, 9-0
La. College	W, 8-0
K. of C. (B.R.)	W, 8-1
SW Louisiana	W, 10-3
SW Louisiana	W, 12-0
Miss. College	W, 17-0
Miss. College	W, 8-2
Stanocolas (B.R.)	W, 7-3
at Tulane	L, 1-5
at Miss. College	W, 9-5
at Miss. State	L, 0-5
at Alabama	L, 1-2
at Alabama	L, 0-9
Tulane	W, 7-1

#### 1920 (10-8-1) • Coach Doc Stroud

U.S. Marine (3rd Div.)	L, 1-8
Jefferson College	W, 5-2
Jefferson College	L, 2-5
at Millsaps	W, 9-0
at Mississippi	L, 0-2
at Mississippi	L, 4-5
Spring Hill	W, 4-1

Spring Hill	W, 5-0
Millsaps	W, 5-1
Millsaps	W, 3-2
Alabama	L, 1-6
Alabama	L, 4-5
at Miss. State	W, 4-2
at Meridian (CSL)	W, 11-4
at Alabama	L, 0-4
at Alabama	L, 1-4
La. Tech	W, 4-3
La. Tech	W, 4-0
Stanocolas (BR)	T, 2-2

#### 1921 (9-11-1) • Coach Doc Stroud

Jefferson College	W, 10-4
Jefferson College	W, 10-1
Spring Hill	L, 15-16
Indianapolis (Pro)	L, 0-10
Mississippi	W, 5-4
Mississippi	L, 3-4
Miss. State	L, 0-1
Miss. State	L, 0-6
Miss. College	W, 4-1
Miss. College	W, 5-2
Hattiesburg Normal	L, 2-3
Alabama	L, 0-4
Alabama	W, 5-4
Miss. College	T, 3-3
Miss. College	W, 4-2
Miss. College	L, 0-1
Miss. College	L, 0-2
Spring Hill	W, 11-0
Spring Hill	L, 1-3
Stanocolas (B.R.)	W, 12-1
Stanocolas (B.R.)	L, 3-8

## 1922 (7-6) • Coach Branch Bocock

Miss. College	L, 1-7
Miss. State	L, 5-9
Miss. State	W, 5-4
New Orleans (S.L.)	L, 0-15
at Loyola N.O.	W, 12-5
at Loyola N.O.	L, 1-4
Mississippi	W, 8-3
Mississippi	W, 4-1
Texas	L, 3-5
Texas	W, 9-8
at Miss. College	W, 4-1
at Miss. College	L, 3-4
at Alabama	W, 8-6

## 1923 (8-9-2) • Coach Branch Bocock

Mississippi	L, 1-2
Mississippi	W, 3-2
at Miss. College	W, 4-3
at Miss. College	L, 3-8
at Miss. State	L, 2-8
at Miss. State	L, 1-2
Illinois	L, 3-13
Illinois	T, 6-6
Spring Hill	W, 4-1
Alabama	L, 6-9
Alabama	L, 4-5
at Tulane	W, 4-2
at Tulane	L, 3-6
at Spring Hill	L, 0-6
at Spring Hill	W, 12-6
at St. Stanislaus	W, 5-2
at St. Stanislaus	W, 13-7
Tulane	W, 6-5
Tulane	Т, 6-6

1924 (4-9) • Coach Moon Ducote	
at SW Louisiana	W, 11-1
at SW Louisiana	W, 9-4
Miss. State	L, 5-14
Spring Hill	W, 5-3
Spring Hill	L, 3-13
Illinois	L, 4-8
Illinois	L, 5-6
Miss. College	L, 2-3
Miss. College	L, 4-6
Tulane	L, 3-7
Tulane	W, 4-3
at Tulane	L, 4-8
at Tulane	L, 1-2

#### 1925 (5-9-2) • Coach Mike Donahue

Stanocolas	W, 5-2
SW Louisiana	L, 4-9
Stanocolas	W, 7-2
Stanocolas	T, 9-9
Chicago (AL)	L, 7-17
lowa	L, 3-4
lowa	T, 4-4
at Tulane	L, 5-6
at Tulane	L, 6-7
Tulane	W, 7-4
Tulane	W, 14-7
at Miss. State	L, 4-10
at Miss. State	L, 6-17
at La. Tech	L, 3-6
at La. Tech	W, 27-6
at La. Tech	L, 2-7

#### 1926 (10-6-1) • Coach Mike Donahue

B.R. YMCA	W, 6-0
Miss. State	L, 4-12
Indiana	W, 17-11
Indiana	T, 3-3
at SW Louisiana	W, 9-2
at Miss. State	L, 3-1
at Miss. State	W, 9-7
at Mississippi	L, 2-5
at Mississippi	L, 2-5
Tulane	W, 2-0
at Tulane	L, 2-4
at Tulane	W, 4-2
at La. Normal	W, 3-2
at La. Normal	W, 6-3
La. Tech	W, 9-3
La. Tech	L, 1-4
La. Tech	W, 1-0

## 1927 (8-6) • Coach Harry Rabenhorst

SW LOUISIANA	VV, O-U
SW Louisiana	W, 3-2
at La. Tech	W, 7-2
at Centenary	L, 2-6
at Centenary	L, 3-5
at Loyola N.O.	W, 11-4
at Loyola N.O.	L, 7-9
Loyola N.O.	W, 5-0
Loyola N.O.	W, 11-5
Alabama	L, 1-6
Alabama	L, 1-2
Stanocolas	L, 5-6
Tulane	W, 7-1
Tulane	W, 4-0

## 1928 (7-11) • Coach Harry Rabenhorst

Stanocolas	L, 2-3
Stanocolas	W, 6-4
lowa	L, 1-13
lowa	L, 0-3

## **All-Time Results**

Notre Dame	L, 3-5
at Tulane	L, 4-7
at Alabama	W, 1-0
at Alabama	L, 3-7
Miss. State	W, 1-0
Miss. State	L, 0-12
at Loyola N.O.	W, 12-4
at Loyola N.O.	W, 9-8
Tulane	W, 7-6
Tulane	L, 3-6
La. Normal	W, 13-0
La. Normal	L, 2-10
Louisiana Tech	L, 13-14
Louisiana Tech	L, 3-7

#### 1929 (3-6) • Coach Harry Rabenhorst

Illinois	L, 4-7
Illinois	W, 9-6
Alabama	L, 2-9
Alabama	L, 0-1
Mississippi	L, 0-7
at Tulane	W, 8-6
at Tulane	L, 0-3
Tulane	L, 6-7
Tulane	W, 5-4

#### 1930 (6-8) • Coach Harry Rabenhorst

Miss. S.C.	W, 6-5
Baton Rouge (CSL)	Loss
at Miss. State	L, 4-8
at Miss. State	L, 4-8
at Alabama	L, 3-18
at Alabama	L, 0-5
at Mississippi	Loss
at Mississippi	Loss
Spring Hill	L, 5-6
Spring Hill	W, 5-4
at Tulane	W, 8-4
at Tulane	W, 12-4
Tulane	W, 12-4
Tulane	W, 10-1

#### 1931 (3-6-1) • Coach Harry Rabenhorst

Minnesota	W, 6-4
Alabama	L, 1-7
Alabama	T, 18-18
Miss. State	W, 7-3
Miss. State	L, 2-8
at Miss. State	W, 2-1
at Alabama	L, 3-13
Baton Rouge (CSL)	L, 6-9
Mississippi	L, 3-5
Mississippi	L, 5-7

#### 1932 (4-7-1) • Coach Harry Rabenhorst

Miss. State	W, 7-6
Miss. State	L, 6-8
at Alabama	L, 0-7
at Alabama	L, 5-28
at Miss. State	L, 0-12
at Miss. State	L, 10-13
Alabama	L, 4-9
Alabama	T, 3-3
Baton Rouge (CSL)	Loss
Tulane	W, 7-1
Tulane	W, 6-2
Tulane	W, 11-10

## 1933 (3-7) • Coach Harry Rabenhorst

Miss. State	L, 0-3
Miss. State	L, 2-9
Louisiana Tech	L, 0-12
Louisiana Tech	W, 11-2

at Miss. State	L, 0-1
at Miss. State	L, 5-17
Baton Rouge (CSL)	L, 0-12
Baton Rouge (CSL)	W, 8-4
at Louisiana Tech	L, 8-9
at Louisiana Tech	L, 2-4

#### 1934 (6-8-1) • Coach Harry Rabenhorst

1934 (6-8-1) • Coach Marry Rabenhorst	
Longview	L, 3-4
Alabama	L, 1-13
Alabama	L, 1-15
Miss. State	L, 2-11
Louisiana Tech	W, 6-0
Louisiana Tech	L, 3-4
Baton Rouge (CSL)	T, 2-2
at Miss. S.C.	W, 10-9
Miss. S.C.	L, 6-25
at Alabama	L, 7-10
at Alabama	L, 8-13
Mississippi	W, 10-6
Mississippi	W, 6-5
at Louisiana Tech	W, 5-0
at Louisiana Tech	W, 6-1

#### 1935 (8-7) • Coach Harry Rabenhorst

Purdue	W, 4-3
Purdue	W, 11-1
Alabama	L, 0-10
Alabama	W, 3-2
at Opelousas (Pro)	L, 1-3
at Alabama	L, 0-6
at Alabama	L, 2-3
at Miss. State	L, 5-15
at Miss. State	L, 5-6
Miss. State	W, 5-2
Miss. State	L, 2-16
Mississippi	W, 1-0
Mississippi	W, 5-4
Louisiana Tech	W, 5-4
Louisiana Tech	W, 9-6

#### 1936 (15-4) • Coach Harry Rabenhorst

	i y nubennoi st
Miss. College	W, 11-4
Miss. College	W, 6-5
Minnesota	W, 13-6
Minnesota	W, 12-1
Alabama	W, 6-3
Alabama	L, 5-11
Miss. State	W, 6-0
at Auburn	W, 6-4
at Auburn	W, 16-4
at Lanier H.S.	W, 23-2
at Alabama	L, 8-9
at Alabama	L, 8-10
at Miss. State	L, 3-4
at Miss. State	W, 3-2
at Louisiana Tech	W, 13-1
at Louisiana Tech	W, 6-1
at Monroe All-Stars	W, 8-0
Mississippi	W, 8-1
Mississippi	W. 28-7

#### 1937 (12-14) • Coach Harry Rabenhorst 1 1 10

Southeastern La.	L, 1-10
Miss. College	W, 6-0
Miss. College	W, 7-0
lowa	W, 5-4
lowa	W, 6-4
Miss. State	L, 1-5
Miss. State	L, 4-10
Northwestern Ill.	L, 1-3
Northwestern Ill.	W, 6-5
Alabama	L, 2-15

Alabama	L, 3-13
at Miss. State	L, 4-5
at Miss. State	L, 2-13
at Alabama	L, 1-9
at Alabama	L, 0-15
_ouisiana Tech	W, 6-1
Louisiana Tech	L, 5-9
Tulane	W, 17-13
Tulane	W, 10-5
at Mississippi	L, 0-16
Aississippi	W, 6-3
Mississippi	L, 5-11
at Tulane	W, 11-10
at Tulane	W, 7-6
at Louisiana Tech	L, 4-6
at Louisiana Tech	W, 4-2

#### 1938 (7-8-1) • Coach Harry Rabenhorst

Minnesota	L, 5-6
Essos	L, 2-5
Alabama	L, 6-7
Northwestern Ill.	W, 7-6
Northwestern Ill.	W, 6-4
at Mississippi	T, 0-0
at Alabama	L, 4-5
at Alabama	L, 5-12
at Miss. State	L, 1-4
at Miss. State	W, 8-1
Louisiana Tech	W, 12-7
Louisiana Tech	W, 7-1
Mississippi	L, 3-4
Mississippi	W, 11-5
Tulane	L, 6-8
Tulane	W, 17-7

#### 1939 (22-6) • Coach Harry Rabenhorst **SEC Champions**

NY Giant Yannigens	W, 20-2
Minnesota	W, 7-4
Minnesota	W, 6-3
Minnesota	W, 4-0
Minnesota	W, 6-0
at Abbeville	L, 2-18
Northwestern Ill.	W, 8-5
Northwestern Ill.	L, 2-6
Mississippi	L, 5-8
Mississippi	W, 8-0
Alabama	W, 9-2
Alabama	W, 4-3
N. Illinois Tech	W, 18-6
Miss. State	W, 8-3
Miss. State	W, 4-1
at Alabama	W, 8-7
at Alabama	L, 9-10
at Miss. State	W, 5-4
at Tulane	W, 11-3
at Tulane	W, 10-1
Tulane	W, 16-0
at Essos (Semi-pro)	W, 4-0
at Northwestern Ill.	W, 6-1
at Northwestern Ill.	W, 20-12
at Minnesota	L, 2-9
at Minnesota	L, 2-3
at Minnesota	W, 5-0
at Luther College	W, 4-3

#### 1940 (16-5) • Coach Harry Rabenhorst

W, 5-4
W, 10-1
W, 4-0
W, 7-4
W, 5-1
L, 1-2

Illinois	W, 2-0
Alabama	L, 4-6
Alabama	L, 4-7
Miss. State	W, 7-0
Miss. State	W, 8-2
at Alabama	L, 4-7
at Miss. State	W, 21-5
at Mississippi	W, 6-3
at Mississippi	W, 4-1
Mississippi	W, 3-0
Mississippi	W, 4-0
Tulane	W, 17-1
Tulane	W, 10-1
at Tulane	L, 4-5
at Tulane	W, 9-1
1941 (10-13) • Coach Harry Rabenhorst	
Minnesota	W, 2-1
Minnesota	W, 2-1
Nashville (Pro)	L, 1-5
Illinois	L, 2-7
Illinois	W, 6-5
Miss. State	L, 0-14

Miss. State	W, 10-2
Northwestern Ill.	W, 10-8
lowa	W, 3-2
lowa	L, 2-3
Alabama	W, 7-6
Alabama	W, 10-5
at Alabama	L, 2-3
at Alabama	L, 5-10
Miss. State	L, 1-4
Miss. State	L, 4-5
Tulane	W, 4-0
Tulane	L, 2-7
at Tulane	W, 2-1
at Tulane	L, 1-3
Ole Miss	L, 2-3
Ole Miss	L, 3-4
at Essos (Pro)	L, 3-4
at Essos (Pro) 1942 (9-9) • Coach Harry	
1942 (9-9) • Coach Harry	Rabenhorst
<b>1942 (9-9) • Coach Harry</b> Nashville (Pro)	Rabenhorst L, 3-4
<b>1942 (9-9) • Coach Harry</b> Nashville (Pro) at Essos (Pro)	Rabenhorst L, 3-4 L, 4-5
<b>1942 (9-9) • Coach Harry</b> Nashville (Pro) at Essos (Pro) Nashville (Pro)	Rabenhorst L, 3-4 L, 4-5 W, 11-3
<b>1942 (9-9) • Coach Harry</b> Nashville (Pro) at Essos (Pro) Nashville (Pro) at Pensacola Naval	Rabenhorst L, 3-4 L, 4-5 W, 11-3 L, 4-7
<b>1942 (9-9) • Coach Harry</b> Nashville (Pro) at Essos (Pro) Nashville (Pro) at Pensacola Naval at Pensacola Naval	Rabenhorst L, 3-4 L, 4-5 W, 11-3 L, 4-7 W, 9-6
<b>1942 (9-9) • Coach Harry</b> Nashville (Pro) at Essos (Pro) Nashville (Pro) at Pensacola Naval at Pensacola Naval Miss. State	Rabenhorst L, 3-4 L, 4-5 W, 11-3 L, 4-7 W, 9-6 L, 0-1
<b>1942 (9-9) • Coach Harry</b> Nashville (Pro) at Essos (Pro) Nashville (Pro) at Pensacola Naval at Pensacola Naval Miss. State Miss. State	Rabenhorst L, 3-4 L, 4-5 W, 11-3 L, 4-7 W, 9-6 L, 0-1 W, 3-2
1942 (9-9) • Coach Harry Nashville (Pro) at Essos (Pro) Nashville (Pro) at Pensacola Naval at Pensacola Naval Miss. State Miss. State at Essos (Pro)	Rabenhorst L, 3-4 L, 4-5 W, 11-3 L, 4-7 W, 9-6 L, 0-1 W, 3-2 L, 3-14
<b>1942 (9-9) • Coach Harry</b> Nashville (Pro) at Essos (Pro) Nashville (Pro) at Pensacola Naval at Pensacola Naval Miss. State Miss. State at Essos (Pro) Alabama	Rabenhorst L, 3-4 L, 4-5 W, 11-3 L, 4-7 W, 9-6 L, 0-1 W, 3-2 L, 3-14 L, 3-11
<b>1942 (9-9) • Coach Harry</b> Nashville (Pro) at Essos (Pro) Nashville (Pro) at Pensacola Naval at Pensacola Naval Miss. State Miss. State at Essos (Pro) Alabama Alabama	Rabenhorst L, 3-4 L, 4-5 W, 11-3 L, 4-7 W, 9-6 L, 0-1 W, 3-2 L, 3-14 L, 3-11 L, 3-9
1942 (9-9) • Coach Harry Nashville (Pro) at Essos (Pro) Nashville (Pro) at Pensacola Naval at Pensacola Naval Miss. State Miss. State at Essos (Pro) Alabama at Miss. State	Rabenhorst L, 3-4 L, 4-5 W, 11-3 L, 4-7 W, 9-6 L, 0-1 W, 3-2 L, 3-14 L, 3-11 L, 3-9 W, 4-1

dSIIVILLE (FIU)	L, 3-4
t Essos (Pro)	L, 4-5
lashville (Pro)	W, 11-3
t Pensacola Naval	L, 4-7
t Pensacola Naval	W, 9-6
liss. State	L, 0-1
liss. State	W, 3-2
t Essos (Pro)	L, 3-14
labama	L, 3-11
labama	L, 3-9
t Miss. State	W, 4-1
t Miss. State	L, 3-26
t Tulane	W, 5-4
t Tulane	L, 6-7
ulane	W, 9-2
ulane	W, 13-2
t Mississippi	W, 12-1
t Mississippi	W, 4-1

#### 1943 (13-8) • Coach A.L. Swanson SEC Champions

SEC Champions	
at Camp Livingston	L, 1-4
at Camp Livingston	L, 8-10
at New Orleans Naval	L, 2-3
Miss. State	W, 6-3
Miss. State	W, 4-0
Mississippi	W, 4-1
Mississippi	W, 6-0
at Camp Shelby	W, 15-1
at Alabama	W, 2-1
at Alabama	L, 1-6

at Miss. State	W, 16-5
at Miss. State	L, 5-6
at Mississippi	W, 6-1
at Mississippi	W, 6-4
at Selman Field	W, 11-7
at Camp Livingston	L, 6-10
at Tulane	W, 7-3
at Tulane	W, 7-3
Tulane	W, 5-4
Tulane	L, 3-8
New Orleans Naval	L, 3-11

#### 1944 (4-8) • Coach A.L. Swanson

at Camp Livingston	L, 4-5
at Camp Livingston	L, 1-10
Lake Charles Air Base	W, 4-2
at Selman Field	L, 1-4
at Selman Field	L, 3-10
SW Louisiana	L, 3-6
Hardin Field	L, 0-2
at Tulane	W, 5-3
at Tulane	L, 3-8
at SW Louisiana	W, 9-5
Tulane	W, 3-1
Tulane	L, 0-1

#### 1945 (11-7) • Coach A.L. Swanson

Algiers Naval	W, 10-0
Alexandria Air Base	W, 2-1
Keesler Field	W, 8-4
Selman Field	W, 6-2
Tulane	W, 7-5
Tulane	L, 6-10
Tulane	W, 5-1
Tulane	W, 1-0
Alexandria Air Base	L, 2-6
Alabama	L, 5-11
Alabama	W, 16-9
Miss. State	W, 6-0
Miss. State	W, 14-0
Selman Field	L, 2-18
Camp Shelby	L, 5-6
Keesler Field	L, 3-7
BR All Stars	W, 2-0
BR All Stars	L, 3-7

#### 1946 (12-5) • Coach Harry Rabenhorst SEC Champions

Trout-Goodpine	W, 3-2
Miss. State	W, 21-0
Miss. State	W, 19-1
Mississippi	L, 3-4
Mississippi	L, 5-6
Miss. State	W, 9-6
Miss. State	W, 12-1
Alabama	W, 4-3
Alabama	W, 13-2
Alabama	L, 2-5
Alabama	W, 7-2
Pensacola Naval	L, 2-3
Pensacola Naval	L, 0-7
Tulane	Win
Tulane	Win
Tulane	W, 7-4
Tulane	W, 4-2

## 1947 (10-9-1) • Coach Harry Rabenhorst

W, 16-5
L, 12-13
W, 9-8
W, 6-3
Т, 6-6
L, 1-6

RECORDS

a Т

Т a a

All-Time Results
------------------

W, 4-1

W, 1-0

Tulane

Tulane

Miss. State	L, 5-9
Miss. State	W, 5-4
Illinois Wesleyan	W, 11-8
N. Ill. St. Teachers	W, 21-7
Alabama	L, 2-4
Miss. State	W, 13-3
Miss. State	L, 4-7
Alabama	L, 2-4
Alabama	W, 4-3
Keesler Field	W, 8-0
Tulane	W, 15-3
Tulane	L, 2-9
Tulane	L, 3-5
Tulane	L, 2-7

#### 1948 (7-14-1) • Coach Harry Rabenhorst

Illinois	L, 0-7
Illinois	T, 3-3
Northwestern Ill.	L, 4-5
Keesler Field	W, 17-8
at Houma	W, 14-10
N. Ill. St. Teachers	W, 3-2
Miss. State	L, 3-5
Miss. State	W, 17-16
Alabama	L, 2-5
Alabama	W, 8-7
at Miss. State	L, 2-6
at Miss. State	L, 8-15
at Alabama	L, 0-13
at Alabama	L, 3-5
at Keesler Field	L, 2-6
at Mississippi	W, 6-5
at Mississippi	L, 10-17
at Tulane	L, 8-11
Tulane	L, 4-5
Tulane	L, 4-6
Tulane	W, 7-6
SW Louisiana	L, 6-10

#### 1949 (6-11) • Coach Harry Rabenhorst

Keesler Field	L, 1-5
Illinois Wesleyan	L, 2-8
BR Red Sticks (Pro)	W, 8-7
Miss. State	L, 7-9
Miss. State	L, 7-9
at Alabama	W, 4-0
at Alabama	L, 4-5
at Miss. State	L, 2-7
at Miss. State	L, 4-16
Alabama	L, 6-8
Alabama	L, 0-8
Mississippi	W, 8-2
Mississippi	W, 5-3
Tulane	W, 15-3
Tulane	W, 2-1
at Tulane	L, 4-5
at Tulane	L, 3-4

#### 1950 (5-9-1) • Coach Harry Rabenhorst

Keesler Field	W, 10-2
Miss. State	W, 11-2
Alabama	L, 4-5
Alabama	L, 3-5
Purdue	W, 8-4
Purdue	W, 4-1
at Alabama	L, 3-5
at Alabama	L, 11-15
at Miss. State	W, 4-3
at Miss. State	L, 2-5
at Miss. State	L, 1-7
BR Essos	L, 0-3
at BR Essos	L, 5-10
at Tulane	L, 6-8
at Tulane	T, 2-2

1951 (10-6) • Coach Harry Rabenhorst Illinois W. 3	
	W, 3-2
Illinois	W, 2-1
Illinois Wesleyan	W, 18-6
Alabama	L, 5-8
Alabama	W, 5-1
Auburn	W, 5-2
Auburn	W, 3-0
BR Red Sticks	W, 11-7
at Mississippi	L, 2-8
at Mississippi	L, 1-4
at Miss. State	W, 16-2
Mississippi	W, 6-5
at Tulane	L, 6-17
at Tulane	L, 3-5
Tulane	L, 1-2
Tulane	W, 7-3

#### 1952 (9-11) • Coach Harry Rabenhorst

	/
Southern Illinois	L, 3-7
Crowley Millers	W, 6-5
at Alabama	L, 0-2
at Alabama	L, 2-11
at Auburn	L, 4-5
at Auburn	L, 6-7
Mississippi	W, 6-1
Mississippi	L, 2-9
BR Red Sticks	W, 10-2
at Crowley Millers	L, 8-13
Miss State	W, 4-0
Miss. State	W, 10-9
at Miss. State	W, 7-6
at Miss. State	L, 7-8
at Mississippi	W, 8-5
at Mississippi	W, 6-5
Tulane	W, 4-3
Tulane	L, 8-11
at Tulane	L, 1-3
at Tulane	L, 10-18

#### 1953 (8-10) • Coach Harry Rabenhorst

Auburn	L, 5-6
Auburn	W, 11-7
at Loyola	W, 17-13
Loyola	L, 3-5
Mississippi	W, 10-9
Mississippi	W, 10-6
Miss. State	L, 0-13
Miss. State	L, 1-2
Alabama	W, 10-1
Alabama	W, 11-2
at Mississippi	L, 2-10
at Miss. State	L, 7-16
at Miss. State	W, 11-4
at Tulane	L, 7-8
at Tulane	L, 1-3
Ponchatoula Athletics	L, 11-12
Tulane	W, 10-4
Tulane	L, 7-8

#### 1954 (8-11) • Coach Harry Rabenhorst

SE Louisiana	W, 6-3
Miss. State	L, 6-7
Miss. State	W, 7-4
at Loyola	W, 15-8
at Tulane	L, 0-4
at Tulane	L, 9-14
Cincinnati	L, 4-10
at Miss. State	L, 1-7
at Miss. State	L, 1-2
at Alabama	L, 8-13
at Alabama	W, 9-6
Loyola	W, 6-5

at Mississippi	L, 0-10
Vanderbilt	L, 3-5
Vanderbilt	W, 13-3
Mississippi	W, 6-3
Mississippi	W, 7-0
Tulane	L, 1-5
Tulane	L, 1-3

#### 1955 (6-17) • Coach Harry Rabenhorst

	Rubelliorst
at Shell Oilers	L, 2-5
at Florida State	L, 3-5
at Florida Southern	L, 4-6
at Florida Southern	W, 6-4
Shell Oilers	W, 11-4
Mississippi	L, 2-6
Mississippi	L, 3-16
at Miss. State	W, 9-4
at Miss. State	L, 2-3
at Alabama	L, 2-7
BR Red Sticks	L, 8-12
Loyola	L, 3-10
Alabama	L, 3-10
Alabama	L, 1-3
at Mississippi	L, 3-9
at Mississippi	L, 2-3
Miss. State	L, 0-12
Miss. State	L, 10-13
at Loyola	L, 6-8
Tulane	W, 4-3
Tulane	W, 12-6
at Tulane	L, 7-8
at Tulane	W, 5-3

#### 1956 (9-11) • Coach Harry Rabenhorst

SE Louisiana	L, 7-13
Shell Oilers	W, 6-5
Alabama	W, 1-0
Alabama	L, 1-2
Alabama	L, 5-8
at Mississippi	W, 2-1
at Mississippi	L, 6-8
at Mississippi	L, 0-11
at Centenary	L, 1-2
Tulane	W, 5-4
Tulane	L, 6-8
at Vanderbilt	L, 7-10
at Vanderbilt	W, 14-2
at Vanderbilt	W, 13-4
Mississippi State	W, 3-0
Mississippi State	L, 1-10
Mississippi State	W, 5-2
Loyola	W, 10-4
at Tulane	L, 1-7
at Tulane	L, 8-10

#### 1957 (8-11) • Coach Ray Didier

SE Louisiana	W. 11-2
	,
Alabama	W, 3-2
Alabama	L, 0-2
Mississippi	W, 9-1
Mississippi	L, 0-4
Mississippi	L, 5-6
SE Louisiana	L, 3-11
Shell Oilers	L, 1-6
Loyola	L, 4-12
Tulane	L, 6-8
Vanderbilt	L, 7-8
Vanderbilt	W, 3-1
Vanderbilt	L, 0-2
Centenary	W, 7-5
Mississippi State	L, 1-4
Mississippi State	L, 1-4
Mississippi State	W, 2-0

Southwestern La.	L, 2-8
Southern Illinois	W, 5-4
Southern Illinois	L, 4-5
Southern Illinois	W, 13-10
Mississippi State	L, 2-5
Mississippi State	W, 7-3
Alabama	L, 1-6
Alabama	W, 9-3
N. Illinois	L, 3-5
Southwestern (Memphis)	W, 8-7
Southeastern La.	L, 10-11
Tulane	W, 7-4
Tulane	W, 5-4
Mississippi	L, 1-5
Loyola	W, 6-2
Mississippi	W, 2-1
Mississippi	L, 4-5
Alabama	L, 8-11
Alabama	L, 4-6
Southwestern La.	W, 5-2
Tulane	W, 16-14
Tulane	W, 6-0
Loyola	L, 5-6
Mississippi State	W, 3-1
Mississippi State	W, 7-5
1959 (16-17) • Coach Ray	Didior
1757 (10-17) • COacil Ray Diuler	

1958 (14-11) • Coach Ray Didier

Loyola	W, 14-10
Southwestern	W, 7-0
at Southwestern	L, 4-8
N. Illinois	W, 3-1
S. Illinois	L, 6-11
Northeast La.	L, 0-2
Northeast La.	L, 15-16
Northeast La.	L, 2-7
Northeast La.	W, 6-1
Miss. State (at Monroe, La.)	W, 10-0
Miss. State (at Monroe, La.)	L, 0-7
Northwestern	W, 8-3
Oklahoma	L, 3-4
Wheaton	W, 21-4
Mississippi	L, 0-7
Mississippi	W, 8-5
Mississippi State	L, 6-8
Mississippi State	W, 6-4
Alabama	W, 4-3
Alabama	L, 3-8
Mississippi State	L, 2-3
Mississippi State	L, 3-4
Loyola	W, 5-4
Alabama	W, 5-1
Alabama	W, 9-3
at Mississippi	L, 4-7
at Mississippi	L, 5-9
at Southwestern	L, 1-2
Tulane	L, 7-9
Tulane	W, 6-1
Southwestern	W, 7-5
at Tulane	W, 4-3
at Tulane	L, 2-3

#### 1960 (15-14) • Coach Ray Didier

L, 9-12
W, 9-1
W, 7-5
W, 11-0
W, 5-1
W, 5-4
L, 3-5

Alabama	W, 5-2
at Mississippi State	L, 5-6
at Mississippi State	W, 8-7
at Mississippi	L, 0-7
at Mississippi	L, 2-13
Loyola	L, 1-5
at Southeastern	L, 1-11
Arkansas (at Monroe, La.)	W, 5-1
Miss. State (at Monroe, La.)	W, 6-4
Baylor (at Monroe, La.)	L, 0-3
at Northeast La.	W, 7-6
NW State (at Monroe, La.)	W, 3-2
at Mississippi State	L, 1-2
at Mississippi State	L, 9-10
Arkansas	L, 5-11
Tulane	W, 10-0
at Tulane	W, 10-3
at Southwestern	W, 4-3
Tulane	W, 5-0
Tulane	L, 1-2
at Alabama	L, 5-6
at Alabama	L, 1-7

#### 1961 (20-5) • Coach Ray Didier **SEC Champions**

SEC Champions	
at Loyola	W, 4-3
Northeast La.	W, 10-4
Southwestern La.	W, 13-1
Mississippi State	W, 4-2
Mississippi State	L, 4-8
Mississippi	W, 4-3
Mississippi	W, 2-1
DePauw	W, 5-4
DePauw	W, 10-0
at Mississippi	W, 4-3
at Mississippi	L, 1-6
at Southeastern	W, 13-1
at Tulane	W, 13-3
at Tulane	L, 2-3
at Southwestern La.	W, 7-6
at Mississippi St.	W, 3-2
at Mississippi St.	W, 4-2
at Alabama	W, 16-3
at Alabama	L, 0-5
Loyola	L, 2-4
Alabama	W, 3-1
Tulane	W, 6-3
Tulane	W, 5-3
SEC PLAYOFFS	
at Auburn	W, 4-3
Auburn	W, 6-5

#### 1962 (15-11-1) • Coach Ray Didier

. .

L, 2-3

at Loyola	L, 2-7
at Loyola	L, 1-2
Northwestern U.	W, 5-1
Northern Illinois	W, 10-8
Northern Illinois	W, 3-0
Tulane	W, 4-0
Tulane	L, 3-8
Northeast La.	W, 5-0
Oklahoma	W, 5-4
at Mississippi	W, 3-2
at Mississippi	L, 3-7
at Alabama	L, 1-7
at Alabama	W, 4-0
Mississippi	W, 12-5
Mississippi	W, 7-1
Mississippi State	W, 4-3
Mississippi State	L, 3-5
Alabama	T, 4-4
Alabama	L, 2-3

Loyola	W, 4-3
Loyola	L, 2-6
at Mississippi State	L, 2-3
at Mississippi State	L, 3-4
at Southeastern La.	W, 8-6
Tulane	W, 2-0
Tulane	W, 7-3

#### 1963 (16-10) • Coach Ray Didier

1700 (10 10) · couch huy bh	
Southeastern La.	W, 7-5
Miss. State (at New Orleans)	W, 2-1
at Loyola	W, 6-1
Illinois (at New Orleans)	W, 2-0
at Tulane	W, 2-1
at Tulane	L, 3-4
Northern Illinois	L, 3-5
Alabama	L, 3-14
Alabama	L, 6-13
Mississippi	L, 5-6
Mississippi	L, 3-7
at Mississippi State	W, 6-3
at Mississippi State	W, 4-1
Loyola	L, 1-5
Arkansas	W, 10-5
Arkansas	W, 10-2
at Mississippi	L, 4-5
at Mississippi	W, 10-3
at Alabama	W, 3-2
at Alabama	L, 3-10
at Loyola	L, 5-8
Mississippi State	W, 8-4
Mississippi State	W, 7-3
at Southeastern La.	W, 6-2
Tulane	W, 4-2
Tulane	W, 6-2

#### 1964 (11-11-1) • Coach Jim Waldrop

1704 (11-11-1) • Coach Jim Waturop	
Southeastern La.	W, 7-5
Memphis State	W, 4-2
at Loyola	L, 0-4
Memphis State	W, 3-2
at Loyola	L, 0-7
Tulane	L, 0-3
Tulane	L, 1-3
Northern Illinois	L, 1-7
Northern Illinois	L, 0-5
Notre Dame	W, 9-2
Notre Dame	W, 8-7
Alabama	W, 5-4
Alabama	L, 4-5
Mississippi	L, 3-4
Mississippi	L, 1-3
Mississippi State	L, 5-11
Mississippi State	W, 5-2
at Loyola	T, 5-5
at Alabama	W, 7-3
at Southeastern La.	W, 4-3
at Mississippi State	L, 2-14
at Mississippi State	W, 14-4
at Tulane	W, 7-5

#### 1965 (6-13) • Coach Jim Waldrop

at Loyola	L, 3-4
Northern Illinois	W, 5-4
at Tulane	L, 4-6
at Tulane	L, 1-7
Loyola	L, 1-6
at Mississippi State	L, 2-5
at Alabama	L, 0-4
at Alabama	L, 2-11
Mississippi	L, 5-6
Mississippi	W, 8-5
MacMurray	W, 4-3

Mississippi State	W, 6-0
Mississippi State	L, 0-5
Alabama	L, 0-8
Alabama	L, 2-6
Tulane	W, 2-1
Tulane	W, 3-2
at Mississippi	L, 4-15
at Mississippi	L, 5-7

## 1966 (9-14) • Coach Jim Smith

Delta State	W, 4-2
Delta State	L, 4-6
at Loyola	L, 5-7
Tulane	L, 2-15
Tulane	L, 2-3
at Mississippi	L, 4-6
at Mississippi	L, 4-5
at Mississippi State	L, 2-9
at Mississippi State	L, 0-3
Illinois State	W, 10-3
Mississippi	W, 9-7
Mississippi	L, 2-5
Alabama	W, 2-1
Alabama	L, 0-1
Mississippi State	L, 1-9
Mississippi State	L, 0-1
Florida State	W, 3-2
Florida State	W, 1-0
Loyola	W, 7-0
at Alabama	L, 0-5
at Alabama	L, 1-6
at Tulane	W, 2-0
at Tulane	W, 1-0

#### 1967 (17-13) • Coach Jim Smith

Kansas State

Kansas State

Kansas State

Kansas State	L, 0-1
Kansas State	L, 0-2
Texas Christian	L, 0-8
Texas Christian	W, 3-1
Southern Methodist	W, 5-1
Southern Methodist	W, 7-4
Northern Illinois	W, 6-4
Northern Illinois	W, 3-2
at Loyola	W, 9-0
Loyola	W, 7-0
at Mississippi State	L, 1-3
at Mississippi State	L, 1-3
at Mississippi State	W, 9-8
at Alabama	W, 3-2
at Alabama	L, 2-3
at Alabama	L, 4-7
Mississippi	L, 0-9
Mississippi	W, 6-3
Mississippi State	L, 0-2
Mississippi State	W, 6-3
Mississippi State	W, 5-3
at Tulane	L, 0-8
Tulane	W, 9-0
at Mississippi	L, 4-8
at Mississippi	W, 4-1
at Mississippi	L, 1-6
Alabama	W, 7-0
Alabama	W, 2-0
Alabama	W, 6-3
SEC WEST DIVISION PLAYOFF	
at Mississippi	L, 2-6
1968 (20-14) • Coach Jim Smith	
Loyola	W, 2-0
at Loyola	L, 0-2

#### at Tulane W, 8-2 at Tulane W, 5-1 at Alabama W, 3-1 at Alabama L, 0-1 W, 10-1 at Alabama Northeast La. W, 5-1 Nicholls State W, 4-0 USL W, 8-0 L, 0-2 Mississippi La. Tech W, 4-0 at Mississippi L, 2-5 L, 2-5 at Mississippi at Mississippi W, 8-5 at Mississippi State W, 4-3 at Mississippi State W, 4-2 at Mississippi State L, 2-3 Mississippi L, 0-4 Mississippi W, 1-0 W, 5-1 Mississippi Tulane L, 0-1 Tulane W, 5-2 L, 3-6 Mississippi State Mississippi State W, 3-0 Mississippi State W, 4-3 Alabama W, 4-1 L, 0-1 Alabama Alabama L, 0-1 SEC WEST DIVISION PLAYOFF Alabama L, 4-6 1969 (11-24) • Coach Jim Smith Loyola W, 2-0 Nicholls State W, 13-6

Kansas State

L, 1-6

at Southeastern La.	L, 3-4
Southern Illinois	L, 0-3
Southern Illinois	L, 1-8
Southern Illinois	L, 2-4
Southeastern La.	L, 2-11
Kansas State	L, 2-9
Kansas State	L, 1-3
Kansas State	W, 4-2
Kansas State	W, 3-2
at Loyola	W, 4-0
Southeastern La.	L, 1-4
Nicholls St. (at Southern U.)	L, 3-7
Northeast La.	L, 1-3
N. Ilinois (at Southern U.)	W, 1-0
at Alabama	L, 1-10
at Alabama	L, 0-1
at Alabama	L, 6-7
Mississippi	L, 3-7
Mississippi	L, 1-4
at Mississippi State	L, 2-4
at Mississippi State	W, 6-4
at Mississippi State	L, 2-3
at Mississippi	L, 0-2
at Mississippi	W, 3-2
at Mississippi	L, 4-6
Tulane	W, 4-3
Mississippi State	L, 0-3
Mississippi State	W, 5-3
Mississippi State	L, 4-10
at Tulane	L, 2-10
Alabama	L, 0-5
Alabama	L, 1-2
Alabama	W, 12-3

#### 1970 (16-19) • Coach Jim Smith

W, 1-0

L, 1-3

W, 6-1

Nicholls State	L, 2-4
Louisiana Tech	L, 2-3
Memphis State	W, 5-4
Memphis State	W, 2-1

Southeastern La.

Memphis State	L. 7-13
at Nicholls State	
	L, 3-4
Northeast La.	W, 1-0
Southern	W, 2-0
Nicholls State	W, 3-2
Mississippi	L, 2-8
Northern Illinois	L, 4-12
Southwestern La.	L, 2-9
SLC	W, 7-5
Alabama	W, 4-1
Alabama	L, 3-4
Alabama	W, 1-0
SLC	W, 16-3
Loyola	W, 6-3
at Mississippi	L, 2-3
at Mississippi	L, 1-10
at Mississippi	L, 0-1
at Southern Mississippi	W, 5-2
at Mississippi State	L, 3-5
at Mississippi State	L, 1-3
at Mississippi State	L, 3-5
at Loyola	W, 8-5
Mississippi	W, 4-0
Mississippi	W, 9-0
Mississippi	L, 3-9
at Tulane	L, 3-4
Mississippi State	L, 0-5
Southern Mississippi	W, 6-2
at Alabama	W, 6-0
at Alabama	L, 5-6
at Alabama	L, 0-4
1971 (20-16) • Coach Jim Smit	h
at Rice	L, 1-2

#### at Rice at Rice L, 9-10 Louisiana Tech

Louisiana Tech	L, 0-2
Southeastern La.	W, 11-10
at Nicholls State	L, 1-2
Southern Mississippi	L, 0-8
Florida	W, 2-1
Florida	L, 0-5
Florida	W, 6-3
Nicholls State	L, 0-3
South Alabama	W, 7-4
Loyola	W, 2-1
Mississippi State	W, 2-0
Mississippi State	W, 3-1
Mississippi State	W, 9-1
at Tulane	W, 3-1
at Mississippi State	L, 1-2
at Mississippi State	L, 4-7
at Mississippi State	L, 2-11
at Loyola	L, 7-9
Mississippi	L, 1-6
Mississippi	W, 3-2
Mississippi	L, 2-6
at Southeastern La.	W, 7-6
at Mississippi	W, 10-3
at Mississippi	W, 9-4
at Mississippi	L, 2-7
Tulane	W, 8-0
at Alabama	W, 3-2
at Alabama	W, 11-1
at Alabama	W, 7-2
at Southern Mississippi	L, 0-5
Alabama	L, 5-6
Alabama	L, 2-5
Alabama	W, 5-4

Rice Rice	h
	W, 3-0
Rice	W, 1-0 W, 4-2
Loyola	W, 4-0
Kansas State	W, 2-1
Kansas State	W, 7-2
Kansas State	L, 3-4
Kansas State	W, 5-4
Kansas State	W, 5-3
Oklahoma	W, 9-1
Oklahoma	L, 1-9
Tulane Oklahoma	W, 6-2 W, 1-0
Oklahoma	L, 1-3
at South Alabama	L, 1-5
at South Alabama	L, 2-3
at South Alabama	L, 3-4
at USCGA	W, 11-2
at Mississippi	L, 1-2
at Mississippi	L, 2-5
at Mississippi Mississippi	L, 2-3
Mississippi State	W, 4-2
Mississippi State Mississippi State	L, 0-1 L, 3-4
South Alabama	L, 3-4 L, 4-6
South Alabama	W, 6-4
South Alabama	L, 6-9
Alabama	W, 7-3
Alabama	W, 5-4
Alabama	L, 6-10
Southern Mississippi	W, 5-3
at Mississippi State	L, 1-4
at Mississippi State	W, 4-3
at Mississippi State	L, 1-2
at Loyola at Alabama	L, 3-4 W, 6-2
at Alabama	L, 8-12
at Alabama	L, 4-8
at Tulane	L, 3-5
Mississippi	W, 4-3
Mississippi	L, 4-7
Mississippi	W, 7-3
1973 (18-13) • Coach Jim Smith	
at Southern Mississippi	W, 2-0
at Southern Mississippi at South Alabama	W, 2-1 L, 1-10
at South Alabama	L, 1-10 L, 0-10
Memphis State	L, 0-10 L, 1-7
Memphis State	W, 5-1
Memphis State	W, 2-1
at Tulane	W, 4-3
Coast Guard	W, 16-2
Coast Guard	W, 9-1
Televis	W, 5-4
Tulane	1
Tennessee	W, 3-0
Tennessee Tennessee	W, 10-7
Tennessee Tennessee Tennessee	W, 10-7 L, 7-8
Tennessee Tennessee Tennessee Oklahoma State	W, 10-7 L, 7-8 L, 1-4
Tennessee Tennessee Oklahoma State Oklahoma State	W, 10-7 L, 7-8 L, 1-4 L, 2-5
Tennessee Tennessee Oklahoma State Oklahoma State at Mississippi State	W, 10-7 L, 7-8 L, 1-4 L, 2-5 L, 0-1
Tennessee Tennessee Oklahoma State Oklahoma State	W, 10-7 L, 7-8 L, 1-4 L, 2-5
Tennessee Tennessee Oklahoma State Oklahoma State at Mississippi State at Mississippi State	W, 10-7 L, 7-8 L, 1-4 L, 2-5 L, 0-1 L, 5-6
Tennessee Tennessee Oklahoma State Oklahoma State at Mississippi State at Mississippi State at Alabama	W, 10-7 L, 7-8 L, 1-4 L, 2-5 L, 0-1 L, 5-6 L, 3-6
Tennessee Tennessee Oklahoma State Oklahoma State at Mississippi State at Mississippi State at Alabama at Alabama	W, 10-7 L, 7-8 L, 1-4 L, 2-5 L, 0-1 L, 5-6 L, 3-6 W, 2-1
Tennessee Tennessee Oklahoma State Oklahoma State at Mississippi State at Alabama at Alabama Mississippi State Mississippi State Mississippi State Mississippi State	W, 10-7 L, 7-8 L, 1-4 L, 2-5 L, 0-1 L, 5-6 L, 3-6 W, 2-1 W, 6-0 W, 3-2 W, 3-0
Tennessee Tennessee Oklahoma State Oklahoma State at Mississippi State at Mississippi State at Alabama at Alabama Mississippi State Mississippi State Mississippi State Alabama	W, 10-7 L, 7-8 L, 1-4 L, 2-5 L, 0-1 L, 5-6 L, 3-6 W, 2-1 W, 6-0 W, 3-2 W, 3-0 L, 0-3
Tennessee Tennessee Oklahoma State Oklahoma State at Mississippi State at Mississippi State at Alabama at Alabama Mississippi State Mississippi State Mississippi State Alabama Alabama	W, 10-7 L, 7-8 L, 1-4 L, 2-5 L, 0-1 L, 5-6 L, 3-6 W, 2-1 W, 6-0 W, 3-2 W, 3-0 L, 0-3 W, 3-2
Tennessee Tennessee Oklahoma State Oklahoma State at Mississippi State at Mississippi State at Alabama at Alabama Mississippi State Mississippi State Mississippi State Alabama	W, 10-7 L, 7-8 L, 1-4 L, 2-5 L, 0-1 L, 5-6 L, 3-6 W, 2-1 W, 6-0 W, 3-2 W, 3-0 L, 0-3

at Mississippi	L, 8-12
at Mississippi	L, 12-15
at Mississippi	W, 8-3
1974 (18-17) • Coach Jim	Smith
Vanderbilt	
Vanderbilt	W, 10-5
	W, 8-7
Vanderbilt	L, 3-7
Vanderbilt	L, 3-5
at South Alabama	L, 0-1
at South Alabama	L, 0-2
at Tulane	W, 2-1
Illinois State	L, 2-5
Illinois State	W, 3-1
Drake	L, 2-3
Drake	W, 4-1
Drake	W, 6-5
Drake	W, 3-2
Drake	W, 2-1
at Mississippi	W, 5-0
at Mississippi	L, 0-1
at Mississippi	L, 4-9
Mississippi State	L, 1-3
Mississippi State	W, 6-2
Mississippi State	W, 3-1
Alabama	L, 6-7
Alabama	W, 3-2
Alabama	W, 6-4
Illinois Wesleyan	W, 4-2
Illinois Wesleyan	L, 1-4
at Mississippi State	L, 0-1
at Mississippi State	L, 2-3
at Alabama	L, 2-3
at Alabama	L, 1-10
at Alabama	L, 1-9
Tulane	W, 6-3
Mississippi	W, 4-1
Mississippi	W, 4-0
Mississippi	L, 0-8
Southern Mississippi	W. 8-7
	,
1975 (40-16) • Coach Jim	Smith
SEC Champions	
NCAA South Regional Par	rticipants
Houston	L, 2-12
Houston	W, 5-1
Houston	L, 3-10
Houston	L, 4-10
Vanderbilt	W, 6-4
Vanderbilt	L, 2-7
Vanderbilt	W, 10-0
Vanderbilt	W, 17-1
Memphis State	W, 4-2
Memphis State	W, 2-1
Memphis State	W, 4-3
Illinois State	L, 2-4
Illinois State	W, 5-1
Kentucky	W, 1-0
Kentucky	W, 6-1
Michigan State	W, 9-6
at Miami, Fla.	W, 3-1
Michigan State	L, 4-18
	L, 4-10
ar Miami Els	2_0
at Miami, Fla.	L, 2-9
at Miami, Fla.	L, 0-13
at Miami, Fla. Colgate	L, 0-13 W, 5-1
at Miami, Fla. Colgate Colgate	L, 0-13 W, 5-1 W, 5-0
at Miami, Fla. Colgate Colgate Colgate	L, 0-13 W, 5-1 W, 5-0 W, 4-2
at Miami, Fla. Colgate Colgate Colgate Colgate Colgate	L, 0-13 W, 5-1 W, 5-0 W, 4-2 W, 10-2
at Miami, Fla. Colgate Colgate Colgate Colgate Mississippi	L, 0-13 W, 5-1 W, 5-0 W, 4-2 W, 10-2 W, 5-1
at Miami, Fla. Colgate Colgate Colgate Colgate	L, 0-13 W, 5-1 W, 5-0 W, 4-2 W, 10-2

W, 8-1

W, 2-1

W, 8-7

AIFTIN	le Results
Wisconsin	L, 3-9
Wisconsin	L, 1-4
at Mississippi State	W, 11-0
at Mississippi State	W, 11-0
at Mississippi State	W, 5-4
at Mississippi State	W, 3-0
Tulane	W, 2-1
Alabama	L, 4-5
at Alabama	W, 6-5
	L, 9-10
at Alabama	
at Alabama	W, 4-2
at Tulane	L, 1-14
Mississippi State	W, 4-3
Mississippi State	W, 3-2
Mississippi State	W, 5-1
Mississippi State	W, 8-0
Alabama	W, 6-5
Alabama	W, 9-2
Alabama	W, 9-2
Alabama	W, 5-2
at Mississippi	L, 6-7
at Mississippi	W, 2-1
SEC PLAYOFFS	₩, 2-1
Georgia	W, 6-5
at Georgia	W, 8-3
NCAA SOUTH REGIONAL - ST	ARKVILLE, MISS.
Murray State	W, 7-2
Florida State	L, 2-4
Miami (Fla.)	L, 1-8
	L, 1-0
	e
1976 (19-23) • Coach Ji	m Smith
at Houston	L, 5-6
at Houston	W, 9-4
at Houston	L, 3-6
at Houston	L, 1-11
at South Alabama	L, 6-17
at South Alabama	W, 6-3
Nicholls State	L, 6-7
at Nicholls State	W, 3-2
Alabama	W, 4-0
Alabama	L, 2-5
Alabama	W, 11-1
Northwestern St.	W, 10-1
Northwestern St.	W, 9-4
Princeton	L, 1-4
Princeton	W, 4-2
Princeton	W, 6-2
Ohio State	W, 8-6
Ohio State	L, 3-4
Mississippi	W, 5-3
Mississippi	W, 1-0
Mississippi	L, 2-4
at Mississippi State	L, 1-2
at Mississippi State	L, 5-6
at Mississippi State	L, 9-10
New Orleans	L, 3-10
Auburn	W, 4-3
Auburn	L, 2-5
Auburn	W, 3-1
at New Orleans	L, 2-9
Tulane	L, 1-2
at Alabama	W, 3-2
at Alabama	L, 0-1
at Alabama	L, 5-8
at Tulane	L, 1-5
Mississippi State	W, 4-1
Mississippi State	L, 0-2
Mississippi State	W, 4-1
at Mississippi	L, 0-2
at Mississippi	L, 1-6
at Mississippi	W, 5-4
at Auburn	W, 2-0
at Auburn	L, 1-5

Mississippi Mississippi

Wisconsin

All ⁻ I lille Kesults	
1977 (17-27) • Coach Jim Sr	nith
Texas A&M	L, 0-15
Texas A&M	L, 1-2
Texas A&M	L, 0-2
Texas A&M	W, 4-2
at New Orleans	L, 5-6
Nicholls State	L, 9-13
Houston	L, 1-3
Nicholls State	W, 3-1
Miami, Fla.	W, 4-1
Miami, Fla.	L, 4-6
at Alabama	W, 17-10
at Alabama	L, 3-12
Illinois	W, 13-2
Illinois	W, 3-2
Illinois	W, 12-4
Mississippi	W, 7-5
Mississippi	L, 2-4
Mississippi	L, 1-4
at Auburn	L, 0-2
at Auburn	L, 2-10
at Auburn	L, 2-4
New Orleans	L, 4-6
Wisconsin	L, 3-10
Wisconsin	W, 4-1
at Tulane	L, 5-13
Illinois State	W, 2-0
Illinois State	L, 2-3
Wisconsin	W, 6-3
Wisconsin	W, 4-3
at Mississippi State	W, 11-8
at Mississippi State	L, 1-7
at Mississippi State	L, 1-7
Tulane	W, 5-2
Alabama	L, 2-3
Alabama	L, 4-7
Alabama	L, 4-10
at Mississippi	L, 1-6
at Mississippi	L, 4-5
at Mississippi	L, 4-10
Northwestern St.	W, 2-1
Auburn	W, 1-0
Auburn	L, 0-3
South Alabama	W, 5-4
South Alabama	L, 3-19
1070 (12 2/) - Cooch lim Cr	

#### 1978 (12-34) • Coach Jim Smith

Texas A&M	L, 3-4
Texas A&M	L, 4-5
Texas A&M	L, 2-6
at Houston	L, 0-4
at Houston	W, 7-3
at Houston	L, 0-1
at Houston	L, 1-5
South Alabama	L, 2-4
South Alabama	L, 1-4
Miss. State	L, 1-2
Miss. State	W, 5-2
Miss. State	L, 1-4
Alabama	W, 3-2
Alabama	L, 0-3
Alabama	L, 2-16
at New Orleans	L, 0-7
at Mississippi	L, 2-3
at Mississippi	L, 1-2
at Mississippi	L, 7-27
Illinois St.	L, 7-9
Illinois St.	L, 0-4
Navy	W, 4-3
Navy	L, 4-7
Auburn	W, 1-0
Auburn	L, 0-3
Auburn	W/ 1 0

W, 1-0

at Tulane	W, 9-6
at Nicholls State	L, 5-6
at Nicholls State	L, 4-15
Tulane	L, 4-12
at Miss. State	L, 4-12
at Miss. State	L, 6-7
at Miss. State	L, 13-26
New Orleans	W, 4-3
at Alabama	L, 4-5
at Alabama	L, 1-8
at Alabama	L, 1-2
Nicholls State	L, 4-5
Mississippi	W, 3-2
Mississippi	W, 6-5
Mississippi	L, 4-5
Northwestern State	W, 3-0
Northwestern State	W, 2-1
at Auburn	L, 5-8
at Auburn	L, 4-5
at Auburn	L, 1-14

#### 1979 (34-20) • Coach Jack Lamabe

17/7 (34-20) • Coach Jack	Lamape
at Southwestern La.	W, 5-2
Southwestern La.	W, 4-0
Southeastern La.	W, 5-0
Southeastern La.	W, 8-4
Nicholls St.	W, 9-3
Nicholls St.	W, 2-0
Miss. State	L, 1-3
Miss. State	W, 2-1
Navy	W, 13-5
at Southeastern La.	L, 8-15
at Southeastern La.	L, 1-4
at Mississippi	W, 11-2
at Mississippi	W, 1-0
Navy	W, 4-3
Illinois St.	W, 12-5
Southern Miss	W, 1-0
Southern Miss	W, 2-1
Alabama	L, 0-1
Alabama	W, 8-4
Alabama	W, 11-2
Wisconsin	W, 5-4
Wisconsin	W, 8-0
Wisconsin	W, 7-4
Louisville	W, 16-13
Auburn	W, 7-4
Auburn	W, 7-1
Auburn	W, 3-2
Northwestern La.	W, 3-0
Northwestern La.	W, 5-4
Tulane	W, 10-7
at Tulane	L, 1-2
at Southern Miss.	L, 1-6
at Southern Miss.	W, 14-10
New Orleans	L, 3-4
New Orleans	L, 3-5
Tulane	L, 3-4
at Miss. State	L, 0-5
at Miss. State	L, 2-5
at South Alabama	L, 3-10
at South Alabama	L, 5-12
Mississippi	L, 2-6
Mississippi	W, 3-1
Mississippi	W, 8-3
at New Orleans	L, 4-9
at New Orleans	W, 4-2
at Alabama	W, 4-2
at Alabama	W, 7-1
at Nicholls State	L, 5-6
at Auburn	L, 4-8
at Auburn	L, 4-9
at Auburn	W, 6-2

SEC TOURNAMENT- STARKV	ILLE. MISS.
vs. Florida	W, 5-2
vs. Miss. State	L, 5-12
vs. Florida	L, 1-5
1980 (23-19) • Coach Ja	ick Lamabe
Nicholls State	L, 2-6
Nicholls State	W, 5-4
Southern Miss	L, 7-11
Southern Miss	W, 4-3
Ole Miss	L, 1-3
Ole Miss Ole Miss	L, 1-5 W, 8-2
Illinois State	W, 6-0
Illinois State	W, 9-4
Illinois State	W, 13-2
Navy	L, 3-5
Navy	W, 9-6
Canisius	W, 7-0
Canisius Army	W, 10-2 W. 11-8
Middle Tennessee	L, 5-8
Auburn	W, 8-2
Auburn	W, 10-5
at Alabama	L, 1-9
at Alabama	L, 3-8
at Alabama	W, 2-0
Tulane	W, 4-3
at Miss. State at Miss. State	W, 5-2 W, 2-0
at Miss. State	L, 7-9
New Orleans	L, 3-4
New Orleans	L, 0-4
Northwestern State	W, 5-3
Northwestern State	W, 5-0
at Southern Miss	W, 5-2
at Southern Miss at Auburn	L, 4-5
at Auburn at Auburn	L, 2-7 L, 2-3
at Auburn	L, 0-5
at Tulane	W, 8-7
at Tulane	L, 1-4
at Nicholls State	W, 7-4
at New Orleans at New Orleans	L, 1-5
Alabama	L, 1-3 W, 2-1
Alabama	W, 2-1 W, 4-3
Alabama	L, 2-4
1981 (23-30) • Coach Ja	
at Southern Miss at Southern Miss	L, 4-5 L, 7-8
Nicholls State	W, 7-3
Nicholls State	W, 3-0
at Miss. State	L, 1-15
at Miss. State	L, 2-5
at Tulane	L, 4-8
Tulane	W, 4-3
at Nicholls State Navy	L, 7-8 W, 3-2
Navy	L, 5-7
Navy	W, 10-9
South Alabama	W, 7-6
South Alabama	L, 15-18
Wisconsin	W, 16-4
Bellarmine	W, 8-6
Illinois-Chicago Illinois-Chicago	W, 20-3 W, 6-1
Auburn	L, 3-4
Auburn	W, 2-1
at South Alabama	L, 4-6
at South Alabama	L, 3-6
Illinois-Chicago	W, 8-2

at Mississippi	
	W, 2-1
at Mississippi Tulane	L, 2-4 W, 17-16
Cornell	W, 17-18 W, 12-9
at Alabama	W, 12-7 W, 5-1
at Alabama	L, 1-6
at Alabama	L, 0-8
New Orleans	L, 6-14
at New Orleans	L, 10-11
at Tulane	W, 22-9
at Jacksonville	W, 9-6
at Florida	L, 3-6
at Jacksonville	L, 1-6
at Jacksonville	L, 8-9
Miss. State	L, 1-11
Miss. State	L, 2-7
Miss. State at New Orleans	L, 4-12 L, 1-6
Southern Miss.	L, 1-6 L, 2-5
Southern Miss.	W, 9-5
at Auburn	L, 3-4
at Auburn	W, 3-2
at Auburn	L, 4-12
New Orleans	L, 10-13
Mississippi	L, 3-17
Mississippi	W, 11-8
Mississippi	W, 6-2
Alabama	W, 6-4
Alabama Alabama	L, 0-4 L, 10-18
Alabama	L, 10-10
1982 (26-25) • Coach Jack I	amabe
at Southern Miss	L, 8-9
at Southern Miss	W, 10-5
Nicholls State	L, 2-4
Nicholls State	W, 12-1
Tulane	W, 13-3
Auburn Auburn	W, 4-2 W, 11-0
St. Louis	W, 11-0 W, 11-1
Navy	W, 5-1
•	
Navy	W, 7-3
Navy at Miss. State	W, 7-3 L, 3-16
at Miss. State at Miss. State	L, 3-16 W, 3-0
at Miss. State at Miss. State at Miss. State	L, 3-16 W, 3-0 W, 6-2
at Miss. State at Miss. State at Miss. State Southern Ill.	L, 3-16 W, 3-0 W, 6-2 W, 13-9
at Miss. State at Miss. State at Miss. State Southern Ill. Alabama-Birmingham	L, 3-16 W, 3-0 W, 6-2 W, 13-9 L, 8-14
at Miss. State at Miss. State at Miss. State Southern Ill. Alabama-Birmingham Louisiana College	L, 3-16 W, 3-0 W, 6-2 W, 13-9 L, 8-14 L, 5-7
at Miss. State at Miss. State at Miss. State Southern Ill. Alabama-Birmingham Louisiana College Alabama	L, 3-16 W, 3-0 W, 6-2 W, 13-9 L, 8-14 L, 5-7 W, 4-3
at Miss. State at Miss. State at Miss. State Southern Ill. Alabama-Birmingham Louisiana College	L, 3-16 W, 3-0 W, 6-2 W, 13-9 L, 8-14 L, 5-7
at Miss. State at Miss. State at Miss. State Southern III. Alabama-Birmingham Louisiana College Alabama Alabama	L, 3-16 W, 3-0 W, 6-2 W, 13-9 L, 8-14 L, 5-7 W, 4-3 L, 1-3
at Miss. State at Miss. State at Miss. State Southern III. Alabama-Birmingham Louisiana College Alabama Alabama Alabama	L, 3-16 W, 3-0 W, 6-2 W, 13-9 L, 8-14 L, 5-7 W, 4-3 L, 1-3 W, 10-9
at Miss. State at Miss. State at Miss. State Southern III. Alabama-Birmingham Louisiana College Alabama Alabama Alabama Illinois-Chicago	L, 3-16 W, 3-0 W, 6-2 W, 13-9 L, 8-14 L, 5-7 W, 4-3 L, 1-3 W, 10-9 W, 7-3
at Miss. State at Miss. State at Miss. State Southern III. Alabama-Birmingham Louisiana College Alabama Alabama Alabama Illinois-Chicago Illinois-Chicago Illinois-Chicago New Orleans	L, 3-16 W, 3-0 W, 6-2 W, 13-9 L, 8-14 L, 5-7 W, 4-3 L, 1-3 W, 10-9 W, 7-3 W, 8-2 W, 2-0 L, 1-8
at Miss. State at Miss. State at Miss. State Southern III. Alabama-Birmingham Louisiana College Alabama Alabama Alabama Illinois-Chicago Illinois-Chicago Illinois-Chicago New Orleans at Nicholls State	L, 3-16 W, 3-0 W, 6-2 W, 13-9 L, 8-14 L, 5-7 W, 4-3 L, 1-3 W, 10-9 W, 7-3 W, 8-2 W, 2-0 L, 1-8 L, 7-13
at Miss. State at Miss. State at Miss. State Southern III. Alabama-Birmingham Louisiana College Alabama Alabama Alabama Illinois-Chicago Illinois-Chicago Illinois-Chicago New Orleans at Nicholls State at Mississippi	L, 3-16 W, 3-0 W, 6-2 W, 13-9 L, 8-14 L, 5-7 W, 4-3 L, 1-3 W, 10-9 W, 7-3 W, 8-2 W, 2-0 L, 1-8 L, 7-13 L, 2-9
at Miss. State at Miss. State at Miss. State Southern III. Alabama-Birmingham Louisiana College Alabama Alabama Alabama Illinois-Chicago Illinois-Chicago Illinois-Chicago New Orleans at Nicholls State at Mississippi at Mississippi	L, 3-16 W, 3-0 W, 6-2 W, 13-9 L, 8-14 L, 5-7 W, 4-3 L, 1-3 W, 10-9 W, 7-3 W, 8-2 W, 2-0 L, 1-8 L, 7-13 L, 2-9 L, 2-6
at Miss. State at Miss. State at Miss. State Southern III. Alabama-Birmingham Louisiana College Alabama Alabama Alabama Illinois-Chicago Illinois-Chicago Illinois-Chicago Illinois-Chicago New Orleans at Nicholls State at Mississippi at Mississippi at Mississippi	L, 3-16 W, 3-0 W, 6-2 W, 13-9 L, 8-14 L, 5-7 W, 4-3 L, 1-3 W, 10-9 W, 7-3 W, 8-2 W, 2-0 L, 1-8 L, 7-13 L, 2-9 L, 2-6 L, 3-4
at Miss. State at Miss. State at Miss. State Southern III. Alabama-Birmingham Louisiana College Alabama Alabama Alabama Illinois-Chicago Illinois-Chicago Illinois-Chicago New Orleans at Nicholls State at Mississippi at Mississippi	L, 3-16 W, 3-0 W, 6-2 W, 13-9 L, 8-14 L, 5-7 W, 4-3 L, 1-3 W, 10-9 W, 7-3 W, 8-2 W, 2-0 L, 1-8 L, 7-13 L, 2-9 L, 2-6 L, 3-4 L, 3-8
at Miss. State at Miss. State at Miss. State Southern III. Alabama-Birmingham Louisiana College Alabama Alabama Alabama Illinois-Chicago Illinois-Chicago Illinois-Chicago Illinois-Chicago New Orleans at Nicholls State at Mississippi at Mississippi at Mississippi at Tulane	L, 3-16 W, 3-0 W, 6-2 W, 13-9 L, 8-14 L, 5-7 W, 4-3 L, 1-3 W, 10-9 W, 7-3 W, 8-2 W, 2-0 L, 1-8 L, 7-13 L, 2-9 L, 2-6 L, 3-4
at Miss. State at Miss. State at Miss. State Southern III. Alabama-Birmingham Louisiana College Alabama Alabama Alabama Illinois-Chicago Illinois-Chicago Illinois-Chicago Illinois-Chicago New Orleans at Nicholls State at Mississippi at Mississippi at Mississippi at Tulane at South Alabama	L, 3-16 W, 3-0 W, 6-2 W, 13-9 L, 8-14 L, 5-7 W, 4-3 L, 1-3 W, 10-9 W, 7-3 W, 7-3 W, 8-2 W, 2-0 L, 1-8 L, 7-13 L, 2-9 L, 2-6 L, 3-4 L, 3-8 L, 5-6
at Miss. State at Miss. State at Miss. State Southern III. Alabama-Birmingham Louisiana College Alabama Alabama Alabama Illinois-Chicago Illinois-Chicago Illinois-Chicago New Orleans at Nicholls State at Mississippi at Mississippi at Mississippi at South Alabama at South Alabama	L, 3-16 W, 3-0 W, 6-2 W, 13-9 L, 8-14 L, 5-7 W, 4-3 L, 1-3 W, 10-9 W, 7-3 W, 8-2 W, 2-0 L, 1-8 L, 7-13 L, 2-9 L, 2-6 L, 3-4 L, 3-8 L, 5-6 L, 5-19
at Miss. State at Miss. State at Miss. State Southern III. Alabama-Birmingham Louisiana College Alabama Alabama Illinois-Chicago Illinois-Chicago Illinois-Chicago New Orleans at Nicholls State at Mississippi at Mississippi at Mississippi at South Alabama at South Alabama at Auburn at Auburn at Auburn	L, $3-16$ W, $3-0$ W, $6-2$ W, $13-9$ L, $8-14$ L, $5-7$ W, $4-3$ L, $1-3$ W, $10-9$ W, $7-3$ W, $8-2$ W, $2-0$ L, $1-8$ L, $7-13$ L, $2-9$ L, $2-6$ L, $3-4$ L, $5-6$ L, $5-19$ L, $6-12$ L, $12-13$ L, $1-9$
at Miss. State at Miss. State at Miss. State Southern III. Alabama-Birmingham Louisiana College Alabama Alabama Alabama Illinois-Chicago Illinois-Chicago Illinois-Chicago New Orleans at Nicholls State at Mississippi at Mississippi at Mississippi at South Alabama at South Alabama at Auburn at Auburn South Alabama	L, $3-16$ W, $3-0$ W, $6-2$ W, $13-9$ L, $8-14$ L, $5-7$ W, $4-3$ L, $1-3$ W, $10-9$ W, $7-3$ W, $8-2$ W, $2-0$ L, $1-8$ L, $7-13$ L, $2-9$ L, $2-6$ L, $3-4$ L, $3-8$ L, $5-6$ L, $5-19$ L, $6-12$ L, $12-13$ L, $1-9$ W, $9-4$
at Miss. State at Miss. State at Miss. State Southern III. Alabama-Birmingham Louisiana College Alabama Alabama Alabama Illinois-Chicago Illinois-Chicago Illinois-Chicago New Orleans at Nicholls State at Mississippi at Mississippi at Mississippi at South Alabama at South Alabama at Auburn at Auburn at Auburn South Alabama	L, $3-16$ W, $3-0$ W, $6-2$ W, $13-9$ L, $8-14$ L, $5-7$ W, $4-3$ L, $1-3$ W, $10-9$ W, $7-3$ W, $8-2$ W, $2-0$ L, $1-8$ L, $7-13$ L, $2-9$ L, $2-6$ L, $3-4$ L, $3-8$ L, $5-6$ L, $5-19$ L, $6-12$ L, $12-13$ L, $1-9$ W, $9-4$ W, $3-1$
at Miss. State at Miss. State at Miss. State Southern III. Alabama-Birmingham Louisiana College Alabama Alabama Alabama Illinois-Chicago Illinois-Chicago Illinois-Chicago New Orleans at Nicholls State at Mississippi at Mississippi at Mississippi at South Alabama at South Alabama at Auburn at Auburn at Auburn South Alabama South Alabama	L, $3-16$ W, $3-0$ W, $6-2$ W, $13-9$ L, $8-14$ L, $5-7$ W, $4-3$ L, $1-3$ W, $10-9$ W, $7-3$ W, $8-2$ W, $2-0$ L, $1-8$ L, $7-13$ L, $2-9$ L, $2-6$ L, $3-4$ L, $3-4$ L, $5-6$ L, $5-19$ L, $6-12$ L, $12-13$ L, $1-9$ W, $9-4$ W, $3-1$ L, $1-2$
at Miss. State at Miss. State at Miss. State Southern Ill. Alabama-Birmingham Louisiana College Alabama Alabama Alabama Illinois-Chicago Illinois-Chicago Illinois-Chicago New Orleans at Nicholls State at Mississippi at Mississippi at Mississippi at Mississippi at South Alabama at South Alabama at Auburn at Auburn at Auburn South Alabama South Alabama South Alabama	L, $3-16$ W, $3-0$ W, $6-2$ W, $13-9$ L, $8-14$ L, $5-7$ W, $4-3$ L, $1-3$ W, $10-9$ W, $7-3$ W, $8-2$ W, $2-0$ L, $1-8$ L, $7-13$ L, $2-9$ L, $2-6$ L, $3-4$ L, $3-8$ L, $5-6$ L, $5-19$ L, $6-12$ L, $12-13$ L, $1-9$ W, $9-4$ W, $3-1$ L, $1-2$ W, $2-0$
at Miss. State at Miss. State at Miss. State Southern III. Alabama-Birmingham Louisiana College Alabama Alabama Alabama Illinois-Chicago Illinois-Chicago Illinois-Chicago New Orleans at Nicholls State at Mississippi at Mississippi at Mississippi at South Alabama at South Alabama at Auburn at Auburn at Auburn South Alabama South Alabama	L, $3-16$ W, $3-0$ W, $6-2$ W, $13-9$ L, $8-14$ L, $5-7$ W, $4-3$ L, $1-3$ W, $10-9$ W, $7-3$ W, $8-2$ W, $2-0$ L, $1-8$ L, $7-13$ L, $2-9$ L, $2-6$ L, $3-4$ L, $3-4$ L, $5-6$ L, $5-19$ L, $6-12$ L, $12-13$ L, $1-9$ W, $9-4$ W, $3-1$ L, $1-2$
at Miss. State at Miss. State at Miss. State Southern Ill. Alabama-Birmingham Louisiana College Alabama Alabama Alabama Illinois-Chicago Illinois-Chicago Illinois-Chicago New Orleans at Nicholls State at Mississippi at Mississippi at Mississippi at Mississippi at South Alabama at South Alabama at Auburn at Auburn at Auburn South Alabama South Alabama South Alabama	L, $3-16$ W, $3-0$ W, $6-2$ W, $13-9$ L, $8-14$ L, $5-7$ W, $4-3$ L, $1-3$ W, $10-9$ W, $7-3$ W, $8-2$ W, $2-0$ L, $1-8$ L, $7-13$ L, $2-9$ L, $2-6$ L, $3-4$ L, $3-4$ L, $5-6$ L, $5-19$ L, $6-12$ L, $12-13$ L, $1-9$ W, $9-4$ W, $3-1$ L, $1-2$ W, $2-0$ L, $4-6$
at Miss. State at Miss. State at Miss. State Southern Ill. Alabama-Birmingham Louisiana College Alabama Alabama Alabama Illinois-Chicago Illinois-Chicago Illinois-Chicago Illinois-Chicago New Orleans at Nicholls State at Mississippi at Mississippi at Mississippi at Mississippi at Mississippi at South Alabama at South Alabama at Auburn at Auburn at Auburn South Alabama South Alabama South Alabama Miss. State Miss. State Miss. State Southern Miss	L, $3-16$ W, $3-0$ W, $6-2$ W, $13-9$ L, $8-14$ L, $5-7$ W, $4-3$ L, $1-3$ W, $10-9$ W, $7-3$ W, $8-2$ W, $2-0$ L, $1-8$ L, $7-13$ L, $2-9$ L, $2-6$ L, $3-4$ L, $3-4$ L, $5-6$ L, $5-19$ L, $6-12$ L, $12-13$ L, $1-9$ W, $9-4$ W, $3-1$ L, $1-2$ W, $2-0$ L, $4-6$ W, $4-3$

Auburn

at West Florida	W, 6-2
at West Florida	W, 9-3
at New Orleans	L, 5-6
at New Orleans	L, 2-4
Tulane	W, 6-1
at Tulane	L, 3-11
New Orleans	W, 10-4
Mississippi	W, 4-3
Mississippi	L, 0-3
Mississippi	L, 0-8

#### 1983 (28-21) · Coach Jack Lamabe

McNeese State	W, 4-3
Nicholls State	L, 6-7
Nicholls State	W, 6-2
Northwestern State	W, 2-1
Northwestern State	L, 1-2
at Mississippi	W, 3-2
at Mississippi	W, 4-3
Navy	W, 8-4
at Tulane	L, 10-11
Miss. State	L, 4-10
Miss. State	W, 7-2
Miss. State	L, 6-13
at Nicholls State	L, 3-7
Louisiana Tech	L, 2-5
Southeastern La.	W, 7-2
at Alabama	L, 1-4
at Alabama	L, 0-17
Louisiana College	W, 6-2
Cleveland State	W, 7-1
at Auburn	L, 3-6
at Auburn	L, 4-5
at Florida State	W, 15-5
at Florida State	L, 4-10
Southern Miss.	W, 8-7
Southern Miss.	W, 9-4
at Tulane	W, 4-1
Mississippi	L, 1-5
Mississippi	W, 10-2
Mississippi	W, 11-5
Southeastern La.	W, 7-6
at New Orleans	W, 5-3
at Mississippi State	W, 5-2
at Mississippi State	L, 1-10
at Mississippi State	L, 8-16
at Southern Miss.	W, 19-8
at Southern Miss.	W, 13-1
at Southeastern La.	W, 4-3
Alabama	W, 8-7
Alabama	L, 3-10
Alabama	L, 5-10
Tulane	W, 9-8
Tulane	L, 3-7
Northeast La.	W, 3-1
Northeast La	W, 7-4
Auburn	W, 3-0
Auburn	L, 1-7
Auburn	W, 9-3
Florida State	L, 2-8
Florida State	L, 3-6

#### 1984 (32-23) • Coach Skip Bertman

2/20 at Southern Miss.	W, 7-1
2/20 at Southern Miss	W, 8-7
2/22 McNeese State	W, 8-6
2/24 Southwestern La.	L, 9-10
2/27 Southern Miss.	W, 15-2
2/27 Southern Miss.	W, 6-1
2/28 Nicholls State	W, 5-4
3/1 Southeastern La.	W, 10-4
3/3 Auburn	L, 0-4
3/3 Auburn	W, 9-5

2// Astron	W 0 /
3/4 Auburn 3/7 Northwestern State	W, 8-6
	W, 6-1
3/7 Northwestern State	W, 7-2
3/10 at Alabama	L, 1-10
3/10 at Alabama	L, 2-3
3/11 at Alabama	L, 3-11
3/13 Southern	W, 4-3
3/14 Lamar	L, 6-7
3/17 SW Missouri	W, 10-7
3/18 at Tulane	L, 5-6
3/20 New Orleans	W, 7-4
3/21 Louisiana College	W, 15-4
3/22 at McNeese State	L, 4-8
3/24 Miss. State	L, 2-4
3/24 Miss. State	W, 11-6
3/25 Miss. State	L, 4-10
3/28 at Louisiana Tech	L, 1-2
3/29 at Northeast La.	W, 6-5
3/31 at Mississippi	W, 1-0
3/31 at Mississippi	W, 7-1
4/1 at Mississippi	L, 5-6
4/4 at New Orleans	L, 5-6
4/5 New Orleans	L, 4-7
4/7 at Auburn	W, 11-4
4/7 at Auburn	L, 5-8
4/8 at Auburn	W, 6-4
4/10 at Nicholls State	W, 6-4
4/11 Tulane	L, 1-2
4/14 Alabama	L, 3-5
4/14 Alabama	W, 3-0
4/15 Alabama	W, 6-3
4/17 McNeese State	W, 2-0
4/17 McNeese State	W, 3-2
4/20 at Miami (Fla.)	L, 0-14
4/21 at Miami (Fla.)	L, 5-6
4/22 at Miami (Fla.)	W, 10-9
4/24 Centenary	W, 7-1
4/25 at New Orleans	L, 1-11
4/28 at Miss. State	L, 1-5
4/29 at Miss. State	L, 6-8
4/29 at Miss. State	L, 0-3
5/1 Southern	W, 13-9
5/5 Mississippi	W, 4-2
5/5 Mississippi	W, 7-2
5/6 Mississippi	W, 9-7
1985 (41-18) • Coach Skip B SEC Western Division Cham NCAA Central Regional Parti	pions

#### NCAA Central Regional Participants

NCAA Central Regional Par	licipalits
2/22 at Central Florida	W, 7-0
2/23 at Central Florida	L, 4-5
2/24 at Central Fla.	W, 9-8
3/2 Mississippi	W, 6-2
3/2 Mississippi	W, 14-2
3/3 Mississippi	W, 13-6
3/6 Southwestern La.	W, 9-4
3/7 Southeastern La.	W, 12-4
3/9 at Alabama	W, 9-7
3/9 at Alabama	L, 1-5
3/10 at Alabama	L, 3-8
3/12 Northwestern State	W, 13-9
3/13 New Orleans	W, 6-2
3/16 Miss. State	L, 0-7
3/16 Miss. State	W, 9-6
3/17 Miss. State	W, 7-4
3/22 Tulane	W, 10-4
3/23 New Orleans	W, 6-3
3/24 at Tulane	L, 7-8
3/26 Northeast La.	W, 10-2
3/26 Southern	W, 13-8
3/27 McNeese State	W, 11-10
3/29 Jackson State	W, 19-12
3/30 Auburn	W, 4-2

3/31 Auburn	W, 7-0
3/31 Auburn	W, 6-4
4/2 at McNeese State	L, 2-3
4/3 at Lamar	L, 2-4
4/4 at Southwestern La.	L, 5-6
4/6 at Mississippi	W, 10-8
4/6 at Mississippi	W, 6-0
4/7 at Mississippi	W, 7-2
4/8 Louisiana College	W, 12-6
4/9 at New Orleans	L, 2-4
4/10 McNeese State	W, 8-5
4/13 Alabama	W, 2-1
4/13 Alabama	W, 3-1
4/14 Alabama 4/16 at Northwestern State	W, 15-6 W, 12-3
4/17 at Centenary 4/20 at Miss. State	W, 9-6 L, 1-6
4/20 at Miss. State	L, 1-6
4/21 at Miss. State	L, 3-0
4/23 at Southeastern La.	L, 7-8
4/24 McNeese State	W, 6-5
4/26 North Texas State	W, 2-1
4/26 North Texas State	W, 6-5
4/27 North Texas State	W, 8-1
4/30 Southern	W, 7-4
5/1 Nicholls State	W, 12-2
5/1 Nicholls State	W, 10-3
5/2 Louisiana Tech	W, 5-1
5/4 at Auburn	W, 5-0
5/4 at Auburn	L, 4-5
5/5 at Auburn	W, 4-3
SEC TOURNAMENT - BATON ROUGE	, LA.
SEC TOURNAMENT - BATON ROUGE 5/10 Georgia	, <b>LA.</b> L, 6-8
SEC TOURNAMENT - BATON ROUGE 5/10 Georgia 5/11 Florida	, <b>LA.</b> <u>L, 6-8</u> L, 2-5
SEC TOURNAMENT - BATON ROUGE 5/10 Georgia	, LA. L, 6-8 L, 2-5 N,TEXAS
SEC TOURNAMENT - BATON ROUGE 5/10 Georgia 5/11 Florida NCAA CENTRAL REGIONAL - AUSTIN	, <b>LA.</b> <u>L, 6-8</u> L, 2-5
SEC TOURNAMENT - BATON ROUGE 5/10 Georgia 5/11 Florida NCAA CENTRAL REGIONAL - AUSTII 5/23 vs. Houston	LA. L, 6-8 L, 2-5 N,TEXAS L, 4-11 L, 3-4 rtman
SEC TOURNAMENT - BATON ROUGE 5/10 Georgia 5/11 Florida NCAA CENTRAL REGIONAL - AUSTII 5/23 vs. Houston 5/24 vs. Lamar 1986 (55-14) • Coach Skip Ber SEC Champions SEC Tournament Champions NCAA South I Regional Champ	LA. L, 6-8 L, 2-5 N,TEXAS L, 4-11 L, 3-4 rtman
SEC TOURNAMENT - BATON ROUGE 5/10 Georgia 5/11 Florida NCAA CENTRAL REGIONAL - AUSTII 5/23 vs. Houston 5/24 vs. Lamar 1986 (55-14) • Coach Skip Ber SEC Champions SEC Tournament Champions NCAA South I Regional Champ College World Series - 5th Pla	LA. L, 6-8 L, 2-5 N,TEXAS L, 4-11 L, 3-4 rtman bions ace
SEC TOURNAMENT - BATON ROUGE 5/10 Georgia 5/11 Florida NCAA CENTRAL REGIONAL - AUSTII 5/23 vs. Houston 5/24 vs. Lamar 1986 (55-14) • Coach Skip Ber SEC Champions SEC Tournament Champions NCAA South I Regional Champ College World Series - 5th Pla 2/18 Louisiana College	LA. L, 6-8 L, 2-5 N,TEXAS L, 4-11 L, 3-4 rtman bions ace W, 8-0
SEC TOURNAMENT - BATON ROUGE 5/10 Georgia 5/11 Florida NCAA CENTRAL REGIONAL - AUSTII 5/23 vs. Houston 5/24 vs. Lamar 1986 (55-14) • Coach Skip Ber SEC Champions SEC Tournament Champions NCAA South I Regional Champ College World Series - 5th Pla 2/18 Louisiana College 2/19 New Orleans	LA. L, 6-8 L, 2-5 N,TEXAS L, 4-11 L, 3-4 rtman bions ace W, 8-0 W, 3-2
SEC TOURNAMENT - BATON ROUGE 5/10 Georgia 5/11 Florida NCAA CENTRAL REGIONAL - AUSTIN 5/23 vs. Houston 5/24 vs. Lamar 1986 (55-14) • Coach Skip Ben SEC Champions SEC Tournament Champions NCAA South I Regional Champ College World Series - 5th Pla 2/18 Louisiana College 2/19 New Orleans 2/22 Arkansas	LA. L, 6-8 L, 2-5 N,TEXAS L, 4-11 L, 3-4 rtman bions ace W, 8-0 W, 3-2 W, 8-7
SEC TOURNAMENT - BATON ROUGE 5/10 Georgia 5/11 Florida NCAA CENTRAL REGIONAL - AUSTIN 5/23 vs. Houston 5/24 vs. Lamar 1986 (55-14) • Coach Skip Ben SEC Champions SEC Tournament Champions NCAA South I Regional Champ College World Series - 5th Pla 2/18 Louisiana College 2/19 New Orleans 2/22 Arkansas 2/23 Arkansas	LA. L, 6-8 L, 2-5 N,TEXAS L, 4-11 L, 3-4 rtman bions ace W, 8-0 W, 3-2 W, 8-7 L, 6-7
SEC TOURNAMENT - BATON ROUGE 5/10 Georgia 5/11 Florida NCAA CENTRAL REGIONAL - AUSTIN 5/23 vs. Houston 5/24 vs. Lamar 1986 (55-14) • Coach Skip Ben SEC Champions SEC Tournament Champions NCAA South I Regional Champ College World Series - 5th Pla 2/18 Louisiana College 2/19 New Orleans 2/22 Arkansas 2/23 Arkansas 2/24 Southwestern La. 2/26 vs. Southeastern La. 3/1 at Florida	LA. L, 6-8 L, 2-5 N,TEXAS L, 4-11 L, 3-4 rtman sions ace W, 8-0 W, 3-2 W, 8-7 L, 6-7 W, 4-0 W, 17-4 W, 9-1
SEC TOURNAMENT - BATON ROUGE 5/10 Georgia 5/11 Florida NCAA CENTRAL REGIONAL - AUSTII 5/23 vs. Houston 5/24 vs. Lamar 1986 (55-14) • Coach Skip Ben SEC Champions SEC Champions SEC Tournament Champions NCAA South I Regional Champ College World Series - 5th Pla 2/18 Louisiana College 2/19 New Orleans 2/22 Arkansas 2/22 Arkansas 2/24 Southwestern La. 2/26 vs. Southeastern La. 3/1 at Florida	LA. L, 6-8 L, 2-5 N,TEXAS L, 4-11 L, 3-4 rtman bions ace W, 8-0 W, 3-2 W, 8-7 L, 6-7 W, 4-0 W, 17-4 W, 9-1 W, 18-4
SEC TOURNAMENT - BATON ROUGE 5/10 Georgia 5/11 Florida NCAA CENTRAL REGIONAL - AUSTII 5/23 vs. Houston 5/24 vs. Lamar 1986 (55-14) • Coach Skip Ben SEC Champions SEC Champions SEC Tournament Champions NCAA South I Regional Champ College World Series - 5th Pla 2/18 Louisiana College 2/19 New Orleans 2/22 Arkansas 2/22 Arkansas 2/24 Southwestern La. 2/26 vs. Southeastern La. 3/1 at Florida 3/1 at Florida	LA. L, 6-8 L, 2-5 N,TEXAS L, 4-11 L, 3-4 rtman bions ace W, 8-0 W, 3-2 W, 8-7 L, 6-7 W, 4-0 W, 17-4 W, 9-1 W, 18-4 W, 12-5
SEC TOURNAMENT - BATON ROUGE 5/10 Georgia 5/11 Florida NCAA CENTRAL REGIONAL - AUSTII 5/23 vs. Houston 5/24 vs. Lamar 1986 (55-14) • Coach Skip Ben SEC Champions SEC Champions SEC Tournament Champions NCAA South I Regional Champ College World Series - 5th Pla 2/18 Louisiana College 2/19 New Orleans 2/22 Arkansas 2/22 Arkansas 2/24 Southwestern La. 2/26 vs. Southeastern La. 3/1 at Florida 3/1 at Florida 3/2 at Florida 3/4 Northeast La.	LA. L, 6-8 L, 2-5 N,TEXAS L, 4-11 L, 3-4 rtman bions ace W, 8-0 W, 3-2 W, 8-7 L, 6-7 W, 4-0 W, 17-4 W, 9-1 W, 18-4 W, 12-5 W, 14-6
SEC TOURNAMENT - BATON ROUGE 5/10 Georgia 5/11 Florida NCAA CENTRAL REGIONAL - AUSTII 5/23 vs. Houston 5/24 vs. Lamar 1986 (55-14) • Coach Skip Ben SEC Champions SEC Champions SEC Champions SEC Champions NCAA South I Regional Champ College World Series - 5th Pla 2/18 Louisiana College 2/19 New Orleans 2/24 Arkansas 2/24 Arkansas 2/24 Southwestern La. 2/26 vs. Southeastern La. 3/1 at Florida 3/1 at Florida 3/1 at Florida 3/1 At Northeast La. 3/6 Tulane	LA. L, 6-8 L, 2-5 N,TEXAS L, 4-11 L, 3-4 rtman bions ace W, 8-0 W, 3-2 W, 8-7 L, 6-7 W, 4-0 W, 17-4 W, 12-5 W, 14-6 W, 12-1
SEC TOURNAMENT - BATON ROUGE 5/10 Georgia 5/11 Florida NCAA CENTRAL REGIONAL - AUSTII 5/23 vs. Houston 5/24 vs. Lamar 1986 (55-14) • Coach Skip Ben SEC Champions SEC Champions SEC Tournament Champions NCAA South I Regional Champ College World Series - 5th Pla 2/18 Louisiana College 2/19 New Orleans 2/24 Arkansas 2/24 Arkansas 2/24 Southwestern La. 2/26 vs. Southeastern La. 3/1 at Florida 3/1 at Florida 3/1 at Florida 3/1 At Northeast La. 3/6 Tulane 3/8 Kentucky	LA. L, 6-8 L, 2-5 N,TEXAS L, 4-11 L, 3-4 rtman bions ace W, 8-0 W, 3-2 W, 8-7 L, 6-7 W, 4-0 W, 12-5 W, 14-6 W, 12-1 W, 8-7
SEC TOURNAMENT - BATON ROUGE 5/10 Georgia 5/11 Florida NCAA CENTRAL REGIONAL - AUSTII 5/23 vs. Houston 5/24 vs. Lamar 1986 (55-14) • Coach Skip Ben SEC Champions SEC Tournament Champions NCAA South I Regional Champ College World Series - 5th Pla 2/18 Louisiana College 2/19 New Orleans 2/22 Arkansas 2/23 Arkansas 2/24 Southwestern La. 2/26 vs. Southeastern La. 3/1 at Florida 3/1 at Florida 3/1 at Florida 3/2 at Florida 3/4 Northeast La. 3/6 Tulane 3/8 Kentucky 3/8 Kentucky	LA. L, 6-8 L, 2-5 N,TEXAS L, 4-11 L, 3-4 rtman bions ace W, 8-0 W, 3-2 W, 8-7 L, 6-7 W, 4-0 W, 12-5 W, 14-6 W, 12-1 W, 8-7 W, 5-1
SEC TOURNAMENT - BATON ROUGE 5/10 Georgia 5/11 Florida NCAA CENTRAL REGIONAL - AUSTII 5/23 vs. Houston 5/24 vs. Lamar 1986 (55-14) • Coach Skip Ben SEC Champions SEC Champions SEC Tournament Champions NCAA South I Regional Champ College World Series - 5th Pla 2/18 Louisiana College 2/19 New Orleans 2/24 Arkansas 2/24 Arkansas 2/24 Southwestern La. 2/26 vs. Southeastern La. 3/1 at Florida 3/1 at Florida 3/1 at Florida 3/1 At Northeast La. 3/6 Tulane 3/8 Kentucky	LA. L, 6-8 L, 2-5 N,TEXAS L, 4-11 L, 3-4 rtman bions ace W, 8-0 W, 3-2 W, 8-7 L, 6-7 W, 4-0 W, 17-4 W, 12-5 W, 14-6 W, 12-1 W, 8-7 W, 5-1 W, 12-10
SEC TOURNAMENT - BATON ROUGE 5/10 Georgia 5/11 Florida NCAA CENTRAL REGIONAL - AUSTII 5/23 vs. Houston 5/24 vs. Lamar 1986 (55-14) • Coach Skip Ben SEC Champions SEC Tournament Champions NCAA South I Regional Champ College World Series - 5th Pla 2/18 Louisiana College 2/19 New Orleans 2/22 Arkansas 2/24 Arkansas 2/24 Southwestern La. 2/26 vs. Southeastern La. 3/1 at Florida 3/1 at Florida 3/2 at Florida 3/2 at Florida 3/4 Northeast La. 3/6 Tulane 3/8 Kentucky 3/8 Kentucky	LA. L, 6-8 L, 2-5 N,TEXAS L, 4-11 L, 3-4 rtman bions ace W, 8-0 W, 3-2 W, 8-7 L, 6-7 W, 4-0 W, 12-5 W, 14-6 W, 12-1 W, 8-7 W, 5-1
SEC TOURNAMENT - BATON ROUGE 5/10 Georgia 5/11 Florida NCAA CENTRAL REGIONAL - AUSTII 5/23 vs. Houston 5/24 vs. Lamar 1986 (55-14) • Coach Skip Ben SEC Champions SEC Tournament Champions NCAA South I Regional Champ College World Series - 5th Pla 2/18 Louisiana College 2/19 New Orleans 2/22 Arkansas 2/23 Arkansas 2/24 Southwestern La. 2/26 vs. Southeastern La. 3/1 at Florida 3/2 at Florida 3/2 at Florida 3/4 Northeast La. 3/6 Tulane 3/8 Kentucky 3/9 Kentucky 3/11 Southeastern La.	LA. L, 6-8 L, 2-5 N,TEXAS L, 4-11 L, 3-4 rtman bions ace W, 8-0 W, 3-2 W, 8-7 L, 6-7 W, 4-0 W, 17-4 W, 12-5 W, 14-6 W, 12-1 W, 8-7 W, 5-1 W, 12-10 W, 15-3
SEC TOURNAMENT - BATON ROUGE 5/10 Georgia 5/11 Florida NCAA CENTRAL REGIONAL - AUSTII 5/23 vs. Houston 5/24 vs. Lamar 1986 (55-14) • Coach Skip Ben SEC Champions SEC Champions SEC Tournament Champions NCAA South I Regional Champ College World Series - 5th Pla 2/18 Louisiana College 2/19 New Orleans 2/22 Arkansas 2/24 Southwestern La. 2/24 vs. Southeastern La. 2/24 vs. Southeastern La. 3/1 at Florida 3/2 at Florida 3/2 At Florida 3/4 Northeast La. 3/6 Tulane 3/8 Kentucky 3/9 Kentucky 3/11 Southeastern La. 3/14 Kansas State	LA. L, 6-8 L, 2-5 N,TEXAS L, 4-11 L, 3-4 rtman bions ace W, 8-0 W, 3-2 W, 8-7 L, 6-7 W, 4-0 W, 17-4 W, 18-4 W, 12-5 W, 14-6 W, 12-1 W, 8-7 W, 5-1 W, 12-10 W, 15-3 W, 8-4

#### **All-Time Results**

	1.1.2
4/2 at Nicholls State	L, 1-2
4/3 Northwestern State	W, 24-0
4/5 Mississippi	W, 9-6
4/5 Mississippi	L, 3-6
4/6 Mississippi	W, 10-1
4/8 Louisiana Tech	W, 4-3
4/9 Nicholls State	W, 14-4
4/12 at Miss. State	W, 4-0
4/12 at Miss. State	W, 4-0
4/13 at Miss. State	L, 5-6
4/15 Southwestern La.	W, 5-4
4/16 at New Orleans	L, 2-8
4/19 Georgia	W, 3-1
4/19 Georgia	L, 8-11
4/20 Georgia	W, 11-8
4/23 Southern	W, 18-5
4/24 at Tulane	W, 10-5
4/26 at Vanderbilt	W, 14-4
4/26 at Vanderbilt	W, 7-5
4/27 at Vanderbilt	L, 4-6
4/29 at New Orleans	L, 1-7
4/30 Centenary	W, 12-3
5/3 Auburn	W, 7-1
5/3 Auburn	W, 12-3
5/4 Auburn	W, 4-3
SEC TOURNAMENT - BATON ROUG	E, LA.
5/9 Georgia	W, 10-6
5/10 Alabama	W, 10-7
5/11 Georgia	W, 8-4
o, i i occigia	11, 0 4
E/17 Alabama	1 1 5
5/17 Alabama	L, 1-5
5/17 Alabama	W, 4-2
5/18 Alabama	L, 2-8
5/19 at Florida State	L, 4-6
NCAA SOUTH I REGIONAL - BATON	ROUGE, LA.
NCAA SOUTH I REGIONAL - BATON 5/22 Jackson State	ROUGE, LA. W, 14-11
5/22 Jackson State	W, 14-11
5/22 Jackson State 5/23 Oklahoma	W, 14-11 W, 8-5
5/22 Jackson State 5/23 Oklahoma 5/24 Louisiana Tech	W, 14-11 W, 8-5 W, 7-4 W, 7-6
5/22 Jackson State 5/23 Oklahoma 5/24 Louisiana Tech 5/25 Tulane	W, 14-11 W, 8-5 W, 7-4 W, 7-6
5/22 Jackson State 5/23 Oklahoma 5/24 Louisiana Tech 5/25 Tulane <b>COLLEGE WORLD SERIES - OMAHA</b> 5/30 vs. Loyola-Marymount	W, 14-11 W, 8-5 W, 7-4 W, 7-6 I, NEB. L, 3-4
5/22 Jackson State 5/23 Oklahoma 5/24 Louisiana Tech 5/25 Tulane <b>COLLEGE WORLD SERIES - OMAHA</b> 5/30 vs. Loyola-Marymount 6/1 vs. Maine	W, 14-11 W, 8-5 W, 7-4 W, 7-6 <b>, NEB.</b> L, 3-4 W, 8-4
5/22 Jackson State 5/23 Oklahoma 5/24 Louisiana Tech 5/25 Tulane <b>COLLEGE WORLD SERIES - OMAHA</b> 5/30 vs. Loyola-Marymount	W, 14-11 W, 8-5 W, 7-4 W, 7-6 I, NEB. L, 3-4
5/22 Jackson State 5/23 Oklahoma 5/24 Louisiana Tech 5/25 Tulane <b>COLLEGE WORLD SERIES - OMAHA</b> 5/30 vs. Loyola-Marymount 6/1 vs. Maine 6/5 vs. Miami, Fla.	W, 14-11 W, 8-5 W, 7-4 W, 7-6 , NEB. L, 3-4 K, 8-4 L, 3-4
5/22 Jackson State 5/23 Oklahoma 5/24 Louisiana Tech 5/25 Tulane COLLEGE WORLD SERIES - OMAHA 5/30 vs. Loyola-Marymount 6/1 vs. Maine 6/5 vs. Miami, Fla. 1987 (49-19) • Coach Skip B	W, 14-11 W, 8-5 W, 7-4 W, 7-6 I, NEB. L, 3-4 L, 3-4 L, 3-4
5/22 Jackson State 5/23 Oklahoma 5/24 Louisiana Tech 5/25 Tulane COLLEGE WORLD SERIES - OMAHA 5/30 vs. Loyola-Marymount 6/1 vs. Maine 6/5 vs. Miami, Fla. 1987 (49-19) • Coach Skip B NCAA South II Regional Char	W, 14-11 W, 8-5 W, 7-4 W, 7-6 I, NEB. L, 3-4 L, 3-4 L, 3-4
5/22 Jackson State 5/23 Oklahoma 5/24 Louisiana Tech 5/25 Tulane COLLEGE WORLD SERIES - OMAHA 5/30 vs. Loyola-Marymount 6/1 vs. Maine 6/5 vs. Miami, Fla. 1987 (49-19) • Coach Skip B NCAA South II Regional Char College World Series - 4th P	W, 14-11 W, 8-5 W, 7-4 W, 7-6 , NEB. L, 3-4 W, 8-4 L, 3-4 ertman npions 'lace
5/22 Jackson State 5/23 Oklahoma 5/24 Louisiana Tech 5/25 Tulane COLLEGE WORLD SERIES - OMAHA 5/30 vs. Loyola-Marymount 6/1 vs. Maine 6/5 vs. Miami, Fla. 1987 (49-19) • Coach Skip B NCAA South II Regional Char College World Series - 4th P 2/17 Louisiana College	W, 14-11 W, 8-5 W, 7-4 W, 7-6 , NEB. L, 3-4 U, 8-4 L, 3-4 ertman mpions lace W, 11-0
5/22 Jackson State 5/23 Oklahoma 5/24 Louisiana Tech 5/25 Tulane COLLEGE WORLD SERIES - OMAHA 5/30 vs. Loyola-Marymount 6/1 vs. Maine 6/5 vs. Miami, Fla. 1987 (49-19) • Coach Skip B NCAA South II Regional Char College World Series - 4th P 2/17 Louisiana College 2/18 Louisiana College	W, 14-11 W, 8-5 W, 7-4 W, 7-6 , NEB. L, 3-4 W, 8-4 L, 3-4 ertman mpions 'lace W, 11-0 W, 13-0
5/22 Jackson State 5/23 Oklahoma 5/24 Louisiana Tech 5/25 Tulane COLLEGE WORLD SERIES - OMAHA 5/30 vs. Loyola-Marymount 6/1 vs. Maine 6/5 vs. Miami, Fla. 1987 (49-19) • Coach Skip B NCAA South II Regional Char College World Series - 4th P 2/17 Louisiana College 2/18 Louisiana College 2/20 vs. Miami (Fla.)*	W, 14-11 W, 8-5 W, 7-4 W, 7-6 , NEB. L, 3-4 W, 8-4 L, 3-4 ertman mpions 'lace W, 11-0 W, 13-0 L, 2-7
5/22 Jackson State 5/23 Oklahoma 5/24 Louisiana Tech 5/25 Tulane COLLEGE WORLD SERIES - OMAHA 5/30 vs. Loyola-Marymount 6/1 vs. Maine 6/5 vs. Miami, Fla. 1987 (49-19) • Coach Skip B NCAA South II Regional Char College World Series - 4th P 2/17 Louisiana College 2/18 Louisiana College 2/20 vs. Miami (Fla.)* 2/21 vs. Florida*	W, 14-11 W, 8-5 W, 7-4 W, 7-6 , NEB. L, 3-4 W, 8-4 L, 3-4 L, 3-4 ertman mpions tlace W, 11-0 W, 13-0 L, 2-7 W, 5-2
5/22 Jackson State 5/23 Oklahoma 5/24 Louisiana Tech 5/25 Tulane COLLEGE WORLD SERIES - OMAHA 5/30 vs. Loyola-Marymount 6/1 vs. Maine 6/5 vs. Miami, Fla. 1987 (49-19) • Coach Skip B NCAA South II Regional Char College World Series - 4th P 2/17 Louisiana College 2/18 Louisiana College 2/20 vs. Miami (Fla.)* 2/21 vs. Florida* 2/22 vs. Florida State*	W, 14-11 W, 8-5 W, 7-4 W, 7-6 , NEB. L, 3-4 W, 8-4 L, 3-4 ertman mpions 'lace W, 11-0 W, 13-0 L, 2-7 W, 5-2 L, 1-2
5/22 Jackson State 5/23 Oklahoma 5/24 Louisiana Tech 5/25 Tulane COLLEGE WORLD SERIES - OMAHA 5/30 vs. Loyola-Marymount 6/1 vs. Maine 6/5 vs. Miami, Fla. 1987 (49-19) • Coach Skip B NCAA South II Regional Char College World Series - 4th P 2/17 Louisiana College 2/18 Louisiana College 2/18 Louisiana College 2/20 vs. Miami (Fla.)* 2/21 vs. Florida* 2/22 vs. Florida State* 2/28 Wichita State	W, 14-11 W, 8-5 W, 7-4 W, 7-6 J, NEB. L, 3-4 W, 8-4 L, 3-4 W, 8-4 L, 3-4 W, 8-4 L, 3-4 W, 11-0 W, 13-0 L, 2-7 W, 5-2 L, 1-2 W, 14-6
5/22 Jackson State 5/23 Oklahoma 5/24 Louisiana Tech 5/25 Tulane COLLEGE WORLD SERIES - OMAHA 5/30 vs. Loyola-Marymount 6/1 vs. Maine 6/5 vs. Miami, Fla. 1987 (49-19) • Coach Skip B NCAA South II Regional Char College World Series - 4th P 2/17 Louisiana College 2/18 Louisiana College 2/20 vs. Miami (Fla.)* 2/21 vs. Florida* 2/22 vs. Florida State*	W, 14-11 W, 8-5 W, 7-4 W, 7-6 J, NEB. L, 3-4 W, 8-4 L, 3-4 W, 8-4 L, 3-4 W, 8-4 L, 3-4 W, 8-4 L, 3-4 Uace W, 11-0 W, 11-0 W, 13-0 L, 2-7 W, 5-2 L, 1-2 W, 14-6 W, 12-2
5/22 Jackson State 5/23 Oklahoma 5/24 Louisiana Tech 5/25 Tulane COLLEGE WORLD SERIES - OMAHA 5/30 vs. Loyola-Marymount 6/1 vs. Maine 6/5 vs. Miami, Fla. 1987 (49-19) • Coach Skip B NCAA South II Regional Char College World Series - 4th P 2/17 Louisiana College 2/18 Louisiana College 2/18 Louisiana College 2/20 vs. Miami (Fla.)* 2/21 vs. Florida* 2/22 vs. Florida State* 2/28 Wichita State	W, 14-11 W, 8-5 W, 7-4 W, 7-6 J, NEB. L, 3-4 W, 8-4 L, 3-4 W, 8-4 L, 3-4 W, 8-4 L, 3-4 W, 11-0 W, 13-0 L, 2-7 W, 5-2 L, 1-2 W, 14-6
5/22 Jackson State 5/23 Oklahoma 5/24 Louisiana Tech 5/25 Tulane COLLEGE WORLD SERIES - OMAHA 5/30 vs. Loyola-Marymount 6/1 vs. Maine 6/5 vs. Miami, Fla. 1987 (49-19) • Coach Skip B NCAA South II Regional Char College World Series - 4th P 2/17 Louisiana College 2/18 Louisiana College 2/18 Louisiana College 2/20 vs. Miami (Fla.)* 2/21 vs. Florida* 2/22 vs. Florida State* 2/28 Wichita State 3/1 Wichita State	W, 14-11 W, 8-5 W, 7-4 W, 7-6 J, NEB. L, 3-4 W, 8-4 L, 3-4 W, 8-4 L, 3-4 W, 8-4 L, 3-4 W, 8-4 L, 3-4 Uace W, 11-0 W, 11-0 W, 13-0 L, 2-7 W, 5-2 L, 1-2 W, 14-6 W, 12-2
5/22 Jackson State 5/23 Oklahoma 5/24 Louisiana Tech 5/25 Tulane COLLEGE WORLD SERIES - OMAHA 5/30 vs. Loyola-Marymount 6/1 vs. Maine 6/5 vs. Miami, Fla. 1987 (49-19) • Coach Skip B NCAA South II Regional Char College World Series - 4th P 2/17 Louisiana College 2/18 Louisiana College 2/18 Louisiana College 2/20 vs. Miami (Fla.)* 2/21 vs. Florida* 2/22 vs. Florida State* 2/28 Wichita State 3/1 Wichita State	W, 14-11 W, 8-5 W, 7-4 W, 7-6 , NEB. L, 3-4 W, 8-4 L, 3-4 ertman mpions lace W, 11-0 W, 13-0 L, 2-7 W, 5-2 L, 1-2 W, 14-6 W, 12-2 W, 9-3
5/22 Jackson State 5/23 Oklahoma 5/24 Louisiana Tech 5/25 Tulane COLLEGE WORLD SERIES - OMAHA 5/30 vs. Loyola-Marymount 6/1 vs. Maine 6/5 vs. Miami, Fla. 1987 (49-19) • Coach Skip B NCAA South II Regional Char College World Series - 4th P 2/17 Louisiana College 2/18 Louisiana College 2/18 Louisiana College 2/20 vs. Miami (Fla.)* 2/21 vs. Florida* 2/22 vs. Florida State* 2/28 Wichita State 3/1 Wichita State 3/1 Wichita State 3/1 Wichita State	W, 14-11 W, 8-5 W, 7-4 W, 7-6 , NEB. L, 3-4 W, 8-4 L, 3-4 ertman mpions 'lace W, 11-0 W, 13-0 L, 2-7 W, 5-2 L, 1-2 W, 14-6 W, 12-2 W, 9-3 W, 15-4
5/22 Jackson State 5/23 Oklahoma 5/24 Louisiana Tech 5/25 Tulane COLLEGE WORLD SERIES - OMAHA 5/30 vs. Loyola-Marymount 6/1 vs. Maine 6/5 vs. Miami, Fla. 1987 (49-19) • Coach Skip B NCAA South II Regional Char College World Series - 4th P 2/17 Louisiana College 2/18 Louisiana College 2/20 vs. Miami (Fla.)* 2/21 vs. Florida State* 2/22 vs. Florida State* 2/28 Wichita State 3/1 Wichita State 3/1 Wichita State 3/1 Wichita State 3/4 Southern 3/5 Southwestern La.	W, 14-11 W, 8-5 W, 7-4 W, 7-6 , NEB. L, 3-4 W, 8-4 L, 3-4 W, 8-4 L, 3-4 ertman mpions 'lace W, 11-0 W, 13-0 L, 2-7 W, 5-2 L, 1-2 W, 14-6 W, 12-2 W, 9-3 W, 15-4 W, 7-4
5/22 Jackson State 5/23 Oklahoma 5/24 Louisiana Tech 5/25 Tulane COLLEGE WORLD SERIES - OMAHA 5/30 vs. Loyola-Marymount 6/1 vs. Maine 6/5 vs. Miami, Fla. 1987 (49-19) • Coach Skip B NCAA South II Regional Char College World Series - 4th P 2/17 Louisiana College 2/18 Louisiana College 2/18 Louisiana College 2/20 vs. Miami (Fla.)* 2/21 vs. Florida* 2/22 vs. Florida * 2/22 vs. Florida State* 3/1 Wichita State 3/1 Wichita State 3/1 Wichita State 3/4 Southern 3/5 Southwestern La. 3/9 Florida	W, 14-11 W, 8-5 W, 7-4 W, 7-6 , NEB. L, 3-4 W, 8-4 L, 3-4 ertman mpions 'lace W, 11-0 W, 13-0 L, 2-7 W, 13-0 L, 2-7 W, 5-2 L, 1-2 W, 14-6 W, 12-2 W, 9-3 W, 15-4 W, 7-4 W, 9-1 L, 3-5
5/22 Jackson State 5/23 Oklahoma 5/24 Louisiana Tech 5/25 Tulane COLLEGE WORLD SERIES - OMAHA 5/30 vs. Loyola-Marymount 6/1 vs. Maine 6/5 vs. Miami, Fla. 1987 (49-19) • Coach Skip B NCAA South II Regional Char College World Series - 4th P 2/17 Louisiana College 2/18 Louisiana College 2/20 vs. Miami (Fla.)* 2/21 vs. Florida* 2/22 vs. Florida* 2/22 vs. Florida State* 3/1 Wichita State 3/1 Wichita State 3/1 Wichita State 3/4 Southern 3/5 Southwestern La. 3/9 Florida 3/14 at Kentucky	W, 14-11 W, 8-5 W, 7-4 W, 7-6 , NEB. L, 3-4 W, 8-4 L, 3-4 W, 8-4 L, 3-4 ertman mpions 'lace W, 11-0 W, 13-0 L, 2-7 W, 14-6 W, 12-2 W, 14-6 W, 7-4 W, 7-4 W, 7-4 W, 9-1 L, 3-5 L, 2-7
5/22 Jackson State 5/23 Oklahoma 5/24 Louisiana Tech 5/25 Tulane COLLEGE WORLD SERIES - OMAHA 5/30 vs. Loyola-Marymount 6/1 vs. Maine 6/5 vs. Miami, Fla. 1987 (49-19) • Coach Skip B NCAA South II Regional Char College World Series - 4th P 2/17 Louisiana College 2/18 Louisiana College 2/20 vs. Miami (Fla.)* 2/21 vs. Florida State* 2/28 Wichta State 3/1 Wichita State 3/1 Wichita State 3/1 Wichita State 3/1 Wichita State 3/4 Southern 3/5 Southwestern La. 3/9 Florida 3/14 at Kentucky	W, 14-11 W, 8-5 W, 7-4 W, 7-6 , NEB. L, 3-4 W, 8-4 L, 3-4 W, 8-4 L, 3-4 ertman mpions 'lace W, 11-0 W, 13-0 L, 2-7 W, 13-0 L, 2-7 W, 14-6 W, 7-4 W, 9-3 W, 15-4 W, 7-4 W, 9-1 L, 3-5 L, 2-7 W, 8-4
5/22 Jackson State 5/23 Oklahoma 5/24 Louisiana Tech 5/25 Tulane <b>COLLEGE WORLD SERIES - OMAHA</b> 5/30 vs. Loyola-Marymount 6/1 vs. Maine 6/5 vs. Miami, Fla. <b>1987 (49-19) • Coach Skip B</b> <b>NCAA South II Regional Char</b> <b>College World Series - 4th P</b> 2/17 Louisiana College 2/18 Louisiana College 2/20 vs. Miami (Fla.)* 2/21 vs. Florida State* 2/28 Wichta State 3/1 Wichita State 3/1 Wichita State 3/4 Southern 3/5 Southwestern La. 3/9 Florida 3/14 at Kentucky 3/15 at Kentucky	W, 14-11 W, 8-5 W, 7-4 W, 7-6 , NEB. L, 3-4 W, 8-4 L, 3-4 W, 8-4 L, 3-4 ertman npions 'lace W, 11-0 W, 13-0 L, 2-7 W, 12-2 W, 12-2 W, 9-3 W, 15-4 W, 7-4 W, 9-1 L, 3-5 L, 2-7 W, 8-4 W, 5-0
5/22 Jackson State 5/23 Oklahoma 5/24 Louisiana Tech 5/25 Tulane <b>COLLEGE WORLD SERIES - OMAHA</b> 5/30 vs. Loyola-Marymount 6/1 vs. Maine 6/5 vs. Miami, Fla. <b>1987 (49-19) • Coach Skip B</b> <b>NCAA South II Regional Char</b> <b>College World Series - 4th P</b> 2/17 Louisiana College 2/18 Louisiana College 2/20 vs. Miami (Fla.)* 2/21 vs. Florida State* 2/28 Wichita State 3/1 Wichita State 3/4 Southern 3/5 Southwestern La. 3/9 Florida 3/14 at Kentucky 3/18 Texas-Arlington	W, 14-11 W, 8-5 W, 7-4 W, 7-6 , NEB. L, 3-4 W, 8-4 L, 3-4 ertman npions 'lace W, 11-0 W, 13-0 L, 2-7 W, 13-0 L, 2-7 W, 5-2 L, 1-2 W, 12-2 W, 12-2 W, 9-3 W, 15-4 W, 7-4 W, 7-4 W, 9-1 L, 3-5 L, 2-7 W, 8-4 W, 5-0 W, 17-2
5/22 Jackson State 5/23 Oklahoma 5/24 Louisiana Tech 5/25 Tulane <b>COLLEGE WORLD SERIES - OMAHA</b> 5/30 vs. Loyola-Marymount 6/1 vs. Maine 6/5 vs. Miami, Fla. <b>1987 (49-19) • Coach Skip B</b> <b>NCAA South II Regional Char</b> <b>College World Series - 4th P</b> 2/17 Louisiana College 2/18 Louisiana College 2/18 Louisiana College 2/20 vs. Miami (Fla.)* 2/21 vs. Florida State* 2/28 Wichita State 3/1 Wichita State 3/1 Wichita State 3/4 Southern 3/5 Southwestern La. 3/9 Florida 3/14 at Kentucky 3/14 at Kentucky 3/18 Texas-Arlington 3/18 Texas-Arlington	W, 14-11 W, 8-5 W, 7-4 W, 7-6 , NEB. L, 3-4 W, 8-4 L, 3-4 W, 8-4 L, 3-4 ertman npions 'lace W, 11-0 W, 13-0 L, 2-7 W, 5-2 L, 1-2 W, 12-2 W, 9-3 W, 15-4 W, 7-4 W, 9-1 L, 3-5 L, 2-7 W, 8-4 W, 5-0 W, 17-2 W, 4-3
5/22 Jackson State 5/23 Oklahoma 5/24 Louisiana Tech 5/25 Tulane <b>COLLEGE WORLD SERIES - OMAHA</b> 5/30 vs. Loyola-Marymount 6/1 vs. Maine 6/5 vs. Miami, Fla. <b>1987 (49-19) • Coach Skip B</b> <b>NCAA South II Regional Char</b> <b>College World Series - 4th P</b> 2/17 Louisiana College 2/18 Louisiana College 2/20 vs. Miami (Fla.)* 2/21 vs. Florida State* 2/28 Wichita State 3/1 Wichita State 3/1 Wichita State 3/4 Southern 3/5 Southwestern La. 3/9 Florida 3/14 at Kentucky 3/14 at Kentucky 3/18 Texas-Arlington 3/19 Missouri	W, 14-11 W, 8-5 W, 7-4 W, 7-6 , NEB. L, 3-4 W, 8-4 L, 3-4 W, 8-4 L, 3-4 ertman npions lace W, 11-0 W, 13-0 L, 2-7 W, 13-0 L, 2-7 W, 14-6 W, 12-2 W, 14-6 W, 12-2 W, 15-4 W, 9-1 L, 3-5 L, 2-7 W, 8-4 W, 5-0 W, 17-2 W, 4-3 W, 8-5
5/22 Jackson State 5/23 Oklahoma 5/24 Louisiana Tech 5/25 Tulane <b>COLLEGE WORLD SERIES - OMAHA</b> 5/30 vs. Loyola-Marymount 6/1 vs. Maine 6/5 vs. Miami, Fla. <b>1987 (49-19) • Coach Skip B</b> <b>NCAA South II Regional Char</b> <b>College World Series - 4th P</b> 2/17 Louisiana College 2/18 Louisiana College 2/20 vs. Miami (Fla.)* 2/21 vs. Florida* 2/22 vs. Florida State* 2/28 Wichita State 3/1 Wichita State 3/1 Wichita State 3/4 Southern 3/5 Southwestern La. 3/9 Florida 3/14 at Kentucky 3/14 at Kentucky 3/18 Texas-Arlington 3/19 Missouri 3/20 Oral Roberts	W, 14-11 W, 8-5 W, 7-4 W, 7-6 J, NEB. L, 3-4 W, 8-4 L, 3-4 W, 8-4 L, 3-4 ertman npions lace W, 11-0 W, 13-0 L, 2-7 W, 5-2 L, 1-2 W, 14-6 W, 12-2 W, 9-3 W, 15-4 W, 7-4 W, 9-1 L, 3-5 L, 2-7 W, 8-4 W, 5-0 W, 17-2 W, 8-5 W, 20-5
5/22 Jackson State 5/23 Oklahoma 5/24 Louisiana Tech 5/25 Tulane <b>COLLEGE WORLD SERIES - OMAHA</b> 5/30 vs. Loyola-Marymount 6/1 vs. Maine 6/5 vs. Miami, Fla. <b>1987 (49-19) • Coach Skip B</b> <b>NCAA South II Regional Char</b> <b>College World Series - 4th P</b> 2/17 Louisiana College 2/18 Louisiana College 2/20 vs. Miami (Fla.)* 2/21 vs. Florida* 2/22 vs. Florida State* 2/28 Wichita State 3/1 Wichita State 3/1 Wichita State 3/4 Southern 3/5 Southwestern La. 3/9 Florida 3/14 at Kentucky 3/14 at Kentucky 3/18 Texas-Arlington 3/19 Missouri 3/20 Oral Roberts 3/21 Oral Roberts 3/21 Oral Roberts	W, 14-11 W, 8-5 W, 7-4 W, 7-6 J, NEB. L, 3-4 W, 8-4 L, 3-4 W, 8-4 L, 3-4 ertman npions lace W, 11-0 W, 13-0 L, 2-7 W, 13-0 L, 2-7 W, 5-2 L, 1-2 W, 14-6 W, 12-2 W, 9-3 W, 15-4 W, 9-1 L, 3-5 L, 2-7 W, 8-4 W, 5-0 W, 17-2 W, 8-5 W, 20-5 W, 14-4
5/22 Jackson State 5/23 Oklahoma 5/24 Louisiana Tech 5/25 Tulane <b>COLLEGE WORLD SERIES - OMAHA</b> 5/30 vs. Loyola-Marymount 6/1 vs. Maine 6/5 vs. Miami, Fla. <b>1987 (49-19) • Coach Skip B</b> <b>NCAA South II Regional Char</b> <b>College World Series - 4th P</b> 2/17 Louisiana College 2/18 Louisiana College 2/20 vs. Miami (Fla.)* 2/21 vs. Florida* 2/22 vs. Florida State* 2/28 Wichita State 3/1 Wichita State 3/1 Wichita State 3/4 Southern 3/5 Southwestern La. 3/9 Florida 3/14 at Kentucky 3/14 at Kentucky 3/18 Texas-Arlington 3/19 Missouri 3/20 Oral Roberts 3/21 Oral Roberts 3/22 McNeese State	W, 14-11 W, 8-5 W, 7-4 W, 7-6 J, NEB. L, 3-4 W, 8-4 L, 3-4 W, 8-4 L, 3-4 ertman npions lace W, 11-0 W, 13-0 L, 2-7 W, 13-0 L, 2-7 W, 5-2 L, 1-2 W, 14-2 W, 14-4 W, 9-1 L, 3-5 L, 2-7 W, 8-4 W, 15-0 W, 15-2 W, 9-1 L, 3-5 L, 2-7 W, 8-4 W, 15-0 W, 15-2 W, 8-4 W, 15-2 W, 9-1 L, 3-5 L, 2-7 W, 8-4 W, 15-0 W, 15-2 W, 9-1 L, 3-5 L, 2-7 W, 8-4 W, 15-2 W, 15-2 W, 9-1 L, 3-5 L, 2-7 W, 8-4 W, 15-2 W, 9-1 L, 3-5 L, 2-7 W, 8-4 W, 15-2 W, 9-1 L, 3-5 L, 2-7 W, 8-4 W, 15-2 W, 9-1 L, 3-5 L, 2-7 W, 8-2 W, 15-2 W, 9-1 L, 3-5 L, 2-7 W, 8-2 W, 15-2 W, 9-1 L, 3-5 L, 2-7 W, 8-2 W, 15-2 W, 9-1 L, 3-5 L, 2-7 W, 8-4 W, 15-2 W, 9-1 L, 3-5 L, 2-7 W, 15-2 L, 2-7 W, 9-1 K, 9-1 W, 9-1 K, 9-1 W, 9-1 K, 9-1 W, 9-1 K, 9-1 W, 9-1 K, 9-1 W, 9-1 W
5/22 Jackson State 5/23 Oklahoma 5/24 Louisiana Tech 5/25 Tulane <b>COLLEGE WORLD SERIES - OMAHA</b> 5/30 vs. Loyola-Marymount 6/1 vs. Maine 6/5 vs. Miami, Fla. <b>1987 (49-19) • Coach Skip B</b> <b>NCAA South II Regional Char</b> <b>College World Series - 4th P</b> 2/17 Louisiana College 2/18 Louisiana College 2/20 vs. Miami (Fla.)* 2/21 vs. Florida* 2/22 vs. Florida State* 2/28 Wichita State 3/1 Wichita State 3/1 Wichita State 3/4 Southern 3/5 Southwestern La. 3/9 Florida 3/14 at Kentucky 3/14 at Kentucky 3/18 Texas-Arlington 3/19 Missouri 3/20 Oral Roberts 3/21 Oral Roberts 3/21 Oral Roberts	W, 14-11 W, 8-5 W, 7-4 W, 7-6 , NEB. L, 3-4 W, 8-4 L, 3-4 W, 8-4 L, 3-4 ertman npions lace W, 11-0 W, 13-0 L, 2-7 W, 13-0 L, 2-7 W, 5-2 L, 1-2 W, 14-6 W, 12-2 W, 9-3 W, 15-4 W, 9-1 L, 3-5 L, 2-7 W, 8-4 W, 5-0 W, 17-2 W, 8-5 W, 20-5 W, 14-4
5/22 Jackson State 5/23 Oklahoma 5/24 Louisiana Tech 5/25 Tulane <b>COLLEGE WORLD SERIES - OMAHA</b> 5/30 vs. Loyola-Marymount 6/1 vs. Maine 6/5 vs. Miami, Fla. <b>1987 (49-19) • Coach Skip B</b> <b>NCAA South II Regional Char</b> <b>College World Series - 4th P</b> 2/17 Louisiana College 2/18 Louisiana College 2/20 vs. Miami (Fla.)* 2/21 vs. Florida* 2/22 vs. Florida State* 2/28 Wichita State 3/1 Wichita State 3/1 Wichita State 3/4 Southern 3/5 Southwestern La. 3/9 Florida 3/14 at Kentucky 3/14 at Kentucky 3/18 Texas-Arlington 3/19 Missouri 3/20 Oral Roberts 3/21 Oral Roberts 3/22 McNeese State	W, 14-11 W, 8-5 W, 7-4 W, 7-6 J, NEB. L, 3-4 W, 8-4 L, 3-4 W, 8-4 L, 3-4 ertman npions lace W, 11-0 W, 13-0 L, 2-7 W, 13-0 L, 2-7 W, 5-2 L, 1-2 W, 14-2 W, 14-4 W, 9-1 L, 3-5 L, 2-7 W, 8-4 W, 15-0 W, 15-2 W, 9-1 L, 3-5 L, 2-7 W, 8-4 W, 15-0 W, 15-2 W, 8-4 W, 15-2 W, 9-1 L, 3-5 L, 2-7 W, 8-4 W, 15-0 W, 15-2 W, 9-1 L, 3-5 L, 2-7 W, 8-4 W, 15-2 W, 15-2 W, 9-1 L, 3-5 L, 2-7 W, 8-4 W, 15-2 W, 9-1 L, 3-5 L, 2-7 W, 8-4 W, 15-2 W, 9-1 L, 3-5 L, 2-7 W, 8-4 W, 15-2 W, 9-1 L, 3-5 L, 2-7 W, 8-2 W, 15-2 W, 9-1 L, 3-5 L, 2-7 W, 8-2 W, 15-2 W, 9-1 L, 3-5 L, 2-7 W, 8-2 W, 15-2 W, 9-1 L, 3-5 L, 2-7 W, 8-4 W, 15-2 W, 9-1 L, 3-5 L, 2-7 W, 15-2 L, 2-7 W, 9-1 K, 9-1 W, 9-1 K, 9-1 W, 9-1 K, 9-1 W, 9-1 K, 9-1 W, 9-1 K, 9-1 W, 9-1 W

## 2018 BASEBALL OFFICIAL YEARBOOK

3/18 New Orleans

3/23 at Alabama

3/23 at Alabama

3/25 at Northeast La.

3/27 at Stephen F. Austin

3/26 at Centenary

3/29 Tennessee

3/29 Tennessee

3/30 Tennessee

4/2 at Nicholls State

3/19 at Southwestern La. 3/22 at Alabama

W, 9-8

W, 5-4

W, 6-5

W, 8-6

L, 4-5

W, 13-5

W, 9-5

W, 10-7

W, 3-2

W, 3-2

W, 12-5

W, 8-3

3/26 Southeastern La.

3/28 Alabama

W, 11-3

L, 0-1

RECORDS

3/28 Alabama	W, 4-3
3/31 Northeast La.	W, 15-0
4/1 Centenary	W, 11-3
4/7 Southern	W, 15-4
4/8 at Tulane	W, 5-4
4/11 at Ole Miss	L, 0-4
4/11 at Ole Miss	L, 5-6
4/12 at Ole Miss	W, 6-3
4/14 at Centenary	W, 10-3
4/15 at Northeast La.	W, 9-3
4/16 at Louisiana Tech	L, 4-5
4/18 Miss. State	L, 4-5
4/18 Miss. State	W, 6-4
4/19 Miss. State	W, 6-5
4/20 Nicholls State	W, 10-5
4/21 Tulane	L, 7-9
4/22 Northwestern State	W, 11-0
4/22 Northwestern State	W, 8-7
4/25 at Georgia	L, 1-7
4/25 at Georgia	W, 12-3
4/26 at Georgia	L, 10-12
4/27 Southeastern La.	W, 14-4
4/29 at New Orleans	L, 1-3
5/1 at Nicholls State	W, 10-2
5/2 Vanderbilt	W, 1-0
5/2 Vanderbilt	L, 2-4
5/3 Vanderbilt	W, 11-8
5/9 at Auburn	W, 4-0
5/9 at Auburn	W, 6-1
5/10 at Auburn	L, 1-6
SEC TOURNAMENT - ATHENS, GA.	
5/14 vs. Auburn	L, 8-9
5/15 vs. Georgia	W, 4-2
5/16 vs. Kentucky	W, 4-1
5/16 vs. Auburn	W, 4-2
5/17 vs. Miss. State	L, 3-13
NCAA SOUTH II REGIONAL - NEW ORLE	
5/21 vs. Tulane	W, 5-3
5/22 vs. New Orleans	W, 14-1
5/23 vs. New Orleans	W, 3-0
5/24 vs. Cal State Fullerton	W, 7-3
COLLEGE WORLD SERIES - OMAHA, N	
5/29 vs. Florida State	W, 6-2
6/1 vs. Oklahoma State	L, 7-8
6/3 vs. Arkansas	W, 5-2
6/5 vs. Stanford	L, 5-6
* Busch Challenge I (New Orleans, L	
1988 (39-21) • Coach Skip Bert	man

#### IP

2/16 Southern	W, 21-1
2/21 vs. Florida State (at Orlando)	W, 9-4
2/23 Louisiana College	W, 9-2
2/24 McNeese State	W, 2-1
2/26 Mercer	W, 15-6
2/27 Mercer	W, 8-4
2/28 Mercer	W, 6-1
3/1 Centenary	W, 7-3
3/4 Rice	W, 13-3
3/5 Tennessee	W, 2-1
3/5 Tennessee	W, 4-2
3/6 Tennessee	W, 6-5
3/12 at Florida	L, 3-4
3/12 at Florida	W, 4-0
3/13 at Florida	L, 4-5
3/17 at Southeastern La.	L, 8-9
3/19 Kentucky	W, 3-1
3/19 Kentucky	W, 2-1
3/20 Kentucky	L, 1-3
3/22 at Nicholls State	L, 7-11
3/23 New Orleans	W, 4-1
3/25 vs. Cal State-Fullerton *	L, 2-7
3/26 vs. Southern California*	W, 11-7

W, 7-1

3/30 at Wichita State	L, 3-5
3/30 at Wichita State	L, 3-5
3/31 at Wichita State	L, 0-13
4/2 at Alabama	W, 3-1
4/2 at Alabama	W, 6-1
4/3 at Alabama	W, 7-3
4/6 Northeast La.	W, 8-7
4/7 at Tulane	W, 7-5
4/9 Ole Miss	W, 5-4
4/9 Ole Miss	W, 11-2
4/10 Ole Miss	W, 15-13
4/13 Tulane	W, 11-1
4/14 Southeastern La.	W, 14-11
4/16 at Miss. State	L, 3-4
4/16 at Miss. State	W, 4-2
4/17 at Miss. State	L, 0-1
4/19 Nicholls State	W, 9-2
4/20 at New Orleans	W, 6-2
4/21 Stephen F. Austin	W, 14-7
4/23 Georgia	W, 12-6
4/23 Georgia	L, 2-4
4/24 Georgia	W, 9-8
4/26 Northwestern La.	W, 11-2
4/26 Northwestern La.	L, 4-5
4/27 at McNeese State	L, 5-6
4/30 at Vanderbilt	L, 4-5
4/30 at Vanderbilt	L, 2-3
5/1 at Vanderbilt	W, 5-1
5/7 Auburn	L, 1-2
5/7 Auburn	L, 1-8
5/8 Auburn	L, 8-10
SEC TOURNAMENT - STARKVILLE,	MISS.
5/12 vs. Kentucky	L, 7-9
5/13 vs. Georgia	W, 7-3
5/14 vs. Florida	L, 2-7
5/19 Southern	W, 13-4
5/20 Southern	W, 10-7

* Busch Challenge II (New Orleans, La.)

#### 1989 (55-17) • Coach Skip Bertman NCAA Central Regional Champions **College World Series - 3rd Place**

College world Series - Sr	a Place
2/11 Texas Christian	W, 8-2
2/12 Texas Christian	W, 10-5
2/14 Southern Miss	W, 10-1
2/17 Mercer	W, 7-4
2/18 Mercer	W, 8-7
2/19 Mercer	W, 12-7
2/21 Louisiana College	W, 10-3
2/24 vs. Oklahoma State *	W, 6-0
2/25 vs. Oral Roberts *	W, 10-7
2/26 vs. Oklahoma *	L, 7-9 (11)
2/28 Southern	W, 19-6
3/1 at Southern	W, 5-0
3/4 at Tennessee	W, 7-0
3/4 at Tennessee	L, 1-5
3/5 at Tennessee	W, 9-3
3/8 New Orleans	W, 7-1
3/11 Florida	W, 10-0
3/12 Florida	W, 8-7
3/12 Florida	W, 2-1
3/14 George Washington	W, 8-3
3/15 St. John's	W, 11-8
3/16 St. John's	W, 12-5
3/18 at Kentucky	W, 11-7 (11)
3/19 at Kentucky	W, 15-0
3/19 at Kentucky	L, 9-12
3/23 Northwestern State	W, 6-5
3/24 Stephen F. Austin	W, 8-3
3/25 Stephen F. Austin	W, 14-1
3/26 at Tulane	W, 4-3
3/28 at Southwestern La.	W, 4-1

3/30 Tulane	W, 4-3 (13)
4/1 Alabama	W, 13-6
4/1 Alabama	W, 14-6
4/2 Alabama 4/5 Southern	W, 12-1
4/8 at Ole Miss	W, 9-4 W, 11-5
4/8 at Ole Miss	W, 11-3 W, 4-1
4/9 at Ole Miss	L, 1-2
4/11 Southeastern La.	W, 3-1
4/12 Nicholls State	L, 4-7
4/15 Mississippi State	L, 3-4
4/15 Mississippi State	L, 3-4 (8)
4/16 Mississippi State	W, 19-9
4/19 Southwestern La.	L, 6-9
4/20 at Northwestern St.	W, 14-6
4/22 at Georgia	W, 4-3 (10)
4/22 at Georgia	W, 7-1
4/23 at Georgia	L, 2-4
4/25 Northeast La.	W, 7-6
4/26 at New Orleans	W, 5-1
4/29 Vanderbilt	W, 8-4
4/29 Vanderbilt	W, 12-10
4/30 Vanderbilt 5/6 at Auburn	L, 2-9 L, 8-12
5/6 at Auburn	
5/7 at Auburn	L, 0-1 W, 8-1
SEC TOURNAMENT - GAINESVILLI	
5/11 vs. Georgia	W, 6-3
5/12 vs. Florida	L, 6-8
5/13 vs. Auburn	L, 5-8
5/19 Louisiana Tech	W, 17-2
5/20 Louisiana Tech	W, 7-1
5/21 Louisiana Tech	W, 8-5
NCAA CENTRAL REGIONAL -	
NCAA CENTRAL REGIONAL - COLLEGE STATION, TEXAS	
COLLEGE STATION, TEXAS 5/25 vs. UNLV	W, 12-10
COLLEGE STATION, TEXAS 5/25 vs. UNLV 5/26 vs. South Alabama	L, 4-6
COLLEGE STATION, TEXAS 5/25 vs. UNLV 5/26 vs. South Alabama 5/27 vs. UNLV	L, 4-6 W, 13-8
COLLEGE STATION, TEXAS 5/25 vs. UNLV 5/26 vs. South Alabama 5/27 vs. UNLV 5/27 vs. South Alabama	L, 4-6 W, 13-8 W, 6-5
COLLEGE STATION, TEXAS 5/25 vs. UNLV 5/26 vs. South Alabama 5/27 vs. UNLV 5/27 vs. South Alabama 5/28 at Texas A&M	L, 4-6 W, 13-8 W, 6-5 W, 13-5
COLLEGE STATION, TEXAS 5/25 vs. UNLV 5/26 vs. South Alabama 5/27 vs. UNLV 5/27 vs. South Alabama 5/28 at Texas A&M 5/28 at Texas A&M	L, 4-6 W, 13-8 W, 6-5 W, 13-5 W, 5-4 (11)
COLLEGE STATION, TEXAS 5/25 vs. UNLV 5/26 vs. South Alabama 5/27 vs. UNLV 5/27 vs. South Alabama 5/28 at Texas A&M 5/28 at Texas A&M COLLEGE WORLD SERIES - OMAH/	L, 4-6 W, 13-8 W, 6-5 W, 13-5 W, 5-4 (11) <b>A, NEB.</b>
COLLEGE STATION, TEXAS 5/25 vs. UNLV 5/26 vs. South Alabama 5/27 vs. UNLV 5/27 vs. South Alabama 5/28 at Texas A&M 5/28 at Texas A&M COLLEGE WORLD SERIES - OMAH/ 6/3 vs. Miami (Fla.)	L, 4-6 W, 13-8 W, 6-5 W, 13-5 W, 5-4 (11) A, NEB. L, 2-5
COLLEGE STATION, TEXAS 5/25 vs. UNLV 5/26 vs. South Alabama 5/27 vs. UNLV 5/27 vs. South Alabama 5/28 at Texas A&M 5/28 at Texas A&M COLLEGE WORLD SERIES - OMAH/ 6/3 vs. Miami (Fla.) 6/5 vs. Long Beach State	L, 4-6 W, 13-8 W, 6-5 W, 13-5 W, 5-4 (11) A, NEB. L, 2-5 W, 8-5
COLLEGE STATION, TEXAS 5/25 vs. UNLV 5/26 vs. South Alabama 5/27 vs. UNLV 5/27 vs. South Alabama 5/28 at Texas A&M 5/28 at Texas A&M COLLEGE WORLD SERIES - OMAH/ 6/3 vs. Miami (Fla.) 6/5 vs. Long Beach State 6/6 vs. Miami (Fla.)	L, 4-6 W, 13-8 W, 6-5 W, 13-5 W, 5-4 (11) A, NEB. L, 2-5 W, 8-5 W, 6-3
COLLEGE STATION, TEXAS 5/25 vs. UNLV 5/26 vs. South Alabama 5/27 vs. UNLV 5/27 vs. South Alabama 5/28 at Texas A&M 5/28 at Texas A&M COLLEGE WORLD SERIES - OMAHA 6/3 vs. Miami (Fla.) 6/5 vs. Long Beach State 6/6 vs. Miami (Fla.) 6/8 vs. Texas	L, 4-6 W, 13-8 W, 6-5 W, 13-5 W, 5-4 (11) A, NEB. L, 2-5 W, 8-5 W, 6-3 L, 7-12
COLLEGE STATION, TEXAS 5/25 vs. UNLV 5/26 vs. South Alabama 5/27 vs. UNLV 5/27 vs. South Alabama 5/28 at Texas A&M 5/28 at Texas A&M COLLEGE WORLD SERIES - OMAH/ 6/3 vs. Miami (Fla.) 6/5 vs. Long Beach State 6/6 vs. Miami (Fla.)	L, 4-6 W, 13-8 W, 6-5 W, 13-5 W, 5-4 (11) A, NEB. L, 2-5 W, 8-5 W, 6-3 L, 7-12
COLLEGE STATION, TEXAS 5/25 vs. UNLV 5/26 vs. South Alabama 5/27 vs. UNLV 5/27 vs. South Alabama 5/28 at Texas A&M 5/28 at Texas A&M COLLEGE WORLD SERIES - OMAHA 6/3 vs. Miami (Fla.) 6/5 vs. Long Beach State 6/6 vs. Miami (Fla.) 6/8 vs. Texas	L, 4-6 W, 13-8 W, 6-5 W, 5-4 (11) A, NEB. L, 2-5 W, 8-5 W, 6-3 L, 7-12 ns, La.)
COLLEGE STATION, TEXAS 5/25 vs. UNLV 5/26 vs. South Alabama 5/27 vs. UNLV 5/27 vs. South Alabama 5/28 at Texas A&M 5/28 at Texas A&M COLLEGE WORLD SERIES - OMAH/ 6/3 vs. Miami (Fla.) 6/5 vs. Long Beach State 6/6 vs. Miami (Fla.) 6/8 vs. Texas * Busch Challenge III (New Orlea 1990 (54-19) • Coach Skip B SEC Champions	L, 4-6 W, 13-8 W, 6-5 W, 13-5 W, 5-4 (11) A, NEB. L, 2-5 W, 8-5 W, 6-3 L, 7-12 ns, La.)
COLLEGE STATION, TEXAS 5/25 vs. UNLV 5/26 vs. South Alabama 5/27 vs. UNLV 5/27 vs. South Alabama 5/28 at Texas A&M 5/28 at Texas A&M COLLEGE WORLD SERIES - OMAH/ 6/3 vs. Miami (Fla.) 6/5 vs. Long Beach State 6/6 vs. Miami (Fla.) 6/8 vs. Texas * Busch Challenge III (New Orlea 1990 (54-19) • Coach Skip B SEC Champions SEC Tournament Co-Champi	L, 4-6 W, 13-8 W, 6-5 W, 13-5 W, 5-4 (11) A, NEB. L, 2-5 W, 8-5 W, 6-3 L, 7-12 ns, La.) ertman
COLLEGE STATION, TEXAS 5/25 vs. UNLV 5/26 vs. South Alabama 5/27 vs. UNLV 5/27 vs. South Alabama 5/28 at Texas A&M 5/28 at Texas A&M COLLEGE WORLD SERIES - OMAH/ 6/3 vs. Miami (Fla.) 6/5 vs. Long Beach State 6/6 vs. Miami (Fla.) 6/8 vs. Texas * Busch Challenge III (New Orlea 1990 (54-19) • Coach Skip B SEC Champions SEC Tournament Co-Champi NCAA South I Regional Cham	L, 4-6 W, 13-8 W, 6-5 W, 13-5 W, 5-4 (11) A, NEB. L, 2-5 W, 8-5 W, 6-3 L, 7-12 ns, La.) ertman ons npions
COLLEGE STATION, TEXAS 5/25 vs. UNLV 5/26 vs. South Alabama 5/27 vs. UNLV 5/27 vs. South Alabama 5/28 at Texas A&M 5/28 at Texas A&M COLLEGE WORLD SERIES - OMAH// 6/3 vs. Miami (Fla.) 6/5 vs. Long Beach State 6/6 vs. Miami (Fla.) 6/8 vs. Texas * Busch Challenge III (New Orlea 1990 (54-19) • Coach Skip B SEC Champions SEC Tournament Co-Champi NCAA South I Regional Cham College World Series - 3rd I	L, 4-6 W, 13-8 W, 6-5 W, 13-5 W, 5-4 (11) A, NEB. L, 2-5 W, 8-5 W, 6-3 L, 7-12 ns, La.) ertman ons npions
COLLEGE STATION, TEXAS 5/25 vs. UNLV 5/26 vs. South Alabama 5/27 vs. UNLV 5/27 vs. South Alabama 5/28 at Texas A&M 5/28 at Texas A&M COLLEGE WORLD SERIES - OMAH/ 6/3 vs. Miami (Fla.) 6/5 vs. Long Beach State 6/6 vs. Miami (Fla.) 6/8 vs. Texas * Busch Challenge III (New Orlea 1990 (54-19) • Coach Skip B SEC Champions SEC Tournament Co-Champi NCAA South I Regional Cham College World Series - 3rd I 2/9 vs. Wichita State#	L, 4-6 W, 13-8 W, 6-5 W, 13-5 W, 5-4 (11) A, NEB. L, 2-5 W, 8-5 W, 6-3 L, 7-12 ns, La.) ertman spions Place L, 6-13
COLLEGE STATION, TEXAS 5/25 vs. UNLV 5/26 vs. South Alabama 5/27 vs. UNLV 5/27 vs. South Alabama 5/28 at Texas A&M 5/28 at Texas A&M COLLEGE WORLD SERIES - OMAH/ 6/3 vs. Miami (Fla.) 6/5 vs. Long Beach State 6/6 vs. Miami (Fla.) 6/8 vs. Texas * Busch Challenge III (New Orlea 1990 (54-19) • Coach Skip B SEC Champions SEC Tournament Co-Champi NCAA South I Regional Cham College World Series - 3rd I 2/9 vs. Wichita State# 2/11 vs. North Carolina#	L, 4-6 W, 13-8 W, 6-5 W, 13-5 W, 5-4 (11) A, NEB. L, 2-5 W, 8-5 W, 6-3 L, 7-12 ns, La.) ertman fons Place L, 6-13 W, 8-5
COLLEGE STATION, TEXAS 5/25 vs. UNLV 5/26 vs. South Alabama 5/27 vs. UNLV 5/27 vs. South Alabama 5/28 at Texas A&M COLLEGE WORLD SERIES - OMAH/ 6/3 vs. Miami (Fla.) 6/5 vs. Long Beach State 6/6 vs. Miami (Fla.) 6/8 vs. Texas * Busch Challenge III (New Orlea 1990 (54-19) • Coach Skip B SEC Champions SEC Tournament Co-Champi NCAA South I Regional Cham College World Series - 3rd I 2/9 vs. Wichita State# 2/11 vs. North Carolina# 2/13 Louisiana Tech	L, 4-6 W, 13-8 W, 6-5 W, 13-5 W, 5-4 (11) A, NEB. L, 2-5 W, 8-5 W, 6-3 L, 7-12 ns, La.) ertman fons place L, 6-13 W, 8-5 W, 15-3
COLLEGE STATION, TEXAS 5/25 vs. UNLV 5/26 vs. South Alabama 5/27 vs. UNLV 5/27 vs. South Alabama 5/28 at Texas A&M 5/28 at Texas A&M COLLEGE WORLD SERIES - OMAH/ 6/3 vs. Miami (Fla.) 6/5 vs. Long Beach State 6/6 vs. Miami (Fla.) 6/8 vs. Texas * Busch Challenge III (New Orlea 1990 (54-19) • Coach Skip B SEC Champions SEC Tournament Co-Champi NCAA South I Regional Char College World Series - 3rd I 2/9 vs. Wichita State# 2/11 vs. North Carolina# 2/13 Louisiana Tech 2/16 vs. Mississippi State*	L, 4-6 W, 13-8 W, 6-5 W, 13-5 W, 5-4 (11) A, NEB. L, 2-5 W, 8-5 W, 6-3 L, 7-12 ns, La.) ertman fons Place L, 6-13 W, 8-5 W, 15-3 W, 7-6
COLLEGE STATION, TEXAS 5/25 vs. UNLV 5/26 vs. South Alabama 5/27 vs. UNLV 5/27 vs. South Alabama 5/28 at Texas A&M 5/28 at Texas A&M COLLEGE WORLD SERIES - OMAH/ 6/3 vs. Miami (Fla.) 6/5 vs. Long Beach State 6/6 vs. Miami (Fla.) 6/8 vs. Texas * Busch Challenge III (New Orlea 1990 (54-19) • Coach Skip B SEC Champions SEC Tournament Co-Champi NCAA South I Regional Char College World Series - 3rd I 2/9 vs. Wichita State# 2/11 vs. North Carolina# 2/13 Louisiana Tech 2/16 vs. Mississippi*	L, 4-6 W, 13-8 W, 6-5 W, 13-5 W, 5-4 (11) A, NEB. L, 2-5 W, 8-5 W, 6-3 L, 7-12 ns, La.) ertman fons Place L, 6-13 W, 8-5 W, 15-3 W, 7-6 W, 7-5
COLLEGE STATION, TEXAS 5/25 vs. UNLV 5/26 vs. South Alabama 5/27 vs. UNLV 5/27 vs. South Alabama 5/28 at Texas A&M COLLEGE WORLD SERIES - OMAH/ 6/3 vs. Miami (Fla.) 6/5 vs. Long Beach State 6/6 vs. Miami (Fla.) 6/8 vs. Texas * Busch Challenge III (New Orlea 1990 (54-19) • Coach Skip B SEC Champions SEC Tournament Co-Champi NCAA South I Regional Cham College World Series - 3rd I 2/9 vs. Wichita State# 2/11 vs. North Carolina# 2/13 Louisiana Tech 2/14 vs. Southern Miss*	L, 4-6 W, 13-8 W, 6-5 W, 13-5 W, 5-4 (11) A, NEB. L, 2-5 W, 8-5 W, 6-3 L, 7-12 ns, La.) ertman fons place L, 6-13 W, 8-5 W, 15-3 W, 7-6 W, 7-5 L, 1-5
COLLEGE STATION, TEXAS 5/25 vs. UNLV 5/26 vs. South Alabama 5/27 vs. UNLV 5/27 vs. South Alabama 5/28 at Texas A&M 5/28 at Texas A&M COLLEGE WORLD SERIES - OMAH/ 6/3 vs. Miami (Fla.) 6/5 vs. Long Beach State 6/6 vs. Miami (Fla.) 6/8 vs. Texas * Busch Challenge III (New Orlea 1990 (54-19) • Coach Skip B SEC Champions SEC Tournament Co-Champi NCAA South I Regional Cham College World Series - 3rd I 2/9 vs. Wichita State# 2/11 vs. North Carolina# 2/13 Louisiana Tech 2/18 vs. Southern Miss* 2/20 Southern	L, 4-6 W, 13-8 W, 6-5 W, 13-5 W, 5-4 (11) A, NEB. L, 2-5 W, 8-5 W, 6-3 L, 7-12 ns, La.) ertman ons pions Place L, 6-13 W, 8-5 W, 15-3 W, 7-6 W, 7-5 L, 1-5 W, 17-5
COLLEGE STATION, TEXAS 5/25 vs. UNLV 5/26 vs. South Alabama 5/27 vs. UNLV 5/27 vs. South Alabama 5/28 at Texas A&M 5/28 at Texas A&M COLLEGE WORLD SERIES - OMAH/ 6/3 vs. Miami (Fla.) 6/5 vs. Long Beach State 6/6 vs. Miami (Fla.) 6/8 vs. Texas * Busch Challenge III (New Orlea 1990 (54-19) • Coach Skip B SEC Champions SEC Tournament Co-Champi NCAA South I Regional Cham College World Series - 3rd II 2/9 vs. Wichita State# 2/11 vs. North Carolina# 2/13 Louisiana Tech 2/16 vs. Mississippi* 2/18 vs. Southern Miss* 2/20 Southern 2/24 at Rice	L, 4-6 W, 13-8 W, 6-5 W, 13-5 W, 5-4 (11) A, NEB. L, 2-5 W, 8-5 W, 6-3 L, 7-12 ns, La.) ertman ens bions place L, 6-13 W, 8-5 W, 15-3 W, 7-6 W, 7-5 L, 11-12
COLLEGE STATION, TEXAS 5/25 vs. UNLV 5/26 vs. South Alabama 5/27 vs. UNLV 5/27 vs. South Alabama 5/28 at Texas A&M 5/28 at Texas A&M COLLEGE WORLD SERIES - OMAH/ 6/3 vs. Miami (Fla.) 6/5 vs. Long Beach State 6/6 vs. Miami (Fla.) 6/8 vs. Texas * Busch Challenge III (New Orlea 1990 (54-19) • Coach Skip B SEC Champions SEC Tournament Co-Champi NCAA South I Regional Cham College World Series - 3rd II 2/1 vs. Wichita State# 2/11 vs. North Carolina# 2/13 Louisiana Tech 2/16 vs. Mississippi* 2/18 vs. Southern Miss* 2/20 Southern 2/24 at Rice 2/25 at Rice	L, 4-6 W, 13-8 W, 6-5 W, 13-5 W, 5-4 (11) A, NEB. L, 2-5 W, 8-5 W, 6-3 L, 7-12 ns, La.) ertman ens bions place L, 6-13 W, 8-5 W, 15-3 W, 7-6 W, 7-5 L, 11-5 W, 13-1
COLLEGE STATION, TEXAS 5/25 vs. UNLV 5/26 vs. South Alabama 5/27 vs. UNLV 5/27 vs. South Alabama 5/28 at Texas A&M 5/28 at Texas A&M COLLEGE WORLD SERIES - OMAH/ 6/3 vs. Miami (Fla.) 6/5 vs. Long Beach State 6/6 vs. Miami (Fla.) 6/8 vs. Texas * Busch Challenge III (New Orlea 1990 (54-19) • Coach Skip B SEC Champions SEC Tournament Co-Champi NCAA South I Regional Cham College World Series - 3rd II 2/1 vs. Wichita State# 2/11 vs. North Carolina# 2/14 vs. Mississippi State* 2/17 vs. Mississippi State* 2/17 vs. Mississippi* 2/28 at Southern Miss	L, 4-6 W, 13-8 W, 6-5 W, 13-5 W, 5-4 (11) A, NEB. L, 2-5 W, 8-5 W, 6-3 L, 7-12 ns, La.) ertman ons npions Place L, 6-13 W, 8-5 W, 15-3 W, 7-6 W, 7-5 L, 11-12 W, 13-1 W, 10-2
COLLEGE STATION, TEXAS 5/25 vs. UNLV 5/26 vs. South Alabama 5/27 vs. UNLV 5/27 vs. South Alabama 5/28 at Texas A&M 5/28 at Texas A&M COLLEGE WORLD SERIES - OMAH/ 6/3 vs. Miami (Fla.) 6/5 vs. Long Beach State 6/6 vs. Miami (Fla.) 6/8 vs. Texas * Busch Challenge III (New Orlea 1990 (54-19) • Coach Skip B SEC Champions SEC Tournament Co-Champi NCAA South I Regional Cham College World Series - 3rd II 2/1 vs. Wichita State# 2/11 vs. North Carolina# 2/13 Louisiana Tech 2/16 vs. Mississippi* 2/18 vs. Southern Miss* 2/20 Southern 2/24 at Rice 2/25 at Rice	L, 4-6 W, 13-8 W, 6-5 W, 13-5 W, 5-4 (11) A, NEB. L, 2-5 W, 8-5 W, 6-3 L, 7-12 ns, La.) Arretman Arretman Arretman Arretman Arretman Arretman Arretman Arretman Arretman Arretman Arretman Arretman Arretman Arretman Arretman Arretman Arretman Arretman Arretman Arretman Arretman Arretman Arretman Arretman Arretman Arretman Arretman Arretman Arretman Arretman Arretman Arretman Arretman Arretman Arretman Arretman Arretman Arretman Arretman Arretman Arretman Arretman Arretman Arretman Arretman Arretman Arretman Arretman Arretman Arretman Arretman Arretman Arretman Arretman Arretman Arretman Arretman Arretman Arretman Arretman Arretman Arretman Arretman Arretman Arretman Arretman Arretman Arretman Arretman Arretman Arretman Arretman Arretman Arretman Arretman Arretman Arretman Arretman Arretman Arretman Arretman Arretman Arretman Arretman Arretman Arretman Arretman Arretman Arretman Arretman Arretman Arretman Arretman Arretman Arretman Arretman Arretman Arretman Arretman Arretman Arretman Arretman Arretman Arretman Arretman Arretman Arretman Arretman Arretman Arretman Arretman Arretman Arretman Arretman Arretman Arretman Arretman Arretman Arretman Arretman Arretman Arretman Arretman Arretman Arretman Arretman Arretman Arretman Arretman Arretman Arretman Arretman Arretman Arretman Arretman Arretman Arretman Arretman Arretman Arretman Arretman Arretman Arretman Arretman Arretman Arretman Arretman Arretman Arretman Arretman Arretman Arretman Arretman Arretman Arretman Arretman Arretman Arretman Arretman Arretman Arretman Arretman Arretman Arretman Arretman Arretman Arretman Arretman Arretman Arretman Arretman Arretman Arretman Arretman Arretman Arretman Arretman Arretman Arretman Arretman Arretman Arretman Arretman Arretman Arretman Arretman Arretman Arretman Arretman Arretman Arretman Arretman Arretman Arretman Arretman Arretman Arretman Arretman Arretman Arretman Arretman Arretman Arretman Arretman Arretman Arretman Arretman Arretman Arretman Arretman Arretman Arretman Arretman Arretman Arretman Arretman Arretman Arret
COLLEGE STATION, TEXAS 5/25 vs. UNLV 5/26 vs. South Alabama 5/27 vs. UNLV 5/27 vs. South Alabama 5/28 at Texas A&M 5/28 at Texas A&M COLLEGE WORLD SERIES - OMAH/ 6/3 vs. Miami (Fla.) 6/5 vs. Long Beach State 6/6 vs. Miami (Fla.) 6/8 vs. Texas * Busch Challenge III (New Orlea 1990 (54-19) • Coach Skip B SEC Champions SEC Tournament Co-Champi NCAA South I Regional Cham College World Series - 3rd II 2/1 vs. Wichita State# 2/11 vs. North Carolina# 2/14 vs. Mississippi State* 2/17 vs. Mississippi State* 2/17 vs. Mississippi * 2/28 at Southern Miss* 2/28 at Southern Miss 3/2 at Texas A&M	L, 4-6 W, 13-8 W, 6-5 W, 13-5 W, 5-4 (11) A, NEB. L, 2-5 W, 8-5 W, 6-3 L, 7-12 ns, La.) Hertman Hertman Hertman Hertman W, 8-5 W, 15-3 W, 15-3 W, 15-3 W, 15-3 W, 7-6 W, 7-5 L, 11-12 W, 13-1 W, 10-2 L, 2-4 L, 2-5
COLLEGE STATION, TEXAS 5/25 vs. UNLV 5/26 vs. South Alabama 5/27 vs. UNLV 5/27 vs. South Alabama 5/28 at Texas A&M 5/28 at Texas A&M COLLEGE WORLD SERIES - OMAH/ 6/3 vs. Miami (Fla.) 6/5 vs. Long Beach State 6/6 vs. Miami (Fla.) 6/8 vs. Texas * Busch Challenge III (New Orlea 1990 (54-19) • Coach Skip B SEC Champions SEC Tournament Co-Champi NCAA South I Regional Cham College World Series - 37d I 2/9 vs. Wichita State# 2/11 vs. North Carolina# 2/13 Louisiana Tech 2/16 vs. Mississippi* 2/18 vs. Southern Miss* 2/20 Southern 2/24 at Rice 2/28 at Southern Miss 3/2 at Texas A&M 3/3 at Texas A&M	L, 4-6 W, 13-8 W, 6-5 W, 13-5 W, 5-4 (11) A, NEB. L, 2-5 W, 8-5 W, 6-3 L, 7-12 ns, La.) Arretman Arretman Arretman Arretman Arretman Arretman Arretman Arretman Arretman Arretman Arretman Arretman Arretman Arretman Arretman Arretman Arretman Arretman Arretman Arretman Arretman Arretman Arretman Arretman Arretman Arretman Arretman Arretman Arretman Arretman Arretman Arretman Arretman Arretman Arretman Arretman Arretman Arretman Arretman Arretman Arretman Arretman Arretman Arretman Arretman Arretman Arretman Arretman Arretman Arretman Arretman Arretman Arretman Arretman Arretman Arretman Arretman Arretman Arretman Arretman Arretman Arretman Arretman Arretman Arretman Arretman Arretman Arretman Arretman Arretman Arretman Arretman Arretman Arretman Arretman Arretman Arretman Arretman Arretman Arretman Arretman Arretman Arretman Arretman Arretman Arretman Arretman Arretman Arretman Arretman Arretman Arretman Arretman Arretman Arretman Arretman Arretman Arretman Arretman Arretman Arretman Arretman Arretman Arretman Arretman Arretman Arretman Arretman Arretman Arretman Arretman Arretman Arretman Arretman Arretman Arretman Arretman Arretman Arretman Arretman Arretman Arretman Arretman Arretman Arretman Arretman Arretman Arretman Arretman Arretman Arretman Arretman Arretman Arretman Arretman Arretman Arretman Arretman Arretman Arretman Arretman Arretman Arretman Arretman Arretman Arretman Arretman Arretman Arretman Arretman Arretman Arretman Arretman Arretman Arretman Arretman Arretman Arretman Arretman Arretman Arretman Arretman Arretman Arretman Arretman Arretman Arretman Arretman Arretman Arretman Arretman Arretman Arretman Arretman Arretman Arretman Arretman Arretman Arretman Arretman Arretman Arretman Arretman Arretman Arretman Arretman Arretman Arretman Arretman Arretman Arretman Arretman Arretman Arretman Arretman Arretman Arretman Arretman Arretman Arretman Arretman Arretman Arretman Arretman Arretman Arretman Arretman Arretman Arretman Arretman Arretman Arretman Arretman Arretman Arretman Arretman Arretman Arret
COLLEGE STATION, TEXAS 5/25 vs. UNLV 5/26 vs. South Alabama 5/27 vs. UNLV 5/27 vs. South Alabama 5/28 at Texas A&M 5/28 at Texas A&M COLLEGE WORLD SERIES - OMAH/ 6/3 vs. Miami (Fla.) 6/5 vs. Long Beach State 6/6 vs. Miami (Fla.) 6/8 vs. Texas * Busch Challenge III (New Orlea 1990 (54-19) • Coach Skip B SEC Champions SEC Tournament Co-Champi NCAA South I Regional Cham College World Series - 37d I 2/9 vs. Wichita State# 2/11 vs. North Carolina# 2/13 Louisiana Tech 2/16 vs. Mississippi* 2/18 vs. Southern Miss* 2/20 Southern 2/24 at Rice 2/28 at Southern Miss 3/2 at Texas A&M 3/3 at Texas A&M 3/3 at Texas A&M	L, 4-6 W, 13-8 W, 6-5 W, 13-5 W, 5-4 (11) A, NEB. L, 2-5 W, 8-5 W, 6-3 L, 7-12 ns, La.) Hertman Hertman Hertman K, 8-5 W, 15-3 W, 15-3 W, 15-3 W, 17-5 L, 11-12 W, 13-1 W, 10-2 L, 2-4 L, 2-5 W, 5-2
COLLEGE STATION, TEXAS 5/25 vs. UNLV 5/26 vs. South Alabama 5/27 vs. UNLV 5/27 vs. South Alabama 5/28 at Texas A&M 5/28 at Texas A&M COLLEGE WORLD SERIES - OMAH/ 6/3 vs. Miami (Fla.) 6/5 vs. Long Beach State 6/6 vs. Miami (Fla.) 6/8 vs. Texas * Busch Challenge III (New Orlea 1990 (54-19) • Coach Skip B SEC Champions SEC Tournament Co-Champi NCAA South I Regional Cham College World Series - 3rd I 2/9 vs. Wichita State# 2/11 vs. North Carolina# 2/13 Louisiana Tech 2/17 vs. Mississippi* 2/18 vs. Southern Miss* 2/20 Southern 2/28 at Southern Miss 3/2 at Texas A&M 3/3 at Texas A&M 3/3 at Texas A&M 3/3 at Texas A&M 3/3 at Texas A&M 3/4 Southern	L, 4-6 W, 13-8 W, 6-5 W, 13-5 W, 5-4 (11) A, NEB. L, 2-5 W, 8-5 W, 6-3 L, 7-12 ns, La.) Hertman Hertman Hertman Hertman W, 8-5 W, 15-3 W, 15-3 W, 15-3 W, 15-3 W, 17-5 L, 11-12 W, 13-1 W, 10-2 L, 2-4 L, 2-5 W, 14-1

3/14 Evansville	W, 28-8
3/17 at Mississippi State	W, 6-5
3/17 at Mississippi State	L, 1-2
3/18 at Mississippi State 3/20 Nicholls State	L, 9-10 (13)
	W, 4-3
3/21 at McNeese State	W, 13-1 W, 10-7
3/24 Mississippi	
3/24 Mississippi	W, 10-2
3/25 Mississippi	W, 6-0
3/27 at Southeastern La. 3/31 Auburn	W, 8-1
3/31 Auburn 3/31 Auburn	W, 12-6 L, 5-6
4/1 Auburn	L, 5-0 L, 7-17
4/3 Southeastern La.	W, 16-0
4/4 at Nicholls State	
4/7 at Florida	W, 8-6 W, 6-3
4/7 at Florida	
4/8 at Florida	L, 6-7 W, 5-3
4/11 Stephen F. Austin	W, 5-3 W, 4-3
4/11 Stephen F. Austin	
4/14 Tennessee	W, 7-2
4/14 Tennessee	W, 13-2 W, 2-0
4/15 Tennessee	W, 9-3
4/17 McNeese State	L, 1-4
4/18 at Tulane	L, 7-14
4/19 Northwestern St.	W, 16-6
4/21 Kentucky	W, 8-1
4/21 Kentucky	W, 9-0
4/22 Kentucky	W, 9-3
4/24 Northeast La.	L, 4-5 (11)
4/25 at New Orleans	W, 6-4
4/28 at Alabama	W, 7-4
4/28 at Alabama	L, 5-12
4/29 at Alabama	W, 8-5
5/5 at Vanderbilt	W, 7-5
5/5 at Vanderbilt 5/6 at Vanderbilt	L, 3-4 W, 7-3
	W, 7-3 W, 11-2
5/12 Georgia	
5/12 Georgia	W, 5-2 W, 8-5
5/13 Georgia	
SEC TOURNAMENT - HOOVER, A 5/17 vs. Florida	
5/17 vs. Florida 5/18 vs. Mississippi State	W, 6-4
	W, 17-8
5/19 vs. Vanderbilt	W, 13-5
5/20 vs. Mississippi State	L, 1-3
NCAA SOUTH I REGIONAL - BATO	
5/24 Southwestern La.	W, 8-0
5/25 Georgia Tech	W, 11-5
5/26 Southern California	L, 4-5
5/26 Houston	W, 6-4
5/27 Southern California	W, 5-4
5/28 Southern California	W, 7-6
COLLEGE WORLD SERIES - OMA	
6/2 vs. The Citadel	W, 8-2
6/4 vs. Oklahoma State	L, 1-7
6/5 vs. The Citadel	W, 6-1
6/7 vs. Oklahoma State	L, 3-14
# ABCA Hall of Fame Tournamer * Busch Challenge IV (New Orlea	
1991 (55-18) • Coach Skip	Bertman
SEC Champions	i tindii
NCAA South Regional Char	nnions
NCAA South Regional Champions	
2/9 Mississippi State#	W, 6-4
2/10 Oklahoma State#	W, 6-0
2/12 Louisiana Tech	W, 10-3
ET LE LOUISIGIIG I CUII	11, 10-3

2/9 Mississippi State#	W, 6-4
2/10 Oklahoma State#	W, 6-0
2/12 Louisiana Tech	W, 10-3
2/15 Stephen F. Austin	W, 5-0
2/15 Stephen F. Austin	W, 14-3
2/16 Stephen F. Austin	W, 9-0
2/22 Texas A&M	L, 1-3
2/23 Texas A&M	W, 13-8
2/23 Texas A&M	W, 5-0

W, 9-3

W, 8-2

W, 20-2



180

3/27 vs. UCLA*

3/10 Kansas

3/11 Kansas

3/13 St. Louis

2/26 Southeastern La.	W, 8-3
2/27 Southern	W, 8-1
3/1 vs. Miami (Fla.)*	W, 4-3
3/2 vs. Florida*	W, 6-5
3/3 vs. Florida State*	L, 0-8
3/4 Northwestern State	L, 3-7
3/5 Tulane	L, 6-7
3/6 New Orleans	W, 7-5
3/8 at Nevada-Las Vegas	W, 14-4
3/9 at Nevada-Las Vegas	L, 1-5
3/9 at Nevada-Las Vegas	W, 9-4
3/12 Notre Dame	L, 3-6
3/13 St. Louis	W, 6-4
3/17 Mississippi State	W, 4-2
	W, 6-5 (8)
3/17 Mississippi State	
3/19 at Southern	W, 5-2
3/20 at Tulane	L, 1-5
3/23 at Mississippi	W, 4-0
3/23 at Mississippi	W, 3-2
3/24 at Mississippi	W, 7-3
3/26 Louisiana College	W, 2-1
3/27 Jackson State	W, 14-4
3/30 at Auburn	W, 6-2
3/30 at Auburn	W, 8-3
3/31 at Auburn	W, 13-8
4/2 McNeese State	L, 3-6
4/3 Nicholls State	W, 6-5
4/6 Florida	W, 6-5 (10)
4/6 Florida	W, 5-3
4/7 Florida	-
	W, 12-6
4/9 at Northwestern St.	W, 7-3
4/10 at Louisiana Tech	W, 13-6
4/13 at Tennessee	L, 3-5
4/13 at Tennessee	L, 5-6
4/14 at Tennessee	W, 11-4
4/16 Centenary	W, 15-2
4/17 at New Orleans	W, 5-2
4/20 at Kentucky	L, 7-17
4/20 at Kentucky	L, 7-11
4/21 at Kentucky	L, 3-7
4/24 Northeast La.	W, 12-3
4/25 Southeastern La.	L, 2-15
4/27 Alabama	W, 15-4
4/27 Alabama	L, 6-8
4/28 Alabama	W, 11-6
	W, 21-5
5/4 Vanderbilt	
5/4 Vanderbilt	W, 8-5
5/5 Vanderbilt	L, 6-11
5/11 at Georgia	W, 10-4
5/11 at Georgia	W, 5-0
5/12 at Georgia	W, 16-7
SEC TOURNAMENT - BATON ROUGE	, LA.
5/16 Kentucky	W, 8-7
5/18 Mississippi State	W, 8-2
5/18 Florida	L, 1-7
5/19 Mississippi State	W, 9-4
5/19 Florida	L, 4-8
NCAA SOUTH REGIONAL - BATON R	OUGE. LA.
5/24 Northwestern St.	W, 13-2
5/26 Oklahoma	W, 4-3
5/27 Texas A&M	W, 7-1
5/28 Southwestern La.	W, 8-5
COLLEGE WORLD SERIES - OMAHA,	
5/31 vs. Florida	W, 8-1
6/2 vs. Fresno State	W, 15-3
6/5 vs. Florida	W, 19-8
6/8 vs. Wichita State	W, 6-3
# ABCA Hall of Fame Tournament (Bato	•
* Busch Challenge V (New Orleans, L	.a.)

SEC Champions           NCAA South I Regional Participants           2/14 Nevada-Las Vegas         W, 3-1           2/15 Nevada-Las Vegas         W, 2-9           2/16 Nevada-Las Vegas         W, 8-3           2/19 Northwestern St.         W, 7-6 (11)           2/21 vs. Georgia Tech*         W, 3-2           2/22 vs. Georgia*         L, 1-9           2/23 vs. Ga. Southern*         W, 20-7           2/27 Southeastern La.         W, 6-2           2/28 Maine         L, 5-12           2/29 Maine         W, 10-5           3/5 Stephen F. Austin         W, 21-1           3/7 Stephen F. Austin         W, 22-3           3/11 at Tulane         W, 7-0           3/14 at Louisiana College         W, 22-3           3/15 George Washington         L, 5-8           3/21 at South Carolina         W, 3-1           3/22 at South Carolina         W, 3-1           3/24 at Central Florida         W, 5-2           3/25 Tennessee         W, 3-7           3/26 Tennessee         W, 3-7           3/27 Tennessee         W, 2-20           3/28 Tennessee         W, 2-20           3/29 Tennessee         W, 12-3           3/14 at Florida         W, 2-20	1992 (50-16) • Coach Skip Ber	tman
NCAA South I Regional Participants           2/14 Nevada-Las Vegas         W, 3-1           2/15 Nevada-Las Vegas         W, 12-9           2/16 Nevada-Las Vegas         W, 8-3           2/19 Northwestern St.         W, 7-6 (11)           2/21 vs. Georgia Tech*         W, 3-2           2/22 vs. Georgia*         L, 1-9           2/23 vs. Ga. Southern*         W, 20-7           2/27 Southeastern La.         W, 6-2           2/28 Maine         L, 5-12           2/29 Maine         W, 8-5           3/1 Maine         W, 10-5           3/6 Stephen F. Austin         W, 21-2           3/10 Centenary         W, 22-3           3/11 at Tulane         W, 7-0           3/14 at Louisiana College         W, 23-2           3/17 George Washington         L, 5-8           3/21 at South Carolina         W, 5-0           3/24 at Central Florida         W, 5-1           3/28 Tennessee         W, 3-1           3/28 Tennessee         W, 3-3           4/28 Tennessee         W, 3-3           4/28 Tenriesse         W, 4-5           3/29 Tennessee         W, 3-3           4/21 At Florida         W, 5-3           4/21 Movrtheast La.         W, 6-5 (10)		
2/15 Nevada-Las Vegas       W, 12-9         2/16 Nevada-Las Vegas       W, 8-3         2/17 Northwestern St.       W, 7-6 (11)         2/21 vs. Georgia Tech*       W, 3-2         2/22 vs. Georgia*       L, 1-9         2/23 vs. Ga. Southern*       W, 20-7         2/27 Southeastern La.       W, 6-2         2/28 Maine       L, 5-12         2/29 Maine       W, 8-5         3/1 Maine       W, 10-5         3/6 Stephen F. Austin       W, 21-1         3/7 Stephen F. Austin       W, 12-2         3/10 Centenary       W, 22-3         3/11 at Tulane       W, 7-0         3/14 at Louisiana College       W, 23-2         3/17 George Washington       L, 5-8         3/21 at South Carolina       W, 4-1         3/22 at South Carolina       W, 5-10         3/24 at Central Florida       W, 5-20         3/28 Tennessee       W, 3-1         3/24 at Florida       L, 4-5         4/4 at Florida       W, 2-0         4/2 Southern       W, 12-3         4/4 at Florida       L, 2-6         4/11 Mississippi       W, 10-3         4/2 at Florida       L, 4-5         4/4 at Florida       L, 2-6 <tr< td=""><td></td><td>ants</td></tr<>		ants
2/16 Nevada-Las Vegas         W, 8-3           2/19 Northwestern St.         W, 7-6 (11)           2/21 vs. Georgia Tech*         W, 3-2           2/22 vs. Georgia*         L, 1-9           2/23 vs. Ga. Southern*         W, 20-7           2/27 Southeastern La.         W, 6-2           2/28 Maine         L, 5-12           2/29 Maine         W, 8-5           3/1 Maine         W, 10-5           3/6 Stephen F. Austin         W, 12-2           3/10 Centenary         W, 22-3           3/11 at Tulane         W, 7-0           3/14 at Louisiana College         W, 23-2           3/17 George Washington         L, 5-8           3/21 at South Carolina         W, 4-1           3/21 at South Carolina         W, 5-1           3/22 at Central Florida         W, 5-2           3/24 at Central Florida         W, 5-2           3/25 Tennessee         W, 3-1           3/26 Tennessee         W, 3-1           3/27 Tory Tennessee         W, 3-1           3/28 Tennessee         L, 2-9           3/29 Tennessee         W, 4-2           4/1 New Orleans         L, 5-5           4/14 at Florida         W, 2-0           4/25 at Florida         W, 5-3 <td>•</td> <td></td>	•	
2/19 Northwestern St.         W, 7-6 (11)           2/21 vs. Georgia Tech*         W, 3-2           2/22 vs. Georgia*         L, 1-9           2/23 vs. Ga. Southern*         W, 20-7           2/27 Southeastern La.         W, 6-2           2/28 Maine         L, 5-12           2/29 Maine         W, 8-5           3/1 Maine         W, 10-5           3/4 Stephen F. Austin         W, 12-1           3/7 Stephen F. Austin         W, 12-2           3/10 Centenary         W, 22-3           3/11 at Tulane         W, 7-0           3/14 at Louisiana College         W, 23-2           3/17 George Washington         L, 5-8           3/21 at South Carolina         W, 4-1           3/22 at South Carolina         W, 5-0           3/24 at Central Florida         W, 5-2           3/28 Tennessee         W, 3-1           3/28 Tennessee         W, 3-1           3/29 Tennessee         W, 3-3           4/14 torida         L, 4-6           4/14 at Florida         W, 2-0           4/2 at Florida         W, 5-3           4/28 Tennessee         L, 2-6           4/11 Mississippi         W, 10-3           4/14 at Florida         W, 2-0	•	
2/22 vs. Georgia*         L, 1-9           2/23 vs. Ga. Southern*         W, 20-7           2/27 Southeastern La.         W, 6-2           2/28 Maine         L, 5-12           2/29 Maine         W, 8-5           3/1 Maine         W, 10-5           3/6 Stephen F. Austin         W, 21-1           3/7 Stephen F. Austin         W, 12-2           3/10 Centenary         W, 22-3           3/11 at Tulane         W, 7-0           3/14 at Louisiana College         W, 23-2           3/17 George Washington         L, 5-8           3/21 at South Carolina         W, 4-1           3/21 at South Carolina         W, 5-0           3/22 at South Carolina         W, 5-2           3/28 Tennessee         W, 31-7           4/1 A New Orleans         W, 14-7           4/2 Southern         W, 12-3           4/4 at Florida         L, 4-5           4/4 at Florida         W, 2-0           4/2 Southern         W, 12-3           4/14 at Florida         W, 2-0           4/15 at Florida         W, 5-3           4/17 Northeast La.         W, 6-5 (10)           4/3 at Florida         W, 5-3           4/14 McNeese State         W, 14-2 <t< td=""><td>•</td><td></td></t<>	•	
2/23 vs. Ga. Southern*         W, 20-7           2/27 Southeastern La.         W, 6-2           2/28 Maine         L, 5-12           2/29 Maine         W, 8-5           3/1 Maine         W, 10-5           3/6 Stephen F. Austin         W, 10-2           3/7 Stephen F. Austin         W, 12-2           3/10 Centenary         W, 22-3           3/11 at Tulane         W, 7-0           3/14 at Louisiana College         W, 23-2           3/17 George Washington         L, 5-8           3/21 at South Carolina         W, 4-1           3/21 at South Carolina         W, 5-0           3/24 at Central Florida         W, 5-2           3/28 Tennessee         W, 2-1           3/28 Tennessee         W, 14-7           4/2 at Florida         W, 2-0           4/1 New Orleans         W, 14-7           4/2 Southern         W, 12-3           4/4 at Florida         W, 2-0           4/4 at Florida         W, 2-0           4/4 at Florida         W, 5-3           4/1 New Orleans         L, 5-5           4/14 McNeese State         W, 14-2           4/15 at New Orleans         L, 5-7           4/14 McNeese State         W, 14-4	· · · · · · · · · · · · · · · · · · ·	
2/27 Southeastern La.         W, 6-2           2/28 Maine         L, 5-12           2/29 Maine         W, 8-5           3/1 Maine         W, 10-5           3/6 Stephen F, Austin         W, 10-2           3/7 Stephen F, Austin         W, 12-2           3/10 Centenary         W, 22-3           3/11 at Tulane         W, 7-0           3/14 at Louisiana College         W, 23-2           3/15 George Washington         L, 5-8           3/21 at South Carolina         W, 4-1           3/21 at South Carolina         W, 4-1           3/22 at South Carolina         W, 5-2           3/28 Tennessee         W, 3-1           3/28 Tennessee         W, 3-1           3/28 Tennessee         W, 14-7           4/2 Torida         W, 5-3           4/4 at Florida         L, 4-5           4/4 at Florida         W, 2-0           4/5 at Florida         W, 2-0           4/4 at Florida         W, 2-3           4/4 at Florida         W, 2-4           4/1 Mississippi         W, 10-3           4/11 Mississippi         W, 10-3           4/12 Mississippi         L, 3-5           4/14 At Florida         W, 5-4           4/15 at New		
2/28 Maine         L, 5-12           2/29 Maine         W, 8-5           3/1 Maine         W, 10-5           3/6 Stephen F. Austin         W, 12-1           3/7 Stephen F. Austin         W, 12-2           3/10 Centenary         W, 22-3           3/11 at Tulane         W, 7-0           3/14 at Louisiana College         W, 23-2           3/17 George Washington         W, 22-9           3/18 George Washington         L, 5-8           3/21 at South Carolina         W, 4-1           3/21 at South Carolina         W, 5-0           3/24 at Central Florida         W, 5-2           3/28 Tennessee         W, 3-1           3/29 Tennessee         W, 14-7           4/2 Southern         W, 12-3           4/4 at Florida         W, 2-0           4/5 at Florida         W, 5-3           4/17 Northeast La.         W, 6-5 (10)           4/8 Tulane         L, 2-6           4/14 McNeese State         W, 14-2           4/15 at New Orleans         L, 5-9 <t< td=""><td></td><td></td></t<>		
3/1 Maine         W, 10-5           3/6 Stephen F. Austin         W, 21-1           3/7 Stephen F. Austin         W, 12-2           3/10 Centenary         W, 22-3           3/11 at Tulane         W, 7-0           3/14 at Louisiana College         W, 22-2           3/17 George Washington         W, 22-9           3/18 George Washington         L, 5-8           3/21 at South Carolina         W, 4-11           3/22 at South Carolina         W, 4-1           3/22 at South Carolina         W, 5-0           3/28 Tennessee         W, 3-1           3/28 Tennessee         W, 3-1           3/28 Tennessee         W, 3-7           3/29 Tennessee         W, 14-7           4/1 New Orleans         W, 14-7           4/2 Southern         W, 2-0           4/4 at Florida         L, 4-5           4/4 at Florida         W, 5-3           4/1 Northeast La.         W, 6-5 (10)           4/8 Tulane         L, 2-6           4/11 Mississippi         W, 13-3           4/12 Mississippi         L, 3-5           4/14 McNeese State         W, 14-2           4/15 at New Orleans         L, 5-9           4/18 Arkansas         W, 12-2 <tr< td=""><td></td><td>L, 5-12</td></tr<>		L, 5-12
3/6 Stephen F. Austin       W, 21-1         3/7 Stephen F. Austin       W, 16-2         3/7 Stephen F. Austin       W, 12-2         3/10 Centenary       W, 22-3         3/11 at Tulane       W, 7-0         3/14 at Louisiana College       W, 22-2         3/17 George Washington       W, 22-9         3/18 George Washington       L, 5-8         3/21 at South Carolina       W, 4-1         3/22 at South Carolina       W, 4-1         3/22 at South Carolina       W, 5-0         3/28 Tennessee       W, 3-1         3/28 Tennessee       W, 3-1         3/28 Tennessee       W, 3-7         3/29 Tennessee       W, 14-7         4/1 New Orleans       W, 14-7         4/2 Southern       W, 12-3         4/4 at Florida       L, 4-5         4/4 at Florida       W, 2-0         4/5 at Florida       W, 5-3         4/17 Northeast La.       W, 6-5 (10)         4/4 at Florida       W, 2-2         4/14 McNeese State       W, 14-2         4/15 at New Orleans       L, 5-9         4/14 McNeese State       W, 14-2         4/15 at New Orleans       L, 5-9         4/18 Arkansas       W, 12-2		
3/7 Stephen F. Austin       W, 16-2         3/7 Stephen F. Austin       W, 12-2         3/10 Centenary       W, 22-3         3/11 at Tulane       W, 7-0         3/14 at Louisiana College       W, 22-9         3/17 George Washington       L, 5-8         3/21 at South Carolina       W, 4-1         3/21 at South Carolina       W, 4-1         3/22 at South Carolina       W, 5-0         3/24 at Central Florida       W, 5-2         3/28 Tennessee       W, 3-1         3/28 Tennessee       W, 3-1         3/28 Tennessee       W, 3-1         3/28 Tennessee       W, 3-7         4/1 New Orleans       W, 14-7         4/2 Southern       W, 12-3         4/4 at Florida       L, 4-5         4/4 at Florida       W, 2-0         4/5 at Florida       W, 5-3         4/17 Northeast La.       W, 6-5 (10)         4/8 Tulane       L, 2-6         4/11 Mississippi       W, 10-3         4/11 Mississippi       W, 10-3         4/12 Mississippi       L, 3-5         4/14 McNeese State       W, 14-2         4/15 at New Orleans       L, 5-9         4/18 Arkansas       W, 12-2         4/19		
3/10 Centenary         W, 22-3           3/11 at Tulane         W, 7-0           3/14 at Louisiana College         W, 23-2           3/17 George Washington         L, 5-8           3/21 at South Carolina         W, 4-1           3/21 at South Carolina         W, 4-1           3/21 at South Carolina         W, 5-0           3/24 at Central Florida         W, 5-2           3/28 Tennessee         W, 3-1           3/28 Tennessee         W, 3-1           3/28 Tennessee         W, 3-1           3/28 Tennessee         W, 3-7           4/1 At Florida         L, 4-5           4/4 at Florida         L, 4-5           4/4 at Florida         W, 2-0           4/5 at Florida         W, 5-3           4/7 Northeast La.         W, 6-5 (10)           4/8 Tulane         L, 2-6           4/11 Mississippi         W, 10-3           4/12 Mississippi         L, 3-5           4/14 McNeese State         W, 14-2           4/15 at New Orleans         L, 5-9           4/18 Arkansas         W, 12-2           4/18 Arkansas         W, 12-2           4/19 Arkansas         W, 12-2           4/14 McNeese State         L, 1-4	3/7 Stephen F. Austin	
3/11 at Tulane         W, 7-0           3/14 at Louisiana College         W, 23-2           3/17 George Washington         L, 5-8           3/21 at South Carolina         W, 4-1           3/21 at South Carolina         W, 3-1           3/22 at South Carolina         W, 5-0           3/24 at Central Florida         W, 5-2           3/28 Tennessee         W, 3-1           3/28 Tennessee         W, 3-1           3/28 Tennessee         W, 3-1           3/28 Tennessee         W, 3-7           4/1 New Orleans         W, 14-7           4/2 Southern         W, 12-3           4/4 at Florida         W, 2-0           4/5 at Florida         W, 5-3           4/7 Northeast La.         W, 6-5 (10)           4/8 Tulane         L, 2-6           4/11 Mississippi         W, 10-3           4/11 Mississippi         W, 10-3           4/12 Mississippi         L, 3-5           4/14 McNeese State         W, 14-2           4/15 at New Orleans         L, 5-9           4/18 Arkansas         W, 12-2           4/18 Arkansas         W, 12-2           4/19 Arkansas         W, 14-4           4/22 at Nicholls State         L, 1-4		
3/14 at Louisiana College         W, 23-2           3/17 George Washington         W, 22-9           3/18 George Washington         L, 5-8           3/21 at South Carolina         W, 4-1           3/21 at South Carolina         W, 3-1           3/22 at South Carolina         W, 5-0           3/24 at Central Florida         W, 5-2           3/28 Tennessee         W, 3-1           3/28 Tennessee         W, 3-7           4/1 New Orleans         W, 14-7           4/2 Southern         W, 12-3           4/4 at Florida         W, 2-0           4/5 at Florida         W, 5-3           4/7 Northeast La.         W, 6-5 (10)           4/8 Tulane         L, 2-6           4/11 Mississippi         W, 10-3           4/11 Mississippi         W, 10-3           4/11 Mississippi         W, 10-3           4/12 Mississippi         L, 3-5           4/14 McNeese State         W, 14-2           4/15 at New Orleans         L, 5-9           4/18 Arkansas         W, 12-2           4/19 Arkansas         W, 8-4           4/22 at Nicholls State         L, 1-4           4/22 at Alabama         K, 5-7           4/24 At Labama         L, 5-7 <td></td> <td></td>		
3/18 George Washington         L, 5-8           3/21 at South Carolina         W, 4-1           3/21 at South Carolina         W, 4-1           3/21 at South Carolina         W, 3-1           3/22 at South Carolina         W, 5-0           3/24 at Central Florida         W, 5-2           3/28 Tennessee         W, 3-1           3/28 Tennessee         W, 3-1           3/29 Tennessee         W, 13-7           4/1 New Orleans         W, 14-7           4/2 Southern         W, 12-3           4/4 at Florida         L, 4-5           4/4 at Florida         W, 2-0           4/5 at Florida         W, 5-3           4/7 Northeast La.         W, 6-5 (10)           4/8 Tulane         L, 2-6           4/11 Mississippi         W, 10-3           4/11 Mississippi         L, 3-5           4/14 McNeese State         W, 14-2           4/15 at New Orleans         L, 5-9           4/18 Arkansas         W, 12-2           4/18 Arkansas         W, 12-2           4/18 Arkansas         W, 12-2           4/18 Arkansas         W, 12-4           4/22 at Nicholls State         L, 1-4           4/23 at Alabama         W, 5-3		
3/21 at South Carolina       W, 4-1         3/21 at South Carolina       W, 3-1         3/22 at South Carolina       W, 5-0         3/24 at Central Florida       W, 5-2         3/28 Tennessee       W, 3-1         3/28 Tennessee       W, 3-1         3/28 Tennessee       W, 3-1         3/29 Tennessee       W, 3-7         4/1 New Orleans       W, 14-7         4/2 Southern       W, 12-3         4/4 at Florida       L, 4-5         4/4 at Florida       W, 2-0         4/5 at Florida       W, 5-3         4/7 Northeast La.       W, 6-5 (10)         4/8 Tulane       L, 2-6         4/11 Mississippi       W, 10-3         4/11 Mississippi       W, 5-3         4/12 Mississippi       W, 10-3         4/11 Mississippi       W, 5-3         4/12 Mississippi       L, 3-5         4/14 McNeese State       W, 14-2         4/15 At New Orleans       L, 5-9         4/18 Arkansas       W, 12-2         4/18 Arkansas       W, 12-2         4/18 Arkansas       W, 12-2         4/19 Arkansas       W, 14-4         4/22 at Nicholls State       L, 1-4         4/24 at Bouma       L		W, 22-9
3/21 at South Carolina         W, 3-1           3/22 at South Carolina         W, 5-0           3/24 at Central Florida         W, 5-2           3/28 Tennessee         W, 3-1           3/28 Tennessee         L, 2-9           3/29 Tennessee         W, 13-7           4/1 New Orleans         W, 14-7           4/2 Southern         W, 12-3           4/4 at Florida         L, 4-5           4/4 at Florida         W, 5-3           4/7 Northeast La.         W, 6-5 (10)           4/8 Tulane         L, 2-6           4/11 Mississippi         W, 10-3           4/12 Mississippi         L, 3-5           4/14 McNeese State         W, 14-2           4/15 at New Orleans         L, 5-9           4/18 Arkansas         W, 12-2           4/15 at New Orleans         L, 5-9           4/18 Arkansas         W, 12-2           4/19 Arkansas         W, 8-4           4/21 at Southeastern La.         W, 14-4           4/22 at Nicholls State         L, 1-4           4/25 at Alabama         W, 10-0           4/26 at Alabama         W, 5-3           4/28 Louisiana College         W, 7-3           4/20 at Northeast La.         W, 10-2 <t< td=""><td>• •</td><td></td></t<>	• •	
3/22 at South Carolina         W, 5-0           3/24 at Central Florida         W, 5-2           3/28 Tennessee         W, 3-1           3/28 Tennessee         L, 2-9           3/29 Tennessee         W, 13-7           4/1 New Orleans         W, 14-7           4/2 Southern         W, 12-3           4/4 at Florida         L, 4-5           4/4 at Florida         W, 2-0           4/5 at Florida         W, 5-3           4/7 Northeast La.         W, 6-5 (10)           4/8 Tulane         L, 2-6           4/11 Mississippi         W, 10-3           4/12 Mississippi         L, 3-5           4/14 McNeese State         W, 14-2           4/15 at New Orleans         L, 5-9           4/14 McNease State         W, 12-2           4/15 Arkansas         W, 8-4           4/21 at Southeastern La.         W, 12-4           4/12 Atsoutheastern La.         W, 12-4           4/22 at Nicholls State         L, 1-4           4/22 at Nicholls State         L, 1-4           4/25 at Alabama         W, 8-7           4/26 at Alabama         W, 10-2           5/2 at Auburn         L, 2-4           5/3 at Auburn         L, 2-4		
3/24 at Central Florida         W, 5-2           3/28 Tennessee         W, 3-1           3/28 Tennessee         L, 2-9           3/29 Tennessee         W, 13-7           4/1 New Orleans         W, 14-7           4/2 Southern         W, 12-3           4/4 at Florida         L, 4-5           4/4 at Florida         W, 2-0           4/5 at Florida         W, 5-3           4/7 Northeast La.         W, 6-5 (10)           4/8 Tulane         L, 2-6           4/11 Mississippi         W, 10-3           4/11 Mississippi         L, 3-5           4/12 Mississippi         L, 3-5           4/14 McNeese State         W, 14-2           4/15 at New Orleans         L, 5-9           4/18 Arkansas         W, 12-2           4/18 Arkansas         W, 12-2           4/18 Arkansas         W, 12-2           4/19 Arkansas         W, 8-4           4/21 at Southeastern La.         W, 14-4           4/22 at Nicholls State         L, 1-4           4/25 at Alabama         W, 8-7           4/26 at Alabama         L, 5-7           4/28 Louisiana College         W, 7-3           4/20 at Northeast La.         W, 10-2           5/2 a		
3/28 Tennessee         L, 2-9           3/29 Tennessee         W, 13-7           4/1 New Orleans         W, 14-7           4/2 Southern         W, 12-3           4/4 at Florida         L, 4-5           4/4 at Florida         W, 2-0           4/5 at Florida         W, 5-3           4/7 Northeast La.         W, 6-5 (10)           4/8 Tulane         L, 2-6           4/11 Mississippi         W, 10-3           4/11 Mississippi         L, 3-5           4/14 McNeese State         W, 14-2           4/15 at New Orleans         L, 5-9           4/18 Arkansas         W, 12-2           4/18 Arkansas         W, 12-2           4/18 Arkansas         W, 12-2           4/18 Arkansas         W, 12-2           4/19 Arkansas         W, 8-4           4/21 at Southeastern La.         W, 14-4           4/22 at Nicholls State         L, 1-4           4/25 at Alabama         W, 8-7           4/26 at Alabama         L, 5-7           4/28 Louisiana College         W, 7-3           4/30 at Northeast La.         W, 10-2           5/2 at Auburn         L, 2-4           5/3 at Auburn         L, 2-4           5/4 Southwestern L		W, 5-2
3/29 Tennessee         W, 13-7           4/1 New Orleans         W, 14-7           4/2 Southern         W, 12-3           4/4 at Florida         L, 4-5           4/4 at Florida         W, 2-0           4/5 at Florida         W, 5-3           4/7 Northeast La.         W, 6-5 (10)           4/8 Tulane         L, 2-6           4/11 Mississippi         W, 10-3           4/11 Mississippi         W, 5-3           4/12 Mississippi         L, 3-5           4/14 McNeese State         W, 14-2           4/15 at New Orleans         L, 5-9           4/18 Arkansas         W, 12-2           4/19 Arkansas         W, 8-4           4/21 at Southeastern La.         W, 10-0           4/22 at Nicholls State         L, 1-4           4/25 at Alabama         W, 10-2           5/2 at Auburn         L, 2-4           5/3 at Auburn		
4/1 New Orleans         W, 14-7           4/2 Southern         W, 12-3           4/4 at Florida         L, 4-5           4/4 at Florida         W, 2-0           4/5 at Florida         W, 5-3           4/7 Northeast La.         W, 6-5 (10)           4/8 Tulane         L, 2-6           4/11 Mississippi         W, 0-3           4/11 Mississippi         W, 5-3           4/12 Mississippi         L, 3-5           4/14 McNeese State         W, 14-2           4/15 at New Orleans         L, 5-9           4/18 Arkansas         W, 12-2           4/18 Arkansas         W, 12-2           4/18 Arkansas         W, 12-4           4/19 Arkansas         W, 12-4           4/19 Arkansas         W, 12-4           4/22 at Nicholls State         L, 1-4           4/22 at Nicholls State         L, 1-4           4/25 at Alabama         W, 8-7           4/26 at Alabama         W, 10-0           4/25 at Alubarn         W, 2-1           5/2 at Auburn         L, 2-4           5/3 at Auburn         L, 2-4           5/3 at Auburn         L, 2-4           5/5 Nicholls State         W, 15-8           5/6 Southwestern La.		
4/4 at Florida       L, 4-5         4/4 at Florida       W, 2-0         4/5 at Florida       W, 2-0         4/5 at Florida       W, 5-3         4/7 Northeast La.       W, 6-5 (10)         4/8 Tulane       L, 2-6         4/11 Mississippi       W, 10-3         4/11 Mississippi       W, 5-3         4/12 Mississippi       L, 3-5         4/14 McNeese State       W, 14-2         4/15 at New Orleans       L, 5-9         4/18 Arkansas       W, 12-2         4/18 Arkansas       W, 12-2         4/19 Arkansas       W, 12-2         4/19 Arkansas       W, 12-4         4/22 at Nicholls State       L, 1-4         4/22 at Nicholls State       L, 1-4         4/25 at Alabama       W, 8-7         4/26 at Alabama       W, 8-7         4/28 Louisiana College       W, 7-3         4/30 at Northeast La.       W, 10-0         5/2 at Auburn       L, 2-4         5/3 at Auburn       L, 2-4         5/3 at Auburn       L, 2-4         5/3 at Auburn       L, 2-4         5/5 Nicholls State       W, 15-8         5/6 Southwestern La.       L, 0-5         5/9 Mississippi State <td< td=""><td></td><td></td></td<>		
4/4 at Florida       W, 2-0         4/5 at Florida       W, 5-3         4/7 Northeast La.       W, 6-5 (10)         4/8 Tulane       L, 2-6         4/11 Mississippi       W, 10-3         4/11 Mississippi       W, 5-3         4/12 Mississippi       L, 3-5         4/14 McNeese State       W, 14-2         4/15 at New Orleans       L, 5-9         4/18 Arkansas       W, 12-2         4/18 Arkansas       W, 12-2         4/19 Arkansas       W, 12-2         4/19 Arkansas       W, 12-4         4/22 at Nicholls State       L, 1-4         4/22 at Nicholls State       L, 1-4         4/25 at Alabama       W, 8-7         4/26 at Alabama       L, 5-7         4/28 at Alabama       L, 5-7         4/20 at Alabama       L, 5-7         4/26 at Alabama       L, 5-7         4/30 at Northeast La.       W, 10-2         5/2 at Auburn       L, 2-4         5/3 at Auburn       L, 2-4         5/3 at Auburn       L, 2-4         5/3 at Auburn       L, 3-4         5/5 Nicholls State       W, 15-3         5/10 Mississippi State       W, 5-3         5/10 Mississippi State       W		
4/5 at Florida       W, 5-3         4/7 Northeast La.       W, 6-5 (10)         4/8 Tulane       L, 2-6         4/11 Mississippi       W, 10-3         4/11 Mississippi       W, 5-3         4/12 Mississippi       L, 3-5         4/14 McNeese State       W, 14-2         4/15 at New Orleans       L, 5-9         4/18 Arkansas       W, 12-2         4/18 Arkansas       W, 12-2         4/19 Arkansas       W, 12-2         4/19 Arkansas       W, 12-4         4/19 Arkansas       W, 12-4         4/19 Arkansas       W, 12-4         4/21 at Southeastern La.       W, 14-4         4/22 at Nicholls State       L, 1-4         4/25 at Alabama       W, 10-0         4/26 at Alabama       L, 5-7         4/28 touisiana College       W, 7-3         4/30 at Northeast La.       W, 10-2         5/2 at Auburn       L, 2-4         5/3 at Auburn       L, 3-4         5/5 Nicholls State       W, 15-3         5/6 Southwestern La.       L, 0-5         5/9 Mississippi State       W, 8-3         5/19 Mississippi State       W, 5-3         5/10 Mississippi State       W, 5-3         5/17 ws		
4/7 Northeast La.       W, 6-5 (10)         4/8 Tulane       L, 2-6         4/11 Mississippi       W, 10-3         4/11 Mississippi       W, 5-3         4/12 Mississippi       L, 3-5         4/14 McNeese State       W, 14-2         4/15 at New Orleans       L, 5-9         4/18 Arkansas       W, 12-2         4/18 Arkansas       W, 12-2         4/18 Arkansas       W, 12-2         4/18 Arkansas       W, 12-4         4/19 Arkansas       W, 8-4         4/21 at Southeastern La.       W, 14-4         4/22 at Nicholls State       L, 1-4         4/25 at Alabama       W, 10-0         4/26 at Alabama       L, 5-7         4/20 at Northeast La.       W, 10-2         5/2 at Aluburn       L, 2-4         5/3 at Auburn       L, 2-4         5/3 at Auburn       L, 2-4         5/3 at Auburn       L, 3-4         5/5 Nicholls State       W, 15-3         5/6 Southwestern La.       L, 0-5         5/9 Mississippi State       W, 5-3         5/10 Mississippi State       W, 5-3         5/10 Mississippi State       W, 5-3         5/17 vs. Florida       L, 1-3         5/17 vs. Florid		
4/11 Mississippi       W, 10-3         4/11 Mississippi       W, 5-3         4/12 Mississippi       L, 3-5         4/14 McNeese State       W, 14-2         4/15 at New Orleans       L, 5-9         4/14 McNeese State       W, 14-2         4/15 At New Orleans       L, 5-9         4/18 Arkansas       W, 12-2         4/19 Arkansas       W, 12-2         4/19 Arkansas       W, 12-2         4/19 Arkansas       W, 12-2         4/19 Arkansas       W, 12-4         4/21 at Southeastern La.       W, 14-4         4/22 at Nicholls State       L, 1-4         4/25 at Alabama       W, 8-7         4/26 at Alabama       L, 5-7         4/28 at Northeast La.       W, 10-2         5/2 at Auburn       W, 2-1         5/2 at Auburn       W, 2-1         5/2 at Auburn       L, 2-4         5/3 at Auburn       L, 3-4         5/5 Nicholls State       W, 15-8         5/6 Southwestern La.       L, 0-5         5/9 Mississippi State       W, 5-3         5/10 Mississippi State       W, 5-3         5/10 Mississippi State       W, 5-3         5/17 vs. South Carolina       W, 6-3         5/1		
4/11 Mississippi       W, 5-3         4/12 Mississippi       L, 3-5         4/14 McNeese State       W, 14-2         4/15 at New Orleans       L, 5-9         4/18 Arkansas       W, 12-2         4/18 Arkansas       W, 12-2         4/19 Arkansas       W, 12-2         4/21 at Southeastern La.       W, 14-4         4/22 at Nicholls State       L, 1-4         4/25 at Alabama       W, 8-7         4/26 at Alabama       W, 8-7         4/28 Louisiana College       W, 7-3         4/30 at Northeast La.       W, 10-2         5/2 at Auburn       L, 2-4         5/3 at Auburn       L, 3-4         5/5 Nicholls State       W, 15-8         5/6 Southwestern La.       L, 0-5         5/9 Mississippi State       W, 8-3         5/9 Mississippi State       W, 5-3         5/10 Mississippi State       W, 5-3         5/10 Mississipi State       W, 5-3         5/11 vs. Florida       L, 1-3         5/12 vs. Florida       L, 1-3         5/13		
4/12 Mississippi         L, 3-5           4/14 McNeese State         W, 14-2           4/15 at New Orleans         L, 5-9           4/18 Arkansas         W, 12-2           4/18 Arkansas         W, 12-2           4/18 Arkansas         W, 12-2           4/19 Arkansas         W, 12-4           4/21 at Southeastern La.         W, 14-4           4/22 at Nicholls State         L, 1-4           4/25 at Alabama         W, 10-0           4/26 at Alabama         L, 5-7           4/28 Louisiana College         W, 7-3           4/30 at Northeast La.         W, 10-2           5/2 at Auburn         L, 2-4           5/3 at Auburn         L, 3-4           5/5 Nicholls State         W, 15-8           5/6 Southwestern La.         L, 0-5           5/9 Mississippi State         W, 5-3           5/10 Mississippi State         W, 5-3           5/10 Mississippi State         W, 5-3           5/11 vs. Florida         L, 1-3           5/14 vs. Arkansas         W, 8-1 <tr< td=""><td></td><td></td></tr<>		
4/14 McNeese State       W, 14-2         4/15 at New Orleans       L, 5-9         4/18 Arkansas       W, 12-2         4/18 Arkansas       W, 12-2         4/19 Arkansas       W, 12-2         4/19 Arkansas       W, 12-2         4/19 Arkansas       W, 12-4         4/21 at Southeastern La.       W, 14-4         4/22 at Nicholls State       L, 1-4         4/25 at Alabama       W, 10-0         4/26 at Alabama       W, 8-7         4/28 Louisiana College       W, 7-3         4/20 at Northeast La.       W, 10-2         5/2 at Auburn       W, 2-1         5/2 at Auburn       L, 2-4         5/3 at Auburn       L, 3-4         5/5 Nicholls State       W, 15-8         5/6 Southwestern La.       L, 0-5         5/9 Mississippi State       W, 5-3         5/10 Mississippi State       W, 5-3         5/10 Mississippi State       W, 5-3         5/14 vs. Arkansas       W, 8-1         5/15 vs. Florida       L, 1-3         5/16 vs. Georgia       W, 5-3         5/17 vs. Florida       L, 1-3         5/16 vs. Georgia       W, 5-3         5/17 vs. Florida       W, 12-1         NCAA		
4/18 Arkansas         W, 12-2           4/18 Arkansas         W, 12-4           4/19 Arkansas         W, 12-4           4/19 Arkansas         W, 8-4           4/21 at Southeastern La.         W, 14-4           4/22 at Nicholls State         L, 1-4           4/25 at Alabama         W, 8-7           4/26 at Alabama         W, 8-7           4/26 at Alabama         L, 5-7           4/28 Louisiana College         W, 7-3           4/30 at Northeast La.         W, 10-2           5/2 at Auburn         W, 2-1           5/2 at Auburn         L, 2-4           5/3 at Auburn         L, 3-4           5/5 Nicholls State         W, 15-8           5/6 Southwestern La.         L, 0-5           5/9 Mississippi State         W, 5-3           5/10 Mississippi State         W, 5-3           5/10 Mississippi State         W, 5-3           5/13 vs. Vanderbilt         W, 7-2           5/14 vs. Arkansas         W, 8-1           5/15 vs. Florida         L, 1-3           5/16 vs. Georgia         W, 5-3           5/17 vs. South Carolina         W, 6-3           5/17 vs. Slorida         W, 12-1           NCAA SOUTH I REGIONAL - BATON ROUGE, LA.	4/14 McNeese State	W, 14-2
4/18 Arkansas       W, 12-4         4/18 Arkansas       W, 12-4         4/19 Arkansas       W, 8-4         4/21 at Southeastern La.       W, 14-4         4/22 at Nicholls State       L, 1-4         4/25 at Alabama       W, 8-7         4/26 at Alabama       W, 8-7         4/26 at Alabama       L, 5-7         4/28 Louisiana College       W, 7-3         4/30 at Northeast La.       W, 10-2         5/2 at Auburn       W, 2-1         5/2 at Auburn       L, 2-4         5/3 at Auburn       L, 3-4         5/5 Nicholls State       W, 15-8         5/6 Southwestern La.       L, 0-5         5/9 Mississippi State       W, 5-3         5/10 Mississippi State       W, 5-3         5/10 Mississippi State       W, 7-2         5/13 vs. Vanderbilt       W, 7-2         5/14 vs. Arkansas       W, 8-1         5/15 vs. Florida       L, 1-3         5/16 vs. Georgia       W, 5-3         5/17 vs. South Carolina       W, 6-3         5/17 vs. South Carolina       W, 6-3         5/17 vs. Florida       W, 12-1         NCAA SOUTH I REGIONAL - BATON ROUGE, LA.       5/20 Nio State         5/22 Ohio State       L,		
4/19 Arkansas         W, 8-4           4/21 at Southeastern La.         W, 14-4           4/22 at Nicholls State         L, 1-4           4/22 at Nicholls State         L, 1-4           4/25 at Alabama         W, 10-0           4/25 at Alabama         W, 8-7           4/26 at Alabama         L, 5-7           4/28 Louisiana College         W, 7-3           4/30 at Northeast La.         W, 10-2           5/2 at Auburn         L, 2-4           5/3 at Auburn         L, 3-4           5/5 Nicholls State         W, 15-8           5/6 Southwestern La.         L, 0-5           5/9 Mississippi State         W, 5-3           5/10 Mississippi State         W, 5-3           5/10 Mississippi State         W, 5-3           5/11 vs. Vanderbilt         W, 7-2           5/12 vs. Florida         L, 1-3           5/15 vs. Florida         L, 1-3           5/17 vs. South Carolina         W, 6-3           5/17 vs. South Carolina         W, 6-3           5/17 vs. Florida         W, 12-1           NCAA SOUTH I REGIONAL - BATON ROUGE, LA.         5/20 Nio State           5/23 Tulane         W, 7-3           5/23 Cal State Fullerton         L, 0-11		
4/22 at Nicholls State         L, 1-4           4/25 at Alabama         W, 10-0           4/25 at Alabama         W, 8-7           4/26 at Alabama         L, 5-7           4/28 Louisiana College         W, 7-3           4/20 at Northeast La.         W, 10-2           5/2 at Auburn         W, 2-1           5/2 at Auburn         L, 2-4           5/3 at Auburn         L, 3-4           5/5 Nicholls State         W, 15-8           5/6 Southwestern La.         L, 0-5           5/9 Mississippi State         W, 5-3           5/10 Mississippi State         W, 5-3           5/10 Mississippi State         W, 7-2           5/13 vs. Vanderbilt         W, 7-2           5/14 vs. Arkansas         W, 8-1           5/15 vs. Florida         L, 1-3           5/17 vs. South Carolina         W, 6-3           5/17 vs. Florida         W, 12-1           NCAA SOUTH I REGIONAL - BATON ROUGE, LA.         5/21 Providence           5/22 Ohio State         L, 0-5           5/23 Tulane         W, 7-3		
4/25 at Alabama         W, 10-0           4/25 at Alabama         W, 8-7           4/26 at Alabama         L, 5-7           4/26 at Alabama         L, 5-7           4/28 Louisiana College         W, 7-3           4/30 at Northeast La.         W, 10-2           5/2 at Auburn         W, 2-1           5/2 at Auburn         L, 2-4           5/3 at Auburn         L, 3-4           5/5 Nicholls State         W, 15-8           5/6 Southwestern La.         L, 0-5           5/9 Mississippi State         W, 5-3           5/10 Mississippi State         W, 5-3           5/10 Mississippi State         W, 7-2           5/13 vs. Vanderbilt         W, 7-2           5/14 vs. Arkansas         W, 8-1           5/15 vs. Florida         L, 1-3           5/17 vs. South Carolina         W, 6-3           5/17 vs. South Carolina         W, 6-3           5/17 vs. Florida         W, 12-1           NCAA SOUTH I REGIONAL - BATON ROUGE, LA.         5/20 Nio State           5/22 Ohio State         L, 0-5           5/23 Tulane         W, 7-3		W, 14-4
4/25 at Alabama         W, 8-7           4/26 at Alabama         L, 5-7           4/26 at Alabama         L, 5-7           4/28 Louisiana College         W, 7-3           4/30 at Northeast La.         W, 10-2           5/2 at Auburn         W, 2-1           5/2 at Auburn         L, 2-4           5/3 at Auburn         L, 3-4           5/5 Nicholls State         W, 15-8           5/6 Southwestern La.         L, 0-5           5/9 Mississippi State         W, 8-3           5/9 Mississippi State         W, 5-3           5/10 Mississipi State         W, 5-3           SEC TOURNAMENT - NEW ORLEANS, LA.         5/13 vs. Vanderbilt           5/15 vs. Florida         L, 1-3           5/16 vs. Georgia         W, 5-3           5/17 vs. South Carolina         W, 6-3           5/17 vs. Florida         W, 12-1           NCAA SOUTH I REGIONAL - BATON ROUGE, LA.         5/21 Providence           5/22 Ohio State         L, 0-5           5/23 Tulane         W, 7-3           5/23 Cal State Fullerton         L, 0-11		
4/26 at Alabama         L, 5-7           4/28 Louisiana College         W, 7-3           4/30 at Northeast La.         W, 10-2           5/2 at Auburn         W, 2-1           5/2 at Auburn         L, 2-4           5/3 at Auburn         L, 3-4           5/5 Nicholls State         W, 15-8           5/6 Southwestern La.         L, 0-5           5/9 Mississippi State         W, 8-3           5/9 Mississippi State         W, 5-3           5/10 Mississippi State         W, 5-3           SEC TOURNAMENT - NEW ORLEANS, LA.         5/13 vs. Vanderbilt           5/15 vs. Florida         L, 1-3           5/15 vs. Florida         L, 1-3           5/17 vs. South Carolina         W, 6-3           5/17 vs. Florida         W, 12-1           NCAA SOUTH I REGIONAL - BATON ROUGE, LA.         5/22 Ohio State           5/22 Ohio State         L, 0-5           5/23 Tulane         W, 7-3           5/23 Cal State Fullerton         L, 0-11		
4/30 at Northeast La.       W, 10-2         5/2 at Auburn       W, 2-1         5/2 at Auburn       L, 2-4         5/3 at Auburn       L, 3-4         5/5 Nicholls State       W, 15-8         5/6 Southwestern La.       L, 0-5         5/9 Mississippi State       W, 8-3         5/10 Mississippi State       W, 5-3         5/10 Mississippi State       W, 5-3         5/10 Mississippi State       W, 7-2         5/13 vs. Vanderbilt       W, 7-2         5/14 vs. Arkansas       W, 8-1         5/15 vs. Florida       L, 1-3         5/17 vs. South Carolina       W, 6-3         5/17 vs. Florida       W, 12-1         NCAA SOUTH I REGIONAL - BATON ROUGE, LA.       5/22 Ohio State         5/22 Ohio State       L, 0-5         5/23 Tulane       W, 7-3         5/23 Cal State Fullerton       L, 0-11		
5/2 at Auburn         W, 2-1           5/2 at Auburn         L, 2-4           5/3 at Auburn         L, 3-4           5/5 Nicholls State         W, 15-8           5/6 Southwestern La.         L, 0-5           5/9 Mississippi State         W, 8-3           5/10 Mississippi State         W, 5-3           5/10 Mississippi State         W, 5-3           5/10 Mississippi State         W, 7-2           5/13 vs. Vanderbilt         W, 7-2           5/14 vs. Arkansas         W, 8-1           5/15 vs. Florida         L, 1-3           5/17 vs. South Carolina         W, 6-3           5/17 vs. Florida         W, 12-1           NCAA SOUTH I REGIONAL - BATON ROUGE, LA.         5/22 Ohio State           5/22 Ohio State         L, 0-5           5/23 Tulane         W, 7-3		
5/2 at Auburn         L, 2-4           5/3 at Auburn         L, 3-4           5/5 Nicholls State         W, 15-8           5/6 Southwestern La.         L, 0-5           5/9 Mississippi State         W, 8-3           5/9 Mississippi State         W, 5-3           5/10 Mississippi State         W, 7-2           5/13 vs. Vanderbilt         W, 7-2           5/14 vs. Arkansas         W, 8-1           5/15 vs. Florida         L, 1-3           5/16 vs. Georgia         W, 6-3           5/17 vs. South Carolina         W, 6-3           5/17 vs. Florida         W, 12-1           NCAA SOUTH I REGIONAL - BATON ROUGE, LA.         5/21 Providence           5/22 Ohio State         L, 0-5           5/23 Tulane         W, 7-3           5/23 Cal State Fullerton         L, 0-11		
5/5 Nicholls State         W, 15-8           5/6 Southwestern La.         L, 0-5           5/9 Mississippi State         W, 8-3           5/9 Mississippi State         W, 5-3           5/10 Mississippi State         W, 5-3           SEC TOURNAMENT - NEW ORLEANS, LA.         5/13 vs. Vanderbilt         W, 7-2           5/14 vs. Arkansas         W, 8-1         5/15 vs. Florida         L, 1-3           5/15 vs. Florida         L, 1-3         5/16 vs. Georgia         W, 5-3           5/17 vs. South Carolina         W, 6-3         5/17 vs. Florida         W, 12-1           NCAA SOUTH I REGIONAL - BATON ROUGE, LA.         5/21 Providence         W, 8-1           5/22 Ohio State         L, 0-5         5/23 Tulane         W, 7-3           5/23 Cal State Fullerton         L, 0-11         11		
5/6 Southwestern La.         L, 0-5           5/9 Mississippi State         W, 8-3           5/9 Mississippi State         W, 5-3           5/10 Mississippi State         W, 5-3           SEC TOURNAMENT - NEW ORLEANS, LA.         5/13 vs. Vanderbilt         W, 7-2           5/14 vs. Arkansas         W, 8-1         5/15 vs. Florida         L, 1-3           5/15 vs. Florida         L, 1-3         5/17 vs. South Carolina         W, 6-3           5/17 vs. South Carolina         W, 6-3         5/17 vs. Florida         W, 12-1           NCAA SOUTH I REGIONAL - BATON ROUGE, LA.         5/21 Providence         W, 8-1           5/22 Ohio State         L, 0-5         5/23 Tulane         W, 7-3           5/23 Cal State Fullerton         L, 0-11         11		L, 3-4
5/9 Mississippi State         W, 8-3           5/9 Mississippi State         W, 5-3           5/10 Mississippi State         W, 5-3           SEC TOURNAMENT - NEW ORLEANS, LA.         5/13 vs. Vanderbilt         W, 7-2           5/14 vs. Arkansas         W, 8-1           5/15 vs. Florida         L, 1-3           5/16 vs. Georgia         W, 5-3           5/17 vs. South Carolina         W, 6-3           5/17 vs. Florida         W, 12-1           NCAA SOUTH I REGIONAL - BATON ROUGE, LA.         5/21 Providence           5/22 Ohio State         L, 0-5           5/23 Tulane         W, 7-3           5/23 Cal State Fullerton         L, 0-11		
5/9 Mississippi State         W, 5-3           5/10 Mississippi State         W, 5-3           SEC TOURNAMENT - NEW ORLEANS, LA.         5/13 vs. Vanderbilt         W, 7-2           5/14 vs. Arkansas         W, 8-1         5/15 vs. Florida         L, 1-3           5/15 vs. Florida         L, 1-3         5/16 vs. Georgia         W, 5-3           5/17 vs. South Carolina         W, 6-3         5/17 vs. Florida         W, 12-1           NCAA SOUTH I REGIONAL - BATON ROUGE, LA.         5/21 Providence         W, 8-1           5/22 Ohio State         L, 0-5         5/23 Tulane         W, 7-3           5/23 Cal State Fullerton         L, 0-11         1		
SEC TOURNAMENT - NEW ORLEANS, LA.           5/13 vs. Vanderbilt         W, 7-2           5/14 vs. Arkansas         W, 8-1           5/15 vs. Florida         L, 1-3           5/16 vs. Georgia         W, 5-3           5/17 vs. South Carolina         W, 6-3           5/17 vs. Florida         W, 12-1           NCAA SOUTH I REGIONAL - BATON ROUGE, LA.         5/21 Providence           5/22 Ohio State         L, 0-5           5/23 Tulane         W, 7-3           5/23 Cal State Fullerton         L, 0-11		
5/13 vs. Vanderbilt         W, 7-2           5/14 vs. Arkansas         W, 8-1           5/15 vs. Florida         L, 1-3           5/16 vs. Georgia         W, 5-3           5/17 vs. South Carolina         W, 6-3           5/17 vs. Florida         W, 12-1           NCAA SOUTH I REGIONAL - BATON ROUGE, LA.         5/21 Providence           5/22 Ohio State         L, 0-5           5/23 Tulane         W, 7-3           5/23 Cal State Fullerton         L, 0-11		
5/14 vs. Arkansas         W, 8-1           5/15 vs. Florida         L, 1-3           5/16 vs. Georgia         W, 5-3           5/17 vs. South Carolina         W, 6-3           5/17 vs. Florida         W, 12-1           NCAA SOUTH I REGIONAL - BATON ROUGE, LA.         5/21 Providence           5/22 Ohio State         L, 0-5           5/23 Tulane         W, 7-3           5/23 Cal State Fullerton         L, 0-11		
5/15 vs. Florida         L, 1-3           5/16 vs. Georgia         W, 5-3           5/17 vs. South Carolina         W, 6-3           5/17 vs. Florida         W, 12-1           NCAA SOUTH I REGIONAL - BATON ROUGE, LA.         5/21 Providence           5/22 Ohio State         L, 0-5           5/23 Tulane         W, 7-3           5/23 Cal State Fullerton         L, 0-11		
5/17 vs. South Carolina         W, 6-3           5/17 vs. Florida         W, 12-1           NCAA SOUTH I REGIONAL - BATON ROUGE, LA.         5/21 Providence           5/22 Ohio State         L, 0-5           5/23 Tulane         W, 7-3           5/23 Cal State Fullerton         L, 0-11		
5/17 vs. Florida         W, 12-1           NCAA SOUTH I REGIONAL - BATON ROUGE, LA.           5/21 Providence         W, 8-1           5/22 Ohio State         L, 0-5           5/23 Tulane         W, 7-3           5/23 Cal State Fullerton         L, 0-11		
NCAA SOUTH I REGIONAL - BATON ROUGE, LA.           5/21 Providence         W, 8-1           5/22 Ohio State         L, 0-5           5/23 Tulane         W, 7-3           5/23 Cal State Fullerton         L, 0-11		
5/22 Ohio State         L, 0-5           5/23 Tulane         W, 7-3           5/23 Cal State Fullerton         L, 0-11		
5/23 Tulane         W, 7-3           5/23 Cal State Fullerton         L, 0-11		
5/23 Cal State Fullerton L, 0-11		

1993 (53-17-1) • Coach Skip	Bertman
SEC Champions	
SEC Western Division Tourn Champions	ament
NCAA South Regional Cham	pions
NCAA National Champions 2/22 Northwestern State	W, 8-3
2/24 Centenary	W, 8-3 W, 19-0
2/26 vs. Mississippi State *	L, 4-7
2/27 vs. Southern Miss *	W, 8-4
2/28 vs. Ole Miss *	L, 4-6
3/3 Lamar 3/6 Central Florida	L, 3-9 W, 12-0
3/7 Central Florida	W, 12-0
3/9 at Tulane	W, 14-7
3/10 Indiana State	W, 10-0
3/11 Indiana State	W, 8-1
3/13 Michigan	W, 6-2
3/14 Michigan 3/17 Nicholls State	W, 9-8 W, 7-5
3/19 New Mexico	W, 9-3
3/21 New Mexico	W, 14-1
3/21 New Mexico	W, 8-5
3/23 at Arkansas State	W, 9-0
3/24 at Arkansas State 3/27 South Carolina	L, 7-10 W, 10-3
3/27 South Carolina	W, 10-3 W, 6-1
3/28 South Carolina	T, 9-9 (10)
3/29 Louisiana College	W, 10-3
3/30 Southern	W, 10-8
3/31 at New Orleans	W, 13-8
4/3 at Tennessee 4/3 at Tennessee	L, 1-8 W, 4-1
4/4 at Tennessee	L, 2-6
4/6 at Northwestern State	L, 5-6
4/10 Florida	L, 1-2
4/10 Florida	W, 11-3
4/11 Florida 4/12 Southeastern La.	W, 16-2
4/12 Southeastern La. 4/13 McNeese State	W, 8-7 W, 15-11
4/17 at Ole Miss	W, 8-0
4/17 at Ole Miss	W, 2-1
4/18 at Ole Miss	W, 6-5 (10)
4/19 Southeastern La.	W, 9-1
4/20 at Southern 4/21 at McNeese State	W, 8-7 L, 3-5
4/24 at Arkansas	W, 3-0
4/24 at Arkansas	W, 4-2 (8)
4/25 at Arkansas	W, 8-2
4/26 Tulane	W, 6-3
4/27 New Orleans 4/28 Southwestern La.	W, 12-9 L, 9-10
5/2 Alabama	L, 1-3
5/4 Centenary @	W, 18-3
5/8 Auburn	W, 21-2
5/8 Auburn	L, 8-9 (8)
5/9 Auburn	L, 2-9
5/12 Arkansas State 5/13 Arkansas State	W, 9-1 W, 14-4
5/15 at Mississippi State	L, 3-4
5/15 at Mississippi State	W, 3-2 (8)
5/16 at Mississippi State	W, 13-7
SEC DIVISION TOURNAMENT -	
BATON ROUGE, LA. 5/20 Ole Miss	W, 6-1
5/21 Mississippi State	L, 3-5
5/22 Arkansas	W, 13-7
5/22 Auburn	W, 16-5
5/23 Mississippi State	W, 7-3
NCAA SOUTH REGIONAL - BATON I	
5/27 Western Carolina 5/28 Kent State	W, 7-2 L, 12-15
5/29 Baylor	W, 13-6
	,

	Results
5/29 South Alabama	W, 11-4
5/30 South Alabama	W, 9-4
<b>COLLEGE WORLD SERIES - OMAI</b>	HA. NEB.
6/4 vs. Long Beach State	W, 7-1
6/6 vs. Texas A&M	W, 13-8
6/9 vs. Long Beach State	L, 8-10
6/11 vs. Long Beach State	W, 6-5
6/12 vs. Wichita State	W, 8-0
* Winn-Dixie Showdown (New Orl	eans, La.)
@ at Fair Grounds Field (Shrev	eport, La.)
1994 (46-20) • Coach Skip	Bertman
SEC Western Division Char	
SEC Western Division Tourna	•
	iment
Champions	
NCAA South Regional Char	•
College World Series - 7th	Place
2/18 vs. Auburn *	L, 1-3
2/19 vs. South Alabama *	L, 3-5
2/20 vs. Alabama *	W, 3-0
2/22 Northwestern State	W, 11-5
2/26 at Houston	W, 8-5
2/27 at Houston	W, 7-2
3/3 at Tulane	L, 8-10
3/4 UAB	W, 11-5
3/5 UAB	W, 6-5
3/6 UAB	W, 17-6
3/8 Southeastern La.	W, 11-10
3/11 at Texas	W, 11-10 W, 9-6
3/12 at Texas	L, 7-9
3/13 at Texas	L, 1-7
3/15 Louisiana College	L, 5-7
3/16 New Orleans	W, 4-3
3/18 Texas Christian	W, 13-6
3/19 Texas Christian	W, 15-10
3/20 Texas Christian	W, 16-8
3/22 Arkansas State	
	W, 16-1
3/23 Arkansas State	W, 8-2
3/25 Vanderbilt	W, 10-4
3/26 Vanderbilt	W, 16-7
3/27 Vanderbilt	W, 4-3
3/30 at Lamar	L, 3-4
4/1 at Georgia	W, 14-11
4/2 at Georgia	W, 7-3
4/3 at Georgia	W, 12-6
•	
4/4 Southern	W, 11-2
4/5 Nicholls State	W, 12-4
4/6 at Southwestern La.	L, 8-11
4/8 at Kentucky	L, 6-9
4/9 at Kentucky	L, 3-13
4/12 McNeese State	L, 3-4
4/13 at New Orleans	W, 9-1
4/14 Tulane	L, 2-4
4/16 Ole Miss	W, 5-4
4/16 Ole Miss	W, 5-2
4/17 Ole Miss	W, 3-2
4/19 at Southeastern La.	W, 14-8
	W, 10-4
4/20 Centenary	
4/20 Centenary 4/23 Arkansas	W 11-3
4/23 Arkansas	W, 11-3
4/23 Arkansas 4/23 Arkansas	W, 16-4
4/23 Arkansas 4/23 Arkansas 4/24 Arkansas	W, 16-4 L, 5-6
4/23 Arkansas 4/23 Arkansas 4/24 Arkansas 4/26 at Nicholls State	W, 16-4 L, 5-6 L, 2-3 (13)
4/23 Arkansas 4/23 Arkansas 4/24 Arkansas	W, 16-4 L, 5-6
4/23 Arkansas 4/23 Arkansas 4/24 Arkansas 4/26 at Nicholls State	W, 16-4 L, 5-6 L, 2-3 (13)
4/23 Arkansas 4/23 Arkansas 4/24 Arkansas 4/26 at Nicholls State 4/28 Southwestern La.	W, 16-4 L, 5-6 L, 2-3 (13) L, 8-9
4/23 Arkansas 4/23 Arkansas 4/24 Arkansas 4/26 at Nicholls State 4/28 Southwestern La. 4/29 at Alabama 4/30 at Alabama	W, 16-4 L, 5-6 L, 2-3 (13) L, 8-9 W, 13-7 W, 10-6
4/23 Arkansas 4/23 Arkansas 4/24 Arkansas 4/26 at Nicholls State 4/28 Southwestern La. 4/29 at Alabama 4/30 at Alabama 5/1 at Alabama	W, 16-4 L, 5-6 L, 2-3 (13) L, 8-9 W, 13-7 W, 10-6 L, 5-7
4/23 Arkansas 4/23 Arkansas 4/24 Arkansas 4/26 at Nicholls State 4/28 Southwestern La. 4/29 at Alabama 4/30 at Alabama 5/1 at Alabama 5/3 South Alabama	W, 16-4 L, 5-6 L, 2-3 (13) L, 8-9 W, 13-7 W, 10-6 L, 5-7 W, 8-4
4/23 Arkansas 4/23 Arkansas 4/24 Arkansas 4/26 at Nicholls State 4/28 Southwestern La. 4/29 at Alabama 4/30 at Alabama 5/1 at Alabama 5/3 South Alabama 5/6 at Auburn	W, 16-4 L, 5-6 L, 2-3 (13) L, 8-9 W, 13-7 W, 10-6 L, 5-7 W, 8-4 W, 13-6 (10)
4/23 Arkansas         4/23 Arkansas         4/24 Arkansas         4/24 Arkansas         4/26 at Nicholls State         4/28 Southwestern La.         4/29 at Alabama         4/30 at Alabama         5/1 at Alabama         5/3 South Alabama         5/3 South Alabama         5/6 at Auburn         5/7 at Auburn	W, 16-4 L, 5-6 L, 2-3 (13) L, 8-9 W, 13-7 W, 10-6 L, 5-7 W, 8-4 W, 13-6 (10) W, 4-3
4/23 Arkansas         4/23 Arkansas         4/24 Arkansas         4/26 at Nicholls State         4/28 Southwestern La.         4/29 at Alabama         4/30 at Alabama         5/1 at Alabama         5/3 South Alabama         5/3 South Alabama         5/6 at Auburn	W, 16-4 L, 5-6 L, 2-3 (13) L, 8-9 W, 13-7 W, 10-6 L, 5-7 W, 8-4 W, 13-6 (10)
4/23 Arkansas         4/23 Arkansas         4/24 Arkansas         4/26 at Nicholls State         4/28 Southwestern La.         4/29 at Alabama         4/30 at Alabama         5/1 at Alabama         5/3 South Alabama         5/3 South Alabama         5/6 at Auburn         5/7 at Auburn	W, 16-4 L, 5-6 L, 2-3 (13) L, 8-9 W, 13-7 W, 10-6 L, 5-7 W, 8-4 W, 13-6 (10) W, 4-3
4/23 Arkansas 4/23 Arkansas 4/24 Arkansas 4/26 at Nicholls State 4/28 Southwestern La. 4/29 at Alabama 4/30 at Alabama 5/1 at Alabama 5/3 South Alabama 5/6 at Auburn 5/7 at Auburn 5/8 at Auburn	W, 16-4 L, 5-6 L, 2-3 (13) L, 8-9 W, 13-7 W, 10-6 L, 5-7 W, 8-4 W, 13-6 (10) W, 4-3 W, 4-3
4/23 Arkansas         4/23 Arkansas         4/24 Arkansas         4/24 Arkansas         4/26 at Nicholls State         4/28 Southwestern La.         4/29 at Alabama         4/30 at Alabama         5/1 at Alabama         5/3 South Alabama         5/3 South Alabama         5/6 at Auburn         5/7 at Auburn         5/8 at Auburn         5/13 Mississippi State	W, 16-4 L, 5-6 L, 2-3 (13) L, 8-9 W, 13-7 W, 10-6 L, 5-7 W, 8-4 W, 13-6 (10) W, 4-3 W, 4-3 W, 3-0

RECORDS

SEC DIVISION TOURNAMENT - OXFORD, MISS.	
5/19 vs. Alabama	W, 3-2
5/20 vs. Arkansas	W, 6-4
5/21 vs. Auburn	W, 3-2
5/22 vs. Auburn	W, 5-4
NCAA SOUTH REGIONAL - BATON R	OUGE, LA.
5/26 Southeastern La.	W, 10-6
5/27 Fresno State	W, 6-2
5/28 Southern California	W, 6-2
5/29 Southern California	W, 12-10
COLLEGE WORLD SERIES - OMAHA	, NEB.
6/3 vs. Florida State	L, 3-6
6/5 vs. Cal State Fullerton	L, 6-20
* Winn-Dixie Showdown (New Orlean	ns, La.)

## 1995 (47-18) • Coach Skip Bertman

NCAA South Regional Partici	pants
2/17 vs. Lamar *	W, 10-6
2/18 vs. Houston *	L, 3-4
2/19 vs. Texas A&M *	W, 7-6
2/21 Northwestern St.	W, 16-5
2/22 Centenary	W, 3-0
2/25 Houston	W, 14-3
2/26 Houston	W, 13-6
3/3 vs. Florida State #	W, 6-2
3/4 vs. Michigan #	W, 11-9
3/5 at Minnesota #	W, 14-2
3/8 Tulane	W, 1-0
3/9 Southern	W, 5-1
3/10 Maine	W, 6-1
3/11 Maine	W, 12-2
3/12 Maine	W, 9-2
3/15 New Orleans	W, 3-1
3/17 South Florida	W, 5-1
3/18 South Florida	
3/19 South Florida	L, 4-6
3/21 at Centenary	L, 5-7
/	W, 7-4
3/22 at Northwestern St.	W, 8-7 (10)
3/24 at Vanderbilt	W, 9-1
3/25 at Vanderbilt	L, 4-6
3/26 at Vanderbilt	W, 14-3
3/27 Louisiana College	W, 5-1
3/31 Georgia	W, 8-2
4/1 Georgia	W, 11-5
4/2 Georgia	W, 7-4 (12)
4/5 at SW Louisiana	W, 9-3
4/7 Kentucky	W, 11-0
4/8 Kentucky	W, 16-7
4/9 Kentucky	W, 6-5
4/11 McNeese State	W, 10-1
4/12 at Tulane	W, 3-2
4/14 at Ole Miss	L, 0-6
4/15 at Ole Miss	W, 2-1
4/16 at Ole Miss	L, 2-6
4/18 at Southern	W, 14-9
4/19 Northeast Louisiana	W, 12-11
4/21 at Arkansas	W, 10-3
4/23 at Arkansas	W, 13-7
4/23 at Arkansas	L, 3-5
4/25 Loyola-New Orleans	W, 7-1
4/26 SW Louisiana	W, 12-2
4/27 at New Orleans	L, 2-4
4/28 Alabama	L, 0-4
4/29 Alabama	L, 6-7 (11)
4/30 Alabama	W, 8-6
5/1 SE Louisiana	W, 7-3
5/2 Nicholls State	W, 7-3 W, 9-1
5/5 Auburn	
5/6 Auburn	L, 7-19 W, 11-6
5/7 Auburn	L, 11-12
5/12 at Mississippi State	L, 3-6

5/14 at Mississippi State	W, 6-4
SEC DIVISION TOURNAMENT -	
STARKVILLE, MISS.	
5/18 vs. Alabama 5/19 vs. Mississippi St.	L, 8-9 W, 14-6
5/20 vs. Auburn	W, 14-6 W, 7-5
5/21 vs. Arkansas	W, 7-6
5/21 vs. Alabama	L, 8-9
NCAA SOUTH REGIONAL- BATON	ROUGE, LA.
5/25 Central Michigan	W, 5-3
5/26 Rice	L, 7-15
5/27 Central Michigan	W, 10-5
5/27 Rice	L, 9-16
* Winn-Dixie Showdown (New Orle # Hormel Foods Classic (Minnea	
	apous, minii./
1996 (52-15) • Coach Skip	Bertman
SEC Champions	
NCAA South II Regional Cha	ampions
NCAA National Champions	
2/16 Western Kentucky	W, 9-0
2/17 Western Kentucky	W, 18-0
2/18 Western Kentucky	W, 18-1
2/20 Centenary 2/22 vs. Southorn Miss *	W, 6-1
2/23 vs. Southern Miss * 2/24 vs. Ole Miss *	W, 7-4
2/24 vs. Ole Miss * 2/25 vs. Mississippi St. *	W, 9-7 W, 8-4
2/27 Tulane	W, 0-4 W, 10-0
3/1 Louisiana Tech	W, 6-1
3/2 Duquesne	W, 14-7
3/3 Duquesne	W, 9-5
3/6 Loyola-New Orleans	W, 22-2
3/9 at Vanderbilt	W, 15-0
3/10 at Vanderbilt	L, 2-3 (7)
3/10 at Vanderbilt	W, 14-4 (7)
3/12 Dayton	W, 15-2
3/13 Dayton 3/15 Georgia	L, 6-7 W, 14-4
3/16 Georgia	W, 14-4
3/17 Georgia	W, 23-5
3/19 New Orleans	W, 16-8
3/20 Northeast La.	W, 10-0
3/22 at Florida	L, 6-7 (16)
3/23 at Florida	L, 5-9
3/24 at Florida	L, 1-2 W, 19-0
3/26 Southern 3/27 McNeese State	W, 19-0 W, 16-0
3/29 Tennessee	W, 10-0 W, 9-2
3/30 Tennessee	W, 5-3
3/31 Tennessee	W, 9-1
4/1 at Tulane	W, 3-1
4/2 Northwestern State	L, 5-10
4/3 Northwestern State	L, 5-6
4/5 at South Carolina	W, 15-2
4/7 at South Carolina 4/7 at South Carolina	L, 0-2 (7)
4/9 at Southestern La.	W, 4-2 (7) W, 5-2
4/10 Nicholls State	W, 14-0
4/12 at Ole Miss	W, 6-5 (13)
4/13 at Ole Miss	W, 10-1
4/14 at Ole Miss	W, 9-2
4/16 Southeastern La.	W, 7-4
4/19 Arkansas	L, 2-3
4/20 Arkansas	W, 11-4
4/21 Arkansas	W, 9-4
4/23 at New Orleans 4/24 Louisiana College	W, 8-4 W, 20-0
4/26 Alabama	W, 20-0 W, 8-6
4/27 Alabama	L, 4-17
4/28 Alabama	L, 5-12
5/3 at Auburn	W, 14-2
5/4 at Auburn	W, 6-0
5/5 at Auburn	L, 3-7

5/10 Mississippi St.	W, 8-7 (10)
5/11 Mississippi St.	W, 17-9
5/12 Mississippi St. SEC TOURNAMENT - HOOVER, A	L, 10-11
5/16 vs. Tennessee	W, 3-1
5/17 vs. Florida	L, 2-6
5/18 vs. Kentucky	L, 11-12
NCAA SOUTH II REGIONAL - BATO	
5/23 Austin Peay	W, 9-3
5/24 UNLV	W, 7-6
5/25 New Orleans	W, 17-4
5/26 Georgia Tech	W. 29-13
COLLEGE WORLD SERIES - OMAI	
6/1 vs. Wichita State	W, 9-8
6/3 vs. Florida	W, 9-4
6/6 vs. Florida	W, 2-1
6/8 vs. Miami (Fla.)	W, 9-8
* Winn-Dixie Showdown (New Orl	
1997 (57-13) • Coach Skip	Rertman
SEC Champions	Dertinan
NCAA South I Regional Cha	ampions
NCAA National Champions 2/15 Baylor	W, 13-2
2/15 Baylor	W, 11-5
2/16 Baylor	W, 8-3
2/18 Centenary	W, 9-2
2/19 Southern	W, 16-2
2/21 vs. North Carolina *	W, 11-4
2/22 vs. N.C. State *	W, 3-2
2/23 vs. Duke *	W, 9-8
2/28 VCU	W, 15-2
3/1 VCU	W, 22-0
3/2 VCU	W, 6-4 (7)
3/4 Tulane	W, 8-5
3/5 Southern	W, 12-1
3/7 Vanderbilt	W, 19-5
3/8 Vanderbilt	W, 8-7
3/9 Vanderbilt	W, 7-3
3/11 Louisiana Tech	W, 8-2
3/12 Louisiana College	W, 14-7
3/14 at Georgia	W, 6-5 (10)
3/15 at Georgia	L, 9-11
3/16 at Georgia	W, 7-3
3/18 at New Orleans	L, 4-6
3/21 Florida	W, 11-3
3/22 Florida	W, 13-10
3/23 Florida	W, 9-5
3/25 at Louisiana Tech 3/26 at Northeast La.	W, 13-1
3/28 at Tennessee	L, 2-6 W, 12-3
3/29 at Tennessee	W, 12-3 W, 7-2
3/30 at Tennessee	W, 8-6 (11)
4/1 Nicholls State	W, 8-8 (11) W, 13-5
4/2 McNeese State	W, 13-5 W, 9-6
4/4 South Carolina	
4/5 South Carolina	W, 9-8 L, 7-8
4/6 South Carolina	W, 11-10 (7)
4/8 at Tulane	W, 11-10 (7) W, 12-2
4/9 Northeast La.	W, 12-4
4/12 at Miss. State	L, 6-9
4/12 at Miss. State	W, 20-12
4/13 at Miss. State	L, 1-4
4/15 SW Louisiana	L, 8-10
4/16 Southeastern La.	W, 11-4
4/18 Ole Miss	W, 11-4
4/19 Ole Miss	W, 6-4
4/20 Ole Miss	W, 11-4
4/22 New Orleans	L, 8-11
4/23 Northwestern St.	W, 11-5
4/25 Auburn	W, 7-1
4/26 Auburn	W, 8-0
4/29 Southern	W. 11-1

5/2 at Arkansas	W, 13-8
5/3 at Arkansas	W, 11-5
5/4 at Arkansas	L, 1-16
5/9 at Alabama 5/10 at Alabama	L, 4-6
5/10 at Alabama	L, 2-28 W. 6-4
SEC TOURNAMENT - COLUMBUS	
5/15 vs. Auburn	W, 5-2
5/16 vs. Tennessee	W, 12-5
5/17 vs. Alabama	W, 12-7
5/18 vs. Alabama	L, 2-12
NCAA SOUTH I REGIONAL - BAT	
5/22 UNC-Greensboro	W, 14-0
5/23 Oklahoma	W, 14-3
5/24 South Alabama	L, 5-11
5/25 Long Beach St.	W, 14-7 (11)
5/26 South Alabama	W, 14-4
5/26 South Alabama	W, 15-4
COLLEGE WORLD SERIES - OMA	AHA, NEB.
5/30 vs. Rice	W, 5-4
6/1 vs. Stanford	W, 10-5
6/4 vs. Stanford	W, 13-9
6/7 vs. Alabama	W, 13-6
* Winn-Dixie Showdown (New Or	rleans, La.)
1998 (48-19) • Coach Skip	Rertman
SEC Western Division Cha	
NCAA South II Regional Cl	
College World Series - 3r	
2/13 SW Louisiana	W, 11-7
2/14 SW Louisiana	W, 15-0
2/17 LSU-Shreveport	W, 16-5
2/18 SW Louisiana	L, 4-7
2/20 at Texas	L, 1-5
2/21 at Texas	W, 12-9
2/22 at Texas	L, 5-7 (8)
2/24 Northeast La.	W, 9-8 (12)
2/25 Louisiana College	W, 7-2
2/27 vs. Mississippi St. *	L, 3-11
2/28 vs. Arkansas *	L, 5-6 (10)
3/1 vs. Southern Miss *	W, 16-4 (8)
3/3 Tulane	W, 10-9
3/4 Southern 3/6 Georgia	W, 26-0
3/7 Georgia	W, 4-1
3/8 Georgia	W, 14-1 (7)
3/10 Louisiana Tech	W, 14-9 W, 8-1
3/11 McNeese State	W, 6-1 W, 4-3
3/13 at Auburn	W, 11-8 (12)
3/14 at Auburn	L, 7-14
3/15 at Auburn	<b>E</b> , 7 14
	L, 8-15
3/17 New Orleans	L, 8-15 W, 4-2
3/17 New Orleans 3/18 Southeastern La.	L, 8-15 W, 4-2 W, 13-2
3/17 New Orleans 3/18 Southeastern La. 3/20 Arkansas	L, 8-15 W, 4-2 W, 13-2 W, 9-5
3/17 New Orleans 3/18 Southeastern La. 3/20 Arkansas 3/21 Arkansas	L, 8-15 W, 4-2 W, 13-2 W, 9-5 W, 6-3
3/17 New Orleans 3/18 Southeastern La. 3/20 Arkansas 3/21 Arkansas 3/22 Arkansas	L, 8-15 W, 4-2 W, 13-2 W, 9-5 W, 6-3 W, 27-6 (7)
3/17 New Orleans 3/18 Southeastern La. 3/20 Arkansas 3/21 Arkansas	L, 8-15 W, 4-2 W, 13-2 W, 9-5 W, 6-3
3/17 New Orleans 3/18 Southeastern La. 3/20 Arkansas 3/21 Arkansas 3/22 Arkansas 3/24 Northwestern State	L, 8-15 W, 4-2 W, 13-2 W, 9-5 W, 6-3 W, 27-6 (7) W, 6-3
3/17 New Orleans         3/18 Southeastern La.         3/20 Arkansas         3/21 Arkansas         3/22 Arkansas         3/24 Northwestern State         3/25 at McNeese State	L, 8-15 W, 4-2 W, 13-2 W, 9-5 W, 6-3 W, 27-6 (7) W, 6-3 W, 13-5
3/17 New Orleans         3/18 Southeastern La.         3/20 Arkansas         3/21 Arkansas         3/22 Arkansas         3/24 Northwestern State         3/25 at McNeese State         3/27 at Kentucky	L, 8-15 W, 4-2 W, 13-2 W, 9-5 W, 6-3 W, 27-6 (7) W, 6-3 W, 13-5 W, 7-3
3/17 New Orleans         3/18 Southeastern La.         3/20 Arkansas         3/21 Arkansas         3/22 Arkansas         3/24 Northwestern State         3/25 at McNeese State         3/27 at Kentucky         3/28 at Kentucky	L, 8-15 W, 4-2 W, 13-2 W, 9-5 W, 6-3 W, 27-6 (7) W, 6-3 W, 13-5 W, 7-3 W, 7-2
3/17 New Orleans         3/18 Southeastern La.         3/20 Arkansas         3/21 Arkansas         3/22 Arkansas         3/24 Northwestern State         3/25 at McNeese State         3/27 at Kentucky         3/28 at Kentucky         3/29 at Kentucky	L, 8-15 W, 4-2 W, 13-2 W, 9-5 W, 6-3 W, 27-6 (7) W, 6-3 W, 13-5 W, 7-3 W, 7-2 W, 11-6
3/17 New Orleans         3/18 Southeastern La.         3/20 Arkansas         3/21 Arkansas         3/22 Arkansas         3/24 Northwestern State         3/25 at McNeese State         3/27 at Kentucky         3/28 at Kentucky         3/29 at Kentucky         3/21 Nicholls State	L, 8-15 W, 4-2 W, 13-2 W, 9-5 W, 6-3 W, 27-6 (7) W, 6-3 W, 13-5 W, 7-3 W, 7-2 W, 11-6 W, 4-0
3/17 New Orleans         3/18 Southeastern La.         3/20 Arkansas         3/21 Arkansas         3/22 Arkansas         3/22 Arkansas         3/24 Northwestern State         3/25 at McNeese State         3/27 at Kentucky         3/28 at Kentucky         3/29 at Kentucky         3/31 Nicholls State         4/1 Nicholls State	L, 8-15 W, 4-2 W, 13-2 W, 9-5 W, 6-3 W, 27-6 (7) W, 6-3 W, 13-5 W, 7-3 W, 7-2 W, 11-6 W, 4-0 W, 9-2
3/17 New Orleans         3/18 Southeastern La.         3/20 Arkansas         3/21 Arkansas         3/22 Arkansas         3/22 Arkansas         3/24 Northwestern State         3/25 at McNeese State         3/27 at Kentucky         3/28 at Kentucky         3/29 at Kentucky         3/31 Nicholls State         4/1 Nicholls State         4/3 Mississippi State	L, 8-15 W, 4-2 W, 13-2 W, 9-5 W, 6-3 W, 27-6 (7) W, 6-3 W, 13-5 W, 7-3 W, 7-2 W, 11-6 W, 4-0 W, 9-2 W, 8-5
3/17 New Orleans         3/18 Southeastern La.         3/20 Arkansas         3/21 Arkansas         3/22 Arkansas         3/22 Arkansas         3/24 Northwestern State         3/25 at McNeese State         3/27 at Kentucky         3/28 at Kentucky         3/29 at Kentucky         3/31 Nicholls State         4/1 Nicholls State         4/3 Mississippi State         4/4 Mississippi State	L, 8-15 W, 4-2 W, 13-2 W, 9-5 W, 6-3 W, 27-6 (7) W, 6-3 W, 13-5 W, 7-3 W, 7-3 W, 7-2 W, 11-6 W, 4-0 W, 9-2 W, 8-5 L, 3-8
3/17 New Orleans         3/18 Southeastern La.         3/20 Arkansas         3/21 Arkansas         3/22 Arkansas         3/22 Arkansas         3/24 Northwestern State         3/25 at McNeese State         3/27 at Kentucky         3/28 at Kentucky         3/29 at Kentucky         3/31 Nicholls State         4/1 Nicholls State         4/3 Mississippi State         4/4 Mississippi State         4/5 Mississippi State	L, 8-15 W, 4-2 W, 13-2 W, 9-5 W, 6-3 W, 27-6 (7) W, 6-3 W, 13-5 W, 7-3 W, 7-3 W, 7-2 W, 11-6 W, 4-0 W, 9-2 W, 8-5 L, 3-8 W, 11-5
3/17 New Orleans         3/18 Southeastern La.         3/20 Arkansas         3/21 Arkansas         3/22 Arkansas         3/22 Arkansas         3/24 Northwestern State         3/25 at McNeese State         3/27 at Kentucky         3/28 at Kentucky         3/29 at Kentucky         3/31 Nicholls State         4/1 Nicholls State         4/3 Mississippi State         4/4 Mississippi State         4/5 Mississippi State         4/7 vs. Tulane #	L, 8-15 W, 4-2 W, 13-2 W, 9-5 W, 6-3 W, 27-6 (7) W, 6-3 W, 13-5 W, 7-3 W, 7-3 W, 7-2 W, 11-6 W, 4-0 W, 9-2 W, 8-5 L, 3-8 W, 11-5 L, 8-10
3/17 New Orleans         3/18 Southeastern La.         3/20 Arkansas         3/21 Arkansas         3/22 Arkansas         3/22 Arkansas         3/24 Northwestern State         3/25 at McNeese State         3/27 at Kentucky         3/28 at Kentucky         3/29 at Kentucky         3/31 Nicholls State         4/1 Nicholls State         4/3 Mississippi State         4/4 Mississippi State         4/5 Mississippi State         4/7 vs. Tulane #         4/10 at Vanderbilt	L, 8-15 W, 4-2 W, 13-2 W, 9-5 W, 6-3 W, 27-6 (7) W, 6-3 W, 13-5 W, 7-3 W, 7-2 W, 11-6 W, 4-0 W, 9-2 W, 8-5 L, 3-8 W, 11-5 L, 8-10 W, 5-3
3/17 New Orleans 3/18 Southeastern La. 3/20 Arkansas 3/21 Arkansas 3/22 Arkansas 3/22 Arkansas 3/24 Northwestern State 3/25 at McNeese State 3/27 at Kentucky 3/28 at Kentucky 3/29 at Kentucky 3/31 Nicholls State 4/1 Nicholls State 4/3 Mississippi State 4/4 Mississippi State 4/5 Mississippi State 4/10 at Vanderbilt 4/11 at Vanderbilt 4/12 at Vanderbilt 4/14 Loyola-New Orleans	L, 8-15 W, 4-2 W, 13-2 W, 9-5 W, 6-3 W, 27-6 (7) W, 6-3 W, 13-5 W, 7-3 W, 7-3 W, 7-2 W, 11-6 W, 4-0 W, 4-0 L, 8-10 W, 5-3 W, 6-4 L, 7-8 W, 9-5
3/17 New Orleans 3/18 Southeastern La. 3/20 Arkansas 3/21 Arkansas 3/22 Arkansas 3/22 Arkansas 3/24 Northwestern State 3/25 at McNeese State 3/27 at Kentucky 3/28 at Kentucky 3/29 at Kentucky 3/29 at Kentucky 3/31 Nicholls State 4/1 Nicholls State 4/1 Nicholls State 4/3 Mississippi State 4/4 Mississippi State 4/5 Mississippi State 4/10 at Vanderbilt 4/11 at Vanderbilt 4/12 at Vanderbilt 4/14 Loyola-New Orleans 4/15 at Southeastern La.	L, 8-15 W, 4-2 W, 13-2 W, 9-5 W, 6-3 W, 27-6 (7) W, 6-3 W, 13-5 W, 7-3 W, 7-3 W, 7-2 W, 11-6 W, 4-0 W, 4-0 W, 8-5 L, 3-8 W, 11-5 L, 8-10 W, 5-3 W, 6-4 L, 7-8 W, 9-5 W, 9-3
3/17 New Orleans 3/18 Southeastern La. 3/20 Arkansas 3/21 Arkansas 3/22 Arkansas 3/22 Arkansas 3/24 Northwestern State 3/25 at McNeese State 3/27 at Kentucky 3/28 at Kentucky 3/29 at Kentucky 3/31 Nicholls State 4/1 Nicholls State 4/3 Mississippi State 4/4 Mississippi State 4/5 Mississippi State 4/10 at Vanderbilt 4/11 at Vanderbilt 4/12 at Vanderbilt 4/14 Loyola-New Orleans	L, 8-15 W, 4-2 W, 13-2 W, 9-5 W, 6-3 W, 27-6 (7) W, 6-3 W, 13-5 W, 7-3 W, 7-3 W, 7-2 W, 11-6 W, 4-0 W, 4-0 L, 8-10 W, 5-3 W, 6-4 L, 7-8 W, 9-5

5/13 at Mississippi State

L, 10-12

RECORDS

4/29 Southern

W, 11-1

2/15 Mercer

2/16 Mercer

2/17 Mercer

2/20 Centenary @

2/22 at Houston

2/23 at Houston

2/24 at Houston

3/2 Long Beach State

3/2 Long Beach State

3/3 Long Beach State 3/5 Tulane

3/8 UL-Monroe

3/9 UL-Monroe

3/10 UL-Monroe

3/15 Vanderbilt

3/16 Vanderbilt

3/17 Vanderbilt

3/22 at Ole Miss

3/23 at Ole Miss

3/24 at Ole Miss

3/26 at Southeastern La.

L, 0-13

W, 6-2

W, 9-5

3/19 at UL-Lafayette

3/12 UL-Lafayette

4/19 Alabama	W, 7-3 (7)
4/19 Alabama	L, 2-4 (7)
4/22 vs. New Orleans #	W. 9-5
4/24 at Florida	W, 13-5
4/25 at Florida	L. 3-4
4/26 at Florida	L, 1-3
5/1 Tennessee	W, 4-3
5/2 Tennessee	W, 15-12
5/3 Tennessee	W, 8-7
5/8 at Mississippi	W, 11-4
5/9 at Mississippi	L, 0-9
5/10 at Mississippi	L, 8-10
SEC TOURNAMENT - HOOVER, AL	.A.
5/13 vs. Arkansas	L, 4-8
5/14 vs. South Carolina	W, 6-0
5/15 vs. Mississippi State	L, 5-7
NCAA SOUTH II REGIONAL - BATO	N ROUGE, LA.
5/21 Nicholls State	W, 18-4
5/22 SW Louisiana	W, 15-6
5/23 Cal State Fullerton	W, 13-11
5/24 Cal State Fullerton	W, 14-3
COLLEGE WORLD SERIES - OMAH	IA, NEB.
5/30 vs. Southern Cal	W, 12-10
6/1 vs. Mississippi State	W, 10-8
6/4 vs. Southern Cal	L,4-5
6/5 vs. Southern Cal	L, 3-7
* Winn-Dixie Showdown (New Orle	eans, La.)
# at Zephyr Field (Metairie, La.)	

#### 1999 (41-24-1) • Coach Skip Bertman **NCAA Regional Champions NCAA Super Regional Participants**

2/12 Texas	W, 7-5
2/13 Texas	L, 4-16
2/14 Texas	L, 4-10
2/19 vs. Southern Miss *	W, 8-2
2/20 vs. SW Louisiana *	W, 13-6
2/21 vs. Mississippi *	W, 5-1
2/23 Southeastern La.	W, 17-7
2/26 Centenary	W, 21-1
2/27 Central Florida	W, 18-4
2/28 Central Florida	W, 5-2
3/2 Northwestern State	L, 6-12
3/3 Southern	W, 18-1
3/5 Ohio	W, 26-5
3/6 Ohio	W, 14-1
3/7 Ohio	W, 20-6
3/9 at SW Louisiana	W, 12-8 (10)
3/12 Florida	W, 8-3
3/14 Florida	L, 4-6 (7)
3/14 Florida	W, 7-5 (8)
3/16 SW Louisiana	L, 3-11
3/17 Nicholls State	W, 12-4
3/19 at Arkansas	L, 4-11
3/20 at Arkansas	W, 10-4
3/21 at Arkansas	L, 6-7
3/23 vs. Southern #	W, 7-6 (11)
3/24 Tulane	L, 3-5
3/26 Mississippi	L, 2-4
3/27 Mississippi	W, 8-6
3/28 Mississippi	W, 10-4
3/31 Northeast La.	L, 3-4
4/2 at Tennessee	W, 8-4
4/3 at Tennessee	L, 7-8
4/4 at Tennessee	L, 3-4
4/6 New Orleans	W, 6-3
4/9 Vanderbilt	L, 2-11
4/10 Vanderbilt	W, 10-2
4/11 Vanderbilt	W, 9-2
4/14 vs. Tulane #	L, 10-15
4/16 at Alabama	L, 3-10
4/17 at Alabama	W, 9-8
4/18 at Alabama	L, 4-9

4/20 vs. New Orleans #	W, 13-7
4/21 McNeese State	W, 7-2
4/23 at Mississippi State	W, 10-8
4/24 at Mississippi State	L, 1-7
4/25 at Mississippi State	W, 3-2
4/30 Auburn	W, 9-5
5/1 Auburn	W, 8-5
5/2 Auburn	W, 11-2
5/7 at Georgia	W, 4-3
5/8 at Georgia	W, 18-13
5/9 at Georgia	T, 11-11
5/11 at Northeast La.	L, 5-6
5/14 Kentucky	W, 7-2
5/15 Kentucky	L, 8-13
5/16 Kentucky	W, 6-4
SEC TOURNAMENT - HOOVER, ALA	
5/19 vs. Auburn	L, 2-6
5/20 vs. Kentucky	W, 10-0
5/21 vs. Arkansas	L, 8-9
NCAA REGIONAL - BATON ROUGE,	LA.
5/28 Northeast La.	W, 11-4
5/29 East Carolina	L, 10-11
5/29 Southern	W, 6-3
5/30 East Carolina	W, 12-10
5/31 East Carolina	W, 9-0
NCAA SUPER REGIONAL - TUSCAL	00SA, ALA.
6/4 at Alabama	L, 6-13
6/5 at Alabama	L, 5-13
* Winn-Dixie Showdown (New Orlea	ns, La.)
# at Zephyr Field (Metairie, La.)	
2000 (52-17) • Coach Skip Be	ertman
SEC Western Division Champ	pions
SEC Tournament Champions	
NCAA Regional Champions	
NCAA Super Regional Champ	pions
NCAA National Champions	
2/12 Virginia	W, 8-0
2/12 Virginia	W, 13-2
2/13 Virginia	W, 13-4
2/15 Southeastern La.	W, 11-0
2/18 Arizona State	W, 8-4
2/19 Arizona State	W, 6-5
2/20 Arizona State	L, 2-6
2/22 McNeese State	L, 8-9 (11)
2/25 Houston	L, 2-10
2/26 Houston	L, 7-11

2/19 Arizona State	W, 6-5
2/20 Arizona State	L, 2-6
2/22 McNeese State	L, 8-9 (11)
2/25 Houston	L, 2-10
2/26 Houston	L, 7-11
2/27 Houston	L, 2-10
2/29 Nicholls State	W, 8-2
3/1 Tulane	W, 12-5
3/3 at Central Florida	L, 13-14
3/4 at Central Florida	W, 11-4
3/5 at Central Florida	W, 4-1
3/7 Southern	W, 7-3
3/10 Georgia	L, 3-7
3/11 Georgia	L, 8-10 (11)
3/12 Georgia	W, 13-3
3/14 at Southeastern La.	W, 11-4
3/17 at Vanderbilt	W, 6-0
3/18 at Vanderbilt	W, 17-4
3/22 New Orleans	W, 17-2
3/24 South Carolina	W, 8-6
3/25 South Carolina	W, 7-6
3/26 South Carolina	L, 7-9
3/28 Centenary @	W, 6-3
3/31 at Auburn	W, 18-11
4/1 at Auburn	L, 1-7
4/2 at Auburn	W, 12-10
4/4 vs. New Orleans #	W, 10-2
4/5 Southern	W, 10-5
4/7 Arkansas	W, 12-3
4/8 Arkansas	W, 12-5
4/9 Arkansas	W, 17-11

4/11 UL-Lafayette	W, 8-2
4/15 at Florida	W, 10-4
4/15 at Florida	W, 9-6
4/16 at Florida	L, 5-7
4/18 UL-Monroe	W, 12-5
4/19 vs. Tulane #	W, 21-6
4/21 Miss. State	L, 13-15
4/22 Miss. State	W, 18-15
4/23 Miss. State	L, 3-10
4/25 Northwestern State	W, 13-0
4/28 at Ole Miss	W. 12-6
4/29 at Ole Miss	L, 4-6
4/30 at Ole Miss	W, 9-2
5/2 at McNeese State	L, 3-4 (11)
5/5 at Kentucky	W, 9-0
5/6 at Kentucky	W, 6-3
5/7 at Kentucky	L, 4-7
,	
5/12 Alabama	W, 11-4
5/13 Alabama	W, 6-4
5/14 Alabama	L, 0-14
SEC TOURNAMENT - HOOVER, ALA.	
5/17 vs. Georgia	W, 11-3
5/18 vs. Alabama	W, 18-12
5/20 vs. Alabama	W, 6-5
5/21 vs. Florida	W, 9-6
NCAA REGIONAL - BATON ROUGE, LA	
5/26 Jackson State	W, 19-1
5/27 UL-Monroe	W, 21-0
5/28 UL-Monroe	W, 5-3
NCAA SUPER REGIONAL - BATON RO	UGE, LA.
6/2 UCLA	W, 8-2
6/3 UCLA	W, 14-8
COLLEGE WORLD SERIES - OMAHA. N	
6/10 vs. Texas	W, 13-5
6/12 vs. Southern Cal	W, 10-4
4/15 vs. Elorida Stato	-
6/15 vs. Florida State	W, 6-3
6/17 vs. Stanford	-
6/17 vs. Stanford # at Zephyr Field (Metairie, La.)	W, 6-3 W, 6-5
6/17 vs. Stanford	W, 6-3 W, 6-5
6/17 vs. Stanford # at Zephyr Field (Metairie, La.) @ at Fair Grounds Field (Shrevepo	W, 6-3 W, 6-5 rt, La.)
6/17 vs. Stanford # at Zephyr Field (Metairie, La.) @ at Fair Grounds Field (Shrevepor 2001 (44-22-1) • Coach Skip B	W, 6-3 W, 6-5 rt, La.) ertman
6/17 vs. Stanford # at Zephyr Field (Metairie, La.) @ at Fair Grounds Field (Shrevepor 2001 (44-22-1) • Coach Skip B SEC Western Division Champic	W, 6-3 W, 6-5 rt, La.) ertman
6/17 vs. Stanford # at Zephyr Field (Metairie, La.) @ at Fair Grounds Field (Shrevepor 2001 (44-22-1) • Coach Skip B SEC Western Division Champion NCAA Regional Champions	W, 6-3 W, 6-5 rt, La.) ertman ons
6/17 vs. Stanford # at Zephyr Field (Metairie, La.) @ at Fair Grounds Field (Shrevepor 2001 (44-22-1) • Coach Skip B SEC Western Division Champion NCAA Regional Champions NCAA Super Regional Particip	W, 6-3 W, 6-5 rt, La.) ertman ons ants
6/17 vs. Stanford # at Zephyr Field (Metairie, La.) @ at Fair Grounds Field (Shrevepor 2001 (44-22-1) • Coach Skip B SEC Western Division Champion NCAA Regional Champions NCAA Super Regional Particip 2/10 Kansas State	W, 6-3 W, 6-5 rt, La.) ertman ons ants L, 8-9
6/17 vs. Stanford # at Zephyr Field (Metairie, La.) @ at Fair Grounds Field (Shrevepor 2001 (44-22-1) • Coach Skip B SEC Western Division Champion NCAA Regional Champions NCAA Super Regional Particip 2/10 Kansas State 2/10 Kansas State	W, 6-3 W, 6-5 rt, La.) ertman ons ants L, 8-9 W, 4-0
6/17 vs. Stanford # at Zephyr Field (Metairie, La.) @ at Fair Grounds Field (Shrevepor 2001 (44-22-1) • Coach Skip B SEC Western Division Champion NCAA Regional Champions NCAA Super Regional Particip 2/10 Kansas State 2/10 Kansas State 2/11 Kansas State	W, 6-3 W, 6-5 rt, La.) ertman ons ants L, 8-9 W, 4-0 W, 14-8
6/17 vs. Stanford # at Zephyr Field (Metairie, La.) @ at Fair Grounds Field (Shrevepor 2001 (44-22-1) • Coach Skip B SEC Western Division Champion NCAA Regional Champions NCAA Super Regional Particip 2/10 Kansas State 2/10 Kansas State	W, 6-3 W, 6-5 rt, La.) ertman ons ants L, 8-9 W, 4-0 W, 14-8 L, 6-7 (11)
6/17 vs. Stanford # at Zephyr Field (Metairie, La.) @ at Fair Grounds Field (Shrevepor 2001 (44-22-1) • Coach Skip B SEC Western Division Champion NCAA Regional Champions NCAA Super Regional Particip 2/10 Kansas State 2/10 Kansas State 2/11 Kansas State	W, 6-3 W, 6-5 rt, La.) ertman ons ants L, 8-9 W, 4-0 W, 14-8
6/17 vs. Stanford # at Zephyr Field (Metairie, La.) @ at Fair Grounds Field (Shrevepor 2001 (44-22-1) • Coach Skip B SEC Western Division Champions NCAA Regional Champions NCAA Super Regional Particip 2/10 Kansas State 2/10 Kansas State 2/11 Kansas State 2/14 UL-Monroe	W, 6-3 W, 6-5 rt, La.) ertman ons ants L, 8-9 W, 4-0 W, 14-8 L, 6-7 (11)
6/17 vs. Stanford # at Zephyr Field (Metairie, La.) @ at Fair Grounds Field (Shrevepor 2001 (44-22-1) • Coach Skip B SEC Western Division Champions NCAA Regional Champions NCAA Super Regional Particip 2/10 Kansas State 2/10 Kansas State 2/11 Kansas State 2/14 UL-Monroe 2/17 Houston	W, 6-3 W, 6-5 rt, La.) ertman ons ants L, 8-9 W, 4-0 W, 14-8 L, 6-7 (11) W, 9-4
6/17 vs. Stanford # at Zephyr Field (Metairie, La.) @ at Fair Grounds Field (Shrevepor 2001 (44-22-1) • Coach Skip B SEC Western Division Champions NCAA Regional Champions NCAA Super Regional Particip 2/10 Kansas State 2/10 Kansas State 2/11 Kansas State 2/11 Kunsas State 2/14 UL-Monroe 2/17 Houston 2/17 Houston	W, 6-3 W, 6-5 rt, La.) ertman ons ants L, 8-9 W, 4-0 W, 14-8 L, 6-7 (11) W, 9-4 W, 4-1
6/17 vs. Stanford # at Zephyr Field (Metairie, La.) @ at Fair Grounds Field (Shrevepor 2001 (44-22-1) • Coach Skip B SEC Western Division Champions NCAA Regional Champions NCAA Super Regional Particip 2/10 Kansas State 2/10 Kansas State 2/11 Kansas State 2/11 Kunsas State 2/14 UL-Monroe 2/17 Houston 2/17 Houston 2/18 Houston	W, 6-3 W, 6-5 rt, La.) ertman ons ants L, 8-9 W, 4-0 W, 14-8 L, 6-7 (11) W, 9-4 W, 4-1 W, 14-6
6/17 vs. Stanford # at Zephyr Field (Metairie, La.) @ at Fair Grounds Field (Shrevepor 2001 (44-22-1) • Coach Skip B SEC Western Division Champions NCAA Regional Champions NCAA Super Regional Particip 2/10 Kansas State 2/10 Kansas State 2/11 Kansas State 2/11 Kansas State 2/14 UL-Monroe 2/17 Houston 2/17 Houston 2/18 Houston 2/20 McNeese State	W, 6-3 W, 6-5 rt, La.) ertman ons ants L, 8-9 W, 4-0 W, 14-8 L, 6-7 (11) W, 9-4 W, 4-1 W, 14-6 W, 7-3
6/17 vs. Stanford # at Zephyr Field (Metairie, La.) @ at Fair Grounds Field (Shrevepor 2001 (44-22-1) • Coach Skip B SEC Western Division Champions NCAA Regional Champions NCAA Super Regional Particip 2/10 Kansas State 2/10 Kansas State 2/11 Kansas State 2/11 Kunsas State 2/11 Huuston 2/17 Houston 2/17 Houston 2/18 Houston 2/20 McNeese State 2/23 Duquesne 2/24 Duquesne	W, 6-3 W, 6-5 rt, La.) ertman ons ants L, 8-9 W, 4-0 W, 14-8 L, 6-7 (11) W, 9-4 W, 4-1 W, 14-6 W, 7-3 W, 13-9 W, 24-5
6/17 vs. Stanford # at Zephyr Field (Metairie, La.) @ at Fair Grounds Field (Shrevepor 2001 (44-22-1) • Coach Skip B SEC Western Division Champion NCAA Regional Champions NCAA Regional Champions NCAA Super Regional Particip 2/10 Kansas State 2/10 Kansas State 2/10 Kansas State 2/11 Kansas State 2/14 UL-Monroe 2/17 Houston 2/17 Houston 2/17 Houston 2/18 Houston 2/20 McNeese State 2/24 Duquesne 2/25 Duquesne	W, 6-3 W, 6-5 rt, La.) ertman ons ants L, 8-9 W, 4-0 W, 4-0 W, 14-8 L, 6-7 (11) W, 9-4 W, 4-1 W, 14-6 W, 7-3 W, 13-9 W, 24-5 W, 12-2
6/17 vs. Stanford # at Zephyr Field (Metairie, La.) @ at Fair Grounds Field (Shrevepor 2001 (44-22-1) • Coach Skip B SEC Western Division Champion NCAA Regional Champions NCAA Regional Champions NCAA Super Regional Particip 2/10 Kansas State 2/10 Kansas State 2/10 Kansas State 2/11 Kansas State 2/14 UL-Monroe 2/17 Houston 2/17 Houston 2/17 Houston 2/18 Houston 2/20 McNeese State 2/24 Duquesne 2/24 Duquesne 2/25 Duquesne 2/27 Nicholls State	W, 6-3 W, 6-5 rt, La.) ertman ons ants L, 8-9 W, 4-0 W, 14-8 L, 6-7 (11) W, 9-4 W, 4-1 W, 14-6 W, 7-3 W, 13-9 W, 24-5 W, 12-2 W, 16-4
6/17 vs. Stanford # at Zephyr Field (Metairie, La.) @ at Fair Grounds Field (Shrevepor 2001 (44-22-1) • Coach Skip B SEC Western Division Champion NCAA Regional Champions NCAA Super Regional Particip 2/10 Kansas State 2/10 Kansas State 2/11 Kansas State 2/11 Kansas State 2/14 UL-Monroe 2/17 Houston 2/17 Houston 2/17 Houston 2/18 Houston 2/20 McNeese State 2/23 Duquesne 2/24 Duquesne 2/25 Duquesne 2/27 Nicholls State 3/2 at Arizona State	W, 6-3 W, 6-5 rt, La.) ertman ons ants L, 8-9 W, 4-0 W, 4-0 W, 4-4 W, 4-1 W, 14-8 W, 7-3 W, 13-9 W, 24-5 W, 12-2 W, 16-4 W, 12-11
6/17 vs. Stanford # at Zephyr Field (Metairie, La.) @ at Fair Grounds Field (Shrevepor 2001 (44-22-1) • Coach Skip B SEC Western Division Champion NCAA Regional Champions NCAA Super Regional Particip 2/10 Kansas State 2/10 Kansas State 2/11 Kansas State 2/11 Kansas State 2/14 UL-Monroe 2/17 Houston 2/17 Houston 2/17 Houston 2/18 Houston 2/20 McNeese State 2/23 Duquesne 2/24 Duquesne 2/25 Duquesne 2/27 Nicholls State 3/2 at Arizona State	W, 6-3 W, 6-5 rt, La.) ertman ons ants L, 8-9 W, 4-0 W, 14-8 L, 6-7 (11) W, 9-4 W, 4-1 W, 14-6 W, 7-3 W, 13-9 W, 24-5 W, 12-2 W, 16-4 W, 12-11 W, 15-7
6/17 vs. Stanford # at Zephyr Field (Metairie, La.) @ at Fair Grounds Field (Shrevepor 2001 (44-22-1) • Coach Skip B SEC Western Division Champion NCAA Regional Champions NCAA Super Regional Particip 2/10 Kansas State 2/10 Kansas State 2/11 Kansas State 2/11 Kansas State 2/11 Kunsas State 2/11 Hu-Monroe 2/17 Houston 2/17 Houston 2/18 Houston 2/20 McNeese State 2/23 Duquesne 2/24 Duquesne 2/25 Duquesne 2/27 Nicholls State 3/2 at Arizona State 3/3 at Arizona State	W, 6-3 W, 6-5 rt, La.) ertman ons ants L, 8-9 W, 4-0 W, 14-8 L, 6-7 (11) W, 9-4 W, 4-1 W, 14-6 W, 7-3 W, 13-9 W, 24-5 W, 12-2 W, 16-4 W, 12-11 W, 15-7 T, 5-5 (8)
6/17 vs. Stanford # at Zephyr Field (Metairie, La.) @ at Fair Grounds Field (Shrevepor 2001 (44-22-1) • Coach Skip B SEC Western Division Champion NCAA Regional Champions NCAA Super Regional Particip 2/10 Kansas State 2/10 Kansas State 2/11 Kansas State 2/11 Kansas State 2/11 Hu-Monroe 2/17 Houston 2/17 Houston 2/17 Houston 2/18 Houston 2/20 McNeese State 2/24 Duquesne 2/24 Duquesne 2/27 Nicholls State 3/2 at Arizona State 3/3 at Arizona State 3/4 at Arizona State 3/6 Southern	W, 6-3 W, 6-5 rt, La.) ertman ons ants L, 8-9 W, 4-0 W, 14-8 L, 6-7 (11) W, 9-4 W, 4-1 W, 14-6 W, 7-3 W, 13-9 W, 24-5 W, 12-2 W, 16-4 W, 12-11 W, 15-7 T, 5-5 (8) L, 6-11
6/17 vs. Stanford # at Zephyr Field (Metairie, La.) @ at Fair Grounds Field (Shrevepor 2001 (44-22-1) • Coach Skip B SEC Western Division Champion NCAA Regional Champions NCAA Super Regional Particip 2/10 Kansas State 2/10 Kansas State 2/11 Kansas State 2/11 Kansas State 2/11 Kunsas State 2/11 Kunsas State 2/11 Hu-Monroe 2/17 Houston 2/17 Houston 2/18 Houston 2/20 McNeese State 2/23 Duquesne 2/24 Duquesne 2/27 Nicholls State 3/2 at Arizona State 3/3 at Arizona State 3/4 at Arizona State 3/4 Southern 3/7 Tulane	W, 6-3 W, 6-5 rt, La.) ertman ons ants L, 8-9 W, 4-0 W, 14-8 L, 6-7 (11) W, 9-4 W, 4-1 W, 14-6 W, 7-3 W, 13-9 W, 24-5 W, 12-2 W, 16-4 W, 12-11 W, 15-7 T, 5-5 (8) L, 6-11 L, 3-13
6/17 vs. Stanford # at Zephyr Field (Metairie, La.) @ at Fair Grounds Field (Shrevepor 2001 (44-22-1) • Coach Skip B SEC Western Division Champion NCAA Regional Champions NCAA Super Regional Particip 2/10 Kansas State 2/10 Kansas State 2/11 Kansas State 2/11 Kansas State 2/11 Kunsas State 2/11 Hu-Monroe 2/17 Houston 2/17 Houston 2/17 Houston 2/20 McNeese State 2/23 Duquesne 2/24 Duquesne 2/25 Duquesne 2/25 Duquesne 2/27 Nicholls State 3/3 at Arizona State 3/4 at Arizona State 3/4 at Arizona State 3/4 t Arizona State 3/4 Georgia	W, 6-3 W, 6-5 rt, La.) ertman ons L, 8-9 W, 4-0 W, 14-8 L, 6-7 (11) W, 9-4 W, 4-1 W, 14-6 W, 7-3 W, 13-9 W, 24-5 W, 13-9 W, 24-5 W, 13-9 W, 24-5 W, 13-9 W, 24-5 W, 15-7 T, 5-5 (8) L, 6-11 L, 3-13 L, 7-8 (11)
6/17 vs. Stanford # at Zephyr Field (Metairie, La.) @ at Fair Grounds Field (Shrevepor 2001 (44-22-1) • Coach Skip B SEC Western Division Champion NCAA Regional Champions NCAA Super Regional Particip 2/10 Kansas State 2/10 Kansas State 2/11 Kansas State 2/11 Kansas State 2/11 Hu-Monroe 2/17 Houston 2/17 Houston 2/17 Houston 2/18 Houston 2/20 McNeese State 2/23 Duquesne 2/24 Duquesne 2/24 Duquesne 2/25 Duquesne 2/27 Nicholls State 3/3 at Arizona State 3/3 at Arizona State 3/4 at Arizona State 3/4 Gourgia	W, 6-3 W, 6-5 rt, La.) ertman ons L, 8-9 W, 4-0 W, 14-8 L, 6-7 (11) W, 9-4 W, 4-1 W, 14-6 W, 7-3 W, 13-9 W, 24-5 W, 12-2 W, 16-4 W, 12-11 W, 15-7 T, 5-5 (8) L, 6-11 L, 3-13 L, 7-8 (11) W, 5-3 (11)
6/17 vs. Stanford # at Zephyr Field (Metairie, La.) @ at Fair Grounds Field (Shrevepor 2001 (44-22-1) • Coach Skip B SEC Western Division Champion NCAA Regional Champions NCAA Super Regional Particip 2/10 Kansas State 2/10 Kansas State 2/11 Kansas State 2/11 Kansas State 2/11 Kunsas State 2/14 UL-Monroe 2/17 Houston 2/17 Houston 2/17 Houston 2/20 McNeese State 2/23 Duquesne 2/24 Duquesne 2/24 Duquesne 2/25 Duquesne 2/27 Nicholls State 3/2 at Arizona State 3/3 at Arizona State 3/4 at Arizona State 3/4 at Arizona State 3/4 Gourgia 3/10 at Georgia 3/11 at Georgia	W, 6-3 W, 6-5 rt, La.) ertman ons L, 8-9 W, 4-0 W, 14-8 L, 6-7 (11) W, 9-4 W, 4-1 W, 14-6 W, 7-3 W, 13-9 W, 24-5 W, 12-2 W, 16-4 W, 12-11 W, 15-7 T, 5-5 (8) L, 6-11 L, 3-13 L, 7-8 (11) W, 5-3 (11) L, 3-4 (11)
6/17 vs. Stanford # at Zephyr Field (Metairie, La.) @ at Fair Grounds Field (Shrevepor 2001 (44-22-1) • Coach Skip B SEC Western Division Champion NCAA Regional Champions NCAA Super Regional Particip 2/10 Kansas State 2/10 Kansas State 2/11 Kansas State 2/11 Kansas State 2/14 UL-Monroe 2/17 Houston 2/17 Houston 2/17 Houston 2/17 Houston 2/20 McNeese State 2/23 Duquesne 2/24 Duquesne 2/24 Duquesne 2/25 Duquesne 2/27 Nicholls State 3/2 at Arizona State 3/3 at Arizona State 3/4 at Arizona State 3/4 at Georgia 3/10 at Georgia 3/11 at Georgia 3/13 Southern	W, 6-3 W, 6-5 rt, La.) ertman ons ants L, 8-9 W, 4-0 W, 14-8 L, 6-7 (11) W, 9-4 W, 4-1 W, 14-6 W, 7-3 W, 13-9 W, 24-5 W, 12-2 W, 16-4 W, 12-2 W, 16-4 W, 12-2 W, 16-4 U, 12-7 S, 55 (8) L, 6-11 L, 3-13 L, 7-8 (11) W, 5-3 (11) L, 3-4 (11) W, 13-6
6/17 vs. Stanford # at Zephyr Field (Metairie, La.) @ at Fair Grounds Field (Shrevepor 2001 (44-22-1) • Coach Skip B SEC Western Division Champion NCAA Regional Champions NCAA Super Regional Particip 2/10 Kansas State 2/10 Kansas State 2/11 Kansas State 2/11 Kansas State 2/14 UL-Monroe 2/17 Houston 2/17 Houston 2/17 Houston 2/18 Houston 2/20 McNeese State 2/23 Duquesne 2/24 Duquesne 2/24 Duquesne 2/27 Nicholls State 3/2 at Arizona State 3/2 at Arizona State 3/4 at Arizona State 3/6 Southern 3/11 at Georgia 3/11 at Georgia 3/13 Southern 3/16 Florida	W, 6-3 W, 6-5 rt, La.) ertman ons ants L, 8-9 W, 4-0 W, 14-8 L, 6-7 (11) W, 9-4 W, 4-1 W, 14-6 W, 7-3 W, 13-9 W, 24-5 W, 12-2 W, 16-4 W, 12-2 W, 16-4 W, 12-2 W, 16-4 U, 12-7 T, 5-5 (8) L, 6-11 L, 3-13 L, 7-8 (11) W, 5-3 (11) L, 3-4 (11) W, 13-6 W, 18-10
6/17 vs. Stanford # at Zephyr Field (Metairie, La.) @ at Fair Grounds Field (Shrevepor 2001 (44-22-1) • Coach Skip B SEC Western Division Champion NCAA Regional Champions NCAA Super Regional Particip 2/10 Kansas State 2/10 Kansas State 2/11 Kansas State 2/11 Kansas State 2/11 Kunsas State 2/14 UL-Monroe 2/17 Houston 2/17 Houston 2/17 Houston 2/18 Houston 2/20 McNeese State 2/23 Duquesne 2/24 Duquesne 2/25 Duquesne 2/27 Nicholls State 3/3 at Arizona State 3/3 at Arizona State 3/4 at Arizona State 3/6 Southern 3/10 at Georgia 3/11 at Georgia 3/13 Southern 3/16 Florida	W, 6-3 W, 6-5 rt, La.) ertman ons ants L, 8-9 W, 4-0 W, 14-8 L, 6-7 (11) W, 9-4 W, 4-1 W, 14-6 W, 7-3 W, 13-9 W, 24-5 W, 12-2 W, 16-4 W, 12-2 W, 16-4 W, 12-2 W, 16-4 U, 12-5 S (8) L, 6-11 L, 3-13 L, 7-8 (11) W, 5-3 (11) L, 3-4 (11) W, 13-6 W, 18-10 W, 4-3
6/17 vs. Stanford # at Zephyr Field (Metairie, La.) @ at Fair Grounds Field (Shrevepor 2001 (44-22-1) • Coach Skip B SEC Western Division Champion NCAA Regional Champions NCAA Super Regional Particip 2/10 Kansas State 2/10 Kansas State 2/11 Kansas State 2/11 Kansas State 2/11 Kunsas State 2/14 UL-Monroe 2/17 Houston 2/17 Houston 2/18 Houston 2/18 Houston 2/20 McNeese State 2/23 Duquesne 2/24 Duquesne 2/25 Duquesne 2/27 Nicholls State 3/2 at Arizona State 3/3 at Arizona State 3/4 at Arizona State 3/4 at Georgia 3/10 at Georgia 3/11 at Georgia 3/13 Southern 3/16 Florida	W, 6-3 W, 6-5 rt, La.) ertman ons ants L, 8-9 W, 4-0 W, 14-8 L, 6-7 (11) W, 9-4 W, 4-1 W, 14-6 W, 7-3 W, 13-9 W, 13-9 W, 12-21 W, 16-4 W, 12-21 W, 16-4 W, 12-21 W, 16-4 W, 12-21 W, 15-7 T, 5-5 (8) L, 6-11 L, 3-13 L, 7-8 (11) W, 5-3 (11) W, 5-3 (11) W, 5-3 (11) W, 5-3 (11) W, 5-3 (11) W, 5-3 (11) W, 13-6 W, 18-10 W, 4-3 W, 10-7
6/17 vs. Stanford # at Zephyr Field (Metairie, La.) @ at Fair Grounds Field (Shrevepor 2001 (44-22-1) • Coach Skip B SEC Western Division Champion NCAA Regional Champions NCAA Super Regional Particip 2/10 Kansas State 2/10 Kansas State 2/11 Kansas State 2/11 Kansas State 2/11 Kunsas State 2/14 UL-Monroe 2/17 Houston 2/17 Houston 2/17 Houston 2/18 Houston 2/20 McNeese State 2/23 Duquesne 2/24 Duquesne 2/25 Duquesne 2/27 Nicholls State 3/3 at Arizona State 3/3 at Arizona State 3/4 at Arizona State 3/6 Southern 3/10 at Georgia 3/11 at Georgia 3/13 Southern 3/16 Florida	W, 6-3 W, 6-5 rt, La.) ertman ons ants L, 8-9 W, 4-0 W, 14-8 L, 6-7 (11) W, 9-4 W, 4-1 W, 14-6 W, 7-3 W, 13-9 W, 24-5 W, 12-2 W, 16-4 W, 12-2 W, 16-4 W, 12-2 W, 16-4 U, 12-5 S (8) L, 6-11 L, 3-13 L, 7-8 (11) W, 5-3 (11) L, 3-4 (11) W, 13-6 W, 18-10 W, 4-3

4/1 Kentucky	L, 5-9
4/3 New Orleans	W, 7-2
4/6 at South Carolina	W, 5-3
4/7 at South Carolina	W, 12-5
4/8 at South Carolina	L, 2-4
4/10 UL-Lafayette #	W, 12-7
4/11 Tulane #	L, 6-7
4/13 Ole Miss	W, 15-2
4/14 Ole Miss	L, 10-23
4/15 Ole Miss	W, 6-3
4/17 Northwestern State	W, 9-7
4/18 at Northwestern St.	L, 8-10
4/20 Vanderbilt	L, 5-7
4/21 Vanderbilt	W, 7-2
4/22 Vanderbilt	W, 18-2 (8)
4/24 Southeastern La.	W, 7-4
4/26 at UL-Monroe	W, 16-4 (8)
4/27 at Alabama	W, 10-4 (0) W, 4-2
4/28 at Alabama	W, 8-7
4/29 at Alabama	W, 8-3
5/1 New Orleans #	W, 12-1 (7)
5/4 at Arkansas	
	L, 1-8
5/5 at Arkansas	L, 4-5
5/6 at Arkansas	L, 3-4
5/11 Auburn	W, 20-5
5/12 Auburn	L, 5-7
5/13 Auburn	L, 7-9
SEC TOURNAMENT - HOOVER, ALA.	
5/16 Florida	W, 10-0 (7)
5/17 Ole Miss	W, 13-2 (7)
5/19 Ole Miss	W, 12-6
5/20 Mississippi State	L, 1-4
NCAA REGIONAL - BATON ROUGE, LA	Α.
5/25 Minnesota	W, 10-9
5/26 VCU	W, 13-9
5/27 VCU	L, 7-10
5/27 VCU	W, 14-9
NCAA SUPER REGIONAL - METAIRIE,	LA.
6/1 at Tulane	W, 4-3 (13)
6/2 at Tulane	L, 4-9
6/3 at Tulane	L, 1-7
# at Zephyr Field (Metairie, La.)	
2002 (44-22) • Coach Smoke L	.aval
NCAA Regional Champions	
NCAA Super Regional Particip	ants
2/8 Birmingham-Southern	W, 10-9
2/9 Birmingham-Southern	W, 6-5 (13)
2/10 Birmingham-Southern	W, 11-7
2/12 Southeastern La.	L, 3-4

W, 7-4

W, 9-6

W, 17-1

W, 7-6

L, 3-11

W, 8-4

L, 3-8

W, 10-2

L, 5-6

W, 4-3

W, 7-1

W, 8-7

L, 1-2

W, 6-0

L, 2-9

L, 7-8

L, 0-7

L, 3-9

W, 6-5

L, 7-10

W, 9-7

W, 5-4 (11)

L, 11-12

2018 BASEBALL OFFICIAL YEARBOOK

3/25 at Mississippi State

3/30 Kentucky

3/31 Kentucky

3/29 Mississippi State	L, 4-15
3/30 Mississippi State	W, 7-3
4/2 New Orleans	W, 8-1
4/5 at Auburn	W, 9-4
4/6 at Auburn	L, 3-11
4/7 at Auburn	W, 9-5
4/10 Tulane \$	W, 9-5
4/12 Georgia	W, 8-2
4/13 Georgia	W, 14-4
4/14 Georgia	W, 13-4
4/16 Southern	W, 13-2
4/19 at South Carolina	W, 9-8
4/20 at South Carolina	L, 2-4
4/21 at South Carolina	L, 3-4
4/23 at UL-Monroe	W, 10-3
4/26 Arkansas	W, 3-0
4/27 Arkansas	W, 3-0
4/28 Arkansas	W. 13-5
4/30 New Orleans #	W, 13-5 W. 13-0
5/4 at Tennessee	L, 1-2
5/4 at Tennessee	W. 16-4
5/5 at Tennessee	W, 10-4 W, 6-2
5/10 at Florida	W, 5-4 (10)
5/11 at Florida	L, 3-6
5/12 at Florida	
5/18 Alabama	W, 8-5 W, 3-0
5/18 Alabama	
5/19 Alabama	W, 6-5 W, 5-1
SEC TOURNAMENT - HOOVER, ALA	
5/22 Auburn	W, 2-1
5/23 South Carolina	
5/25 South Carolina	W, 8-3
5/25 South Carolina	L, 8-10
NCAA REGIONAL - BATON ROUGE,	L, 4-5
5/31 Southern	
	W, 5-4
6/1 UL-Lafayette	L, 0-5
6/1 Tulane	W, 4-2
6/2 UL-Lafayette	W, 12-2
6/2 UL-Lafayette	W, 12-2
NCAA SUPER REGIONAL - HOUSTO	
6/7 at Rice	L, 0-6
6/8 at Rice	L, 0-3
@ at Fair Grounds Field (Shrevepo	
\$ at Louisiana Superdome (New Or	leans)
# at Zephyr Field (Metairie, La.)	

## 2003 (45-22-1) • Coach Smoke Laval SEC Champions NCAA Regional Champions

m	
R	
R	
D 2	

NCAA Regional Champions		
NCAA Super Regional Champions		
College World Series - 7th	place	
2/7 Northwestern State	W, 2-1	
2/8 Northwestern State	W, 10-5	
2/9 Northwestern State	W, 5-3	
2/11 Centenary @	W, 15-0	
2/14 Kansas	L, 6-9 (10)	
2/16 Kansas	L, 4-6	
2/16 Kansas	L, 7-9 (7)	
2/18 UL-Monroe	W, 9-4	
2/22 Houston	L, 2-7	
2/23 Houston	W, 5-2	
2/28 at Long Beach State	L, 1-12	
3/1 at Long Beach State	L, 1-5	
3/2 at Long Beach State	W, 7-2	
3/5 Southeastern La.	W, 4-2	
3/7 Winthrop	W, 10-2	
3/8 Winthrop	W, 11-1	
3/9 Winthrop	W, 3-2	
3/11 Tulane #	L, 4-5 (11)	
3/14 Florida	W, 9-0	
3/15 Florida	W, 3-2	
3/16 Florida	T, 8-8	
3/21 at Georgia	W, 12-5	

3/22 at Georgia	W, 13-6
3/23 at Georgia	W, 3-2
3/25 New Orleans #	L, 4-5
3/28 at Alabama	L, 2-4
3/29 at Alabama	W, 10-6
3/30 at Alabama	W, 11-10
4/2 Nicholls State	W, 6-2
4/4 South Carolina	W, 5-1
4/5 South Carolina	L, 5-8
4/6 South Carolina	W, 12-4
4/9 at Northwestern St.	W, 6-4
4/11 Ole Miss	L, 2-7
4/12 Ole Miss	W, 14-6
4/13 Ole Miss	W, 13-5
4/15 Tulane	W, 8-0
4/18 at Vanderbilt	L, 2-4
4/19 at Vanderbilt	L, 4-5 (10)
4/20 at Vanderbilt	W, 9-2
4/23 Southeastern La.	W, 14-8
4/25 Tennessee	W, 17-4
	-
4/26 Tennessee	W, 10-6
4/27 Tennessee	W, 15-4
4/29 Tulane \$	L, 5-9
4/30 New Orleans	W, 7-2
5/2 at Mississippi State	L, 2-4
5/3 at Mississippi State	L, 0-5
5/4 at Mississippi State	W, 6-1
5/6 Loyola-N.O.	W, 21-6 (8)
5/9 Auburn	W, 6-5
5/10 Auburn	W, 20-3
5/11 Auburn	L, 8-14
5/16 at Arkansas	W, 11-3
5/17 at Arkansas	L, 5-6 (10)
5/18 at Arkansas	W, 6-2
SEC TOURNAMENT - HOOVER, ALA	
5/22 Arkansas	W, 5-4
5/23 Mississippi State	W, 7-2
3/23 Mississippi State	
5/24 Mississippi State	W, 17-5 (7)
5/24 Mississippi State 5/25 Alabama	W, 17-5 (7) L, 3-10
5/24 Mississippi State	W, 17-5 (7) L, 3-10
5/24 Mississippi State 5/25 Alabama	W, 17-5 (7) L, 3-10
5/24 Mississippi State 5/25 Alabama NCAA REGIONAL - BATON ROUGE, 5/30 Northeastern	W, 17-5 (7) L, 3-10 LA. W, 11-8
5/24 Mississippi State 5/25 Alabama <b>NCAA REGIONAL - BATON ROUGE,</b> 5/30 Northeastern 5/31 Tulane	W, 17-5 (7) L, 3-10 LA. W, 11-8 W, 13-5
5/24 Mississippi State 5/25 Alabama NCAA REGIONAL - BATON ROUGE, 5/30 Northeastern 5/31 Tulane 6/1 UNC-Wilmington	W, 17-5 (7) L, 3-10 LA. W, 11-8 W, 13-5 W, 9-8 (11)
5/24 Mississippi State 5/25 Alabama NCAA REGIONAL - BATON ROUGE, 5/30 Northeastern 5/31 Tulane 6/1 UNC-Wilmington NCAA SUPER REGIONAL - BATON	W, 17-5 (7) L, 3-10 LA. W, 11-8 W, 13-5 W, 9-8 (11)
5/24 Mississippi State 5/25 Alabama NCAA REGIONAL - BATON ROUGE, 5/30 Northeastern 5/31 Tulane 6/1 UNC-Wilmington	W, 17-5 (7) L, 3-10 LA. W, 11-8 W, 13-5 W, 9-8 (11)
5/24 Mississippi State 5/25 Alabama NCAA REGIONAL - BATON ROUGE, 5/30 Northeastern 5/31 Tulane 6/1 UNC-Wilmington NCAA SUPER REGIONAL - BATON 6/6 Baylor	W, 17-5 (7) L, 3-10 LA. W, 11-8 W, 13-5 W, 9-8 (11) ROUGE, LA. L, 1-4
5/24 Mississippi State 5/25 Alabama NCAA REGIONAL - BATON ROUGE, 5/30 Northeastern 5/31 Tulane 6/1 UNC-Wilmington NCAA SUPER REGIONAL - BATON 6/6 Baylor 6/7 Baylor	W, 17-5 (7) L, 3-10 LA. W, 11-8 W, 13-5 W, 9-8 (11) ROUGE, LA. L, 1-4 W, 6-5
5/24 Mississippi State 5/25 Alabama NCAA REGIONAL - BATON ROUGE, 5/30 Northeastern 5/31 Tulane 6/1 UNC-Wilmington NCAA SUPER REGIONAL - BATON 6/6 Baylor 6/7 Baylor 6/8 Baylor	W, 17-5 (7) L, 3-10 LA. W, 11-8 W, 13-5 W, 9-8 (11) ROUGE, LA. L, 1-4 W, 6-5 W, 20-5
5/24 Mississippi State 5/25 Alabama NCAA REGIONAL - BATON ROUGE, 5/30 Northeastern 5/31 Tulane 6/1 UNC-Wilmington NCAA SUPER REGIONAL - BATON 6/6 Baylor 6/7 Baylor	W, 17-5 (7) L, 3-10 LA. W, 11-8 W, 13-5 W, 9-8 (11) ROUGE, LA. L, 1-4 W, 6-5 W, 20-5
5/24 Mississippi State 5/25 Alabama NCAA REGIONAL - BATON ROUGE, 5/30 Northeastern 5/31 Tulane 6/1 UNC-Wilmington NCAA SUPER REGIONAL - BATON 6/6 Baylor 6/7 Baylor 6/8 Baylor	W, 17-5 (7) L, 3-10 LA. W, 11-8 W, 13-5 W, 9-8 (11) ROUGE, LA. L, 1-4 W, 6-5 W, 20-5
5/24 Mississippi State 5/25 Alabama NCAA REGIONAL - BATON ROUGE, 5/30 Northeastern 5/31 Tulane 6/1 UNC-Wilmington NCAA SUPER REGIONAL - BATON 6/6 Baylor 6/7 Baylor 6/8 Baylor COLLEGE WORLD SERIES - OMAH/ 6/13 Cal State Fullerton	W, 17-5 (7) L, 3-10 LA. W, 11-8 W, 13-5 W, 9-8 (11) ROUGE, LA. L, 1-4 W, 6-5 W, 20-5 A, NEB. L, 2-8
5/24 Mississippi State 5/25 Alabama NCAA REGIONAL - BATON ROUGE, 5/30 Northeastern 5/31 Tulane 6/1 UNC-Wilmington NCAA SUPER REGIONAL - BATON 6/6 Baylor 6/7 Baylor 6/8 Baylor COLLEGE WORLD SERIES - OMAH/ 6/13 Cal State Fullerton 6/15 South Carolina	W, 17-5 (7) L, 3-10 LA. W, 11-8 W, 13-5 W, 9-8 (11) ROUGE, LA. L, 1-4 W, 6-5 W, 20-5 A, NEB. L, 2-8 L, 10-11
5/24 Mississippi State 5/25 Alabama NCAA REGIONAL - BATON ROUGE, 5/30 Northeastern 5/31 Tulane 6/1 UNC-Wilmington NCAA SUPER REGIONAL - BATON 6/6 Baylor 6/7 Baylor 6/8 Baylor COLLEGE WORLD SERIES - OMAH/ 6/13 Cal State Fullerton 6/15 South Carolina @ at Fair Grounds Field (Shrevepo	W, 17-5 (7) L, 3-10 LA. W, 11-8 W, 13-5 W, 9-8 (11) ROUGE, LA. L, 1-4 W, 6-5 W, 20-5 A, NEB. L, 2-8 L, 10-11
5/24 Mississippi State 5/25 Alabama NCAA REGIONAL - BATON ROUGE, 5/30 Northeastern 5/31 Tulane 6/1 UNC-Wilmington NCAA SUPER REGIONAL - BATON 6/6 Baylor 6/7 Baylor 6/8 Baylor COLLEGE WORLD SERIES - OMAH/ 6/13 Cal State Fullerton 6/15 South Carolina	W, 17-5 (7) L, 3-10 LA. W, 11-8 W, 13-5 W, 9-8 (11) ROUGE, LA. L, 1-4 W, 6-5 W, 20-5 A, NEB. L, 2-8 L, 10-11
5/24 Mississippi State 5/25 Alabama NCAA REGIONAL - BATON ROUGE, 5/30 Northeastern 5/31 Tulane 6/1 UNC-Wilmington NCAA SUPER REGIONAL - BATON 6/6 Baylor 6/7 Baylor 6/8 Baylor COLLEGE WORLD SERIES - OMAH/ 6/13 Cal State Fullerton 6/15 South Carolina @ at Fair Grounds Field (Shrevepo # at Zephyr Field (Metairie, La.)	W, 17-5 (7) L, 3-10 LA. W, 11-8 W, 13-5 W, 9-8 (11) ROUGE, LA. L, 1-4 W, 6-5 W, 20-5 A, NEB. L, 2-8 L, 10-11 rt, La.)
5/24 Mississippi State 5/25 Alabama NCAA REGIONAL - BATON ROUGE, 5/30 Northeastern 5/31 Tulane 6/1 UNC-Wilmington NCAA SUPER REGIONAL - BATON 6/6 Baylor 6/7 Baylor 6/8 Baylor COLLEGE WORLD SERIES - OMAH/ 6/13 Cal State Fullerton 6/15 South Carolina @ at Fair Grounds Field (Shrevepo	W, 17-5 (7) L, 3-10 LA. W, 11-8 W, 13-5 W, 9-8 (11) ROUGE, LA. L, 1-4 W, 6-5 W, 20-5 A, NEB. L, 2-8 L, 10-11 rt, La.)
5/24 Mississippi State 5/25 Alabama NCAA REGIONAL - BATON ROUGE, 5/30 Northeastern 5/31 Tulane 6/1 UNC-Wilmington NCAA SUPER REGIONAL - BATON 6/6 Baylor 6/7 Baylor 6/8 Baylor COLLEGE WORLD SERIES - OMAH/ 6/13 Cal State Fullerton 6/15 South Carolina @ at Fair Grounds Field (Shrevepo # at Zephyr Field (Metairie, La.) \$ at Louisiana Superdome (New	W, 17-5 (7) L, 3-10 LA. W, 11-8 W, 13-5 W, 9-8 (11) ROUGE, LA. L, 1-4 W, 6-5 W, 20-5 A, NEB. L, 2-8 L, 10-11 rt, La.) Orleans)
5/24 Mississippi State 5/25 Alabama NCAA REGIONAL - BATON ROUGE, 5/30 Northeastern 5/31 Tulane 6/1 UNC-Wilmington NCAA SUPER REGIONAL - BATON 6/6 Baylor 6/7 Baylor 6/8 Baylor COLLEGE WORLD SERIES - OMAH/ 6/13 Cal State Fullerton 6/15 South Carolina @ at Fair Grounds Field (Shrevepo # at Zephyr Field (Metairie, La.) \$ at Louisiana Superdome (New 2004 (46-19) • Coach Smoke	W, 17-5 (7) L, 3-10 LA. W, 11-8 W, 13-5 W, 9-8 (11) ROUGE, LA. L, 1-4 W, 6-5 W, 20-5 A, NEB. L, 2-8 L, 10-11 rt, La.) Orleans)
5/24 Mississippi State 5/25 Alabama NCAA REGIONAL - BATON ROUGE, 5/30 Northeastern 5/31 Tulane 6/1 UNC-Wilmington NCAA SUPER REGIONAL - BATON 6/6 Baylor 6/7 Baylor 6/8 Baylor COLLEGE WORLD SERIES - OMAH/ 6/13 Cal State Fullerton 6/15 South Carolina @ at Fair Grounds Field (Shrevepo # at Zephyr Field (Metairie, La.) \$ at Louisiana Superdome (New	W, 17-5 (7) L, 3-10 LA. W, 11-8 W, 13-5 W, 9-8 (11) ROUGE, LA. L, 1-4 W, 6-5 W, 20-5 A, NEB. L, 2-8 L, 10-11 rt, La.) Orleans)
5/24 Mississippi State 5/25 Alabama NCAA REGIONAL - BATON ROUGE, 5/30 Northeastern 5/31 Tulane 6/1 UNC-Wilmington NCAA SUPER REGIONAL - BATON 6/6 Baylor 6/7 Baylor 6/8 Baylor COLLEGE WORLD SERIES - OMAH/ 6/13 Cal State Fullerton 6/15 South Carolina @ at Fair Grounds Field (Shrevepo # at Zephyr Field (Metairie, La.) \$ at Louisiana Superdome (New 2004 (46-19) • Coach Smoke	W, 17-5 (7) L, 3-10 LA. W, 11-8 W, 13-5 W, 9-8 (11) ROUGE, LA. L, 1-4 W, 6-5 W, 20-5 A, NEB. L, 2-8 L, 10-11 rt, La.) Orleans) e Laval
5/24 Mississippi State 5/25 Alabama NCAA REGIONAL - BATON ROUGE, 5/30 Northeastern 5/31 Tulane 6/1 UNC-Wilmington NCAA SUPER REGIONAL - BATON 6/6 Baylor 6/7 Baylor 6/8 Baylor COLLEGE WORLD SERIES - OMAH/ 6/13 Cal State Fullerton 6/15 South Carolina @ at Fair Grounds Field (Shrevepo # at Zephyr Field (Metairie, La.) \$ at Louisiana Superdome (New 2004 (46-19) • Coach Smoke NCAA Regional Champions NCAA Super Regional Champions	W, 17-5 (7) L, 3-10 LA. W, 11-8 W, 13-5 W, 9-8 (11) ROUGE, LA. L, 1-4 W, 6-5 W, 20-5 A, NEB. L, 2-8 L, 10-11 rt, La.) Orleans) e Laval pions
5/24 Mississippi State 5/25 Alabama NCAA REGIONAL - BATON ROUGE, 5/30 Northeastern 5/31 Tulane 6/1 UNC-Wilmington NCAA SUPER REGIONAL - BATON 6/6 Baylor 6/7 Baylor 6/7 Baylor 6/8 Baylor COLLEGE WORLD SERIES - OMAH/ 6/13 Cal State Fullerton 6/15 South Carolina @ at Fair Grounds Field (Shrevepo # at Zephyr Field (Metairie, La.) \$ at Louisiana Superdome (New 2004 (46-19) • Coach Smoke NCAA Regional Champions NCAA Super Regional Cham College World Series - 7th p	W, 17-5 (7) L, 3-10 LA. W, 11-8 W, 13-5 W, 9-8 (11) ROUGE, LA. L, 1-4 W, 6-5 W, 20-5 A, NEB. L, 2-8 L, 10-11 rt, La.) Orleans) e Laval pions olace
5/24 Mississippi State 5/25 Alabama NCAA REGIONAL - BATON ROUGE, 5/30 Northeastern 5/31 Tulane 6/1 UNC-Wilmington NCAA SUPER REGIONAL - BATON 6/6 Baylor 6/7 Baylor 6/8 Baylor COLLEGE WORLD SERIES - OMAH/ 6/13 Cal State Fullerton 6/15 South Carolina @ at Fair Grounds Field (Shrevepo # at Zephyr Field (Metairie, La.) \$ at Louisiana Superdome (New 2004 (46-19) • Coach Smokk NCAA Regional Champions NCAA Super Regional Cham College World Series - 7th p 2/13 at UCF	W, 17-5 (7) L, 3-10 LA. W, 11-8 W, 13-5 W, 9-8 (11) ROUGE, LA. L, 1-4 W, 6-5 W, 20-5 A, NEB. L, 2-8 L, 10-11 rt, La.) Orleans) e Laval pions place W, 4-3 (10)
5/24 Mississippi State 5/25 Alabama NCAA REGIONAL - BATON ROUGE, 5/30 Northeastern 5/31 Tulane 6/1 UNC-Wilmington NCAA SUPER REGIONAL - BATON 6/6 Baylor 6/7 Baylor 6/7 Baylor 6/8 Baylor COLLEGE WORLD SERIES - OMAH/ 6/13 Cal State Fullerton 6/15 South Carolina @ at Fair Grounds Field (Shrevepo # at Zephyr Field (Metairie, La.) \$ at Louisiana Superdome (New 2004 (46-19) • Coach Smoke NCAA Regional Champions NCAA Super Regional Cham College World Series - 7th p	W, 17-5 (7) L, 3-10 LA. W, 11-8 W, 13-5 W, 9-8 (11) ROUGE, LA. L, 1-4 W, 6-5 W, 20-5 A, NEB. L, 2-8 L, 10-11 rt, La.) Orleans) e Laval pions olace
5/24 Mississippi State 5/25 Alabama NCAA REGIONAL - BATON ROUGE, 5/30 Northeastern 5/31 Tulane 6/1 UNC-Wilmington NCAA SUPER REGIONAL - BATON 6/6 Baylor 6/7 Baylor 6/8 Baylor COLLEGE WORLD SERIES - OMAH/ 6/13 Cal State Fullerton 6/15 South Carolina @ at Fair Grounds Field (Shrevepo # at Zephyr Field (Metairie, La.) \$ at Louisiana Superdome (New 2004 (46-19) • Coach Smokk NCAA Regional Champions NCAA Super Regional Cham College World Series - 7th p 2/13 at UCF	W, 17-5 (7) L, 3-10 LA. W, 11-8 W, 13-5 W, 9-8 (11) ROUGE, LA. L, 1-4 W, 6-5 W, 20-5 A, NEB. L, 2-8 L, 10-11 rt, La.) Orleans) e Laval pions place W, 4-3 (10)
5/24 Mississippi State 5/25 Alabama NCAA REGIONAL - BATON ROUGE, 5/30 Northeastern 5/31 Tulane 6/1 UNC-Wilmington NCAA SUPER REGIONAL - BATON 6/6 Baylor 6/7 Baylor 6/8 Baylor COLLEGE WORLD SERIES - OMAH/ 6/13 Cal State Fullerton 6/13 Cal State Fullerton 6/15 South Carolina @ at Fair Grounds Field (Shrevepo # at Zephyr Field (Metairie, La.) \$ at Louisiana Superdome (New 2004 (46-19) • Coach Smokk NCAA Regional Champions NCAA Super Regional Cham College World Series - 7th p 2/13 at UCF 2/14 at UCF	W, 17-5 (7) L, 3-10 LA. W, 11-8 W, 13-5 W, 9-8 (11) ROUGE, LA. L, 1-4 W, 6-5 W, 20-5 A, NEB. L, 2-8 L, 10-11 rt, La.) Orleans) e Laval pions blace W, 4-3 (10) W, 17-4 L, 5-6 (10)
5/24 Mississippi State 5/25 Alabama NCAA REGIONAL - BATON ROUGE, 5/30 Northeastern 5/31 Tulane 6/1 UNC-Wilmington NCAA SUPER REGIONAL - BATON 6/6 Baylor 6/7 Baylor 6/8 Baylor COLLEGE WORLD SERIES - OMAH/ 6/13 Cal State Fullerton 6/13 Cal State Fullerton 6/15 South Carolina @ at Fair Grounds Field (Shrevepo # at Zephyr Field (Metairie, La.) \$ at Louisiana Superdome (New 2004 (46-19) • Coach Smok( NCAA Regional Champions NCAA Super Regional Champ College World Series - 7th p 2/13 at UCF 2/14 at UCF 2/15 at UCF 2/17 UL-Monroe	W, 17-5 (7) L, 3-10 LA. W, 11-8 W, 13-5 W, 9-8 (11) ROUGE, LA. L, 1-4 W, 6-5 W, 20-5 A, NEB. L, 2-8 L, 10-11 rt, La.) Orleans) e Laval pions blace W, 4-3 (10) W, 17-4 L, 5-6 (10) W, 7-1
5/24 Mississippi State 5/25 Alabama NCAA REGIONAL - BATON ROUGE, 5/30 Northeastern 5/31 Tulane 6/1 UNC-Wilmington NCAA SUPER REGIONAL - BATON 6/6 Baylor 6/7 Baylor 6/8 Baylor COLLEGE WORLD SERIES - OMAH/ 6/13 Cal State Fullerton 6/15 South Carolina @ at Fair Grounds Field (Shrevepo # at Zephyr Field (Metairie, La.) \$ at Louisiana Superdome (New 2004 (46-19) • Coach Smok( NCAA Regional Champions NCAA Super Regional Champions 2/13 at UCF 2/14 at UCF 2/15 at UCF 2/17 UL-Monroe 2/20 Jacksonville State	W, 17-5 (7) L, 3-10 LA. W, 11-8 W, 13-5 W, 9-8 (11) ROUGE, LA. L, 1-4 W, 6-5 W, 20-5 A, NEB. L, 2-8 L, 10-11 rt, La.) Orleans) e Laval pions blace W, 4-3 (10) W, 17-4 L, 5-6 (10) W, 7-1 W, 6-1
5/24 Mississippi State 5/25 Alabama NCAA REGIONAL - BATON ROUGE, 5/30 Northeastern 5/31 Tulane 6/1 UNC-Wilmington NCAA SUPER REGIONAL - BATON 6/6 Baylor 6/7 Baylor 6/8 Baylor 6/13 Cal State Fullerton 6/13 Cal State Fullerton 6/15 South Carolina @ at Fair Grounds Field (Shrevepo # at Zephyr Field (Metairie, La.) \$ at Louisiana Superdome (New 2004 (46-19) • Coach Smoke NCAA Regional Champions NCAA Super Regional Cham College World Series - 7th p 2/13 at UCF 2/14 at UCF 2/15 at UCF 2/17 UL-Monroe	W, 17-5 (7) L, 3-10 LA. W, 11-8 W, 13-5 W, 9-8 (11) ROUGE, LA. L, 1-4 W, 6-5 W, 20-5 A, NEB. L, 2-8 L, 10-11 rt, La.) Orleans) e Laval pions blace W, 4-3 (10) W, 17-4 L, 5-6 (10) W, 7-1
5/24 Mississippi State 5/25 Alabama NCAA REGIONAL - BATON ROUGE, 5/30 Northeastern 5/31 Tulane 6/1 UNC-Wilmington NCAA SUPER REGIONAL - BATON 6/6 Baylor 6/7 Baylor 6/8 Baylor COLLEGE WORLD SERIES - OMAH/ 6/13 Cal State Fullerton 6/15 South Carolina @ at Fair Grounds Field (Shrevepo # at Zephyr Field (Metairie, La.) \$ at Louisiana Superdome (New 2004 (46-19) • Coach Smok( NCAA Regional Champions NCAA Super Regional Champions 2/13 at UCF 2/14 at UCF 2/15 at UCF 2/17 UL-Monroe 2/20 Jacksonville State	W, 17-5 (7) L, 3-10 LA. W, 11-8 W, 13-5 W, 9-8 (11) ROUGE, LA. L, 1-4 W, 6-5 W, 20-5 A, NEB. L, 2-8 L, 10-11 rt, La.) Orleans) e Laval pions blace W, 4-3 (10) W, 17-4 L, 5-6 (10) W, 7-1 W, 6-1
5/24 Mississippi State 5/25 Alabama NCAA REGIONAL - BATON ROUGE, 5/30 Northeastern 5/31 Tulane 6/1 UNC-Wilmington NCAA SUPER REGIONAL - BATON 6/6 Baylor 6/7 Baylor 6/8 Baylor COLLEGE WORLD SERIES - OMAH/ 6/13 Cal State Fullerton 6/15 South Carolina @ at Fair Grounds Field (Shrevepo # at Zephyr Field (Metairie, La.) \$ at Louisiana Superdome (New 2004 (46-19) • Coach Smoke NCAA Super Regional Champions NCAA Super Regional Ch	W, 17-5 (7) L, 3-10 LA. W, 11-8 W, 13-5 W, 9-8 (11) ROUGE, LA. L, 1-4 W, 6-5 W, 20-5 A, NEB. L, 2-8 L, 10-11 rt, La.) Orleans) e Laval pions place W, 4-3 (10) W, 17-4 L, 5-6 (10) W, 7-1 W, 6-1 W, 14-2 W, 19-1 (7)
5/24 Mississippi State 5/25 Alabama NCAA REGIONAL - BATON ROUGE, 5/30 Northeastern 5/31 Tulane 6/1 UNC-Wilmington NCAA SUPER REGIONAL - BATON 6/6 Baylor 6/7 Baylor 6/8 Baylor COLLEGE WORLD SERIES - OMAH/ 6/13 Cal State Fullerton 6/15 South Carolina @ at Fair Grounds Field (Shrevepo # at Zephyr Field (Metairie, La.) \$ at Louisiana Superdome (New 2004 (46-19) • Coach Smoke NCAA Regional Champions NCAA Super Regional Cham College World Series - 7th p 2/13 at UCF 2/14 at UCF 2/15 at UCF 2/17 UL-Monroe 2/20 Jacksonville State 2/22 Jacksonville State 2/27 Texas State	W, 17-5 (7) L, 3-10 LA. W, 11-8 W, 13-5 W, 9-8 (11) ROUGE, LA. L, 1-4 W, 6-5 W, 20-5 A, NEB. L, 2-8 L, 10-11 rt, La.) Orleans) e Laval pions place W, 4-3 (10) W, 17-4 L, 5-6 (10) W, 7-1 W, 6-1 W, 14-2 W, 19-1 (7) W, 10-1
5/24 Mississippi State 5/25 Alabama NCAA REGIONAL - BATON ROUGE, 5/30 Northeastern 5/31 Tulane 6/1 UNC-Wilmington NCAA SUPER REGIONAL - BATON 6/6 Baylor 6/7 Baylor 6/8 Baylor 6/13 Cal State Fullerton 6/13 Cal State Fullerton 6/15 South Carolina @ at Fair Grounds Field (Shrevepo # at Zephyr Field (Metairie, La.) \$ at Louisiana Superdome (New 2004 (46-19) • Coach Smoke NCAA Regional Champions NCAA Super Regional Cham College World Series - 7th p 2/13 at UCF 2/14 at UCF 2/15 at UCF 2/17 UL-Monroe 2/20 Jacksonville State 2/21 Jacksonville State 2/27 Texas State 2/28 Texas State	W, 17-5 (7) L, 3-10 LA. W, 11-8 W, 13-5 W, 9-8 (11) ROUGE, LA. L, 1-4 W, 6-5 W, 20-5 A, NEB. L, 2-8 L, 10-11 rt, La.) Orleans) e Laval pions place W, 4-3 (10) W, 17-4 L, 5-6 (10) W, 17-1 W, 6-1 W, 14-2 W, 19-1 (7) W, 20-1
5/24 Mississippi State 5/25 Alabama NCAA REGIONAL - BATON ROUGE, 5/30 Northeastern 5/31 Tulane 6/1 UNC-Wilmington NCAA SUPER REGIONAL - BATON 6/6 Baylor 6/7 Baylor 6/8 Baylor COLLEGE WORLD SERIES - OMAH/ 6/13 Cal State Fullerton 6/15 South Carolina @ at Fair Grounds Field (Shrevepo # at Zephyr Field (Metairie, La.) \$ at Louisiana Superdome (New 2004 (46-19) • Coach Smoke NCAA Regional Champions NCAA Super Regional Cham College World Series - 7th p 2/13 at UCF 2/14 at UCF 2/15 at UCF 2/17 UL-Monroe 2/20 Jacksonville State 2/22 Jacksonville State 2/27 Texas State	W, 17-5 (7) L, 3-10 LA. W, 11-8 W, 13-5 W, 9-8 (11) ROUGE, LA. L, 1-4 W, 6-5 W, 20-5 A, NEB. L, 2-8 L, 10-11 rt, La.) Orleans) e Laval pions place W, 4-3 (10) W, 17-4 L, 5-6 (10) W, 7-1 W, 6-1 W, 14-2 W, 19-1 (7) W, 10-1
5/24 Mississippi State 5/25 Alabama NCAA REGIONAL - BATON ROUGE, 5/30 Northeastern 5/31 Tulane 6/1 UNC-Wilmington NCAA SUPER REGIONAL - BATON 6/6 Baylor 6/7 Baylor 6/8 Baylor 6/13 Cal State Fullerton 6/13 Cal State Fullerton 6/15 South Carolina @ at Fair Grounds Field (Shrevepo # at Zephyr Field (Metairie, La.) \$ at Louisiana Superdome (New 2004 (46-19) • Coach Smoke NCAA Regional Champions NCAA Super Regional Cham College World Series - 7th p 2/13 at UCF 2/14 at UCF 2/15 at UCF 2/17 UL-Monroe 2/20 Jacksonville State 2/21 Jacksonville State 2/27 Texas State 2/28 Texas State	W, 17-5 (7) L, 3-10 LA. W, 11-8 W, 13-5 W, 9-8 (11) ROUGE, LA. L, 1-4 W, 6-5 W, 20-5 A, NEB. L, 2-8 L, 10-11 rt, La.) Orleans) e Laval pions place W, 4-3 (10) W, 17-4 L, 5-6 (10) W, 7-1 W, 6-1 W, 14-2 W, 19-1 (7) W, 10-1 W, 2-1 W, 13-2
5/24 Mississippi State 5/25 Alabama NCAA REGIONAL - BATON ROUGE, 5/30 Northeastern 5/31 Tulane 6/1 UNC-Wilmington NCAA SUPER REGIONAL - BATON 6/6 Baylor 6/7 Baylor 6/8 Baylor COLLEGE WORLD SERIES - OMAH/ 6/13 Cal State Fullerton 6/15 South Carolina @ at Fair Grounds Field (Shrevepo # at Zephyr Field (Metairie, La.) \$ at Louisiana Superdome (New 2004 (46-19) • Coach Smoke NCAA Regional Champions NCAA Super Regional Cham College World Series - 7th p 2/13 at UCF 2/14 at UCF 2/15 at UCF 2/17 UL-Monroe 2/20 Jacksonville State 2/27 Texas State 2/28 Texas State 2/29 Texas State 3/2 Tulane #	W, 17-5 (7) L, 3-10 LA. W, 11-8 W, 13-5 W, 9-8 (11) ROUGE, LA. L, 1-4 W, 6-5 W, 20-5 A, NEB. L, 2-8 L, 10-11 rt, La.) Orleans) e Laval pions place W, 4-3 (10) W, 17-4 L, 5-6 (10) W, 7-1 W, 6-1 W, 14-2 W, 19-1 (7) W, 10-1 W, 2-1 W, 13-2 W, 6-0
5/24 Mississippi State 5/25 Alabama NCAA REGIONAL - BATON ROUGE, 5/30 Northeastern 5/31 Tulane 6/1 UNC-Wilmington NCAA SUPER REGIONAL - BATON 6/6 Baylor 6/7 Baylor 6/8 Baylor COLLEGE WORLD SERIES - OMAH/ 6/13 Cal State Fullerton 6/15 South Carolina @ at Fair Grounds Field (Shrevepo # at Zephyr Field (Metairie, La.) \$ at Louisiana Superdome (New 2004 (46-19) • Coach Smoke NCAA Regional Champions NCAA Super Regional Cham College World Series - 7th p 2/13 at UCF 2/14 at UCF 2/15 at UCF 2/17 UL-Monroe 2/20 Jacksonville State 2/27 Texas State 2/28 Texas State 2/29 Texas State 3/2 Tulane # 3/5 Houston	W, 17-5 (7) L, 3-10 LA. W, 11-8 W, 13-5 W, 9-8 (11) ROUGE, LA. L, 1-4 W, 6-5 W, 20-5 A, NEB. L, 2-8 L, 10-11 rt, La.) Orleans) e Laval pions place W, 4-3 (10) W, 17-4 L, 5-6 (10) W, 7-1 W, 6-1 W, 14-2 W, 19-1 (7) W, 10-1 W, 2-1 W, 13-2 W, 6-0 W, 9-3
5/24 Mississippi State 5/25 Alabama NCAA REGIONAL - BATON ROUGE, 5/30 Northeastern 5/31 Tulane 6/1 UNC-Wilmington NCAA SUPER REGIONAL - BATON 6/6 Baylor 6/7 Baylor 6/8 Baylor COLLEGE WORLD SERIES - OMAH/ 6/13 Cal State Fullerton 6/15 South Carolina @ at Fair Grounds Field (Shrevepo # at Zephyr Field (Metairie, La.) \$ at Louisiana Superdome (New 2004 (46-19) • Coach Smoke NCAA Regional Champions NCAA Super Regional Cham College World Series - 7th p 2/13 at UCF 2/14 at UCF 2/14 at UCF 2/15 at UCF 2/17 UL-Monroe 2/20 Jacksonville State 2/27 Texas State 2/27 Texas State 2/29 Texas State 3/2 Tulane # 3/5 Houston 3/6 Houston	W, 17-5 (7) L, 3-10 LA. W, 11-8 W, 13-5 W, 9-8 (11) ROUGE, LA. L, 1-4 W, 6-5 W, 20-5 A, NEB. L, 2-8 L, 10-11 rt, La.) Orleans) e Laval pions place W, 4-3 (10) W, 17-4 L, 5-6 (10) W, 7-1 W, 6-1 W, 14-2 W, 19-1 (7) W, 10-1 W, 2-1 W, 13-2 W, 6-0 W, 9-3 L, 5-10
5/24 Mississippi State 5/25 Alabama NCAA REGIONAL - BATON ROUGE, 5/30 Northeastern 5/31 Tulane 6/1 UNC-Wilmington NCAA SUPER REGIONAL - BATON 6/6 Baylor 6/7 Baylor 6/8 Baylor COLLEGE WORLD SERIES - OMAH/ 6/13 Cal State Fullerton 6/15 South Carolina @ at Fair Grounds Field (Shrevepo # at Zephyr Field (Metairie, La.) \$ at Louisiana Superdome (New 2004 (46-19) • Coach Smoke NCAA Regional Champions NCAA Super Regional Cham College World Series - 7th p 2/13 at UCF 2/14 at UCF 2/15 at UCF 2/17 UL-Monroe 2/20 Jacksonville State 2/27 Texas State 2/28 Texas State 2/29 Texas State 3/2 Tulane # 3/5 Houston	W, 17-5 (7) L, 3-10 LA. W, 11-8 W, 13-5 W, 9-8 (11) ROUGE, LA. L, 1-4 W, 6-5 W, 20-5 A, NEB. L, 2-8 L, 10-11 rt, La.) Orleans) e Laval pions place W, 4-3 (10) W, 17-4 L, 5-6 (10) W, 7-1 W, 6-1 W, 14-2 W, 19-1 (7) W, 10-1 W, 2-1 W, 13-2 W, 6-0 W, 9-3

W, 13-6	3/12 Southeastern La. W, 7-1
W, 3-2	3/13 Southeastern La. W, 5-1
L, 4-5 L, 2-4	3/16 New Orleans         W, 14-0 (7)           3/19 at South Carolina         W, 6-3 (11)
W, 10-6	3/20 at South Carolina L, 5-12
1, 11-10	3/21 at South Carolina W, 12-7
W, 6-2	3/23 Centenary @ W, 9-3
W, 5-1	3/26 Mississippi State L, 3-7
L, 5-8	3/27 Mississippi State W, 11-6
N, 12-4	3/28 Mississippi State W, 14-3
W, 6-4	3/30 at New Orleans W, 12-5
L, 2-7	4/2 at Auburn L, 6-7 (10)
N, 14-6	4/3 at Auburn W, 5-3
W, 13-5 W, 8-0	4/4 at Auburn         W, 3-2           4/6 Tulane         L, 0-1
L, 2-4	4/9 Arkansas L, 8-11
-5 (10)	4/10 Arkansas L, 10-11 (10)
W, 9-2	4/11 Arkansas L, 5-7
V, 14-8	4/13 Nicholls State W, 9-3
V, 17-4	4/14 Southeastern La. # W, 9-3
V, 10-6	4/16 Georgia W, 6-5 (10)
V, 15-4	4/17 Georgia W, 10-2
L, 5-9	4/18 Georgia L, 4-12
W, 7-2 L, 2-4	4/20 at Southern W, 21-10
L, 2-4 L, 0-5	4/23 at Tennessee         L, 6-8           4/24 at Tennessee         W, 11-5
W, 6-1	4/24 at Tennessee W, 11-1
1-6 (8)	4/27 Tulane \$ W, 9-5
W, 6-5	5/1 Alabama L, 2-8
V, 20-3	5/2 Alabama W, 2-1 (8)
L, 8-14	5/2 Alabama W, 9-2 (7)
V, 11-3	5/7 at Kentucky L, 3-10
-6 (10)	5/8 at Kentucky W, 11-8
W, 6-2	5/9 at Kentucky W, 15-4
W E /	5/15 Vanderbilt         W, 3-2 (10)           5/15 Vanderbilt         W, 7-6 (11)
W, 5-4 W, 7-2	5/15 Vanderbilt         W, 7-6 (11)           5/16 Vanderbilt         L, 0-8
7-5 (7)	5/19 Southeastern La. W, 16-2 (8)
L, 3-10	5/21 at Ole Miss L, 6-7
,	5/22 at Ole Miss W, 11-4
V, 11-8	5/23 at Ole Miss W, 14-6
V, 13-5	SEC TOURNAMENT - HOOVER, ALA.
-8 (11)	5/26 Florida L, 4-5 (10)
LA.	5/27 Georgia L, 0-1
L, 1-4	NCAA REGIONAL - BATON ROUGE, LA. 6/4 Army W, 9-0
W, 6-5 V, 20-5	6/4 Army         W, 9-0           6/5 Southern Mississippi         W, 6-2
1, 20 3	6/6 College of Charleston W, 11-3
L, 2-8	NCAA SUPER REGIONAL - BATON ROUGE, LA.
10-11	6/12 Texas A&M W, 11-8
	6/13 Texas A&M W, 4-0
	COLLEGE WORLD SERIES - OMAHA, NEB.
5)	6/19 Miami (Fla.) L, 5-9
	6/21 South Carolina L, 4-15
l	# at Zephyr Field (Metairie, La.)
	@ at Fair Grounds Field (Shreveport, La.) \$ at Louisiana Superdome (New Orleans)
	at Louisiana Superdonie (New Orleans)
-3 (10)	2005 (40-22) • Coach Smoke Laval
V, 17-4	SEC Western Division Champions
-6 (10)	NCAA Regional Participants
W, 7-1	2/11 Nicholls State W, 12-1
W, 6-1	2/12 Nicholls State W, 19-2
W, 6-1 V, 14-2	2/14 Nicholls State W, 6-3
W, 6-1 N, 14-2 9-1 (7)	2/14 Nicholls State         W, 6-3           2/15 UL-Monroe         W, 9-6
W, 6-1 N, 14-2 9-1 (7) N, 10-1	2/14 Nicholls State         W, 6-3           2/15 UL-Monroe         W, 9-6           2/18 Arkansas-Little Rock         W, 4-2
W, 6-1 N, 14-2 9-1 (7) N, 10-1 W, 2-1	2/14 Nicholls State         W, 6-3           2/15 UL-Monroe         W, 9-6           2/18 Arkansas-Little Rock         W, 4-2           2/19 Arkansas-Little Rock         W, 11-8
W, 6-1 N, 14-2 9-1 (7) N, 10-1	2/14 Nicholls State         W, 6-3           2/15 UL-Monroe         W, 9-6           2/18 Arkansas-Little Rock         W, 4-2
W, 6-1 V, 14-2 9-1 (7) V, 10-1 W, 2-1 V, 13-2 W, 6-0	2/14 Nicholls StateW, 6-32/15 UL-MonroeW, 9-62/18 Arkansas-Little RockW, 4-22/19 Arkansas-Little RockW, 11-82/20 Arkansas-Little RockW, 15-9
W, 6-1 N, 14-2 9-1 (7) N, 10-1 W, 2-1 N, 13-2	2/14 Nicholls State         W, 6-3           2/15 UL-Monroe         W, 9-6           2/15 UL-Monroe         W, 9-6           2/18 Arkansas-Little Rock         W, 4-2           2/19 Arkansas-Little Rock         W, 11-8           2/20 Arkansas-Little Rock         W, 15-9           2/25 at Houston         L, 1-2
W, 6-1 V, 14-2 9-1 (7) V, 10-1 W, 2-1 V, 13-2 W, 6-0 W, 9-3	2/14 Nicholls State         W, 6-3           2/15 UL-Monroe         W, 9-6           2/18 Arkansas-Little Rock         W, 4-2           2/19 Arkansas-Little Rock         W, 11-8           2/20 Arkansas-Little Rock         W, 15-9           2/25 at Houston         L, 1-2           2/27 at Houston         W, 11-5

3/5 Alabama-Birmingham	W, 7-3
3/6 Alabama-Birmingham	L, 3-4
3/8 Tulane	L, 2-6
3/11 Arizona State	W, 6-5
3/12 Western Illinois	W, 10-8
3/13 Arizona State	W, 20-3
3/18 at Georgia	W, 8-2
3/19 at Georgia	W, 5-3
3/20 at Georgia	W, 6-4
3/23 Southeastern La. #	W, 4-2
3/25 Auburn	L, 4-6
3/26 Auburn	W, 6-3
3/27 Auburn	L, 5-7
3/29 New Orleans	W, 18-10
4/1 at Alabama	L, 0-4
4/2 at Alabama	W, 11-2
4/3 at Alabama	L, 4-5 (13)
4/5 at Nicholls State	W, 3-2
4/6 Rice #	W, 8-2
4/8 South Carolina	L, 1-3
4/9 South Carolina	L, 1-5
4/10 South Carolina	L, 5-7
4/12 Northwestern State	W, 19-2
4/15 Ole Miss	L, 8-14
4/16 Ole Miss	W, 7-6
4/17 Ole Miss	W, 5-1
4/19 Tulane #	L, 8-11
4/22 at Arkansas	W, 10-7
4/23 at Arkansas	W, 7-0
4/24 at Arkansas	W, 6-0
4/30 at Vanderbilt	L, 4-9
4/30 at Vanderbilt	W, 9-3
5/1 at Vanderbilt	W, 3-0
5/3 Southern	L, 5-9
5/6 Kentucky	W, 6-5
5/7 Kentucky	L, 1-7
5/8 Kentucky	W, 8-3
5/13 Tennessee	L, 2-9
5/14 Tennessee	W, 9-3
5/15 Tennessee	W, 14-4
5/18 at New Orleans	W, 7-5 (13)
5/20 at Mississippi State	W, 7-5
5/21 at Mississippi State	L, 3-5
5/22 at Mississippi State	W, 3-2
SEC TOURNAMENT - HOOVER, AL	.A.
5/25 Mississippi State	L, 2-9
5/26 Tennessee	L, 1-5
NCAA REGIONAL - BATON ROUGI	
6/3 Marist	W, 14-5
6/4 Rice	L, 7-9
6/6 Northwestern State	W, 12-4
6/6 Rice	L, 4-5
# at Zephyr Field (Metairie, La.)	
@ at Fair Grounds Field (Shrev	eport, La.)
2006 (35-24) • Coach Smol	ke Laval
2/10 North Florida	W, 11-1
2/11 North Florida	W, 4-0
2/12 North Florida	L, 3-4 (10)
2/14 Centenary	W, 15-3
2/17 Tennessee Tech	W, 9-6
2/18 Tennessee Tech	W, 7-2
2/19 Tennessee Tech	W, 8-3
2/21 Southeastern La.	W, 7-3
2/24 Temple	W, 4-1
2/26 Temple	W, 9-0
2/26 Temple	W 14-4

2/10 North Florida	W, 11-1
2/11 North Florida	W, 4-0
2/12 North Florida	L, 3-4 (10)
2/14 Centenary	W, 15-3
2/17 Tennessee Tech	W, 9-6
2/18 Tennessee Tech	W, 7-2
2/19 Tennessee Tech	W, 8-3
2/21 Southeastern La.	W, 7-3
2/24 Temple	W, 4-1
2/26 Temple	W, 9-0
2/26 Temple	W, 14-4
3/1 Louisiana-Monroe	W, 8-5
3/3 Houston	L, 3-5
3/4 Houston	W, 7-0
3/5 Houston	W, 5-3
3/7 Tulane	W, 4-3
3/10 Stetson	W, 5-1



3/9 at UL-Monroe

3/11 Stetson	W, 11-7
3/12 Stetson	L, 8-9
3/17 at Kentucky	L, 2-8
3/18 at Kentucky	L, 3-6
3/19 at Kentucky	W, 5-2
3/22 Southeastern La. #	W, 5-4
3/24 Mississippi State	L, 1-11
3/25 Mississippi State	W, 8-6
3/26 Mississippi State	L, 6-7 (10)
3/28 at New Orleans	W, 6-5 (11)
3/31 South Carolina	L, 2-12
4/1 South Carolina	L, 4-18
4/2 South Carolina	L, 1-2
4/4 Southern	W, 3-2
4/7 at Tennessee	W, 12-2
4/8 at Tennessee	L, 0-9
4/9 at Tennessee	W, 6-2
4/11 Northwestern St.	W, 12-0
4/14 Alabama	W, 7-6
4/15 Alabama	W, 8-6
4/16 Alabama	L, 6-17
4/18 Tulane #	L, 5-12
4/22 at Ole Miss	L, 5-10
4/22 at Ole Miss	L, 3-11
4/23 at Ole Miss	L, 8-11
4/26 New Orleans	W, 7-2
4/28 Arkansas	W, 7-6
4/29 Arkansas	L, 2-4
4/30 Arkansas	W, 7-5
5/5 at Auburn	W, 4-3
5/6 at Auburn	W, 5-3
5/7 at Auburn	W, 8-2
5/12 Vanderbilt	W, 4-3
5/13 Vanderbilt	L, 4-19
5/14 Vanderbilt	L, 4-8
5/16 Rice #	L, 3-6
5/18 at Florida	W, 7-3
5/19 at Florida	L, 7-8 (10)
5/20 at Florida	L, 5-10
SEC TOURNAMENT - HOOVER, ALA.	
5/24 Alabama	W, 4-3
5/25 Ole Miss	L, 1-12
5/26 Alabama	L, 3-8
# at Zephyr Field (Metairie, La.)	
2007 (29-26-1) • Coach Paul I	Aziniari

#### 2007 (29-26-1) • Coach Paul Mainieri W /-3

Z/7 Sdill Mdiy S	vv, 4-3
2/10 Saint Mary's	W, 7-6
2/11 Saint Mary's	W, 6-2
2/16 at Stetson	L, 1-8
2/17 at Stetson	L, 1-14
2/18 at Stetson	W, 8-4
2/21 Northwestern State	W, 6-2
2/23 Central Florida	W, 4-1
2/24 Central Florida	W, 13-6
2/25 Central Florida	L, 4-5
2/27 Tulane	L, 3-8
3/2 Lipscomb	L, 6-7
3/3 Lipscomb	L, 7-10
3/4 Lipscomb	W, 8-4
3/6 Centenary @	W, 2-1
3/9 Southern Miss	W, 2-1
3/10 Southern Miss	W, 15-8
3/11 Southern Miss	L, 3-5
3/13 McNeese State	W, 6-3
3/16 at South Carolina	L, 0-5
3/17 at South Carolina	W, 6-5
3/18 at South Carolina	L, 5-9
3/21 Southeastern La.	W, 5-3
3/23 Kentucky	L, 2-16
3/24 Kentucky	L, 5-6
3/25 Kentucky	T, 9-9 (8)
3/27 New Orleans	W, 6-3

3/30 at Alabama	W, 5-4
3/31 at Alabama	L, 2-5
4/1 at Alabama	W, 7-3
4/3 Tulane #	L, 9-16
4/6 Auburn	L, 1-6
4/7 Auburn	L, 0-7
4/8 Auburn	W, 10-1
4/11 Mississippi Valley St.	W, 4-1
4/13 Ole Miss	W, 4-3
4/14 Ole Miss	W, 8-2
4/15 Ole Miss	L, 5-16
4/18 New Orleans #	L, 4-5
4/20 at Mississippi State	L, 3-12
4/21 at Mississippi State	W, 6-5
4/22 at Mississippi State	W, 3-1
4/27 Tennessee	L, 1-7
4/28 Tennessee	W, 4-2
4/29 Tennessee	L, 9-10 (10)
5/1 Southern	W, 9-7
5/1 Nicholls State	W, 8-3
5/4 at Arkansas	W, 6-5
5/5 at Arkansas	L, 0-5
5/6 at Arkansas	W, 5-3
5/11 Florida	L, 3-19
5/12 Florida	L, 4-8
5/13 Florida	W, 9-4
5/17 at Vanderbilt	L, 1-4
5/18 at Vanderbilt	L, 2-6
5/19 at Vanderbilt	L, 2-6
# at Zephyr Field (Metairie, La	ı.)
@ at Fair Grounds Field (Shr	eveport, La.)
2008 (49-19-1) • Coach Pa	
SEC Western Division Cha	
SEC Tournament Champio	
NCAA Regional Champion	
NCAA Super Regional Cha	•
College World Series – 5t	•
2/22 Indiana	W, 7-1
2/23 Indiana	W, 5-4
2/24 Indiana	L, 6-7
2/26 Southern	W, 6-1
2/27 Miss. Valley State	W, 9-1
2/29 Duquesne	W, 10-1
3/1 Duquesne	W, 22-11
3/2 Duquesne	W, 12-2
3/4 Michigan State	W, 5-3
3/5 Michigan State	W, 12-1
3/8 Stetson	W, 9-3
3/8 Stetson	W, 6-5
3/9 Stetson	L, 2-7
3/11 Southeastern La.	L, 3-6
3/14 at Tennessee	L, 5-6
3/16 at Tennessee	L, 3-7 (7)
0/4/ 17	1 2 7 (7)

5/12 FLOFIDA	L, 4-8	5/24
5/13 Florida	W, 9-4	5/25
5/17 at Vanderbilt	L, 1-4	NCA
5/18 at Vanderbilt	L, 2-6	5/30
5/19 at Vanderbilt	L, 2-6	5/31
# at Zephyr Field (Metairie, La.)		6/1
@ at Fair Grounds Field (Shrev	eport, La.)	NCA
		6/7
2008 (49-19-1) • Coach Pau		6/8
SEC Western Division Cham	pions	6/9
SEC Tournament Champions	5	COL
NCAA Regional Champions		6/15
NCAA Super Regional Cham		6/17
College World Series – 5th	place	6/19
2/22 Indiana	W, 7-1	# at
2/23 Indiana	W, 5-4	
2/24 Indiana	L, 6-7	200
2/26 Southern	W, 6-1	SEC
2/27 Miss. Valley State	W, 9-1	SEC
2/29 Duquesne	W, 10-1	NC/
3/1 Duquesne	W, 22-11	NC/
3/2 Duquesne	W, 12-2	NC/
3/4 Michigan State	W, 5-3	2/20
3/5 Michigan State	W, 12-1	2/21
3/8 Stetson	W, 9-3	2/22
3/8 Stetson	W, 6-5	2/25
3/9 Stetson	L, 2-7	2/27
3/11 Southeastern La.	L, 3-6	2/28
3/14 at Tennessee	L, 5-6	3/1
3/16 at Tennessee	L, 3-7 (7)	3/3
3/16 at Tennessee	L, 3-7 (7)	3/4
3/19 Tulane	W, 7-5	3/6
3/21 Arkansas	W, 8-7 (11)	3/7
3/22 Arkansas	L, 13-14 (10)	3/8
3/23 Arkansas	W, 4-2	3/10
3/25 Northwestern State	W, 10-3	3/11
3/26 New Orleans	L, 6-8	3/13
3/28 at Florida	L, 5-8	3/15
3/29 at Florida	L, 1-7	3/15
3/30 at Florida	W, 6-3	3/17
4/1 at Southern	W, 8-3	3/18
4/2 Centenary	W, 6-0	3/20
4/4 Alabama	W, 3-0	3/21
4/5 Alabama	L, 5-6 (11)	3/22
4/6 Alabama	W, 9-7	3/24
4/9 at Southern Miss	W, 8-4	3/25
4/11 at Ole Miss	L, 1-2	3/27
4/12 at Ole Miss	L, 1-7	3/28
4/13 at Ole Miss	W, 8-2	3/29

4/15 Nicholls State	W, 11-2
4/16 at New Orleans	L, 5-6
4/18 Georgia	L, 3-6
4/19 Georgia	L, 8-9
4/20 Georgia	T, 10-10 (12)
4/22 at Tulane	W, 8-4
4/23 McNeese State	W, 6-0
4/25 South Carolina	W, 11-3
4/26 South Carolina	W, 11-10 (11)
4/27 South Carolina	W, 6-3
4/29 UL-Lafayette	W, 5-3
5/3 at Kentucky	W, 3-1 (10)
5/3 at Kentucky	W, 12-5
5/4 at Kentucky	W, 9-8
5/9 Mississippi State	W, 15-6
	W, 16-4
5/10 Mississippi State	
5/11 Mississippi State	W, 9-6
5/13 New Orleans #	W, 7-6 (15)
5/15 at Auburn	W, 6-4
5/16 at Auburn	W, 15-6
5/17 at Auburn	W, 11-7
SEC TOURNAMENT - HOOVER, ALA	Α.
5/21 South Carolina	W, 5-4 (10)
5/22 Vanderbilt	W, 8-2
5/24 Alabama	W, 12-8
5/25 Ole Miss	W, 8-2
NCAA REGIONAL - BATON ROUGE	
5/30 Texas Southern	W, 12-1
5/31 Southern Miss	W, 13-4
6/1 Southern Miss	W, 11-4
NCAA SUPER REGIONAL - BATON	ROUGE, LA.
6/7 UC Irvine	L, 5-11
6/8 UC Irvine	W, 9-7
6/9 UC Irvine	W, 21-7
COLLEGE WORLD SERIES - OMAH	
6/15 North Carolina	
	L, 4-8
4/17 Dico	
6/17 Rice	W, 6-5
6/17 Rice 6/19 North Carolina # at Zephyr Field (Metairie, La.)	<u> </u>
6/19 North Carolina # at Zephyr Field (Metairie, La.) 2009 (56-17) • Coach Paul N SEC Champions	L, 3-7 <b>fainieri</b>
6/19 North Carolina # at Zephyr Field (Metairie, La.) 2009 (56-17) • Coach Paul M SEC Champions SEC Tournament Champions	L, 3-7 <b>fainieri</b>
6/19 North Carolina # at Zephyr Field (Metairie, La.) 2009 (56-17) • Coach Paul M SEC Champions SEC Tournament Champions NCAA Regional Champions	L, 3-7 Mainieri S
6/19 North Carolina # at Zephyr Field (Metairie, La.) 2009 (56-17) • Coach Paul M SEC Champions SEC Tournament Champions NCAA Regional Champions NCAA Super Regional Cham	L, 3-7 Mainieri S
6/19 North Carolina # at Zephyr Field (Metairie, La.) 2009 (56-17) • Coach Paul M SEC Champions SEC Tournament Champions NCAA Regional Champions NCAA Super Regional Cham NCAA National Champions	L, 3-7 Mainieri S Ipions
6/19 North Carolina # at Zephyr Field (Metairie, La.) 2009 (56-17) • Coach Paul M SEC Champions SEC Tournament Champions NCAA Regional Champions NCAA Super Regional Cham NCAA National Champions 2/20 Villanova	L, 3-7 Mainieri s ppions W, 12-3
6/19 North Carolina # at Zephyr Field (Metairie, La.) 2009 (56-17) • Coach Paul M SEC Champions SEC Tournament Champions NCAA Regional Champions NCAA Super Regional Cham NCAA National Champions 2/20 Villanova 2/21 Villanova	L, 3-7 Mainieri s pions W, 12-3 W, 11-1
6/19 North Carolina # at Zephyr Field (Metairie, La.) 2009 (56-17) • Coach Paul M SEC Champions SEC Tournament Champions NCAA Regional Champions NCAA Super Regional Cham NCAA National Champions 2/20 Villanova 2/21 Villanova 2/22 Villanova	L, 3-7 Mainieri 5 Mpions W, 12-3 W, 11-1 W, 6-3
6/19 North Carolina # at Zephyr Field (Metairie, La.) 2009 (56-17) • Coach Paul N SEC Champions SEC Tournament Champions NCAA Regional Champions NCAA Super Regional Cham NCAA National Champions 2/20 Villanova 2/21 Villanova 2/22 Villanova 2/25 Southern	L, 3-7 <b>fainieri</b> s w, 12-3 W, 11-1 W, 6-3 W, 11-5
6/19 North Carolina # at Zephyr Field (Metairie, La.) 2009 (56-17) • Coach Paul N SEC Champions SEC Tournament Champions NCAA Regional Champions NCAA Super Regional Cham NCAA National Champions 2/20 Villanova 2/21 Villanova 2/22 Villanova 2/25 Southern 2/27 Central Florida	L, 3-7 <b>fainieri</b> <b>s</b> <b>w</b> , 12-3 <b>w</b> , 11-1 <b>w</b> , 6-3 <b>w</b> , 11-5 <b>w</b> , 13-4
6/19 North Carolina # at Zephyr Field (Metairie, La.) 2009 (56-17) • Coach Paul N SEC Champions SEC Tournament Champions NCAA Regional Champions NCAA Super Regional Cham NCAA National Champions 2/20 Villanova 2/21 Villanova 2/22 Villanova 2/25 Southern	L, 3-7 <b>fainieri</b> s w, 12-3 W, 11-1 W, 6-3 W, 11-5
6/19 North Carolina # at Zephyr Field (Metairie, La.) 2009 (56-17) • Coach Paul N SEC Champions SEC Tournament Champions NCAA Regional Champions NCAA Super Regional Cham NCAA National Champions 2/20 Villanova 2/21 Villanova 2/22 Villanova 2/25 Southern 2/27 Central Florida	L, 3-7 <b>fainieri</b> <b>s</b> <b>w</b> , 12-3 <b>w</b> , 11-1 <b>w</b> , 6-3 <b>w</b> , 11-5 <b>w</b> , 13-4
6/19 North Carolina # at Zephyr Field (Metairie, La.) 2009 (56-17) • Coach Paul N SEC Champions SEC Tournament Champions NCAA Regional Champions NCAA Super Regional Cham NCAA National Champions 2/20 Villanova 2/21 Villanova 2/22 Villanova 2/25 Southern 2/27 Central Florida 2/28 Central Florida	L, 3-7 <b>Mainieri</b> s pions W, 12-3 W, 11-1 W, 6-3 W, 11-5 W, 13-4 W, 11-2
6/19 North Carolina # at Zephyr Field (Metairie, La.) 2009 (56-17) • Coach Paul N SEC Champions SEC Tournament Champions NCAA Regional Champions NCAA Super Regional Cham NCAA National Champions 2/20 Villanova 2/21 Villanova 2/22 Villanova 2/22 Villanova 2/25 Southern 2/27 Central Florida 2/28 Central Florida 3/1 Central Florida 3/3 at New Orleans	L, 3-7 <b>fainieri</b> <b>s</b> <b>w</b> , 12-3 <b>w</b> , 11-1 <b>w</b> , 6-3 <b>w</b> , 11-5 <b>w</b> , 13-4 <b>w</b> , 11-2 <b>w</b> , 16-0 <b>w</b> , 19-3
6/19 North Carolina # at Zephyr Field (Metairie, La.) 2009 (56-17) • Coach Paul N SEC Champions SEC Tournament Champions NCAA Regional Champions NCAA Super Regional Cham NCAA National Champions 2/20 Villanova 2/21 Villanova 2/22 Villanova 2/22 Villanova 2/25 Southern 2/27 Central Florida 2/28 Central Florida 3/1 Central Florida 3/3 at New Orleans 3/4 Miss. Valley State	L, 3-7 <b>Mainieri</b> <b>s</b> <b>w</b> , 12-3 <b>w</b> , 11-1 <b>w</b> , 6-3 <b>w</b> , 11-5 <b>w</b> , 13-4 <b>w</b> , 11-2 <b>w</b> , 16-0 <b>w</b> , 19-3 <b>w</b> , 10-4
6/19 North Carolina # at Zephyr Field (Metairie, La.) 2009 (56-17) • Coach Paul N SEC Champions SEC Tournament Champions NCAA Regional Champions NCAA Super Regional Cham NCAA National Champions 2/20 Villanova 2/21 Villanova 2/22 Villanova 2/22 Villanova 2/25 Southern 2/27 Central Florida 2/28 Central Florida 3/1 Central Florida 3/3 at New Orleans 3/4 Miss. Valley State 3/6 Illinois	L, 3-7 <b>Mainieri</b> <b>s</b> <b>w</b> , 12-3 <b>w</b> , 11-1 <b>w</b> , 6-3 <b>w</b> , 11-5 <b>w</b> , 13-4 <b>w</b> , 11-2 <b>w</b> , 13-4 <b>w</b> , 11-2 <b>w</b> , 16-0 <b>w</b> , 19-3 <b>w</b> , 10-4 L, 1-3
6/19 North Carolina # at Zephyr Field (Metairie, La.) 2009 (56-17) • Coach Paul N SEC Champions SEC Tournament Champions NCAA Regional Champions NCAA Super Regional Cham NCAA National Champions 2/20 Villanova 2/21 Villanova 2/22 Villanova 2/22 Villanova 2/25 Southern 2/27 Central Florida 2/28 Central Florida 3/1 Central Florida 3/3 at New Orleans 3/4 Miss. Valley State 3/6 Illinois 3/7 Illinois	L, 3-7 <b>Mainieri</b> <b>s</b> <b>w</b> , 12-3 <b>w</b> , 11-1 <b>w</b> , 6-3 <b>w</b> , 11-5 <b>w</b> , 13-4 <b>w</b> , 11-2 <b>w</b> , 13-4 <b>w</b> , 11-2 <b>w</b> , 10-4 L, 1-3 <b>w</b> , 22-10
6/19 North Carolina # at Zephyr Field (Metairie, La.) 2009 (56-17) • Coach Paul N SEC Champions SEC Tournament Champions NCAA Regional Champions NCAA Super Regional Cham NCAA National Champions 2/20 Villanova 2/21 Villanova 2/22 Villanova 2/22 Villanova 2/22 Villanova 2/25 Southern 2/27 Central Florida 2/28 Central Florida 3/1 Central Florida 3/3 at New Orleans 3/4 Miss. Valley State 3/6 Illinois 3/8 Illinois	L, 3-7 <b>Mainieri</b> <b>s</b> <b>upions</b> W, 12-3 W, 11-1 W, 6-3 W, 11-5 W, 13-4 W, 11-2 W, 10-4 L, 1-3 W, 22-10 L, 2-6
6/19 North Carolina # at Zephyr Field (Metairie, La.) 2009 (56-17) • Coach Paul M SEC Champions SEC Tournament Champions NCAA Regional Champions NCAA Super Regional Cham NCAA National Champions 2/20 Villanova 2/21 Villanova 2/22 Villanova 2/22 Villanova 2/22 Villanova 2/25 Southern 2/27 Central Florida 2/28 Central Florida 3/1 Central Florida 3/3 at New Orleans 3/4 Miss. Valley State 3/6 Illinois 3/7 Illinois 3/8 Illinois	L, 3-7 <b>Mainieri</b> <b>s</b> <b>upions</b> W, 12-3 W, 12-3 W, 11-1 W, 6-3 W, 11-5 W, 13-4 W, 11-2 W, 16-0 W, 19-3 W, 10-4 L, 1-3 W, 22-10 L, 2-6 W, 16-5
6/19 North Carolina # at Zephyr Field (Metairie, La.) 2009 (56-17) • Coach Paul M SEC Champions SEC Tournament Champions NCAA Regional Champions NCAA Super Regional Cham NCAA National Champions 2/20 Villanova 2/21 Villanova 2/22 Villanova 2/22 Villanova 2/22 Villanova 2/25 Southern 2/27 Central Florida 2/28 Central Florida 3/1 Central Florida 3/3 at New Orleans 3/4 Miss. Valley State 3/6 Illinois 3/7 Illinois 3/10 at Southeastern La. 3/11 UL-Lafayette	L, 3-7 <b>Mainieri</b> <b>s</b> <b>upions</b> W, 12-3 W, 12-3 W, 11-1 W, 6-3 W, 11-5 W, 13-4 W, 11-2 W, 16-0 W, 19-3 W, 10-4 L, 1-3 W, 22-10 L, 2-6 W, 16-5 L, 9-10
6/19 North Carolina # at Zephyr Field (Metairie, La.) 2009 (56-17) • Coach Paul M SEC Champions SEC Tournament Champions NCAA Regional Champions NCAA Super Regional Cham NCAA National Champions 2/20 Villanova 2/21 Villanova 2/22 Villanova 2/22 Villanova 2/22 Villanova 2/25 Southern 2/27 Central Florida 2/28 Central Florida 3/1 Central Florida 3/3 at New Orleans 3/4 Miss. Valley State 3/6 Illinois 3/7 Illinois 3/8 Illinois 3/10 at Southeastern La. 3/11 UL-Lafayette 3/13 Kentucky	L, 3-7 <b>Mainieri</b> <b>s</b> <b>pions</b> W, 12-3 W, 11-1 W, 6-3 W, 11-5 W, 13-4 W, 11-2 W, 16-0 W, 19-3 W, 10-4 L, 1-3 W, 22-10 L, 2-6 W, 16-5 L, 9-10 W, 5-3
6/19 North Carolina # at Zephyr Field (Metairie, La.) 2009 (56-17) • Coach Paul M SEC Champions SEC Tournament Champions NCAA Regional Champions NCAA Super Regional Cham NCAA National Champions 2/20 Villanova 2/21 Villanova 2/22 Villanova 2/22 Villanova 2/22 Villanova 2/25 Southern 2/27 Central Florida 2/28 Central Florida 3/1 Central Florida 3/3 at New Orleans 3/4 Miss. Valley State 3/6 Illinois 3/7 Illinois 3/10 at Southeastern La. 3/11 UL-Lafayette	L, 3-7 <b>Mainieri</b> <b>s</b> <b>upions</b> W, 12-3 W, 12-3 W, 11-1 W, 6-3 W, 11-5 W, 13-4 W, 11-2 W, 16-0 W, 19-3 W, 10-4 L, 1-3 W, 22-10 L, 2-6 W, 16-5 L, 9-10
6/19 North Carolina # at Zephyr Field (Metairie, La.) 2009 (56-17) • Coach Paul M SEC Champions SEC Tournament Champions NCAA Regional Champions NCAA Super Regional Cham NCAA National Champions 2/20 Villanova 2/21 Villanova 2/22 Villanova 2/22 Villanova 2/22 Villanova 2/25 Southern 2/27 Central Florida 2/28 Central Florida 3/1 Central Florida 3/3 at New Orleans 3/4 Miss. Valley State 3/6 Illinois 3/7 Illinois 3/8 Illinois 3/10 at Southeastern La. 3/11 UL-Lafayette 3/13 Kentucky	L, 3-7 <b>Mainieri</b> <b>s</b> <b>pions</b> W, 12-3 W, 11-1 W, 6-3 W, 11-5 W, 13-4 W, 11-2 W, 16-0 W, 19-3 W, 10-4 L, 1-3 W, 22-10 L, 2-6 W, 16-5 L, 9-10 W, 5-3
6/19 North Carolina # at Zephyr Field (Metairie, La.) 2009 (56-17) • Coach Paul M SEC Champions SEC Tournament Champions NCAA Regional Champions NCAA Super Regional Cham NCAA National Champions 2/20 Villanova 2/21 Villanova 2/22 Villanova 2/22 Villanova 2/22 Villanova 2/22 Villanova 2/25 Southern 2/27 Central Florida 2/28 Central Florida 3/1 Central Florida 3/3 at New Orleans 3/4 Miss. Valley State 3/6 Illinois 3/7 Illinois 3/10 at Southeastern La. 3/11 UL-Lafayette 3/13 Kentucky	L, 3-7 <b>Mainieri</b> <b>s</b> <b>pions</b> W, 12-3 W, 11-1 W, 6-3 W, 11-5 W, 13-4 W, 11-2 W, 16-0 W, 19-3 W, 10-4 L, 1-3 W, 22-10 L, 2-6 W, 16-5 L, 9-10 W, 5-3 L, 2-5 (7)
6/19 North Carolina # at Zephyr Field (Metairie, La.) 2009 (56-17) • Coach Paul M SEC Champions SEC Tournament Champions NCAA Regional Champions NCAA Super Regional Cham NCAA National Champions 2/20 Villanova 2/21 Villanova 2/22 Villanova 2/22 Villanova 2/22 Villanova 2/22 Villanova 2/22 Southern 2/27 Central Florida 2/28 Central Florida 3/1 Central Florida 3/3 at New Orleans 3/4 Miss. Valley State 3/5 Illinois 3/10 at Southeastern La. 3/11 UL-Lafayette 3/13 Kentucky 3/15 Kentucky	L, 3-7 <b>Mainieri</b> <b>s</b> <b>pions</b> W, 12-3 W, 11-1 W, 6-3 W, 11-5 W, 13-4 W, 11-2 W, 16-0 W, 19-3 W, 10-4 L, 1-3 W, 22-10 L, 2-6 W, 16-5 L, 9-10 W, 5-3 L, 2-5 (7) W, 3-1 (7) W, 2-1
6/19 North Carolina # at Zephyr Field (Metairie, La.) 2009 (56-17) • Coach Paul M SEC Champions SEC Tournament Champions NCAA Regional Champions NCAA Regional Champions NCAA Super Regional Cham NCAA National Champions 2/20 Villanova 2/21 Villanova 2/22 Villanova 2/22 Villanova 2/22 Villanova 2/22 Villanova 2/27 Central Florida 2/28 Central Florida 2/28 Central Florida 3/1 Central Florida 3/3 at New Orleans 3/4 Miss. Valley State 3/6 Illinois 3/10 at Southeastern La. 3/11 UL-Lafayette 3/13 Kentucky 3/15 Kentucky 3/15 Kentucky 3/17 Northwestern State 3/18 McNeese State	L, 3-7 <b>Mainieri</b> <b>s</b> <b>w</b> , 12-3 W, 12-3 W, 11-1 W, 6-3 W, 11-5 W, 13-4 W, 10-7 W, 10-7 L, 2-6 W, 16-5 L, 9-10 W, 5-3 L, 2-5 (7) W, 3-1 (7) W, 2-1 W, 6-3
6/19 North Carolina # at Zephyr Field (Metairie, La.) 2009 (56-17) • Coach Paul M SEC Champions SEC Tournament Champions NCAA Regional Champions NCAA Regional Champions NCAA Super Regional Cham NCAA National Champions 2/20 Villanova 2/21 Villanova 2/22 Villanova 2/22 Villanova 2/25 Southern 2/27 Central Florida 2/28 Central Florida 2/28 Central Florida 3/1 Central Florida 3/3 at New Orleans 3/4 Miss. Valley State 3/6 Illinois 3/10 at Southeastern La. 3/11 UL-Lafayette 3/13 Kentucky 3/15 Kentucky 3/15 Kentucky 3/17 Northwestern State 3/18 McNeese State 3/20 at South Carolina	L, 3-7 <b>Mainieri</b> <b>s</b> <b>w</b> , 12-3 W, 12-3 W, 11-1 W, 6-3 W, 11-5 W, 13-4 W, 11-2 W, 13-4 W, 11-2 W, 10-3 W, 10-4 L, 1-3 W, 10-4 L, 1-3 W, 22-10 L, 2-6 W, 16-5 L, 9-10 W, 5-3 L, 2-5 (7) W, 3-1 (7) W, 2-1 W, 6-3 L, 3-7
6/19 North Carolina # at Zephyr Field (Metairie, La.) 2009 (56-17) • Coach Paul N SEC Champions SEC Tournament Champions NCAA Regional Champions NCAA Regional Champions NCAA Super Regional Cham NCAA National Champions 2/20 Villanova 2/21 Villanova 2/22 Villanova 2/22 Villanova 2/22 Southern 2/27 Central Florida 2/28 Central Florida 2/28 Central Florida 3/1 Central Florida 3/3 at New Orleans 3/4 Miss. Valley State 3/6 Illinois 3/7 Illinois 3/10 at Southeastern La. 3/11 UL-Lafayette 3/13 Kentucky 3/15 Kentucky 3/15 Kentucky 3/17 Northwestern State 3/18 McNeese State 3/20 at South Carolina 3/21 at South Carolina	L, 3-7 <b>Mainieri</b> <b>s</b> <b>w</b> , 12-3 W, 11-1 W, 6-3 W, 11-5 W, 13-4 W, 11-2 W, 13-4 W, 11-2 W, 16-3 L, 1-3 W, 22-10 L, 2-6 W, 16-5 L, 9-10 W, 5-3 L, 2-5 (7) W, 3-1 (7) W, 2-1 W, 6-3 L, 3-7 W, 10-3
6/19 North Carolina # at Zephyr Field (Metairie, La.) 2009 (56-17) • Coach Paul N SEC Champions SEC Tournament Champions NCAA Regional Champions NCAA Regional Champions NCAA Super Regional Cham NCAA National Champions 2/20 Villanova 2/21 Villanova 2/22 Villanova 2/22 Villanova 2/22 Southern 2/27 Central Florida 2/28 Central Florida 2/28 Central Florida 3/1 Central Florida 3/3 at New Orleans 3/4 Miss. Valley State 3/6 Illinois 3/7 Illinois 3/10 at Southeastern La. 3/11 UL-Lafayette 3/13 Kentucky 3/15 Kentucky 3/15 Kentucky 3/17 Northwestern State 3/18 McNeese State 3/20 at South Carolina 3/21 at South Carolina	L, 3-7 <b>Mainieri</b> <b>s</b> <b>pions</b> W, 12-3 W, 11-1 W, 6-3 W, 11-5 W, 13-4 W, 11-2 W, 13-4 W, 11-2 W, 16-3 L, 2-6 W, 16-5 L, 9-10 W, 5-3 L, 2-5 (7) W, 3-1 (7) W, 2-1 W, 6-3 L, 3-7 W, 10-3 W, 11-3
6/19 North Carolina # at Zephyr Field (Metairie, La.) 2009 (56-17) • Coach Paul N SEC Champions SEC Tournament Champions NCAA Regional Champions NCAA Regional Champions NCAA Super Regional Cham NCAA National Champions 2/20 Villanova 2/21 Villanova 2/22 Villanova 2/22 Villanova 2/22 Southern 2/27 Central Florida 2/28 Central Florida 2/28 Central Florida 3/1 at New Orleans 3/4 Miss. Valley State 3/6 Illinois 3/7 Illinois 3/10 at Southeastern La. 3/11 UL-Lafayette 3/13 Kentucky 3/15 Kentucky 3/15 Kentucky 3/17 Northwestern State 3/18 McNeese State 3/20 at South Carolina 3/21 at South Carolina 3/22 at South Carolina 3/24 Harvard	L, 3-7 <b>Mainieri</b> <b>s</b> <b>w</b> , 12-3 W, 11-1 W, 6-3 W, 11-5 W, 13-4 W, 11-2 W, 13-4 W, 11-2 W, 16-3 L, 2-6 W, 16-5 L, 9-10 W, 5-3 L, 2-5 (7) W, 3-1 (7) W, 2-1 W, 6-3 L, 3-7 W, 10-3 W, 11-3 W, 4-3
6/19 North Carolina # at Zephyr Field (Metairie, La.) 2009 (56-17) • Coach Paul N SEC Champions SEC Tournament Champions NCAA Regional Champions NCAA Regional Champions 2/20 Villanova 2/21 Villanova 2/22 Villanova 2/22 Villanova 2/22 Southern 2/27 Central Florida 2/28 Central Florida 2/28 Central Florida 3/1 Central Florida 3/3 at New Orleans 3/4 Miss. Valley State 3/6 Illinois 3/7 Illinois 3/7 Illinois 3/10 at Southeastern La. 3/11 UL-Lafayette 3/15 Kentucky 3/15 Kentucky 3/15 Kentucky 3/17 Northwestern State 3/18 McNeese State 3/20 at South Carolina 3/21 at South Carolina 3/24 Harvard 3/25 Harvard	L, 3-7 <b>Mainieri</b> <b>s</b> <b>w</b> , 12-3 W, 11-1 W, 6-3 W, 11-5 W, 13-4 W, 11-2 W, 16-0 W, 19-3 W, 10-4 L, 1-3 W, 22-10 L, 2-6 W, 16-5 L, 9-10 W, 5-3 L, 2-5 (7) W, 3-1 (7) W, 2-1 W, 6-3 L, 3-7 W, 10-3 W, 11-3 W, 4-3 W, 10-2
6/19 North Carolina # at Zephyr Field (Metairie, La.) 2009 (56-17) • Coach Paul N SEC Champions SEC Tournament Champions NCAA Regional Champions NCAA Regional Champions 2/20 Villanova 2/21 Villanova 2/22 Villanova 2/22 Villanova 2/25 Southern 2/27 Central Florida 2/28 Central Florida 2/28 Central Florida 3/1 Central Florida 3/3 at New Orleans 3/4 Miss. Valley State 3/6 Illinois 3/7 Illinois 3/7 Illinois 3/8 Illinois 3/10 at Southeastern La. 3/11 UL-Lafayette 3/13 Kentucky 3/15 Kentucky 3/15 Kentucky 3/17 Northwestern State 3/20 at South Carolina 3/21 at South Carolina 3/22 th South Carolina 3/24 Harvard 3/25 Harvard 3/27 Ole Miss	L, 3-7 <b>Mainieri</b> <b>s</b> <b>w</b> , 12-3 W, 11-1 W, 6-3 W, 11-5 W, 13-4 W, 11-2 W, 13-4 W, 11-2 W, 16-3 L, 2-6 W, 16-5 L, 9-10 W, 5-3 L, 2-5 (7) W, 3-1 (7) W, 2-1 W, 6-3 L, 3-7 W, 10-3 W, 11-3 W, 4-3
6/19 North Carolina # at Zephyr Field (Metairie, La.) 2009 (56-17) • Coach Paul N SEC Champions SEC Tournament Champions NCAA Regional Champions NCAA Regional Champions 2/20 Villanova 2/21 Villanova 2/22 Villanova 2/22 Villanova 2/25 Southern 2/27 Central Florida 2/28 Central Florida 2/28 Central Florida 3/1 Central Florida 3/3 at New Orleans 3/4 Miss. Valley State 3/6 Illinois 3/7 Illinois 3/8 Illinois 3/10 at Southeastern La. 3/11 UL-Lafayette 3/13 Kentucky 3/15 Kentucky 3/15 Kentucky 3/17 Northwestern State 3/18 McNeese State 3/20 at South Carolina 3/21 at South Carolina 3/24 Harvard 3/25 Harvard	L, 3-7 <b>Mainieri</b> <b>s</b> <b>w</b> , 12-3 W, 11-1 W, 6-3 W, 11-5 W, 13-4 W, 11-2 W, 16-0 W, 19-3 W, 10-4 L, 1-3 W, 22-10 L, 2-6 W, 16-5 L, 9-10 W, 5-3 L, 2-5 (7) W, 3-1 (7) W, 2-1 W, 6-3 L, 3-7 W, 10-3 W, 11-3 W, 4-3 W, 10-2

## **All-Time Results** L, 7-8 W, 8-4

4/1 at Tulane 4/3 at Georgia

4/0 at ocorgia	11, 0 4
4/4 at Georgia	L, 8-10
4/5 at Georgia	W, 7-5
4/8 Grambling State	W, 8-4
4/10 at Alabama	W, 8-5
4/11 at Alabama	L, 5-13
4/12 at Alabama	W, 12-7
4/14 New Orleans	W, 8-6
4/15 Nicholls State	L, 1-3
4/17 Tennessee	W, 18-3
4/18 Tennessee	L, 5-7
4/19 Tennessee	L, 4-9
4/21 Southeastern La.	W, 6-5
4/22 UL-Lafayette #	W, 10-6
4/24 Auburn	W, 7-3
4/25 Auburn	W, 7-6
4/26 Auburn	W, 7-6
4/29 Tulane	W, 13-2 (7)
5/2 at Arkansas	L, 4-11
5/2 at Arkansas	W, 5-0
5/3 at Arkansas	W, 4-3
5/8 Florida	W, 10-1
5/9 Florida	W, 4-0
5/10 Florida	L, 3-9
5/12 Centenary	W, 12-4
5/14 at Mississippi State	W, 5-4
5/15 at Mississippi State	L, 7-8
5/16 at Mississippi State	W, 15-4
SEC TOURNAMENT - HOOVER, ALA.	11, 10 4
5/20 Vanderbilt	L, 1-4
5/21 Alabama	W, 9-6
5/22 South Carolina	W, 4-1
5/23 Georgia	W, 16-0 (7)
5/23 Georgia	W, 3-2 (7)
5/24 Vanderbilt	W, 6-2
NCAA REGIONAL - BATON ROUGE, L	
5/29 Southern	W, 10-2
5/30 Baylor	W, 3-2 (10)
5/31 Minnesota	W, 10-3
NCAA SUPER REGIONAL - BATON RO	
6/5 Rice	W, 12-9
6/6 Rice	W, 5-3
COLLEGE WORLD SERIES - OMAHA,	
6/13 Virginia	W, 9-5
6/15 Arkansas	W, 9-1
6/19 Arkansas	W, 14-5
6/22 Texas	W, 7-6 (11)
6/23 Texas	L, 1-5
6/24 Texas	W, 11-4
# - at Zephyr Field (Metairie, La.)	,
" at Lopity Freta (metallic, La.)	
2010 (41-22) • Coach Paul Ma	inieri

#### 2010 (41-22) • Coach Paul Mainieri **SEC Tournament Champions NCAA Regional Participants**

2/19 Centenary	W, 5-4
2/20 Centenary	W, 25-8
2/21 Centenary	W, 4-0
2/24 McNeese State	W, 2-1
2/27 William & Mary	W, 10-9
2/28 William & Mary	W, 9-6
2/28 William & Mary	W, 7-4
3/4 Pepperdine	W, 8-1
3/5 Brown	W, 13-7
3/6 Pepperdine	W, 3-2
3/7 Brown	W, 9-2
3/9 UL-Monroe	W, 18-7
3/12 Kansas	L, 9-11
3/13 Kansas	W, 4-2
3/14 Kansas	L, 4-8
3/17 Nicholls State	W, 10-3
3/19 Arkansas	L, 3-6
3/20 Arkansas	W, 8-7

W, 5-1

3/21 Arkansas

3/21 Arkansas	W, 5-1
3/24 UL-Lafayette	W, 4-3
3/26 at Tennessee	W, 6-2
3/27 at Tennessee	W, 10-6
3/27 at Tennessee	W, 8-6
3/31 Binghamton	W, 13-7
4/2 Georgia	W, 4-3
4/3 Georgia	L, 6-12
4/4 Georgia	W, 15-5
4/6 Alcorn State	W, 17-5
4/7 Southern Miss #	W, 6-5 (12)
4/9 at Auburn	W, 14-10
4/10 at Auburn	L, 7-11
4/11 at Auburn	L, 5-6
4/14 Tulane	W, 10-4
4/16 Alabama	W, 12-5
4/17 Alabama	W, 9-7
4/18 Alabama	W, 6-5 (14)
4/20 Northwestern State @	W, 14-3
4/21 Northwestern State	W, 14-5 W, 8-6
4/24 at Ole Miss	L, 9-11
4/24 at Ole Miss	L, 8-9 (11)
4/25 at Ole Miss	L, 6-7
4/27 New Orleans	L, 4-7
4/30 at Florida	L, 5-8
5/1 at Florida	L, 3-7
5/2 at Florida	L, 6-13
5/4 Southeastern La.	W, 9-5
5/7 Vanderbilt	W, 16-15 (10)
5/8 Vanderbilt	L, 2-6
5/9 Vanderbilt	L, 3-4
5/14 at Kentucky	L, 9-11
5/15 at Kentucky	L, 4-9
5/16 at Kentucky	L, 4-6
5/18 at Tulane	L, 1-9
5/20 Mississippi State	W, 14-13
5/21 Mississippi State	W, 17-3
5/22 Mississippi State	L, 1-2
SEC TOURNAMENT - HOOVER, A	
5/26 Florida	W, 10-6
5/27 Vanderbilt	W, 7-5
5/29 Ole Miss	W, 8-0 (7)
5/30 Alabama	W, 4-3 (11)
NCAA REGIONAL - LOS ANGELES	S, CALIF.
6/4 UC Irvine	W, 11-10 (11)
6/5 at UCLA	L, 3-6
6/6 UC Irvine	L, 3-4
# - at Zephyr Field (Metairie, L	a.)
@ - at Fair Grounds Field (Shreveport, La.)	
2011 (36-20) • Coach Paul Mainieri	

2/18 Wake Forest	W, 15-4
2/19 Wake Forest	W, 4-3
2/20 Wake Forest	W, 9-1
2/22 New Orleans	W, 13-0
2/25 Holy Cross	W, 12-3
2/26 Holy Cross	W, 14-3
2/27 Holy Cross	W, 15-4
3/1 Southeastern La.	W, 7-3
3/2 Mississippi Valley State	W, 10-8
3/4 Princeton	W, 8-2
3/5 Princeton	W, 7-2
3/6 Princeton	L, 7-8
3/9 Sacred Heart	W, 6-1
3/11 Cal State Fullerton	W, 7-6
3/12 Cal State Fullerton	W, 7-6
3/13 Cal State Fullerton	W, 10-2
3/16 at Nicholls State	W, 12-8

L, 4-5

L, 0-1

L, 3-7

L, 5-11

W, 7-3

3/27 at Georgia	L, 5-9 (7)
3/27 at Georgia	L, 2-3 (7)
3/30 McNeese State	W, 6-0
4/1 Ole Miss	W, 7-6
4/2 Ole Miss	L, 3-16
4/3 Ole Miss	W, 8-2
4/5 at Tulane	W, 7-5
4/8 at Arkansas	L, 0-2
4/9 at Arkansas	L, 3-4
4/10 at Arkansas	L, 4-5
4/12 Northwestern State	L, 2-5
4/13 Alcorn State	W, 7-1
4/15 Auburn	L, 7-8
4/16 Auburn	L, 1-3
4/17 Auburn	W, 3-2
4/20 Southern Miss #	W, 8-6
4/22 at Vanderbilt	L, 3-11
4/23 at Vanderbilt	L, 1-10
4/24 at Vanderbilt	L, 7-10
4/26 Nicholls State	W, 12-3
4/28 Kentucky	W, 9-5
4/29 Kentucky	W, 12-4
4/30 Kentucky	W, 8-4
5/3 Tulane	W, 6-2
5/6 at Alabama	W, 10-6
5/7 at Alabama	L, 0-4
5/8 at Alabama	L, 0-9
5/13 Tennessee	W, 9-0
5/14 Tennessee	W, 8-1
5/15 Tennessee	W, 15-5
5/17 at New Orleans	W, 5-0
5/19 at Mississippi State	W, 17-1
5/20 at Mississippi State	L, 5-6
5/21 at Mississippi State	W, 6-3
# - at Zephyr Field (Metairi	e, La.)
2012 (47-18) • Coach P	aul Mainieri

**SEC Champions NCAA Regional Champions NCAA Super Regional Participants** 2/17 Air Force W, 10-2

Z/17 All FUICE	W, 10-2
2/18 Alcorn State	W, 19-0
2/19 Air Force	W, 4-0
2/22 McNeese State	W, 11-4
2/24 Appalachian State	W, 4-0
2/25 Appalachian State	L, 0-1
2/26 Appalachian State	L, 1-11
2/28 Grambling State	W, 17-10
2/29 at McNeese State	W, 19-10
3/2 Dartmouth	W, 8-4
3/3 Dartmouth	W, 16-3
3/4 Dartmouth	W, 5-4
3/6 at Tulane	W, 5-0
3/9 Michigan	W, 6-0
3/10 Michigan	W, 6-4
3/11 Notre Dame	L, 1-7
3/14 Northwestern State	W, 13-0
3/16 Mississippi State	W, 3-2 (10)
3/17 Mississippi State	W, 4-3
3/18 Mississippi State	L, 1-7
3/20 Southern	W, 15-5
3/23 at Auburn	L, 3-4
3/24 at Auburn	L, 2-3 (10)
3/25 at Auburn	W, 4-3
3/28 UL-Lafayette	W, 5-0
3/30 Arkansas	W, 10-6
3/31 Arkansas	W, 2-1
4/1 Arkansas	W, 3-2 (11)
4/3 Louisiana College	W, 10-2
4/5 at Florida	W, 7-6
4/6 at Florida	L, 0-7
4/7 at Florida	W, 8-7
4/10 Alcorn State	W, 7-2

4/11 Southern Miss #	W, 8-3
4/13 Alabama	W, 10-2
4/14 Alabama	W, 7-1
4/15 Alabama	W, 5-1
4/18 Lamar	W, 5-4
4/20 at Kentucky	W, 5-4
4/21 at Kentucky	L, 1-8
4/22 at Kentucky	L, 6-7
4/25 Southeastern La.	W, 4-3
4/27 Georgia	W, 6-5
4/28 Georgia	W, 8-4
4/29 Georgia	L, 3-5
5/1 Tulane	W, 9-5
5/4 at Ole Miss	W, 4-3 (13)
5/5 at Ole Miss	L, 4-7
5/6 at Ole Miss	W, 12-3
5/11 Vanderbilt	W, 2-1
5/12 Vanderbilt	L, 3-6
5/13 Vanderbilt	L, 4-5 (10)
5/15 Nicholls State	W, 9-6
5/18 at South Carolina	W, 5-2
5/19 at South Carolina	L, 4-5
5/20 at South Carolina	W, 3-2 (10)
SEC TOURNAMENT - HOOVER, ALA.	
5/23 Mississippi State	L, 2-3
5/24 Ole Miss	W, 11-2
5/25 Mississippi State	L, 3-4 (10)
NCAA REGIONAL - BATON ROUGE, L	A.
6/1 UL-Monroe	W, 4-1
6/2 Oregon State	W, 7-1
6/3 Oregon State	W, 6-5 (10)
NCAA SUPER REGIONAL - BATON RO	DUGE, LA.
6/8 Stony Brook	W, 5-4 (12)
6/9 Stony Brook	L, 1-3
6/10 Stony Brook	L, 2-7
# - at Zephyr Field (Metairie, La.)	
2013 (57-11) • Coach Paul Mainieri SEC Western Division Champions	

**SEC Tournament Champions** NCAA Regional Champions NCAA Super Regional Champions **College World Series – 7th Place** 2/15 Maryland W, 1-0 W, 5-1 2/16 Maryland 2/17 Maryland W, 14-3 2/19 Lamar W, 8-1 2/21 BYU W, 6-5 2/22 Southeastern La. W, 13-1 2/23 BYU L, 4-9 W, 11-2 2/26 at UL-Lafayette 3/1 Brown W, 4-3

W. 7-1

W, 2-0

W, 9-2

W, 10-2

W, 9-4 W, 8-4

W, 7-5

W, 9-3

W, 7-3

L, 2-10

W, 9-4

W, 5-1

W, 8-2

W, 2-0

W. 8-0

W, 6-5

W, 7-3

W, 11-1

W, 6-4 (10)

W, 2-1 (13)

W, 14-1 (8)

3/2 Brown

3/3 Nicholls State

3/6 Sacred Heart

3/8 Washington

3/9 Washington

3/10 Washington 3/13 Nicholls State

3/15 at Miss. State

3/16 at Miss. State

3/17 at Miss. State

3/22 Auburn

3/23 Auburn

3/24 Auburn

3/26 at Tulane

3/29 at Missouri

3/30 at Missouri

3/31 at Missouri

4/2 Alcorn State

4/5 Kentucky

3/20 Northwestern St.

3/5 Stephen F. Austin

4/6 Kentucky	W, 9-1
4/7 Kentucky	W. 11-4
4/9 Southern #	W, 11-2
4/10 Southern	W, 16-2
4/12 at Arkansas	W, 6-2
4/13 at Arkansas	L, 3-8
4/14 at Arkansas	W, 5-3 (10)
4/17 Grambling	W, 4-0
4/19 at Alabama	W, 5-0
4/20 at Alabama	W, 11-8 (16)
4/21 at Alabama	L, 3-4 (10)
4/24 Tulane	W, 4-3
4/26 South Carolina	W, 5-2
4/27 South Carolina	L, 2-4
4/28 South Carolina	L, 0-4
4/30 McNeese State	W, 7-3
5/2 Florida	W, 3-2
5/3 Florida	W, 5-0
5/4 Florida	W, 18-6
5/9 at Texas A&M	L, 1-2
5/10 at Texas A&M	W, 7-4
5/11 at Texas A&M	W, 2-1 (8)
5/14 New Orleans	W, 11-2
5/16 Ole Miss	W, 7-1
5/17 Ole Miss	W, 5-4
5/18 Ole Miss	L, 9-11
SEC TOURNAMENT - HOOVER, ALA	
5/22 Alabama	W, 3-0
5/23 Arkansas	L, 1-4
5/24 Alabama	W, 3-2
5/25 Arkansas	W, 3-2 W, 3-1
5/26 Vanderbilt	W, 5-4 (11)
NCAA REGIONAL - BATON ROUGE,	
5/31 Jackson State	W, 11-7
6/1 Sam Houston St.	W, 8-5
6/2 UL-Lafayette	W, 5-1
NCAA SUPER REGIONAL - BATON R	-
6/7 Oklahoma	W, 2-0
6/8 Oklahoma	W. 11-1
COLLEGE WORLD SERIES - OMAHA	
6/16 UCLA	L, 1-2
6/18 North Carolina	L, 1-2 L, 2-4
# - at Zephyr Field (Metairie, La.)	L, 2 ⁻⁴
2014 (46-16-1) • Coach Paul	Mainieri

#### 2014 (46-16-1) • Coach Paul Mainieri **SEC Tournament Champions NCAA Regional Participants**

INCA	A Regional Fai ticipants	
2/14	New Orleans	W, 2-0
2/15	at New Orleans	W, 7-4
2/16	Grambling	W, 6-0
2/19	at Southeastern La.	W, 7-3
2/21	Virginia Tech	W, 9-0
2/22	Toledo	W, 15-1
2/23	Texas Southern	W, 4-1
2/25	UL-Lafayette	L, 1-4 (6)
2/28	Yale	W, 19-0
3/1	Yale	W, 3-0
3/2	Yale	L, 7-8
3/5	Sacred Heart	W, 8-1
3/6	at Northwestern St.	W, 8-1
3/7	Purdue	W, 10-0
3/8	Purdue	W, 4-2
3/9	Purdue	W, 7-3
3/11	Nicholls State	W, 5-3
3/12	Southern	W, 8-0
3/14	at Vanderbilt	W, 4-2
3/15	at Vanderbilt	L, 3-5
3/15	at Vanderbilt	L, 3-9
3/19	South Alabama	W, 9-0
3/21	Georgia	W, 4-0
3/22	Georgia	W, 2-1
3/23	Georgia	T, 2-2 (13)
3/25	at Tulane	L, 2-3 (11)

3/18 Florida

3/19 Florida

3/20 Florida

3/25 at Georgia

3/22 Louisiana-Lafayette

3/29 at Florida	L, 1-2	
3/29 at Florida	L, 1 2	
3/30 at Florida	L, 7-11	
4/2 McNeese State	W, 10-3	
4/4 Mississippi State	W, 10-3 W, 3-0	
4/5 Mississippi State	W, 3-0 W, 2-1	
4/6 Mississippi State	W, 17-4	
4/9 Lamar	W, 5-0	
4/11 Arkansas	W, 5-3	
4/12 Arkansas	W, 5-4	
4/13 Arkansas	L, 4-10	
4/15 Southern Miss #	W, 13-5	
4/17 at Ole Miss	W, 4-3 (13)	
4/18 at Ole Miss	L, 1-5	
4/19 at Ole Miss	W, 2-0	
4/22 Tulane	W, 6-0	
4/25 Tennessee	W, 8-7	
4/26 Tennessee	L, 3-6	
4/27 Tennessee	W, 9-4	
4/29 Alcorn State	W, 9-7	
5/2 at Texas A&M	W, 5-4 (10)	
5/3 at Texas A&M	L, 2-3	
5/4 at Texas A&M	L, 3-4	
5/10 Alabama	W, 2-0	
5/10 Alabama	L, 1-5	
5/13 Northwestern St. W, 27-0 (6)		
5/15 at Auburn	W, 10-0	
5/16 at Auburn	W, 11-3	
5/17 at Auburn	W, 8-1	
SEC TOURNAMENT - HOOVER, ALA.		
5/21 Vanderbilt	W, 11-1 (7)	
5/22 Arkansas	W, 7-2	
5/24 Arkansas	W, 11-1 (8)	
5/25 Florida	W, 2-0	
NCAA REGIONAL - BATON ROUGE, L		
5/30 Southeastern La.	W, 8-4	
5/31 Houston	W, 5-1	
6/1 Houston	L, 4-5 (11)	
6/2 Houston	L, 2-12	
2015 (54-12) • Coach Paul Mainieri		

#### SEC Champions **NCAA Regional Champions** NCAA Super Regional Champions

College world Series - 5th Place	
2/13 Kansas	W, 4-1
2/14 Kansas	W, 8-5
2/15 Kansas	W, 7-4

2/18 Nicholls State	L, 3-6
2/20 Boston College	W, 8-3
2/20 Boston College	W, 7-4
2/21 Boston College	W, 16-2
2/26 Southeastern La.	W, 9-8
2/27 Princeton	W, 3-2
2/28 Princeton	W, 7-2
2/28 Princeton	W, 15-4
3/3 Stephen F. Austin	W, 8-1
3/4 Grambling	W, 7-1
3/6 Houston %	W, 4-2
3/7 Baylor %	W, 2-0
3/8 Nebraska %	W, 4-2
3/11 McNeese State	W, 7-0
3/13 Ole Miss	W, 6-4
3/14 Ole Miss	L, 3-5 (14)
3/15 Ole Miss	W, 18-6
3/17 at Southern	W, 4-2 (10)
3/19 at Arkansas	L, 1-5
3/20 at Arkansas	W, 16-3
3/21 at Arkansas	W, 7-4
3/24 at Tulane	W, 13-7
3/27 Kentucky	L, 4-5 (12)
3/28 Kentucky	W, 7-3
3/29 Kentucky	L, 10-12 (11)

3/31 UL-Lafayette #	W, 8-6
4/2 at Alabama	W, 8-5 (16)
4/3 at Alabama	W, 6-2
4/4 at Alabama	W, 6-4 (13)
4/7 New Orleans	W, 11-2
4/8 Northwestern State	W, 9-6
4/10 Auburn	W, 3-2
4/11 Auburn	L, 1-6
4/12 Auburn	W, 6-2
4/15 Lamar	W, 11-2
4/18 at Georgia	W, 4-1
4/18 at Georgia	W, 9-1
4/21 Tulane	W, 6-0
4/23 Texas A&M	W, 4-3
4/24 Texas A&M	W, 9-6
4/25 Texas A&M	L, 2-6
4/28 Alcorn State	W, 6-1
4/30 at Mississippi St.	W, 5-3 (14)
5/1 at Mississippi St.	W, 11-4
5/2 at Mississippi St.	L, 7-8 (12)
5/8 Missouri	W, 8-3
5/9 Missouri	W, 8-2
5/10 Missouri	W, 6-5 (10)
5/12 at New Orleans	W, 9-1
5/14 at South Carolina	L, 7-10
5/15 at South Carolina	W, 9-2
5/16 at South Carolina	W, 8-1
SEC TOURNAMENT - HOOVER, ALA.	
5/20 Auburn	W, 9-8
5/21 Arkansas	W, 10-5
5/23 Florida	L, 1-2
NCAA REGIONAL - BATON ROUGE, L	.A.
5/29 Lehigh	W, 10-3
J/Z/ Lenigh	
5/30 UNC-Wilmington	W, 2-0
	W, 2-0 W, 2-0
5/30 UNC-Wilmington	W, 2-0
5/30 UNC-Wilmington 6/1 UNC-Wilmington	W, 2-0
5/30 UNC-Wilmington 6/1 UNC-Wilmington NCAA SUPER REGIONAL - BATON R	W, 2-0 OUGE, LA.
5/30 UNC-Wilmington 6/1 UNC-Wilmington NCAA SUPER REGIONAL - BATON R 6/6 UL-Lafayette	W, 2-0 OUGE, LA. W, 4-3 W, 6-3
5/30 UNC-Wilmington 6/1 UNC-Wilmington NCAA SUPER REGIONAL - BATON R 6/6 UL-Lafayette 6/7 UL-Lafayette COLLEGE WORLD SERIES - OMAHA, 6/14 TCU	W, 2-0 OUGE, LA. W, 4-3 W, 6-3
5/30 UNC-Wilmington 6/1 UNC-Wilmington NCAA SUPER REGIONAL - BATON R 6/6 UL-Lafayette 6/7 UL-Lafayette COLLEGE WORLD SERIES - OMAHA	W, 2-0 OUGE, LA. W, 4-3 W, 6-3 , NEB.
5/30 UNC-Wilmington 6/1 UNC-Wilmington NCAA SUPER REGIONAL - BATON R 6/6 UL-Lafayette 6/7 UL-Lafayette COLLEGE WORLD SERIES - OMAHA, 6/14 TCU 6/16 Cal State Fullerton 6/18 TCU	W, 2-0 OUGE, LA. W, 4-3 W, 6-3 , NEB. L, 3-10 W, 5-3 L, 4-8
5/30 UNC-Wilmington 6/1 UNC-Wilmington NCAA SUPER REGIONAL - BATON R 6/6 UL-Lafayette 6/7 UL-Lafayette COLLEGE WORLD SERIES - OMAHA, 6/14 TCU 6/16 Cal State Fullerton	W, 2-0 OUGE, LA. W, 4-3 W, 6-3 NEB. L, 3-10 W, 5-3 L, 4-8 Texas)
5/30 UNC-Wilmington 6/1 UNC-Wilmington NCAA SUPER REGIONAL - BATON R 6/6 UL-Lafayette 6/7 UL-Lafayette COLLEGE WORLD SERIES - OMAHA 6/14 TCU 6/16 Cal State Fullerton 6/18 TCU % - at Minute Maid Park (Houston, # - at Zephyr Field (Metairie,La.) 2016 (45-21) • Coach Paul Ma NCAA Regional Champions NCAA Super Regional Partici	W, 2-0 OUGE, LA. W, 4-3 W, 6-3 , NEB. L, 3-10 W, 5-3 L, 4-8 Texas) ainieri pants
5/30 UNC-Wilmington 6/1 UNC-Wilmington NCAA SUPER REGIONAL - BATON R 6/6 UL-Lafayette 6/7 UL-Lafayette COLLEGE WORLD SERIES - OMAHA 6/14 TCU 6/16 Cal State Fullerton 6/18 TCU % - at Minute Maid Park (Houston, # - at Zephyr Field (Metairie,La.) 2016 (45-21) • Coach Paul Ma NCAA Regional Champions NCAA Super Regional Partici 2/19 Cincinnati	W, 2-0 OUGE, LA. W, 4-3 W, 6-3 , NEB. L, 3-10 W, 5-3 L, 4-8 Texas)
5/30 UNC-Wilmington 6/1 UNC-Wilmington NCAA SUPER REGIONAL - BATON R 6/6 UL-Lafayette 6/7 UL-Lafayette COLLEGE WORLD SERIES - OMAHA 6/14 TCU 6/16 Cal State Fullerton 6/18 TCU % - at Minute Maid Park (Houston, # - at Zephyr Field (Metairie,La.) 2016 (45-21) • Coach Paul Ma NCAA Regional Champions NCAA Super Regional Partici	W, 2-0 OUGE, LA. W, 4-3 W, 6-3 , NEB. L, 3-10 W, 5-3 L, 4-8 Texas) ainieri pants
5/30 UNC-Wilmington 6/1 UNC-Wilmington NCAA SUPER REGIONAL - BATON R 6/6 UL-Lafayette 6/7 UL-Lafayette COLLEGE WORLD SERIES - OMAHA 6/14 TCU 6/16 Cal State Fullerton 6/18 TCU % - at Minute Maid Park (Houston, # - at Zephyr Field (Metairie,La.) 2016 (45-21) • Coach Paul Ma NCAA Regional Champions NCAA Super Regional Partici 2/19 Cincinnati	W, 2-0 OUGE, LA. W, 4-3 W, 6-3 , NEB. L, 3-10 W, 5-3 L, 4-8 Texas) ainieri pants W, 6-5 (10)
5/30 UNC-Wilmington 6/1 UNC-Wilmington NCAA SUPER REGIONAL - BATON R 6/6 UL-Lafayette 6/7 UL-Lafayette COLLEGE WORLD SERIES - OMAHA 6/14 TCU 6/16 Cal State Fullerton 6/18 TCU % - at Minute Maid Park (Houston, # - at Zephyr Field (Metairie,La.) 2016 (45-21) • Coach Paul Ma NCAA Regional Champions NCAA Super Regional Partici 2/19 Cincinnati 2/20 Cincinnati	W, 2-0 OUGE, LA. W, 4-3 W, 6-3 , NEB. L, 3-10 W, 5-3 L, 4-8 Texas) ainieri pants W, 6-5 (10) W, 4-0
5/30 UNC-Wilmington 6/1 UNC-Wilmington NCAA SUPER REGIONAL - BATON R 6/6 UL-Lafayette 6/7 UL-Lafayette COLLEGE WORLD SERIES - OMAHA 6/14 TCU 6/16 Cal State Fullerton 6/18 TCU % - at Minute Maid Park (Houston, # - at Zephyr Field (Metairie,La.) 2016 (45-21) • Coach Paul Ma NCAA Regional Champions NCAA Super Regional Partici 2/19 Cincinnati 2/20 Cincinnati	W, 2-0 OUGE, LA. W, 4-3 W, 6-3 , NEB. L, 3-10 W, 5-3 L, 4-8 Texas) ainieri pants W, 6-5 (10) W, 4-0 W, 12-4
5/30 UNC-Wilmington 6/1 UNC-Wilmington NCAA SUPER REGIONAL - BATON R 6/6 UL-Lafayette 6/7 UL-Lafayette COLLEGE WORLD SERIES - OMAHA 6/14 TCU 6/16 Cal State Fullerton 6/18 TCU % - at Minute Maid Park (Houston, # - at Zephyr Field (Metairie,La.) 2016 (45-21) • Coach Paul Ma NCAA Regional Champions NCAA Super Regional Partici 2/19 Cincinnati 2/20 Cincinnati 2/21 Cincinnati 2/24 at Lamar	W, 2-0 OUGE, LA. W, 4-3 W, 6-3 V, 6-3 V, 5-3 L, 3-10 W, 5-3 L, 4-8 Texas) ainieri pants W, 6-5 (10) W, 4-0 W, 12-4 L, 11-12
5/30 UNC-Wilmington 6/1 UNC-Wilmington NCAA SUPER REGIONAL - BATON R 6/6 UL-Lafayette 6/7 UL-Lafayette COLLEGE WORLD SERIES - OMAHA 6/14 TCU 6/16 Cal State Fullerton 6/18 TCU % - at Minute Maid Park (Houston, # - at Zephyr Field (Metairie,La.) 2016 (45-21) • Coach Paul Ma NCAA Regional Champions NCAA Super Regional Partici 2/19 Cincinnati 2/20 Cincinnati 2/21 Cincinnati 2/24 at Lamar 2/26 Sacramento State	W, 2-0 OUGE, LA. W, 4-3 W, 6-3 . NEB. L, 3-10 W, 5-3 L, 4-8 . Texas) ainieri pants W, 6-5 (10) W, 4-0 W, 12-4 L, 11-12 W, 6-0
5/30 UNC-Wilmington 6/1 UNC-Wilmington NCAA SUPER REGIONAL - BATON R 6/6 UL-Lafayette 6/7 UL-Lafayette COLLEGE WORLD SERIES - OMAHA 6/14 TCU 6/16 Cal State Fullerton 6/18 TCU % - at Minute Maid Park (Houston, # - at Zephyr Field (Metairie,La.) 2016 (45-21) • Coach Paul Ma NCAA Regional Champions NCAA Super Regional Partici 2/19 Cincinnati 2/20 Cincinnati 2/21 Cincinnati 2/24 at Lamar 2/26 Sacramento State 2/27 Sacramento State	W, 2-0 OUGE, LA. W, 4-3 W, 6-3 , NEB. L, 3-10 W, 5-3 L, 4-8 Texas) ainieri pants W, 6-5 (10) W, 4-0 W, 12-4 L, 11-12 W, 6-0 L, 4-5
5/30 UNC-Wilmington 6/1 UNC-Wilmington NCAA SUPER REGIONAL - BATON R 6/6 UL-Lafayette 6/7 UL-Lafayette COLLEGE WORLD SERIES - OMAHA 6/14 TCU 6/16 Cal State Fullerton 6/18 TCU % - at Minute Maid Park (Houston, # - at Zephyr Field (Metairie,La.) 2016 (45-21) - Coach Paul Ma NCAA Regional Champions NCAA Super Regional Partici 2/19 Cincinnati 2/20 Cincinnati 2/21 Cincinnati 2/24 at Lamar 2/26 Sacramento State 2/28 Sacramento State	W, 2-0 OUGE, LA. W, 4-3 W, 6-3 , NEB. L, 3-10 W, 5-3 L, 4-8 , Texas) ainieri pants W, 6-5 (10) W, 12-4 L, 11-12 W, 6-0 L, 4-5 W, 11-1
5/30 UNC-Wilmington 6/1 UNC-Wilmington NCAA SUPER REGIONAL - BATON R 6/6 UL-Lafayette 6/7 UL-Lafayette COLLEGE WORLD SERIES - OMAHA 6/14 TCU 6/16 Cal State Fullerton 6/18 TCU % - at Minute Maid Park (Houston, # - at Zephyr Field (Metairie,La.) 2016 (45-21) • Coach Paul Ma NCAA Regional Champions NCAA Super Regional Partici 2/19 Cincinnati 2/20 Cincinnati 2/21 Cincinnati 2/24 at Lamar 2/26 Sacramento State 2/27 Sacramento State 2/28 Sacramento State 3/2 at Nicholls	W, 2-0 OUGE, LA. W, 4-3 W, 6-3 , NEB. L, 3-10 W, 5-3 L, 4-8 , Texas) ainieri pants W, 6-5 (10) W, 4-0 W, 12-4 L, 11-12 W, 6-0 L, 4-5 W, 11-1 W, 9-4
5/30 UNC-Wilmington 6/1 UNC-Wilmington NCAA SUPER REGIONAL - BATON R 6/6 UL-Lafayette 6/7 UL-Lafayette COLLEGE WORLD SERIES - OMAHA 6/14 TCU 6/16 Cal State Fullerton 6/18 TCU % - at Minute Maid Park (Houston, # - at Zephyr Field (Metairie,La.) 2016 (45-21) • Coach Paul Ma NCAA Regional Champions NCAA Super Regional Partici 2/19 Cincinnati 2/20 Cincinnati 2/21 Cincinnati 2/22 Sacramento State 2/27 Sacramento State 2/28 Sacramento State 3/2 at Nicholls 3/4 Fordham	W, 2-0 OUGE, LA. W, 4-3 W, 6-3 , NEB. L, 3-10 W, 5-3 L, 4-8 , Texas) ainieri pants W, 6-5 (10) W, 4-0 W, 12-4 L, 11-12 W, 6-0 L, 4-5 W, 11-1 W, 9-4 W, 12-1
5/30 UNC-Wilmington 6/1 UNC-Wilmington NCAA SUPER REGIONAL - BATON R 6/6 UL-Lafayette 6/7 UL-Lafayette COLLEGE WORLD SERIES - OMAHA 6/14 TCU 6/16 Cal State Fullerton 6/18 TCU % - at Minute Maid Park (Houston, # - at Zephyr Field (Metairie,La.) 2016 (45-21) • Coach Paul Ma NCAA Regional Champions NCAA Regional Champions NCAA Super Regional Partici 2/19 Cincinnati 2/20 Cincinnati 2/21 Cincinnati 2/22 Sacramento State 2/27 Sacramento State 2/28 Sacramento State 3/2 at Nicholls 3/4 Fordham 3/5 Fordham (DH)	W, 2-0 OUGE, LA. W, 4-3 W, 6-3 , NEB. L, 3-10 W, 5-3 L, 4-8 , Texas) ainieri pants W, 6-5 (10) W, 4-0 W, 12-4 L, 11-12 W, 6-0 L, 4-5 W, 11-1 W, 9-4 W, 12-1 W, 15-1
5/30 UNC-Wilmington 6/1 UNC-Wilmington NCAA SUPER REGIONAL - BATON R 6/6 UL-Lafayette 6/7 UL-Lafayette COLLEGE WORLD SERIES - OMAHA 6/14 TCU 6/16 Cal State Fullerton 6/18 TCU % - at Minute Maid Park (Houston, # - at Zephyr Field (Metairie,La.) 2016 (45-21) • Coach Paul Ma NCAA Regional Champions NCAA Regional Champions NCAA Super Regional Partici 2/19 Cincinnati 2/20 Cincinnati 2/21 Cincinnati 2/22 Sacramento State 2/27 Sacramento State 2/28 Sacramento State 3/2 at Nicholls 3/4 Fordham 3/5 Fordham (DH)	W, 2-0 OUGE, LA. W, 4-3 W, 6-3 , NEB. L, 3-10 W, 5-3 L, 4-8 , Texas) ainieri pants W, 6-5 (10) W, 4-0 W, 12-4 L, 11-12 W, 6-0 L, 4-5 W, 11-1 W, 9-4 W, 12-1 W, 15-1 W, 10-7
5/30 UNC-Wilmington 6/1 UNC-Wilmington NCAA SUPER REGIONAL - BATON R 6/6 UL-Lafayette 6/7 UL-Lafayette COLLEGE WORLD SERIES - OMAHA 6/14 TCU 6/16 Cal State Fullerton 6/18 TCU % - at Minute Maid Park (Houston, # - at Zephyr Field (Metairie,La.) 2016 (45-21) • Coach Paul Ma NCAA Regional Champions NCAA Regional Champions NCAA Super Regional Partici 2/19 Cincinnati 2/20 Cincinnati 2/21 Cincinnati 2/21 Cincinnati 2/22 Sacramento State 2/28 Sacramento State 2/28 Sacramento State 3/2 at Nicholls 3/4 Fordham 3/5 Fordham (DH) 3/8 Louisiana Tech	W, 2-0 OUGE, LA. W, 4-3 W, 6-3 NEB. L, 3-10 W, 5-3 L, 4-8 Texas) ainieri pants W, 4-0 W, 4-0 W, 12-4 L, 11-12 W, 6-0 L, 4-5 W, 11-1 W, 9-4 W, 12-1 W, 15-1 W, 10-7 W, 6-3
5/30 UNC-Wilmington 6/1 UNC-Wilmington NCAA SUPER REGIONAL - BATON R 6/6 UL-Lafayette 6/7 UL-Lafayette COLLEGE WORLD SERIES - OMAHA, 6/14 TCU 6/16 Cal State Fullerton 6/18 TCU % - at Minute Maid Park (Houston, # - at Zephyr Field (Metairie,La.) 2016 (45-21) • Coach Paul Ma NCAA Regional Champions NCAA Regional Champions NCAA Super Regional Partici 2/19 Cincinnati 2/20 Cincinnati 2/21 Cincinnati 2/24 at Lamar 2/26 Sacramento State 2/28 Sacramento State 2/28 Sacramento State 3/2 at Nicholls 3/4 Fordham 3/5 Fordham (DH) 3/5 Fordham (DH) 3/8 Louisiana Tech 3/11 Ball State	W, 2-0 OUGE, LA. W, 4-3 W, 6-3 , NEB. L, 3-10 W, 5-3 L, 4-8 , Texas) ainieri pants W, 4-0 W, 4-0 W, 12-4 L, 11-12 W, 6-0 L, 4-5 W, 11-1 W, 9-4 W, 12-1 W, 15-1 W, 10-7 W, 6-3 L, 1-7
5/30 UNC-Wilmington 6/1 UNC-Wilmington NCAA SUPER REGIONAL - BATON R 6/6 UL-Lafayette 6/7 UL-Lafayette COLLEGE WORLD SERIES - OMAHA, 6/14 TCU 6/16 Cal State Fullerton 6/18 TCU % - at Minute Maid Park (Houston, # - at Zephyr Field (Metairie,La.) 2016 (45-21) • Coach Paul Ma NCAA Regional Champions NCAA Regional Champions NCAA Super Regional Partici 2/19 Cincinnati 2/20 Cincinnati 2/21 Cincinnati 2/24 at Lamar 2/26 Sacramento State 2/27 Sacramento State 2/27 Sacramento State 3/2 at Nicholls 3/4 Fordham 3/5 Fordham (DH) 3/5 Fordham (DH) 3/8 Louisiana Tech 3/11 Ball State	W, 2-0 OUGE, LA. W, 4-3 W, 6-3 , NEB. L, 3-10 W, 5-3 L, 4-8 , Texas) ainieri pants W, 6-5 (10) W, 4-0 W, 12-4 L, 11-12 W, 6-0 L, 4-5 W, 11-1 W, 9-4 W, 12-1 W, 9-4 W, 12-1 W, 15-1 W, 10-7 W, 6-3 L, 1-7 W, 9-3
5/30 UNC-Wilmington 6/1 UNC-Wilmington NCAA SUPER REGIONAL - BATON R 6/6 UL-Lafayette 6/7 UL-Lafayette COLLEGE WORLD SERIES - OMAHA 6/14 TCU 6/16 Cal State Fullerton 6/18 TCU % - at Minute Maid Park (Houston, # - at Zephyr Field (Metairie,La.) 2016 (45-21) • Coach Paul Ma NCAA Regional Champions NCAA Regional Champions NCAA Regional Champions NCAA Super Regional Partici 2/19 Cincinnati 2/20 Cincinnati 2/24 at Lamar 2/28 Sacramento State 2/27 Sacramento State 3/2 at Nicholls 3/4 Fordham 3/5 Fordham (DH) 3/5 Fordham (DH) 3/1 Ball State 3/13 Ball State	W, 2-0 OUGE, LA. W, 4-3 W, 6-3 , NEB. L, 3-10 W, 5-3 L, 4-8 , Texas) ainieri pants W, 6-5 (10) W, 4-0 W, 4-0 W, 12-4 L, 11-12 W, 6-0 L, 4-5 W, 11-1 W, 9-4 W, 12-1 W, 15-1 W, 10-7 W, 6-3 L, 1-7 W, 9-3 W, 10-6
5/30 UNC-Wilmington 6/1 UNC-Wilmington NCAA SUPER REGIONAL - BATON R 6/6 UL-Lafayette 6/7 UL-Lafayette COLLEGE WORLD SERIES - OMAHA 6/14 TCU 6/16 Cal State Fullerton 6/18 TCU % - at Minute Maid Park (Houston, # - at Zephyr Field (Metairie,La.) 2016 (45-21) • Coach Paul Ma NCAA Regional Champions NCAA Regional Champions NCAA Super Regional Partici 2/19 Cincinnati 2/20 Cincinnati 2/21 Cincinnati 2/24 at Lamar 2/28 Sacramento State 2/27 Sacramento State 3/2 at Nicholls 3/4 Fordham 3/5 Fordham (DH) 3/5 Fordham (DH) 3/1 Ball State 3/13 Ball State 3/16 New Orleans	W, 2-0 OUGE, LA. W, 4-3 W, 6-3 , NEB. L, 3-10 W, 5-3 L, 4-8 , Texas) ainieri pants W, 6-5 (10) W, 4-0 W, 12-4 L, 11-12 W, 6-0 L, 4-5 W, 11-1 W, 9-4 W, 12-1 W, 15-1 W, 10-7 W, 6-3 L, 1-7 W, 9-3 W, 10-6 W, 9-4

3/22 UL-Lafayette #

3/24 at Texas A&M

3/25 at Texas A&M

3/26 at Texas A&M

4/2 at Auburn (DH)

3/29 Tulane

W, 8-5

L, 1-6

W, 3-2

L, 1-3

L, 1-7

L, 5-8

2018 BASEBALL OFFICIAL YEARBOOK

4/2 at Auburn (DH)	W, 8-6
4/3 at Auburn	W, 10-5
4/5 Southern	W, 11-1
4/7 Vanderbilt	W, 13-4
4/8 Vanderbilt	W, 3-2
4/9 Vanderbilt	L, 7-9
4/12 McNeese State	L, 0-7
4/13 Grambling State	W, 14-11
4/15 at Missouri	W, 7-5
4/16 at Missouri	W, 9-5
4/17 at Missouri	W, 15-2
4/20 Southeastern La.	W, 11-4
4/22 Mississippi State	L, 8-12
4/23 Mississippi State	L, 1-2
4/24 Mississippi State	W, 11-8
4/26 at Tulane	L, 1-4
4/28 at Ole Miss	L, 6-7
4/29 at Ole Miss	W, 6-3
4/30 at Ole Miss	L, 2-8
5/6 Arkansas	W, 5-4
5/7 Arkansas	W, 10-9 (10)
5/8 Arkansas	W, 7-1
5/11 at Notre Dame (DH)	W, 1-0 (11)
5/11 at Notre Dame (DH)	W, 3-2 (7)
5/13 at Tennessee	W, 2-1
5/14 at Tennessee	W, 11-3
5/15 at Tennessee	W, 10-7
5/17 Northwestern State	W, 7-2
5/19 Florida	W, 7-3
5/20 Florida	W, 5-4
5/21 Florida	L, 2-6 (7)
SEC TOURNAMENT - HOOVER, AL	.A.
5/24 Tennessee	W, 5-4
5/25 Florida	
	W, 5-3 (14)
5/26 Mississippi State	W, 6-2
5/28 Florida	L, 0-1
JI ZU FIUI IUA	
NCAA REGIONAL - BATON ROUGH	E, LA.
NCAA REGIONAL - BATON ROUGH	E, LA.
NCAA REGIONAL - BATON ROUGI 6/3 Utah Valley 6/5 Rice	<b>E, LA.</b> W, 7-1 W, 4-2
NCAA REGIONAL - BATON ROUGI 6/3 Utah Valley 6/5 Rice 6/6 Rice	<b>E, LA.</b> W, 7-1 W, 4-2 L, 6-10
NCAA REGIONAL - BATON ROUGI 6/3 Utah Valley 6/5 Rice 6/6 Rice 6/7 Rice	E, LA. W, 7-1 W, 4-2 L, 6-10 W, 5-2
NCAA REGIONAL - BATON ROUGI 6/3 Utah Valley 6/5 Rice 6/6 Rice	E, LA. W, 7-1 W, 4-2 L, 6-10 W, 5-2
NCAA REGIONAL - BATON ROUGI 6/3 Utah Valley 6/5 Rice 6/6 Rice 6/7 Rice NCAA SUPER REGIONAL - BATON	E, LA. W, 7-1 W, 4-2 L, 6-10 W, 5-2 I ROUGE, LA.
NCAA REGIONAL - BATON ROUGI 6/3 Utah Valley 6/5 Rice 6/6 Rice 6/7 Rice NCAA SUPER REGIONAL - BATON 6/11 Coastal Carolina	E, LA. W, 7-1 W, 4-2 L, 6-10 W, 5-2 I ROUGE, LA. L, 8-11
NCAA REGIONAL - BATON ROUGI 6/3 Utah Valley 6/5 Rice 6/6 Rice 6/7 Rice NCAA SUPER REGIONAL - BATON	E, LA. W, 7-1 W, 4-2 L, 6-10 W, 5-2 I ROUGE, LA.
NCAA REGIONAL - BATON ROUGI 6/3 Utah Valley 6/5 Rice 6/6 Rice 6/7 Rice NCAA SUPER REGIONAL - BATON 6/11 Coastal Carolina 6/12 Coastal Carolina 2017 (52-20) • Coach Paul SEC Champions SEC Tournament Champions NCAA Regional Champions NCAA Super Regional Champions	E, LA. W, 7-1 W, 4-2 L, 6-10 W, 5-2 I ROUGE, LA. L, 8-11 L, 3-4 Mainieri IS mpions
NCAA REGIONAL - BATON ROUGI 6/3 Utah Valley 6/5 Rice 6/6 Rice 6/7 Rice NCAA SUPER REGIONAL - BATON 6/11 Coastal Carolina 6/12 Coastal Carolina 2017 (52-20) • Coach Paul SEC Champions SEC Tournament Champions NCAA Regional Champions NCAA Super Regional Char College World Series - 2nd	E, LA. W, 7-1 W, 4-2 L, 6-10 W, 5-2 I ROUGE, LA. L, 8-11 L, 3-4 Mainieri IS npions   Place
NCAA REGIONAL - BATON ROUGI 6/3 Utah Valley 6/5 Rice 6/6 Rice 6/7 Rice NCAA SUPER REGIONAL - BATON 6/11 Coastal Carolina 6/12 Coastal Carolina 2017 (52-20) • Coach Paul SEC Champions SEC Tournament Champions NCAA Regional Champions NCAA Super Regional Champions	E, LA. W, 7-1 W, 4-2 L, 6-10 W, 5-2 I ROUGE, LA. L, 8-11 L, 3-4 Mainieri IS mpions
NCAA REGIONAL - BATON ROUGI 6/3 Utah Valley 6/5 Rice 6/6 Rice 6/7 Rice NCAA SUPER REGIONAL - BATON 6/11 Coastal Carolina 6/12 Coastal Carolina 2017 (52-20) • Coach Paul SEC Champions SEC Tournament Champions NCAA Regional Champions NCAA Super Regional Char College World Series - 2nd	E, LA. W, 7-1 W, 4-2 L, 6-10 W, 5-2 I ROUGE, LA. L, 8-11 L, 3-4 Mainieri IS npions   Place
NCAA REGIONAL - BATON ROUGI 6/3 Utah Valley 6/5 Rice 6/6 Rice 6/7 Rice NCAA SUPER REGIONAL - BATON 6/11 Coastal Carolina 6/12 Coastal Carolina 2017 (52-20) • Coach Paul SEC Champions SEC Tournament Champions NCAA Regional Champions NCAA Super Regional Char College World Series - 2nd 2/18 Army (DH) 2/18 Army (DH)	E, LA. W, 7-1 W, 4-2 L, 6-10 W, 5-2 I ROUGE, LA. L, 8-11 L, 3-4 Mainieri IS npions   Place W, 9-0 (7) W, 6-0 (7)
NCAA REGIONAL - BATON ROUGI 6/3 Utah Valley 6/5 Rice 6/6 Rice 6/7 Rice NCAA SUPER REGIONAL - BATON 6/11 Coastal Carolina 6/12 Coastal Carolina 2017 (52-20) • Coach Paul SEC Champions SEC Tournament Champions NCAA Regional Champions NCAA Super Regional Char College World Series - 2nd 2/18 Army (DH) 2/18 Army (DH) 2/19 Air Force	E, LA. W, 7-1 W, 4-2 L, 6-10 W, 5-2 I ROUGE, LA. L, 8-11 L, 3-4 Mainieri IS npions   Place W, 9-0 (7) W, 6-0 (7) W, 10-3
NCAA REGIONAL - BATON ROUGI 6/3 Utah Valley 6/5 Rice 6/6 Rice 6/7 Rice NCAA SUPER REGIONAL - BATON 6/11 Coastal Carolina 6/12 Coastal Carolina 2017 (52-20) • Coach Paul SEC Champions SEC Tournament Champions NCAA Regional Champions NCAA Super Regional Char College World Series - 2nd 2/18 Army (DH) 2/18 Army (DH)	E, LA. W, 7-1 W, 4-2 L, 6-10 W, 5-2 I ROUGE, LA. L, 8-11 L, 3-4 Mainieri IS npions   Place W, 9-0 (7) W, 6-0 (7)
NCAA REGIONAL - BATON ROUGI 6/3 Utah Valley 6/5 Rice 6/6 Rice 6/7 Rice NCAA SUPER REGIONAL - BATON 6/11 Coastal Carolina 6/12 Coastal Carolina 2017 (52-20) • Coach Paul SEC Champions SEC Tournament Champions NCAA Regional Champions NCAA Super Regional Char College World Series - 2nd 2/18 Army (DH) 2/18 Army (DH) 2/19 Air Force	E, LA. W, 7-1 W, 4-2 L, 6-10 W, 5-2 H ROUGE, LA. L, 8-11 L, 3-4 Mainieri IS npions I Place W, 9-0 (7) W, 6-0 (7) W, 10-3 L, 8-11
NCAA REGIONAL - BATON ROUGI 6/3 Utah Valley 6/5 Rice 6/6 Rice 6/7 Rice NCAA SUPER REGIONAL - BATON 6/11 Coastal Carolina 6/12 Coastal Carolina 2017 (52-20) • Coach Paul SEC Champions SEC Tournament Champions NCAA Regional Champions NCAA Regional Champions NCAA Super Regional Char College World Series - 2nd 2/18 Army (DH) 2/19 Air Force 2/21 at New Orleans 2/22 Hofstra	E, LA. W, 7-1 W, 4-2 L, 6-10 W, 5-2 H ROUGE, LA. L, 8-11 L, 3-4 Mainieri IS npions I Place W, 9-0 (7) W, 6-0 (7) W, 10-3 L, 8-11 W, 8-1
NCAA REGIONAL - BATON ROUGI 6/3 Utah Valley 6/5 Rice 6/6 Rice 6/7 Rice NCAA SUPER REGIONAL - BATON 6/11 Coastal Carolina 6/12 Coastal Carolina 2017 (52-20) • Coach Paul SEC Champions SEC Tournament Champions NCAA Super Regional Cham COLlege World Series - 2nd 2/18 Army (DH) 2/18 Army (DH) 2/19 Air Force 2/21 at New Orleans 2/22 Hofstra 2/24 Maryland	E, LA. W, 7-1 W, 4-2 L, 6-10 W, 5-2 H ROUGE, LA. L, 8-11 L, 3-4 Mainieri IS npions I Place W, 9-0 (7) W, 6-0 (7) W, 10-3 L, 8-11 W, 8-1 W, 8-1 W, 6-1
NCAA REGIONAL - BATON ROUGI 6/3 Utah Valley 6/5 Rice 6/6 Rice 6/7 Rice NCAA SUPER REGIONAL - BATON 6/11 Coastal Carolina 6/12 Coastal Carolina 2017 (52-20) • Coach Paul SEC Champions SEC Tournament Champions NCAA Regional Champions NCAA Regional Champions NCAA Super Regional Char College World Series - 2nd 2/18 Army (DH) 2/19 Air Force 2/21 at New Orleans 2/22 Hofstra	E, LA. W, 7-1 W, 4-2 L, 6-10 W, 5-2 H ROUGE, LA. L, 8-11 L, 3-4 Mainieri IS npions I Place W, 9-0 (7) W, 6-0 (7) W, 10-3 L, 8-11 W, 8-1
NCAA REGIONAL - BATON ROUGI 6/3 Utah Valley 6/5 Rice 6/6 Rice 6/7 Rice NCAA SUPER REGIONAL - BATON 6/11 Coastal Carolina 6/12 Coastal Carolina 2017 (52-20) • Coach Paul SEC Champions SEC Tournament Champions NCAA Super Regional Char College World Series - 2nd 2/18 Army (DH) 2/19 Air Force 2/21 at New Orleans 2/22 Hofstra 2/24 Maryland 2/25 Maryland	E, LA. W, 7-1 W, 4-2 L, 6-10 W, 5-2 I ROUGE, LA. L, 8-11 L, 3-4 Mainieri IS npions I Place W, 9-0 (7) W, 6-0 (7) W, 10-3 L, 8-11 W, 8-1 W, 8-1 W, 6-1 W, 14-0
NCAA REGIONAL - BATON ROUGI 6/3 Utah Valley 6/5 Rice 6/6 Rice 6/7 Rice NCAA SUPER REGIONAL - BATON 6/11 Coastal Carolina 6/12 Coastal Carolina 2017 (52-20) • Coach Paul SEC Champions SEC Tournament Champions NCAA Super Regional Char College World Series - 2nd 2/18 Army (DH) 2/18 Army (DH) 2/19 Air Force 2/21 at New Orleans 2/22 Hofstra 2/24 Maryland 2/25 Maryland	E, LA. W, 7-1 W, 4-2 L, 6-10 W, 5-2 I ROUGE, LA. L, 8-11 L, 3-4 Mainieri IS Npions I Place W, 9-0 (7) W, 6-0 (7) W, 10-3 L, 8-11 W, 8-1 W, 8-1 W, 8-1 W, 6-1 W, 14-0 W, 9-5
NCAA REGIONAL - BATON ROUGI 6/3 Utah Valley 6/5 Rice 6/6 Rice 6/7 Rice NCAA SUPER REGIONAL - BATON 6/11 Coastal Carolina 6/12 Coastal Carolina 2017 (52-20) • Coach Paul SEC Champions SEC Champions SEC Champions SEC Champions NCAA Regional Champions NCAA Regional Champions NCAA Regional Champions NCAA Regional Champions NCAA Regional Champions NCAA Super Regional Char College World Series - 2nd 2/18 Army (DH) 2/18 Army (DH) 2/19 Air Force 2/21 at New Orleans 2/22 Hofstra 2/24 Maryland 2/25 Maryland 2/26 Maryland	E, LA. W, 7-1 W, 4-2 L, 6-10 W, 5-2 I ROUGE, LA. L, 8-11 L, 3-4 Mainieri IS npions   Place W, 9-0 (7) W, 6-0 (7) W, 10-3 L, 8-11 W, 8-1 W, 8-1 W, 8-1 W, 6-1 W, 14-0 W, 9-5 W, 3-2
NCAA REGIONAL - BATON ROUGI 6/3 Utah Valley 6/5 Rice 6/6 Rice 6/7 Rice NCAA SUPER REGIONAL - BATON 6/11 Coastal Carolina 6/12 Coastal Carolina 2017 (52-20) • Coach Paul SEC Champions SEC Tournament Champions NCAA Super Regional Char College World Series - 2nd 2/18 Army (DH) 2/18 Army (DH) 2/19 Air Force 2/21 at New Orleans 2/22 Hofstra 2/24 Maryland 2/25 Maryland	E, LA. W, 7-1 W, 4-2 L, 6-10 W, 5-2 I ROUGE, LA. L, 8-11 L, 3-4 Mainieri IS Npions I Place W, 9-0 (7) W, 6-0 (7) W, 10-3 L, 8-11 W, 8-1 W, 8-1 W, 8-1 W, 6-1 W, 14-0 W, 9-5
NCAA REGIONAL - BATON ROUGI 6/3 Utah Valley 6/5 Rice 6/6 Rice 6/7 Rice NCAA SUPER REGIONAL - BATON 6/11 Coastal Carolina 6/12 Coastal Carolina 2017 (52-20) • Coach Paul SEC Champions SEC Champions SEC Champions SEC Champions NCAA Regional Champions NCAA Reg	E, LA. W, 7-1 W, 4-2 L, 6-10 W, 5-2 I ROUGE, LA. L, 8-11 L, 3-4 Mainieri IS npions   Place W, 9-0 (7) W, 6-0 (7) W, 10-3 L, 8-11 W, 8-1 W, 8-1 W, 8-1 W, 8-1 W, 14-0 W, 9-5 W, 3-2 L, 6-9
NCAA REGIONAL - BATON ROUGI 6/3 Utah Valley 6/5 Rice 6/6 Rice 6/7 Rice NCAA SUPER REGIONAL - BATON 6/11 Coastal Carolina 6/12 Coastal Carolina 2017 (52-20) • Coach Paul SEC Champions SEC Champions SEC Champions SEC Champions NCAA Regional Champions NCAA Reg	E, LA. W, 7-1 W, 4-2 L, 6-10 W, 5-2 H ROUGE, LA. L, 8-11 L, 3-4 Mainieri IS npions   Place W, 9-0 (7) W, 6-0 (7) W, 10-3 L, 8-11 W, 8-1 W, 8-2 W, 8-
NCAA REGIONAL - BATON ROUGI 6/3 Utah Valley 6/5 Rice 6/6 Rice 6/7 Rice NCAA SUPER REGIONAL - BATON 6/11 Coastal Carolina 6/12 Coastal Carolina 2017 (52-20) • Coach Paul SEC Champions SEC Champions SEC Champions SEC Champions NCAA Regional Champions NCAA Reg	E, LA. W, 7-1 W, 4-2 L, 6-10 W, 5-2 I ROUGE, LA. L, 8-11 L, 3-4 Mainieri IS npions I Place W, 9-0 (7) W, 6-0 (7) W, 6-0 (7) W, 6-0 (7) W, 6-1 W, 8-1 W, 8-1 W, 8-1 W, 6-1 W, 14-0 W, 9-5 W, 3-2 L, 6-9 W, 4-0 L, 4-5
NCAA REGIONAL - BATON ROUGI 6/3 Utah Valley 6/5 Rice 6/6 Rice 6/7 Rice NCAA SUPER REGIONAL - BATON 6/11 Coastal Carolina 6/12 Coastal Carolina 2017 (52-20) • Coach Paul SEC Champions SEC Champions SEC Champions SEC Champions NCAA Regional Champions NCAA Reg	E, LA. W, 7-1 W, 4-2 L, 6-10 W, 5-2 H ROUGE, LA. L, 8-11 L, 3-4 Mainieri IS npions   Place W, 9-0 (7) W, 6-0 (7) W, 10-3 L, 8-11 W, 8-1 W, 8-2 W, 8-
NCAA REGIONAL - BATON ROUGI 6/3 Utah Valley 6/5 Rice 6/6 Rice 6/7 Rice NCAA SUPER REGIONAL - BATON 6/11 Coastal Carolina 6/12 Coastal Carolina 2017 (52-20) • Coach Paul SEC Champions SEC Champions SEC Champions SEC Champions NCAA Regional Champions NCAA Reg	E, LA. W, 7-1 W, 4-2 L, 6-10 W, 5-2 H ROUGE, LA. L, 8-11 L, 3-4 Mainieri IS npions   Place W, 9-0 (7) W, 6-0 (7) W, 6-0 (7) W, 6-0 (7) W, 10-3 L, 8-11 W, 8-1 W, 8-1 W, 8-1 W, 6-1 W, 14-0 W, 9-5 W, 3-2 L, 6-9 W, 4-0 L, 4-5 L, 4-5 L, 4-5
NCAA REGIONAL - BATON ROUGI 6/3 Utah Valley 6/5 Rice 6/6 Rice 6/7 Rice NCAA SUPER REGIONAL - BATON 6/11 Coastal Carolina 6/12 Coastal Carolina 2017 (52-20) • Coach Paul SEC Champions SEC Champions SEC Champions SEC Champions NCAA Regional Champions NCAA Regional Champions NCAA Super Regional Char College World Series - 2nd 2/18 Army (DH) 2/19 Air Force 2/21 at New Orleans 2/22 Hofstra 2/24 Maryland 2/25 Maryland 2/28 Nicholls 3/3 TCU % 3/4 Baylor % 3/8 at McNeese State 3/10 Wichita State	E, LA. W, 7-1 W, 4-2 L, 6-10 W, 5-2 I ROUGE, LA. L, 8-11 L, 3-4 Mainieri IS npions I Place W, 9-0 (7) W, 6-0 (7) W, 10-3 L, 8-11 W, 8-1 W, 6-1 W, 14-0 W, 9-5 W, 3-2 L, 6-9 W, 4-0 L, 4-5 L, 4-5 W, 6-1
NCAA REGIONAL - BATON ROUGI 6/3 Utah Valley 6/5 Rice 6/6 Rice 6/7 Rice NCAA SUPER REGIONAL - BATON 6/11 Coastal Carolina 6/12 Coastal Carolina 2017 (52-20) • Coach Paul SEC Champions SEC Champions SEC Champions SEC Champions SEC Champions NCAA Regional Champions NCAA Regional Champions NCAA Super Regional Char College World Series - 2nd 2/18 Army (DH) 2/19 Air Force 2/21 at New Orleans 2/22 Hofstra 2/24 Maryland 2/25 Maryland 2/28 Nicholls 3/3 TCU % 3/4 Baylor % 3/5 Texas Tech % 3/8 at McNeese State 3/10 Wichita State 3/11 Wichita State	E, LA. W, 7-1 W, 4-2 L, 6-10 W, 5-2 I ROUGE, LA. L, 8-11 L, 3-4 Mainieri IS npions I Place W, 9-0 (7) W, 6-0 (7) W, 6-0 (7) W, 10-3 L, 8-11 W, 8-1 W, 8-1 W, 8-1 W, 6-1 W, 14-0 W, 9-5 W, 3-2 L, 6-9 W, 4-0 L, 4-5 L, 4-5 W, 6-1 W, 12-5
NCAA REGIONAL - BATON ROUGI 6/3 Utah Valley 6/5 Rice 6/6 Rice 6/7 Rice NCAA SUPER REGIONAL - BATON 6/11 Coastal Carolina 6/12 Coastal Carolina 2017 (52-20) • Coach Paul SEC Champions SEC Champions SEC Champions SEC Champions SEC Champions NCAA Regional Champions NCAA Regional Champions NCAA Super Regional Char College World Series - 2nd 2/18 Army (DH) 2/19 Air Force 2/21 at New Orleans 2/22 Hofstra 2/24 Maryland 2/25 Maryland 2/28 Nicholls 3/3 TCU % 3/4 Baylor % 3/8 at McNeese State 3/10 Wichita State	E, LA. W, 7-1 W, 4-2 L, 6-10 W, 5-2 I ROUGE, LA. L, 8-11 L, 3-4 Mainieri IS mpions I Place W, 9-0 (7) W, 6-0 (7) W, 6-0 (7) W, 6-0 (7) W, 10-3 L, 8-11 W, 8-1 W, 8-1 W, 9-5 W, 3-2 L, 6-9 W, 4-0 L, 4-5 L, 4-5 W, 6-1 W, 12-5 W, 9-2
NCAA REGIONAL - BATON ROUGI 6/3 Utah Valley 6/5 Rice 6/6 Rice 6/7 Rice NCAA SUPER REGIONAL - BATON 6/11 Coastal Carolina 6/12 Coastal Carolina 2017 (52-20) • Coach Paul SEC Champions SEC Champions SEC Champions SEC Champions SEC Champions NCAA Regional Champions NCAA Regional Champions NCAA Super Regional Char College World Series - 2nd 2/18 Army (DH) 2/19 Army (DH) 2/19 Air Force 2/21 at New Orleans 2/22 Hofstra 2/24 Maryland 2/25 Maryland 2/26 Maryland 2/28 Nicholls 3/3 TCU % 3/4 Baylor % 3/5 Texas Tech % 3/8 at McNeese State 3/10 Wichita State 3/12 Wichita State	E, LA. W, 7-1 W, 4-2 L, 6-10 W, 5-2 I ROUGE, LA. L, 8-11 L, 3-4 Mainieri IS mpions I Place W, 9-0 (7) W, 6-0 (7) W, 6-0 (7) W, 6-0 (7) W, 10-3 L, 8-11 W, 8-1 W, 8-1 W, 9-5 W, 3-2 L, 6-9 W, 4-0 L, 4-5 L, 4-5 W, 6-1 W, 12-5 W, 9-2
NCAA REGIONAL - BATON ROUGI 6/3 Utah Valley 6/5 Rice 6/6 Rice 6/7 Rice NCAA SUPER REGIONAL - BATON 6/11 Coastal Carolina 6/12 Coastal Carolina 2017 (52-20) • Coach Paul SEC Champions SEC Champions SEC Champions SEC Champions SEC Champions NCAA Regional Champions NCAA Regional Champions NCAA Regional Champions NCAA Super Regional Char College World Series - 2nd 2/18 Army (DH) 2/19 Air Force 2/21 at New Orleans 2/22 Hofstra 2/24 Maryland 2/25 Maryland 2/26 Maryland 2/28 Nicholls 3/3 TCU % 3/4 Baylor % 3/5 Texas Tech % 3/8 at McNeese State 3/10 Wichita State 3/12 Wichita State 3/12 Wichita State 3/14 Louisiana College	E, LA. W, 7-1 W, 4-2 L, 6-10 W, 5-2 I ROUGE, LA. L, 8-11 L, 3-4 Mainieri IS npions I Place W, 9-0 (7) W, 6-0 (7) W, 6-0 (7) W, 6-0 (7) W, 6-1 W, 8-1 W, 8-1 W, 8-1 W, 8-1 W, 6-1 W, 9-5 W, 3-2 L, 6-9 W, 4-0 L, 4-5 L, 4-5 W, 6-1 W, 12-5 W, 9-2 W, 13-0
NCAA REGIONAL - BATON ROUGI 6/3 Utah Valley 6/5 Rice 6/6 Rice 6/7 Rice NCAA SUPER REGIONAL - BATON 6/11 Coastal Carolina 6/12 Coastal Carolina 2017 (52-20) • Coach Paul SEC Champions SEC Champions SEC Champions SEC Champions SEC Champions NCAA Regional Champions NCAA Regional Champions NCAA Regional Champions NCAA Super Regional Char College World Series - 2nd 2/18 Army (DH) 2/19 Air Force 2/21 at New Orleans 2/22 Hofstra 2/24 Maryland 2/25 Maryland 2/26 Maryland 2/26 Maryland 2/28 Nicholls 3/3 TCU % 3/4 Baylor % 3/5 Texas Tech % 3/8 at McNeese State 3/10 Wichita State 3/11 Wichita State 3/12 Wichita State 3/14 Louisiana College 3/15 New Orleans	E, LA. W, 7-1 W, 4-2 L, 6-10 W, 5-2 H ROUGE, LA. L, 8-11 L, 3-4 Mainieri IS Mpions I Place W, 9-0 (7) W, 6-0 (7) W, 6-0 (7) W, 6-0 (7) W, 6-0 (7) W, 6-1 W, 10-3 L, 8-11 W, 8-1 W, 8-1 E, 8-11 W, 8-1 W, 6-1 W, 10-3 L, 8-11 W, 8-1 W, 6-1 W, 10-3 L, 8-11 W, 8-1 W, 6-1 W, 10-3 L, 8-11 W, 8-1 W, 8-2 W, 9-5 W, 9-5 W, 9-5 W, 9-2 W, 9-3 W, 9-2 W, 9-2 W, 9-2 W, 9-2 W, 9-3 W, 9-2 W, 9-2 W, 9-2 W, 9-3 W, 9-2 W, 9-2 W, 9-2 W, 9-3 W, 9-2 W, 9-2 W, 9-3 W, 9-2 W, 9-3 W, 9-2 W, 9-2 W, 9-3 W, 9-2 W, 9-3 W, 9-2 W, 9-3 W, 9-2 W, 9-2 W, 9-3 W, 9-2 W, 9-3 W, 9-2 W, 9-3 W, 9-2 W, 9-3 W, 9-2 W, 9-3 W, 9-2 W, 9-3 W, 9-4 W, 9-5 W, 9-2 W, 9-7 W,
NCAA REGIONAL - BATON ROUGI 6/3 Utah Valley 6/5 Rice 6/6 Rice 6/7 Rice NCAA SUPER REGIONAL - BATON 6/11 Coastal Carolina 6/12 Coastal Carolina 2017 (52-20) • Coach Paul SEC Champions SEC Champions SEC Champions SEC Champions SEC Champions NCAA Regional Champions NCAA Regional Champions NCAA Regional Champions NCAA Super Regional Char College World Series - 2nd 2/18 Army (DH) 2/19 Air Force 2/21 at New Orleans 2/22 Hofstra 2/24 Maryland 2/25 Maryland 2/26 Maryland 2/28 Nicholls 3/3 TCU % 3/4 Baylor % 3/5 Texas Tech % 3/8 at McNeese State 3/10 Wichita State 3/12 Wichita State 3/12 Wichita State 3/14 Louisiana College	E, LA. W, 7-1 W, 4-2 L, 6-10 W, 5-2 I ROUGE, LA. L, 8-11 L, 3-4 Mainieri IS npions I Place W, 9-0 (7) W, 6-0 (7) W, 6-0 (7) W, 6-0 (7) W, 6-1 W, 8-1 W, 8-1 W, 8-1 W, 8-1 W, 6-1 W, 9-5 W, 3-2 L, 6-9 W, 4-0 L, 4-5 L, 4-5 W, 6-1 W, 12-5 W, 9-2 W, 13-0
NCAA REGIONAL - BATON ROUGI 6/3 Utah Valley 6/5 Rice 6/6 Rice 6/7 Rice NCAA SUPER REGIONAL - BATON 6/11 Coastal Carolina 6/12 Coastal Carolina 2017 (52-20) • Coach Paul SEC Champions SEC Champions SEC Champions SEC Champions SEC Champions NCAA Regional Champions NCAA Regional Champions NCAA Regional Champions NCAA Super Regional Char College World Series - 2nd 2/18 Army (DH) 2/19 Air Force 2/21 at New Orleans 2/22 Hofstra 2/24 Maryland 2/25 Maryland 2/26 Maryland 2/26 Maryland 2/28 Nicholls 3/3 TCU % 3/4 Baylor % 3/5 Texas Tech % 3/8 at McNeese State 3/10 Wichita State 3/11 Wichita State 3/12 Wichita State 3/14 Louisiana College 3/15 New Orleans	E, LA. W, 7-1 W, 4-2 L, 6-10 W, 5-2 H ROUGE, LA. L, 8-11 L, 3-4 Mainieri IS Mpions I Place W, 9-0 (7) W, 6-0 (7) W, 6-0 (7) W, 6-0 (7) W, 6-0 (7) W, 6-1 W, 10-3 L, 8-11 W, 8-1 W, 8-1 E, 8-11 W, 8-1 W, 6-1 W, 10-3 L, 8-11 W, 8-1 W, 6-1 W, 10-3 L, 8-11 W, 8-1 W, 6-1 W, 10-3 L, 8-11 W, 8-1 W, 8-2 W, 9-5 W, 9-5 W, 9-5 W, 9-2 W, 9-3 W, 9-2 W, 9-2 W, 9-2 W, 9-2 W, 9-3 W, 9-2 W, 9-2 W, 9-2 W, 9-3 W, 9-2 W, 9-2 W, 9-2 W, 9-3 W, 9-2 W, 9-2 W, 9-3 W, 9-2 W, 9-3 W, 9-2 W, 9-2 W, 9-3 W, 9-2 W, 9-3 W, 9-2 W, 9-3 W, 9-2 W, 9-2 W, 9-3 W, 9-2 W, 9-3 W, 9-2 W, 9-3 W, 9-2 W, 9-3 W, 9-2 W, 9-3 W, 9-2 W, 9-3 W, 9-4 W, 9-5 W, 9-2 W, 9-7 W,
NCAA REGIONAL - BATON ROUGI 6/3 Utah Valley 6/5 Rice 6/6 Rice 6/7 Rice NCAA SUPER REGIONAL - BATON 6/11 Coastal Carolina 6/12 Coastal Carolina 6/12 Coastal Carolina 2017 (52-20) • Coach Paul SEC Champions SEC Tournament Champions NCAA Regional Champions NCAA Regional Champions NCAA Super Regional Char College World Series - 2nd 2/18 Army (DH) 2/19 Air Force 2/21 at New Orleans 2/22 Hofstra 2/22 Hofstra 2/24 Maryland 2/25 Maryland 2/26 Maryland 2/28 Nicholls 3/3 TCU % 3/4 Baylor % 3/5 Texas Tech % 3/8 at McNeese State 3/10 Wichita State 3/11 Wichita State 3/11 Wichita State 3/12 Wichita State 3/11 Wichita State 3/11 Wichita State 3/12 Wichita State 3/12 Wichita State 3/17 Georgia 3/18 Georgia	E, LA. W, 7-1 W, 4-2 L, 6-10 W, 5-2 H ROUGE, LA. L, 8-11 L, 3-4 Mainieri IS Mainieri NS IPlace W, 9-0 (7) W, 6-0 (7) W, 6-0 (7) W, 6-0 (7) W, 6-0 (7) W, 6-1 W, 8-1 W, 8-1 W, 8-1 W, 8-1 U, 8-11 W, 8-1 H W, 6-1 W, 9-5 W, 3-2 L, 6-9 W, 4-0 L, 4-5 L, 4-5 W, 6-1 W, 12-5 W, 9-2 W, 13-0 L, 4-7 (15) W, 22-9 W, 5-1
NCAA REGIONAL - BATON ROUGI 6/3 Utah Valley 6/5 Rice 6/6 Rice 6/7 Rice NCAA SUPER REGIONAL - BATON 6/11 Coastal Carolina 6/12 Coastal Carolina 2017 (52-20) • Coach Paul SEC Champions SEC Tournament Champions NCAA Regional Champions NCAA Regional Champions NCAA Super Regional Char College World Series - 2nd 2/18 Army (DH) 2/19 Army (DH) 2/19 Army (DH) 2/19 Air Force 2/21 at New Orleans 2/22 Hofstra 2/24 Maryland 2/25 Maryland 2/26 Maryland 2/26 Maryland 2/28 Nicholls 3/3 TCU % 3/4 Baylor % 3/5 Texas Tech % 3/8 at McNeese State 3/10 Wichita State 3/11 Wichita State 3/11 Wichita State 3/12 Wichita State 3/11 Wichita State 3/11 Wichita State 3/12 Wichita State 3/11 Wichita State 3/12 Wichita State 3/17 Georgia	E, LA. W, 7-1 W, 4-2 L, 6-10 W, 5-2 H ROUGE, LA. L, 8-11 L, 3-4 Mainieri Is mpions I Place W, 9-0 (7) W, 6-0 (7) W, 6-0 (7) W, 6-0 (7) W, 6-0 (7) W, 6-1 W, 10-3 L, 8-11 W, 8-1 W, 8-1 E, 8-11 W, 8-1 W, 10-3 L, 8-11 W, 8-1 W, 10-3 L, 8-11 W, 10-3 L, 4-5 W, 9-2 W, 13-0 L, 4-7 (15) W, 22-9

All-I	ime ke	su	Iτs
3/24 at Florida		L,	0-1
3/25 at Florida			1-8
3/26 at Florida		W, 1	0-6
3/28 Tulane		L,	6-7
3/30 Texas A&M		L,	0-4
3/31 Texas A&M		W,	7-4
4/1 Texas A&M		L,	3-4
4/4 Grambling		W, 1	3-2
4/7 at Arkansas		L,	3-9
4/8 at Arkansas		W, 1	0-8
4/9 at Arkansas		W,	2-0
4/11 UL-Lafayette #		W,	3-2
4/13 Ole Miss		W, 1	5-2
4/14 Ole Miss		L,	1-4
4/15 Ole Miss			3-2
4/18 Lamar		W, 1	0-4
4/21 at Kentucky (DH)		L, 5	5-12
4/21 at Kentucky (DH)		W,	4-3
4/23 at Kentucky		L, 2	2-10
4/25 at Tulane		L,	6-9
4/27 at Alabama		W,	8-2
4/28 at Alabama		W,	7-4
4/29 at Alabama	W	, 4-3	(11)
5/5 South Carolina		L,	2-3
5/6 South Carolina		W,	5-2
5/7 South Carolina	W	, 7-6	
5/9 South Alabama			6-7
5/11 Auburn			4-0
5/12 Auburn			5-3
5/13 Auburn			9-1
5/16 Northwestern Sta			9-3
5/18 at Mississippi Sta 5/19 at Mississippi Sta		W, 1	3-1
5/20 at Mississippi Sta		W, 1	
SEC TOURNAMENT - HO			
5/24 Missouri	/ EN, AEA.	W, 1	0-3
5/25 Kentucky	W	, 10-0	
5/27 South Carolina		, 11-0	
5/28 Arkansas			4-2
NCAA REGIONAL - BATO	N ROUGE, LA.	,	
6/2 Texas Southern		W, 1	5-7
6/3 Southeastern La.		W, 1	1-6
6/4 Rice		W,	5-0
NCAA SUPER REGIONAL	- BATON ROUG		
6/10 Mississippi State		W,	4-3
6/11 Mississippi State		W, 1	4-4
COLLEGE WORLD SERIES	5 – OMAHA, NEI	3.	
6/17 Florida State		W,	5-4
6/19 Oregon State			-13
6/21 Florida State			7-4
6/23 Oregon State			3-1
6/24 Oregon State			6-1
6/26 Florida 6/27 Florida			3-4
	(Houston To		1-6
% - at Minute Maid Par # - at Zephyr Field (Met		(dS)	
m - at Zepityi Fletu (Me	an IC, Ld./		



## **LSU Board of Supervisors**



**Ronald R. Anderson** Baton Rouge, La. Member-at-Large



**Glenn J. Armentor** Lafayette, La. District 3



**Scott Ballard** Covington, La. District 1 Past Chair



Lee Mallett lowa, La. Member-at-Large



**R. Blake Chatelain** Alexandria, La. District 5



Rolfe McCollister Jr. Baton Rouge, La. District 6



**Ann D. Duplessis** New Orleans, La. District 2



**Jim McCrery** Shreveport, La. District 4



**Robert Yarborough** Baton Rouge, La. District 6



**Stanley J. Jacobs** New Orleans, La. District 1



Lauren Johnson Eunice, La. Student Member





**J. Stephen Perry** New Orleans, La. Member-at-Large Chair



Mary L. Werner Lake Charles, La. District 3











James W. Moore Jr. Monroe, La. District 5

## Dr. F. King Alexander

#### PRESIDENT, LSU

Dr. F. King Alexander is the President of Louisiana State University, which enrolls more than 45,000 students and includes institutions across Louisiana. He began at LSU on June 24, 2013. During his tenure as president, the university has seen consecutive record-breaking graduating classes in terms of both size and diversity and enrollment growth across all campuses.

Prior to this appointment, Dr. Alexander was president of California State University, Long Beach (2005-2013) one of the nation's largest public universities.

During his more than seven-year tenure at California State University, Long Beach, Dr. Alexander was twice named the California State University Student Association (CSSA) "President of the Year," which represents all 23 California State Universities and its more than 440,000 students.

Prior to becoming president of California State University, Long Beach, Dr. Alexander was president of Murray State University in Kentucky (2001-05) and was a faculty member at the University of Illinois, Champaign-Urbana, where he was the director of the graduate higher education program.

A Kentucky native who grew up in north Florida, Dr. Alexander received his Ph.D. from the University of Wisconsin-Madison in higher education administration with a focus on finance and educational policy analysis, and a Master of Science degree in comparative educational studies from the University of Oxford in Oxford, England.

As a teacher and administrator, Dr. Alexander has received many honors, including the University of Wisconsin-Madison School of Education Alumni Achievement Award (2002) and has research university faculty affiliations at the University of Wisconsin-Madison Center for the Study of Postsecondary Education (WISCAPE) and Cornell University Higher Education Research Institute (CHERI).

Dr. Alexander also has been asked to represent public higher education colleges and universities on numerous occasions to the United State Congress on issues of college affordability, student indebtedness, and institutional



efficiency and effectiveness in efforts to address many of the growing challenges facing American higher education. He has testified before the Senate Committee on Health, Education, Labor & Pensions (HELP), the U.S. Commission on Civil Rights, and the Advisory Committee on Student Financial Assistance, to name a few. Due to his national recognition and involvement in higher education issues, Dr. Alexander has served on numerous U.S. higher education and statewide organizational leadership boards, and remains very active in policy and planning discussions.

Dr. Alexander and his wife, Shenette, have three children: Kylie, Savannah and Madison.



## **Dr. Bill Demastes**

#### FACULTY ATHLETICS REPRESENTATIVE

Dr. Bill Demastes, a professor of English at LSU, is in his sixth year as Faculty Athletics Representative. Dr. Demastes earned his Ph.D. in English in 1986 from the University of Wisconsin-Madison with a Field of Study of Drama as Genre and a specialization in 20th-Century American and British Drama. He earned his masters in English in June 1979 from the University of Georgia in Athens, where he specialized in 19th-Century American Literature.

At LSU, he served as Associate Dean of the College of Arts and Sciences from 2001-04 and Director of Undergraduate Studies for the Department of English from 1999-2001 and 2010-11. He has also served as Associate Chair of the Department of English (1998-99); Director of the Master of Arts in Liberal Arts Program (1996-04); and Director of Graduate Studies in the Department of English (1992-94; 2005-06).

He was honored with the LSU Alumni Association Faculty Excellence Award in 2000, and in 2002 he won the LSU Distinguished Faculty Award. He was named in 2009 an LSU Rainmaker, which is given to the top 100 LSU Faculty. In 2010 and 2013 he received the Tiger Athletic Foundation Undergraduate Teaching Award, and in the summer of 2011, he was named the Harry Ransom Summer Fellowship recipient by the University of Texas.

2018 BASEBALL OFFICIAL YEARBOOK



The Tigers accepted the 2017 SEC Tournament trophy from commissioner Greg Sankey following the title game.



## The Southeastern Conference setting the standard for intercollegiate athletics in baseball

The Southeastern Conference, with its storied 84-year history of athletic achievements and academic excellence, has built perhaps the greatest tradition of intercollegiate competition in

baseball of any league in the country since its inception in 1933.

An SEC squad has now appeared in the College World Series 32 of the last 33 years, including appearances by 18 teams in the last seven years. Eight SEC teams were selected for NCAA Regional play with six advancing to NCAA Super Regionals.

The SEC has now sent 58 teams to the College World Series since 1990. That has been accomplished despite no SEC teams making the field in 1992. LSU has been to Omaha 15 times in that stretch, Florida 11 times, South Carolina six times, Georgia and Mississippi State five times, Arkansas four times, while Alabama, Tennessee and Vanderbilt have been three times each, and Auburn twice. Texas A&M made its first appearance as a member of the Southeastern Conference.

Following the 2017 CWS Championship Series, SEC teams have won 11 of the last 28 national championships, with LSU winning six (1991, 1993, 1996, 1997, 2000, 2009), South Carolina winning two (2010, 2011), Vanderbilt taking home the title in 2014, Georgia claiming the 1990 title and Florida in 2017.

The SEC has finished runner up 10 times in that span: 1997, 2002, 2005, 2008, 2011, 2012, 2013, 2014, 2015 and 2017.

The SEC has played 61 games in the "Final Four" of the College World Series since 1990. Only six times, 1992, 1994, 2003, 2006, 2007 and 2016 has the SEC failed to get a team to the "Final Four" of the CWS.

Total home attendance for all 14 SEC teams passed the two million mark for the seventh consecutive season. The top five national attendance leaders were all from the SEC (LSU, Ole Miss, Mississippi State, Arkansas and South Carolina).

Total attendance for the 2017 SEC Tournament was 127,479. The event has become the Birmingham metro's highest attended sporting event annually, second in the state only to NASCAR races at Talladega. Birmingham Magazine named it the top sporting event annually in the Birmingham area.

The entire SEC Baseball Tournament was broadcast live on national television for the third consecutive year.

## Notes

• The 2017 College World Series final between Florida and LSU marked the third time that the College World Series final has included two SEC teams.

• This was the fifth All-SEC national title matchup since 2011. South Carolina and Mississippi State met earlier in 2017 in the women's basketball national championship game, and other All-SEC finals include Alabama and Florida in softball (2014), Florida and South Carolina in baseball (2011) and Alabama and LSU in football (2011). • The All-SEC final in the College World Series brought the SEC's national championship tally in 2016-17 to six. Other national champions this year included Texas A&M (Men's Indoor Track and Field, Equestrian), South Carolina (Women's Basketball) and Florida (Women's Tennis, Men's Outdoor Track and Field).

• The SEC tied its own national record with six teams in the NCAA Super Regionals. Six teams from the SEC also advanced to Super Regionals in 2004. No other conference had more than three representatives in the Super Regionals. • The SEC led all conferences with its eight selections to the NCAA Baseball Tournament.

 Four SEC schools were selected as NCAA Regional host sites, and two
 Florida and LSU - earned national seeds.

 Florida and LSU claimed a share of the SEC regular season title, while LSU won the SEC Tournament title. •A total of 11 SEC student-athletes were selected on the first day of the Major League Baseball Draft. Eight were selected in the first round/competitive balance round A, including four in the top-18.

<u>F</u>

#### **Tiger Baseball Alumni**



Nine LSU Major Leaguers participated in the festivities for the 2017 First Pitch Banquet.



LSU All-American Ben McDonald was the keynote speaker at the 2014 LSU Baseball First Pitch Banquet.



Two-time World Series champion Ryan Theriot was the keynote speaker at the 2013 LSU Baseball First Pitch Banquet.



## **Tiger Baseball Alumni**

LSU Baseball Alumni are former players, coaches, trainers and equipment managers who organize functions to benefit the LSU Baseball program.

LSU acknowledges the rich tradition of values in its baseball program. LSU Baseball Alumni seek to pass along to future students and athletes the sense of community, the sense of family, the element of teamwork and the camaraderie learned as members of the LSU Baseball program, and to further commit to Louisiana State University their loyalty and appreciation.

The baseball program welcomes its former players back to the LSU campus each fall for the annual Alumni Golf Tournament.

LSU frequently holds reunions during the baseball

season to recognize its past championship teams. Most recently, LSU in 2017 honored its 1997 club and

celebrated the 20th anniversary of its CWS title.

Alumni also participate as keynote speakers at the annual First Pitch Banquet, an event held each January that signals the beginning of the Tigers' baseball season.

#### The "L" Club

The LSU National L Club is an organization formed to support former varsity athletes, athletic trainers, equipment managers, and cheerleaders. It provides the opportunity for letter winners to maintain relationships across different sports, generations, and geographical locations, and allows them to remain actively involved in LSU Alumni Games have featured several former Tigers that are active in pro baseball.

#### Tiger Athletics.

LSU invites all former members of the baseball family who have not joined in to reconnect with the LSU National L Club. The L Club supports the Athletic Department, acts as a liaison between former athletes and the Athletic Department, and encourages lifelong participation with LSU Athletics for all varsity letter winners by promoting the proud tradition of being a varsity letter winner.

For more information on the L Club, contact Kristen Cain at the LSU Athletics Administration Building, Baton Rouge, La. 70803 or by calling 225-578-7147. Her email is kristencain@lsu.edu.



2018 BASEBALL OFFICIAL YEARBOOK

1961 Baseball Reunion





191

#### LSU Baseball Coaches Committee



The LSU Baseball Coaches Committee is proud to be a part of the Tiger Baseball Program. The group is comprised of men and women who have joined together to support LSU Baseball. Coaches Committee funds have assisted the baseball program in purchasing equipment and upgrading facilities. Three different membership levels give fans an opportunity to be closely involved with the success of LSU Baseball. For information on joining the Coaches Committee, call the LSU Baseball office at (225) 578-4148.

#### Gold Level

Tim Toler

Benedict Wealth Mgt, c/o Carl W. Benedict LUBA Worker's Comp, c/o Keith Kimble Musco Sports Lighting,c/o Randy Albarez Dennis & Rachel Aucoin John Bahlinger Barry O. Blumberg Sandra Bruno, M.D. Ivan & Jennifer Cabrera Dennis Carriere & Jan Benanti Dr. Charles & Donna Carville Jr. Samuel Carville Ed Caswell II Dr. Joe Cefalu Nicholas Cefalu, Jr. MD Howard & Rosie Chaney Salvadore Christina, Jr. Joe Clements Sharon Corkern Douglas J. Daly Travis & Rene David

Gerald Eggert Stephen Erwin Dane Falgout R&A Oyster Co., c/o Rodney Fox Jimmy & Trina Glaser Larry Graham J.W. "Billy" Guitreau Janice Guitreau **Charles & Joanne Harvey** Stephen Hendry IOS, Inc./Environ Resources, c/o Earl Landry Scott Jones Phillip S. Juban Reuben J. Klibert, Jr. Rodney & Jennifer Landry Cammie A. Lapenas Wayne & Diane Leader Beau Leitner, c/o Doyle Electric Inc. Bob Leitner, c/o Doyle Electric Inc. Oscar LeJeune Flo Magee

Ron Mahmoodian **Richard Manship** Frank E. Maxwell Bayou Apparel, c/o Dan McNamara Chris & Terri Nelson Jay Noel Steve O'Brien Sports Production of LA c/o Joey Odom Lee Oncale Tom Parsons **Bob Pearson** Jason Ramezan F Claire Record **David Roberts** Babette Schexnailder Chad Scott Jon Seger Westley J. St. Pierre Johnny Suchy David Thornton Geary & Estrid Vance



#### **Purple Level**

Randy Aucoin Chester R. Cedars Keith R. Gibson, MD James Nugent Michael & Kelley Olinde Thompson's Alignment Center

Hall of Fame manager Tommy Lasorda served as the keynote speaker for the 2008 LSU Baseball First Pitch Banquet, a fund-raising event sponsored by the Coaches Committee. Lasorda (middle) was presented with an LSU baseball jersey by coach Paul Mainieri (right) and former coach Skip Bertman (left).

Mike & Kim Kirley

**Pinstripe Level** 

Don Allison Deborah E. Anderson Dr. Jack Andonie Albert I. Bellott Keith & Beleta Bischoff Bryce B. Blades Kevin & Doris Bland Tyrrell Bordelon Daniel & Molly Boyd Steve Bradshaw Todd Brady Thomas A. Breaux Wayne J. Breaux Joseph R. Britt Kelly Kee Broussard Paul & Vicki Brown Hugh W. Buckingham Adeline Caillet Ann and Pressley Campbell Harold & Jeanette Canchola John Cancienne Phillip A. Cancilleri, D.V.M. Ken Carpenter Jean & Claire Chachere O'Neal & Janet Chighizola Colby Cook Danny A. Daniel Danny A. Daniel, Jr. Peter Davis Callen Dempster Phil Detlefs Brian Dryden Cliff & Lisa Dufour Charles V Duncan Mark W. Dupree Brian Dyess Edwin A. Ellinghausen, III Suzanne P. Elmer Tony Ezernack Brian & Leslie Falgoust Lester B. Falgoust Dan Faulk Robert E. Feldman, M.D. Bruce Frank Jeanne Fisher Lucy Garrison Glynn Guarisco Carlos & Bella Guidry Chris, Sherry & Max Guillot B.G. Buddy Hair Bruce Hammatt Anita & Richard Haywood Albert L. Hermann Vic Howell Charles Istre Maurice & Kay Keen

Donna Kunstler Henry Lacinak Hal Lancon, Jr. Herbert Landry John Langlois June Lavergne Michael Lee Richard Lipsey Angelique Litsey Ed Lowry Euil (Marty) Luther Ralph Maxwell, MD Carol Steele McDugle

IJ

#### LSU Baseball Coaches Committee

### **Pinstripe Level (continued)**

Bruce B McKeithen Paul Mire Melancon, Jr. Andrew & Mary Messina A. Thomas Montagnino, Jr. Leah C. Moore Wesley Moore Dr. Robert J. Muller Chrystal N. Musgrove Carl & Jean Nayden Greg & Harriette Newman Karen Nolan Mike Odom **Richard Olano** Patti Oufnac Terry Passman Kent Peltier Eric Oliver Person Gwen Pine Sharon Pol Sam M Poole

Lionel Porta Loyson Porta Eddie Pullaro Frank Ragsdale John Rahm Sam & Karen Raney **Rick Riener** Clay Runfalo Joyce Russo Gerard Ruth Janice & Ken Sandberg Henry Schneider, Jr. AC & Celeste Scott Carolyn Selig Jimmy T. Sessions **Cathy Sherburne** Joseph G. Simmons Dr. Chip Simon **Carlton Smith** Sharon Smith


Brian J. Stagg **Charles Steele** Martha Stuckey **Richard & Linda Sturlese** Julie Swanson Leland W. Sykes Douglas W. Vass Malcolm Versaw **Dominic Vidrine** Dale & Helen Waguespack Jimmy Walker Robert E. Waltman Robert John White Jean and Will Wilcox Bobby & Barbara Williams Woody Wilson G. Earl & Susan Yeomans

Alumni Level

Collin Andrews Ryan Babin Bruce Baudier Brittany Ernest Tiffany Mathis Pop Neumann Ronnie Rantz

#### Junior Level

Hart Boyd Holden Dryden River Hutchison Rowan Hutchison



Coaches Committee funds help the LSU Baseball program enjoy the nation's best facilities, including the indoor hitting complex at Alex Box Stadium.



ESPN analyst Kyle Peterson was the keynote speaker at the 2015 First Pitch Banquet.



ESPN interviewer and Las Vegas personality Roy Firestone performed his sports-oriented variety show as part of a fund-raiser sponsored by the Coaches Committee on December 11, 1998.

**J**SJ



Located on the ground level, third-base side of Alex Box Stadium, the Wally Pontiff Jr. Baseball Hall of Fame opened on January 31, 2013. The facility celebrates the glorious history of LSU Baseball and contains numerous artifacts, including the Tigers' National Championship rings and trophies, vintage uniforms and Major League memorabilia.

The facility is named in memory of Wally Pontiff Jr., a two-time all-SEC selection at LSU who died due to heart complications on July 24, 2002 at the age

of 21. Pontiff was a three-year starter for the Tigers from 2000 through 2002 at third base and DH, and he helped lead LSU to the 2000 national championship. Pontiff, the MVP of the 2000 SEC Tournament, was also a two-time member of the SEC Academic Honor Roll, and he was a member of the 2002 District VI academic all-America baseball team with a 3.25 GPA in biological sciences.

The Wally Pontiff Jr. Baseball Hall of Fame is open to fans before and during LSU home baseball games in Alex Box Stadium.



## Elite Student-Athletes



#### **Mikiah Brisco Track and Field**

Junior Mikiah Brisco took down Oregon's heavily-favored Deajah Stevens on her home track at Hayward Field for the title of NCAA Champion in the women's 100-meter dash as she capped a brilliant 2017 season with a personal-best time of 10.96 seconds in the national final. Brisco, an eight-time All-American in her LSU career, became the seventh Lady Tiger in history and the first in nine years to win the NCAA 100-meter title in Eugene last June. Brisco was also the leadoff leg of LSU's collegiate-recordsetting 4x100-meter relay team in 2017 as she teamed with Kortnei Johnson, Jada Martin and Aleia Hobbs for the fastest time in NCAA history at 42.12 for their seasonal best.



#### **Juan Celaya-Hernandez Swimming and Diving**

In just his first year on campus, Juan Celaya-Hernandez posted one of the most impressive seasons in LSU diving history, shattering all three school records on both springboards and platform at the SEC Championships. Celaya-Hernandez was crowned SEC champion on platform and also picked up two silver medals on one and three-meter. At the NCAA Championships, Celaya-Hernandez received All-America honors, earning first-team recognition on three-meter following a third-place finish and honorable mention accolades on onemeter, placing ninth overall in the nation. A native of Mexico, Celaya-Hernandez was also selected as the SEC Freshman Diver of the Year and made the All-Freshman squad.



#### Sam Burns Golf

An in-state product from Shreveport, Louisiana, Sam Burns enjoyed the most prolific season by an LSU golfer in program history in 2016-17 as he ended his sophomore campaign as the NCAA Division I Jack Nicklaus National Player of the Year as the No. 1 player in college golf. Burns claimed four tournament titles and earned 14 top-10 finishes en route to being named a PING First-Team All-American and the SEC Player of the Year in 2017 while smashing LSU's single-season scoring record with a 70.05 scoring average in his 15 appearances. He was the catalyst in the Tigers taking home a fourth-straight top-10 team finish at the NCAA Division I Men's Golf Championships with a ninth-place finish last spring.



#### **Jade Lewis**

Tennis

Freshman Jade Lewis was named an ITA Singles All-American and compiled a 17-7 singles record as LSU's court one player with 11 wins over ranked opponents. She earned the highest-ranked win by a freshman in school history over No. 4 Astra Sharma of Vanderbilt and clinched the highest-ranked win in program history over No. 5 Auburn by defeating No. 29 Alizee Michaud in straight sets. Lewis was named to the All-SEC Freshman Team and First Team All-SEC as well as SEC Co-Freshman of the Year. Lewis also received Rookie of the Year and Player to Watch honors from the Intercollegiate Tennis Association.

#### **47 National Team Championships**

Baseball (6)	1991, 1993, 1996, 1997, 2000,
	2009
Men's Basketball (1)	1935
Boxing (1)	1949
Football (3)	1958, 2003, 2007
Men's Golf (5)	1940, 1942, 1947, 1955, 2015
Men's Indoor Track (2)	2001, 2004
Women's Indoor Track (11)	1987, 1989, 1991, 1993, 1994,
	1995, 1996, 1997, 2002, 2003,
	2004
Men's Outdoor Track (4)	1933, 1989, 1990, 2002
Women's Outdoor Track (14)	1987, 1988, 1989, 1990, 1991,
	1992, 1993, 1994, 1995, 1996,
	1997, 2000, 2003, 2008
134 SEC Team Ch	ampionships
Baseball (17)	1939, 1943, 1946, 1961, 1975,

Baseball (17)	1939, 1943, 1946, 1961, 1975, 1986, 1990, 1991, 1992, 1993, 1996, 1997, 2003, 2009, 2012, 2015, 2017
Men's Basketball (10)	1935, 1953, 1954, 1979, 1981, 1985, 1991, 2000, 2006, 2009
Women's Basketball (3)	2005, 2006, 2008
Boxing (4) *	1935, 1938, 1939, 1940
Football (11)	1935, 1936, 1958, 1961, 1970, 1986, 1988, 2001, 2003, 2007, 2011
Men's Golf (16)	1937, 1938, 1939, 1940, 1942, 1946, 1947, 1948, 1953, 1954, 1960, 1966, 1967, 1986, 1987, 2015
Women's Golf (1)	1992
Gymnastics (2)	1981, 2017
Softball (5)	1999, 2000, 2001, 2002, 2004
Men's Swimming & Diving (1)	1988
Men's Tennis (4)	1976, 1985, 1998, 1999
Men's Indoor Track (4)	1957, 1963, 1989, 1990
Women's Indoor Track (12)	1985, 1987, 1988, 1989, 1991, 1993, 1995, 1996, 1998, 1999, 2008, 2011
Men's Outdoor Track (22)	1933, 1934, 1935, 1936, 1938, 1939, 1940, 1941, 1942, 1943, 1946, 1947, 1948, 1951, 1957, 1958, 1959, 1960, 1963, 1988, 1989, 1990
Women's Outdoor Track (13)	1985, 1987, 1988, 1989, 1990, 1991, 1993, 1996, 2007, 2008 2010, 2011, 2012
Volleyball (5)	1986, 1989, 1990, 1991, 2009
Wrestling (4) *	1970, 1971, 1978, 1979
* discontinued sports	

#### **Top 20 Director's Cup Finishes 11** of the Last 12 Years

LSU has garnered a top-20 finish in the Learfield Sports Director's Cup standings in 11 of the last 12 years.



2005-06	20th
2006-07	17th
2007-08	8th
2008-09	9th
2009-10	19th
2010-11	19th
2011-12	13th
2012-13	19th
2013-14	24th
2014-15	15th
2015-16	19th
2016-17	18th



## Joe Alleva

LSU Vice Chancellor/Director of Athletics

Joe Alleva continues to bring unprecedented national recognition to LSU as Vice Chancellor and Director of Athletics, overseeing historic growth of one of the most recognized brands in all of sports. Under his leadership, LSU has one of the country's premier programs with tremendous academics and athletics success. Now in his 10th year at LSU, Alleva remains dedicated to overall excellence and providing the resources necessary for student-athletes to excel in competition, in the classroom and in the community.

Alleva's strategic plan involves an unwavering investment in the future of LSU Athletics that will benefit the university for generations and create an enduring, impactful environment for student-athletes that contains the best in facilities, academic support and coaching staffs.

Alleva has expertly managed the department's finances and operations, making LSU one of the nation's top 10 programs in terms of revenue, profit, ticket sales and investment into its studentathletes and athletic endeavors. He joined the LSU family on April 4, 2008, and he was named vice chancellor in August of 2009, marking the first time in school history that the director of athletics has also held a vice chancellor position.

In the spring of 2016, he completed a five-year term on the prestigious NCAA Men's Basketball Committee, an appointment that affirmed his reputation as one of the most respected athletic administrators in the country. Alleva has been appointed to numerous national committees, including the Football Bowl Certification Committee, the NCAA Division I Championships/Competition Cabinet and several Southeastern Conference and Atlantic Coast Conference committees.

Upon his arrival at LSU, Alleva made an immediate impact with a strategic master plan for the LSU athletics program -- "LSU: Defined by Excellence" -- to confirm the advancement and future of LSU Athletics as an exemplary enterprise. The central mission of the plan is to create an

n

196



environment for student-athletes to reach their ultimate potential, prepare them to be champions in life and to set goals and values for the entire athletics program.

In the classroom, a total of 89 proud Tigers received their degrees from the university last year. LSU's Graduation Success Rate as reported by the NCAA remains at an all-time high with a score of 88, four points higher than the national average. Alleva's ardent dedication to academics ensures that the Cox Communications Academic Center for Student-Athletes is a first-class facility that cultivates success and the development of life skills.

The implementation under Alleva's direction of the "Geaux Givers" community outreach program fosters a relationship between the local citizens and LSU student-athletes. The Tigers in 2016-17 logged 7,048 hours in community service work across 21 sports. They played an integral role in assisting victims of the devastating flood that struck the Baton Rouge area in August 2016, helping to provide relief, rebuilding and rebirth for the community.

He has also bolstered the L-Club program to connect with former student-athletes, and he instituted the thriving "Project Graduation" plan in which former student-athletes return to LSU to earn their degrees.

On the field of play, his tenure has been distinguished by a number of significant achievements, including four 10-win seasons and 86 total victories by the football team. The Tigers have played in a bowl game in each of his nine gridiron seasons, and LSU has finished in the Top 20 seven times in that period. LSU under Alleva's leadership has claimed the 2009 baseball national championship and four College World Series berths, the 2015 men's golf national championship, two women's basketball Sweet 16 appearances, five gymnastics Super Six berths, four softball College World Series appearances and 18 NCAA Top 5 finishes indoors and outdoors by the men's and women's track and field teams.

The Tigers in the past nine seasons have earned 42 individual NCAA championships in the sports of men's and women's track and field, gymnastics, men's golf and women's golf. LSU has captured 16 Southeastern Conference team championships, and the Tigers have won 115 individual SEC titles during Alleva's term.

LSU enjoyed another banner year in 2016-17, as the school produced four Top 5 NCAA finishes and earned an outstanding No. 18 national ranking in the annual Learfield Directors' Cup, which measures the overall strength of collegiate athletic programs. Fourteen LSU teams competed in an NCAA championship event, and the Tigers finished in the Top 10 in eight sports.

Alleva's vision keeps LSU among the nation's leaders in facilities, and he is devoted to enhancing the experiences of fans at each of the Fighting Tigers' venues. Tiger Stadium is currently undergoing a significant upgrade in its concessions and restroom facilities, and this summer the largest center-hung video board in college basketball was installed in the Pete Maravich Assembly Center. Last year, LSU unveiled two state-of-the-art venues – a Gymnastics Practice Facility and a Tennis Center featuring both indoor and outdoor courts – and construction is scheduled to begin this year on a Nutrition Center. An addition to the Football Operations Center's weight training area opened in August 2016, providing student-athletes with one of the finest strength and conditioning facilities in the world.

Under Alleva's direction, LSU in the fall of 2014 opened the expansion of the South End Zone of Tiger Stadium -- a project that added premium seating, general public seating and two state-of-the-art video boards -- continuing an effort to augment one of the most iconic venues in all of college sports. Since 2010, he has executed an aggressive campaign to preserve and enhance the appearance of Tiger Stadium that has included the installation of new windows, lighting systems, gating systems, and championship plazas.

Alleva supervised a major renovation to the University Club golf course that allows the LSU golf teams to play on one of the most challenging courses in the country. An overhaul of the LSU soccer facility has converted the stadium into fan-friendly venue, and the track and field program has received a new running surface in Bernie Moore Stadium and extensive renovations to its indoor facility.

An innovator with bold ideas that benefit Greater Baton Rouge, he was instrumental in the planning of Bayou Country Superfest, a threeday country music concert and festival held in Tiger Stadium from 2010 through 2016. The event attracted over 100,000 visitors each year and made a tremendous economic impact upon the community.

He became director of athletics at Duke in 1998 and his impressive tenure there propelled the university into the ranks of America's top all-around collegiate programs. Among his outstanding list of accomplishments includes the greatest 10-year period in Duke Athletics, winning more ACC and NCAA championships than in any other decade in school history.

Alleva, who earned his bachelor's degree in finance from Lehigh in 1975, was the quarterback of the football team and team captain in 1974. He also played on the baseball team and served as a graduate assistant football coach, earning an MBA in 1976.

While at Duke, he played a key role in the Durham, N.C. sports scene. He started Little League Baseball in Durham nearly 30 years ago, and also began the American Legion baseball program.

He is a member of the North Carolina American Legion Hall of Fame, Suffern High School Hall of Fame and the Rockland County Hall of Fame.

Alleva and his wife, Annie, have three children, J.D., Jeff, and Jenny, and four grandchildren.



#### Verge Ausberry Deputy Director of Athletics

A former LSU football standout, Verge Ausberry joined the athletics administrative staff in August 2001 as an Associate Athletics Director and was appointed to the position of Senior Associate Athletics Director in May 2006. He was named Deputy Director of Athletics in January 2015.

Ausberry supervises and is responsible for the LSU football and men's and women's track and field programs. He also oversees LSU's sports medicine and research, equipment staff, strength and conditioning staff, the video department, branding, life skills and alumni relations. Ausberry also assist the office of LSU President Dr

F King Alexander in external and governmental relations. Ausberry, a native of New Iberia, Louisiana, played inside linebacker for the Tigers, lettering in 1986-89. He was part of two SEC championship teams, led the Tigers in tackles in 1988 and 1989, and played in four bowl games.

He first served the athletic department in compliance and the highly regarded Academic Center for Student-Athletes. After leaving the Academic Center, he joined the staff of the Tiger Athletic Foundation. Ausberry has also managed corporate relations, marketing, game management, and operations for the LSU athletic department during his time on staff. Ausberry received his Bachelor of Science degree in education in May 1990, his Master of Education degree in May 1992 and his specialist in higher education administration in 2004. He is presently a doctoral candidate in higher education administration at LSU. He is married to the former Cheri Morial of New Orleans and the have two boys, Austin (13) and Jaiden (12).



#### **Bo Bahnsen**

Senior Associate AD/Compliance and Planning

Returning in 2009 to serve the department in the Compliance Office, Bahnsen is once again proving to be a very versatile member of the athletic department

Before moving back to Compliance, Bahnsen served the previous five years, in a valuable role as Associate Athletics Director for Internal Relations, overseeing the ticket office and all custome service operations.

Prior to December of 2003, Bahnsen's primary responsibility for the previous 14 years was to serve as LSU's NCAA compliance officer

Bahnsen served as manager of the LSU basketball team as an undergraduate at LSU. In 1982, he became the administrative assistant for the men's basketball team, where he worked for five years

In July 1987, he became administrative assistant to Athletics Director Joe Dean, overseeing the purchasing office and departmental travel operations until his promotion in 1989. In 1989, he was assigned his primary responsibility as NCAA compliance officer as assistant athletics director, and then was promoted to associate AD in 1996.

Bahnsen has been responsible for overseeing the successful implementation of LSU's Tradition Fund Program, a football-seating plan that requires contributions for the right to purchase approximately 45,000 seats in Tiger Stadium. In 2009, he helped organize the highly successful LSU celebration of the 100th anniversary of the Men's Basketball Program.

A native of Wharton, Texas, Bahnsen attended Wharton County Junior College for two vears before transferring to LSU in 1979. He earned his Bachelor of Science degree in physical education.

Bahnsen is married to the former Karen Mayson, a former LSU golfer and current head coach of the Lady Tigers golf program. The couple has two children, Darren and Devin



#### **Mark Ewing** Senior Associate AD/Business

Mark Ewing, a 33-year employee of Louisiana State University. is in his 17th year with the Athletics Department, and serves as the department's Senior Associate Athletics Director for Business and the department's Chief Financial Officer.

His duties as the department's Chief Financial Officer includes oversight of the departments over \$129 million budget, management of the athletic business office, oversight of all travel, human resources, and purchasing. He also supervises the Athletic

Ticket Office and serves as the liaison for concession operations. He is responsible for the department's financial forecasting and provides the financial information necessary for funding athletic construction and maintenance projects. He also serves as the department's administrator for men's and women's golf.

Ewing came to athletics from LSU's Office of Budget and Planning. He served as LSU's Budget Director overseeing the development and management of the university operating budget.

Ewing, who is a native of Pointe Coupee Parish, received a bachelor's degree in finance from LSU in 1978 and a master's degree in public administration from LSU in 1995. Ewing is married to the former Gail Ingram of Morgan City, Louisiana and they have three daughters, Andrea, Arleen and Molly Sue. He also has four granddaughters -- Ainsley Grace, Dorothy Claire and Evelyn McLain, Audrey Kay -- and two grandsons, Parker Ryan and Lucas



#### **Ronnie Haliburton**

Senior Associate AD/Athletic Facility Management A long-time member of the LSU community, Senior Associate Athletic Director for Operations and Facility Enhancements Ronnie Haliburton enters his 14th year with the Athletic Department. In his current role Haliburton oversees the day-to-day operations of the facilities and grounds and game and event management of the athletic department. He has led restoration efforts of Tiger Stadium, LSU's Cox Communications Academic Center for Student-Athletes and the Pete Maravich Assembly Center and is managing a multi-phase redevelopment of all restrooms inside Tiger Stadium to be completed

for the 2019 football season.

Prior to being elevated to his current position in February 2015, Haliburton served as Sr. Associate Athletic Director for Athletic Facility Management (2009-2015), Associate Athletics Director for Athletic Facility Management (2007-2009) and Director of Athletic Facility

Management (2003-2007).

Before working with athletics, Haliburton spent five years (1998-2003) as a manager with LSU's Facility Maintenance Department where he was responsible for the management of custodial operations, special event crews, and stock room inventory and equipment repairs.

Prior to his time with LSU's Facility Maintenance Department, Haliburton worked as a resident assistant in Broussard Hall athletic dormitory (1994) and as a student assistant strength coach with Athletics (1994-1995). He returned to Residential Life as a manager in 1996

before being named Coordinator of Residential Life later that year (1996-1998). A standout tight end for the LSU Football team for four seasons (1986-1989), Haliburton was a member of two Southeastern Conference championship teams. He went on to be selected in the sixth round (164th choice overall) of the 1990 National Football League Draft by the Denver

Broncos, for whom he played two seasons (1990-1991). Haliburton was born in New Orleans, and he grew up in Port Arthur, Texas. He currently

resides in Baton Rouge and has three daughters: Chantae' (24), Lauren (22) and Rohnny (17).

#### **Robert Munson** Senior Associate AD/External Affairs



Robert Munson is a Baton Rouge native and an 18-year veteran communications strategist who joined LSU athletics in September of 2017.

His duties include leading the athletic department's communications teams including sports information, marketing and promotions, creative and digital services and overseeing media productions.

In addition to his own strategy firm in Baton Rouge, Munson

previously served as Executive Director of Sports Operations for SSG Sports, a division of Sanderson Strategies Group in Washington DC for which he also served as a Senior Advisor. SSG Sports represents Major League Baseball, multiple individual MLB teams, professional athletes, sports executives, leagues and collegiate athletic programs.

A Baton Rouge native and businessman, Munson brings a large variety of experience to LSU with years in corporate public relations, public affairs, crisis management, advertising, and television and film. His work has spanned multiple areas including sports, politics, government and business.



#### Miriam Segar

Senior Associate AD/Senior Woman Administrator Former LSU women's basketball player Miriam Segar has been

a part of the athletics administration since June of 1995 and is now the Senior Associate AD and the department's Senior Woman Administrator after having served as Associate Athletics Director for Student Services since April 2007. She had served as Assistant Athletics Director since 2004

As LSU's Senior Woman Administrator, Segar's responsibilities include oversight of the highly successful Tiger Olympic Sports program. She also supervises the Tiger baseball program and the

LSU cheerleaders

Segar began her administrative career at LSU as the compliance coordinator where she served for three years. Following that, in 1998, Segar was named the director of the CHAMPS/ Life Skills Program where she worked until 2001 when she became the Director of Student Services. While working with CHAMPS/Life Skills, Segar guided the program to the Division I Athletic Directors Program of Excellence Award in 2001.

Prior to returning to her alma mater, Segar spent one year at the SEC office as the championships assistant and the officiating assistant, assisting in the management of all SEC championships and tournaments and the coordination of women's basketball officials.

Segar, the 2006 Athletic Department Female Alumnus of the Year, was a three-year captain for the Lady Tigers basketball team and received four letters from 1990 to 1994. She earned the 1994 NCAA Post-graduate Scholarship and was a member of the 1994 NCAA All-Academic team

Segar and her husband Jamie have four children -- Grant, Reid, Maggie and Haves,



**Associate AD/Ticket Sales and Operations** 

A 21-year veteran of the Athletics Department, including 17 years as ticket manager, Brian Broussard was promoted to Assistant Athletics Director for Ticket Operations in July 2007 and Associate AD in 2012.

Broussard is responsible for revenue in excess of \$50 million. which includes the management of ticket and parking sales and renewals for all sports, as well as Tradition Fund donations for football, men's basketball and baseball.

Broussard began at LSU in August 1996 as an assistant ticket manager responsible for men's basketball sales and the day-to-day operations of ticket office. In March 2000, he was promoted to ticket manager, becoming responsible for the ticketing in all sports.

Prior to joining the LSU staff, Broussard was the ticket manager at Northwestern State in 1996. He worked as a promotions assistant at the University of Miami in 1995 and was the gameday club manager for the New Orleans Saints in 1994.

The Gretna native earned his bachelor's degree in political science from LSU in 1993. He is married to the former Aimee Hodges of Alexandria.

In

2018 BASEBALL OFFICIAL YEARBOOK



#### Emmett David

Associate AD/Facility and Project Development Emmett David joined the LSU Athletics Department in 2012 after serving as Director of the Office of Planning Design and Construction at LSU since June of 1996.

He assists in facility and project development for the Athletic Department and TAF that include the recently completed South Stadium addition, the tennis stadium and indoor facility, the gymnastics practice facility, football weight training facility, tiger habitat and other property holding enhancements.

Among his responsibilities for the University was to serve as facility officer for Doctoral I Research Institution consisting of 11.2 million gross square feet with 250 primary buildings. He also was responsible for the 5-year Capital Outlay project planning of some \$484 million, deferred maintenance reporting and funding; and, ADA and Life Safety Code deficiency projects, budgets and tracking of expenditures of some \$200 million. He was responsible for physical development on campus with projects such as Choppin Annex, Residential College, Business Education Complex, Raphael Semmes Parking Garage and numerous major maintenance, repair and restoration projects.

Emmett also coordinated and implemented master plans for multiple departments such as Parking and Traffic, Athletics, Veterinary Medicine, Student Health Center, Union, University Recreation, South Campus and Residential Life. He developed long range planning of future projects and the impact of associated displacement and managed space inventory that provided the bridge for current masterplans and campus redevelopment. Emmett also has served as a Staff Senator.

Emmett graduated from LSU with a Bachelor of Architecture in 1982 and his Master of Public Administration in 2006. He is a registered licensed architect by the state of Louisiana. Emmett, and his wife Maurine, have two children Chloe a resident of Baton Rouge and Gabriel a resident of Riverside. California.

#### Mathew Shanklin Associate AD/Marketing

Mathew Shanklin is in his seventh year at LSU serving as the Assistant Athletic Director of Marketing and as the General Business Manager for LSU Sports Properties, the multi-media rights holder for Tiger Athletics. Previously, Shanklin served 20 years as the Associate Athletic Director of Marketing and Licensing at the University of Arkansas.

Shanklin supervises all operations and client services for LSU Sports Properties, while also managing the LSU Marketing efforts. Since joining LSU, he has implemented several new initiatives including the Bengal Brigade Street team and the new band pre-

including the Bengal Brigade Street team and the new band pregame presentation for men's basketball and Hispanic broadcasts for LSU Football in Baton Rouge and New Orleans. He also spearheaded the unique halftime concert with Grammy winners 3 Doors Down and the LSU Marching Band at the LSU-Texas A&M game in 2015.

While at Arkansas, Shanklin was in charge of all department marketing/promotions, corporate sponsorships, advertising sales and coordinated all sales and programming for the football, basketball and baseball video boards. In 2000, Shanklin negotiated what was then the largest sponsorship in college sports when he secured an \$11.3 million partnership with Southwestern Bell/Cingular. He was instrumental in developing the HogPen, a tailgating area for fans inside Baum Stadium, the Hog Spa hot tub area at Baum Stadium and the RBI Girls. Shanklin was instrumental in establishing the school's first baseball radio network in 1992, one of the nation's largest with more than 25 affiliates statewide as well as creating the first Hispanic radio network for the University of Arkansas. In 1998, Shanklin became the university's licensing coordinator and under his direction, licensing revenues increased every quarter.

Shanklin was assistant marketing director at East Carolina University for a year before going to Arkansas. He had served as an intern at Arkansas for five months before joining the ECU staff.

A 1984 graduate of South Mecklenburg (N.C.) High School in Charlotte, N.C., where he lettered in baseball and soccer, Shanklin earned his degree in communications from North Carolina-Wilmington in 1988.

A graduate of Ohio University's highly respected sports administration program, Shanklin earned a master's degree in that program in the fall of 1989.

A native of St. Louis, Missouri, Shanklin married the former Missy Emmerson of Jacksonville, Texas, in 2003. She has a daughter, Jordan who graduated from LSU in May, and they are also the parents of Barbara Blake (12) and Izabella Grace (10).



## Michael Bonnette

Michael Bonnette enters his 18th year as LSU's Communications Director and 11th as Associate Athletic Director. Bonnette was originally elevated to Sports Information Director in August of 2000 and the promoted to Assistant Athletic Director in

July of 2004. As Communications Director, Bonnette serves as the chief contact for LSU's nationally-ranked football team as well as overseeing all publicity activities for the 21 sports sponsored by the

Athletic Department. The 47-year-old Bonnette, who served as an Associate Sports Information Director for seven years, is in his 24th year with the LSU Athletic Department

years, is in his 24th year with the LSU Athletic Department. His 2012 LSU Football media guide as named "Best in the Nation" by CoSIDA, one of several awards he has received from the organization and in the Louisiana Sports Writers Association annual writing contests. His 2014 football media guide was ranked second in the nation.

The Lake Charles, Louisiana native has been around the sports media profession his entire life as he is the son of retired McNeese State Sports Information Director Louis Bonnette, a member of the CoSIDA Hall of Fame. The field at Cowboy Stadium in Lake Charles is named "Louis Bonnette Field". His brother, Matthew, continued the family tradition at McNeese by being named Sports Information Director in July 2012, following his Dad, who held that position

for 46 years. Bonnette, who is a 1993 graduate of LSU, is past president of SIDs for the Southeastern Conference and is currently the vice-president for SIDs for the LSWA. He is married to the former Robin Arnaud of Opelousas, Louisiana and the couple has three sons: Peyton, Grant and Max.



#### Neal Lamonica

Associate AD/Business & Finance

Neal Lamonica, a member of the LSU Athletic Department staff since January 2000, was promoted to Associate Athletic Director for Fiscal Operations in 2017.

His primary duties include monitoring the Athletic Department's over \$129 million budget, and assisting coaches and administrators in formulating budgets for future years. He also serves as the liaison to the athletic department's retail sales operations and Tiger Booster Clubs. Lamonica began his professional career at LSU in 2000 in

Lamonica began his professional career at LSU in 2000 in the athletic department compliance office before moving to the business office in June 2003. He served as Coordinator of Athletic Business until December 2005, when he was named Business Manager. Lamonica was promoted to Director of Fiscal Operations in November 2009.

Lamonica received a bachelor's degree in mass communications from LSU in 1998, and he earned an LSU master's degree in business administration in 2003. Lamonica and his wife, Blythe, are the parents of three sons -- Davis, Sam Henry and

Lunonica and his wire, biythe, are the parents of three sons -- Davis, sam Henry and Luke.



#### **David Taylor**

Assistant AD/Game-Event Management David Taylor, who has been a part of LSU's game

management team since September 2005, was promoted in August 2014 to Assistant Athletic Director of Game and Event Management. Taylor handles all aspects regarding game management of athletic events while overseeing a staff that helps coordinate all events within the LSU Athletic Department grounds.

Taylor, who started as game management coordinator, was promoted to Assistant Director in 2006 and Associate Director in

2008. He assumed the directorship of Game and Event Management in September 2011. Prior to that, Taylor served as Assistant Coordinator of Athletic Facilities and Game Operations at Texas State University from 2003 to 2005.

Taylor earned his B.S. degree from Texas-El Paso in 1999 and his Masters in Sports Management in 2003 from the University of Texas.



## Blair Napolitano

Blair Napolitano, who is in her 11th year with the LSU athletic department, was promoted to assistant athletic director in October 2014. She directs the day-to-day-operations of the compliance office, and her primary duties include researching and communicating with coaches, counselors and prospective student-athletes regarding prospect's initial eligibility and amateurism status.

She also serves on the liaison for student-athletes to the LSU admissions office, and she researches and provides

interpretations on NCAA rules and SEC bylaws to coaches, staff and student-athletes. Napolitano began her LSU career as a compliance coordinator in October 2005, and she was named director of compliance in October 2009.

A native of Baton Rouge, she earned her bachelor's degree in kinesiology from LSU in 2005 while serving as a student manager for the track and field team from 2003-05. She received her Master's degree in business administration from LSU in August 2010.

Napolitano and her husband, Anthony, have three children - Carter, James and Charlotte.



#### Wendy Nall

Assistant AD/Human Resources

Wendy Nall has served in the LSU Athletics Human Resources department since 2001. She was promoted to Manager in 2003 and named an Assistant AD in November of 2015.

Nall, graduated from Southeastern Louisiana University in Hammond in May 2000 with a major in kinesiology with a sports administration concentration. She completed her Masters of Science at LSU in August 2001.

Nall is married to husband Slater and they have two daughters; Kendall and Olivia.





The 2018 LSU Baseball Official Yearbook is a source of information for the news media. Additional information is available upon request from the LSU Athletic Communications Office. News releases, photographs and video footage will be made available to accredited members of the news media. The LSU Athletic Communications Office is located on the fifth floor of the LSU Athletic Administration Building.

#### Mailing Address

LSU Athletic Communications Athletic Administration Building Baton Rouge, LA 70803

#### Overnight Mail Address

Room 501, LSU Athletics Admin. Bldg. N. Stadium Dr. at Nicholson Dr. Baton Rouge, LA 70803

#### **Phone Directory**

200

Press Box: 225-578-4149 Athletic Communications: 225-578-8226 Athletic Communications Fax: 225-578-1861 Baseball Office: 225-578-4148 Baseball Office Fax: 225-578-4066 Baseball Contact - Bill Franques E-mail Address - wfranqu@lsu.edu

#### Credentials

All media attending LSU baseball home games must present a media pass for admission to Alex Box Stadium. Media are asked to enter the stadium on the third-base side between the Ticket Office and the Hall of Fame Room. Credentials for home games are issued for working media only and should be requested as early as possible.

- Requests for credentials should be made in advance by e-mail and directed to Senior Associate SID Bill Franques at wfranqu@lsu.edu.
- Requests are honored from sports editors of daily and weekly newspapers, editors of sports periodicals, web site administrators, and sports directors of radio and television stations who broadcast regularly-scheduled sports reports and talk shows.
- Credentials not mailed may be picked up beginning 90 minutes prior to game time at the Will Call window on the third base side of Alex Box Stadium, Skip Bertman Field.

#### **Press Box Services**

A complete NCAA box score and pertinent game facts will be distributed to members of the working media. Press packets are provided 60 minutes prior to the first pitch, or earlier upon request. Press packets include a scorecard and team rosters, updated statistics for each team, conference statistics and game notes.

#### Wireless Internet


Please contact Senior Associate SID Bill Franques in order to obtain login information for LSU's wireless internet services.

#### Parking

Because of limited space, requests for parking passes should be made with credential requests. It should not be assumed that parking passes will be provided with all media credentials.

#### **Radio/Television**

Radio and television space for broadcasting baseball games is located in the press box. LSU provides courtesy lines for radio stations wishing to broadcast a game from Alex Box Stadium, Skip Bertman Field.



#### Head Coach Paul Mainieri

Coach Mainieri is usually available for interviews on weekdays prior to practice sessions. Please coordinate all requests for interviews with Coach Mainieri through the Athletic Communications Office. Appointments and interviews may be arranged through Bill Franques at wfranqu@lsu.edu or (225) 578-2527. Coach Mainieri will meet with reporters approximately 15 minutes after home games in the Champion's Club of Alex Box Stadium.

#### **Practice/Interviews**

Media members are invited to attend LSU baseball practice sessions. Players and coaches are usually available for interviews before each practice in Alex Box Stadium, Skip Bertman Field. Contact Bill Franques at wfranqu@ lsu.edu or 225.578.2527 for practice times. Postgame player interviews are conducted in front of the LSU dugout at the conclusion of a brief team meeting on the field. The LSU locker room is closed to the media.



The first three years of the SEC Network have proven to be one of the most successful launches by a network in all of cable television. Plus, it has brought Southeastern Conference sports to audiences nationwide.

That was the vision when the SEC and ESPN signed a 20-year agreement through 2034 to create and operate a multiplatform network which launched on Aug. 14, 2014. The network and its accompanying digital platform carries SEC contest 24/7 including some 1,500 events each year.

The network televises 45 football games, more than 100 men's basketball games, 60 women's basketball games, 75 baseball games, and events from across the SEC's 21 sports annually.

Besides the volume of over the air events, thanks to commitment by athletic departments like LSU, all 14 schools built state-of-the-art control rooms and purchased HD camera equipment to provide the same quality coverage for

events that viewers were used to for years on ESPN family of network events. These events were made exclusively through the WatchESPN site as part of SEC Network+ on computers, phones and tablets, allowing fans anywhere and almost anytime to watch their favorite teams play their favorite sports.

The SEC Network has also become known for its studio show "SEC Now" and its "SEC Inside" show will focus on one basketball team each week during the season.



Kevin Wagner ASSISTANT ATHLETIC DIRECTOR TELEVISON OPERATIONS

In April, 2014, Kevin Wagner was promoted to Assistant Athletic Director, Television Operations, and Wagner oversees the LSU Athletic Department's responsibilities for the SEC Television Network.

Included in those responsibilities is the production of all live digital sports events originating at LSU for ESPN3 and the SEC Network. Wagner also oversees and coordinates all other television production projects for the LSU Athletic Department.

For 26 years, Wagner served as the Executive Producer/Director for LSU's four major coaches' television shows (Inside LSU Football, Inside LSU Basketball, Inside LSU Basketball, and Inside Lady Tiger Basketball), and he coordinated video production for LSU's video scoreboards in Tiger Stadium, the Pete Maravich Assembly Center and Alex Box Stadium.

Wagner, 60, joined LSU's Television department as Assistant Coordinator in August of 1989, and was promoted to Coordinator of Electronic Media/ Television in July of 1994.

A 1980 graduate of LSU in broadcast journalism, Wagner was a four-year Tiger letterman in diving (1975-79), earning All-Southeastern Conference honors in 1979 on the three-meter springboard.

A native of Houston with 37 years of television production experience, Wagner and his wife Karen have two daughters - Allyson and Jennifer - and seven grandchildren: Kaleigh, Randy, Conner, Tanner, Carson, Kyndal, and Taylor.



John Schiebe ASSISTANT DIRECTOR

TELEVISION OPERATIONS

John Schiebe begins his 23rd season in the LSU Athletics Television Department. He came to LSU in August of 1994 from the University of Mississippi where he served as post-production supervisor in the Teleproductions Center.

Schiebe served as a production assistant in Educational Television Services at Oklahoma State from 1984-87 before becoming a producer/ director in Agricultural Communications at OSU from 1987-93 when he joined Ole Miss.

A 1986 graduate of Oklahoma State, he was born in Minneapolis, Minnesota and attended high school in Oxford, Mississippi

Schiebe, who has been instrumental in videoboard direction in past years, will take on a new role assisting with the role of the athletic department in association with the SEC Network.

Schiebe is married to the former Mollie Clements of Memphis, Tenn., and they have two children, Tom and Pat.



Paul Mainieri and Inside LSU Baseball host Chris Blair



#### Inside LSU Baseball with Paul Mainieri

Inside LSU Baseball is a weekly program featuring LSU head coach Paul Mainieri. The first installment of the 2018 season will air March 20 and the show runs through May 22. The show features game highlights, player profiles and in-depth stories on the Fighting Tiger program.

Inside LSU Baseball with Paul Mainieri is syndicated weekly during the season throughout all major markets in the state of Louisiana by LSU Sports Properties. In addition, the show can be viewed in its entirety on LSU's official athletics department web site, LSUsports.net.

#### 2018 Inside LSU Baseball TV Affiliates


BATON ROUGE WBTR-TV (Ch. 19) COX CABLE (Ch. 4)

ALEXANDRIA KLAX-TV (Ch. 31)

LAFAYETTE KADN-TV (Ch. 15) LAKE CHARLES KLOC-TV (Ch. 60)

KARD-TV (Ch. 14)

WUPL-TV (Cox Cable Ch. 2)



COX Sports Television FOX Sports Southwest



Lyn Rollins (right) and former LSU all-American Ben McDonald are joined by former Tiger pitcher Ronnie Rantz (below) on network telecasts.





**Ronnie Rantz** 

Network Telecasts Check www.LSUsports.net for a listing of games to be televised this season.

### **Video Productions**



#### David Landry Director of Media Productions

David Landry begins his 10th season since returning to the Television Department in 2006.

The Baton Rouge native spent 12 years in television production in the Baton Rouge area after serving as a full-time television producer for LSU Athletics from 1990-94. He was also involved in LSU Athletics television production from 1988-90 during his time as a student at the University.

Landry graduated from LSU in 1990 with a bachelor's degree in broadcast journalism. He is married to the former Kim Segura of Baton Rouge and has two sons, Patrick and John.



#### Lee Scioneaux

Production Manager

Lee Scioneaux is in his third year working with LSU Sports Productions, bringing his 25 years of experience in video production and marketing.

Scioneaux started his career in 1991 working at a Baton Rouge based video production facility and then in 1998 co-founded and operated his own production operation.

In 2008, Scioneaux joined the corporate world as a marketing director focusing on online media & production.

A native of LaPlace, and a 1990 graduate in broadcast journalism at LSU, Scioneaux married the former Michele Doming of Lutcher and they have three children - Seth, Gabe, and Marie.



#### Andrew Franzella

**Video Production Specialist** 

Andrew Franzella is in his third year with the LSU Sports Productions team where he serves as a Video Production Specialist. Franzella helps produce all six television coaches shows for LSU and creates original video content for LSU Athletics' social media platforms. He and his wife, Lauren, are high school sweethearts from Mandeville, La. They both are LSU graduates who love living near the campus with their dog, Magnolia.



Paul Mainieri is interviewed by ESPN's Laura Rutledge at the 2017 CWS.



#### LSU Sports Radio Network



Selected LSU Sports Radio Network stations will air "The Paul Mainieri Show, presented by Capital One Bank" each Monday from 7-8 p.m., beginning on March 26 and continuing through May 14. The show airs live from T.J. Ribs Restaurant on Acadian Thruway in Baton Rouge.

The show is designed to give Tiger fans a chance to visit both live and by phone with LSU coach Paul Mainieri. Fans have the opportunity to watch the show live at T.J. Ribs and ask Coach Mainieri questions in person. There is also a call-in segment that features questions from listeners on the LSU Sports Radio Network and in the Geaux Zone at LSUsports.



Former LSU pitcher Doug Thompson (left) and "Voice of the Tigers" Chris Blair will broadcast the Tigers' home games in 2018. Blair will be joined on road game broadcasts by baseball communications director Bill Franques.

#### Chris Blair - "The Voice of the Tigers"

Chris Blair, LSU's Director of Radio Broadcasting, enters his third season as the "Voice of the Tigers." Blair officially joined the LSU Athletic Department on December 7, 2015, and he broadcast his first LSU athletic event on February 19, 2016, when the baseball team took on Cincinnati in Alex Box Stadium, Skip Bertman Field.

Blair worked as the play-by-play voice for Georgia Southern athletics for 10 seasons prior to his appointment at LSU. His resume covers virtually all aspects of broadcasting, with broadcast management and marketing positions in Greenville and Columbia, S.C. Blair basically grew up inside a radio station, working at age 14 for his father, also a long-time broadcaster. His college broadcast experience includes working for the Clemson Tiger Sports Network and at Lander University.

Blair spent 10 years as play-by-play announcer for prep powerhouse Greenwood High School in South Carolina and handled the play-by-play for four state championship football games at Williams-Brice Stadium in Columbia, S.C.

Along with his play-by-play duties for Georgia Southern, Blair handled all the behind-the scenes aspects with affiliate relations, network marketing plans and overall sound presentation of GSU Athletics on the air and on the Internet. He also hosted the weekly coaches radio shows and was the host for the weekly television show for GSU basketball.

Blair, 43, is married to the former Amber Anders and they have two children, Crafton Christopher and Rivers Elisabeth.



The LSU Sports Radio Network is scheduled to broadcast all regularseason contests in 2018 along with the Tigers' games in the SEC and NCAA Tournaments. LSU Baseball will be distributed by satellite to 14 radio stations from the broadcast studios on the fifth floor of the athletic administration building.

WDGL-FM (98.1) in Baton Rouge serves as the flagship station for the LSU Sports Network. All programming can also be heard at www.LSUsports. net, and selected games will be available on Sirius/XM Satellite Radio.

The LSU Sports Radio Network is one of the most diverse and progressive college radio networks in the country, utilizing an in-house radio studio to originate over 140 live events in football, men's and women's basketball, baseball and softball. In addition to live events, network programming also includes a weekly live coach's show for football, men's and women's basketball and baseball.

#### 2018 LSU Baseball Network Affiliates (Projected)

CALL LETTERS	FREQUENCY	CITY
WDGL-FM	98.1	Baton Rouge (Flagship Station)
KSYL-AM	970	Alexandria
WBOX-FM	92.9	Bogalusa
KJNA-FM	102.7	Jena
KLWB-FM	103.7	Lafayette/Opelousas
KXZZ-AM	1580	Lake Charles
KJAE-FM	93.5	Leesville
KZKR-FM	105.1	Natchez, Miss.
WWL-AM	870	New Orleans
WWL-FM	105.3	New Orleans
KRUS-AM	1490	Ruston
KWKH-AM	1130	Shreveport
WFCG-FM	107.3	Tylertown, Miss.
KVPI-AM	1050	Ville Platte

Network Affiliates are subject to change. Visit www.LSUsports.net/radioaffiliates



Paul Mainieri joins Bill Franques for a postgame show after each home game in the Champion's Club of Alex Box Stadium.

#### Athletics Staff History • SEC Era, 1933-Present

#### President

(President of LSU System, 1965-present) James M. Smith, 1930-1939 Paul M. Hebert, 1939-1941 Campbell B. Hodges, 1941-1944 William B. Hatcher, 1944-1947 Fred C. Frey, 1947 Harold W. Stoke, 1947-1951 Troy H. Middleton, 1951-1962 John A. Hunter, 1962-1972 Martin D. Woodin, 1972-1985 Allen A. Copping, 1985-99 William L. Jenkins, 1999-2007; 2012-13 John V. Lombardi, 2007-12 F. King Alexander, 2013-

#### Chancellor

Cecil G. Taylor, 1965-1974
Paul W. Murrill, 1974-1981
James H. Wharton, 1981-1988
E. Grady Bogue, 1988 (Dec.)-1989 (July)
William E. Davis, 1989-96
William L. Jenkins, 1996-99; 2008; 2012-13
Mark A. Emmert, 1999-2004
Sean O'Keefe, 2005-08
Michael V. Martin, 2008-12
F. King Alexander, 2013-

#### Athletics Director

T.P. Heard, 1933-55
Jim Corbett, 1955-67
Harry Rabenhorst, 1967-68
Carl Maddox, 1968-78
Paul Dietzel, 1978-82
Bob Brodhead, 1982-86
Joe Dean, 1987-2000
Skip Bertman, 2001-08
Joe Alleva, 2008-

#### Faculty Athletic Chairman

James F. Broussard, 1932-42
B.F. Mitchell, 1942-43
J.G. Lee, 1945-46
A.R. Choppin, 1956-57
John C. Floyd, 1957-58
George H. Lowrey, 1958-59
Benjamin C. Craft, 1959-60
Lemos L. Fulmer, 1961-62
W.R. Edwards, 1962-64
Luther Wade, 1964-65
Dale R. Carver, 1965-66
George W. Fair, 1966-68
A. Bigler Crow, 1968-69
Maurice Vick, 1969-70
Frank Rickey, 1970-71
Melvin Dakin, 1971-72
Robert May, 1972-74
J.B. Frye, 1974-75
L.R. Daniel, 1975-78
Joseph Liuzzo, 1978-83
Billy Seay, 1983-91
Sam Hilliard, 1991-1993
Pat Culbertson, 1994-2002
Ken Carpenter, 2002-07
Dydia DeLyser, 2007-11
Bill Demastes, 2011-

#### Sports Information Director

Jack Fiser, 1948-49
Jim Corbett, 1945-48; 1950-1954
Bob Lynch, 1949-50
Ace Higgins, 1954-66
Bud Johnson, 1966-71
Paul Manasseh, 1971-83

#### Joe Yates, 1983-85

#### Football Coach

L.M. "Biff" Jones, 1933-34
Bernie Moore, 1935-47
Gaynell Tinsley, 1948-54
Paul Dietzel, 1955-61
Charlie McClendon, 1962-79
Jerry Stovall, 1980-83
Bill Arnsparger, 1984-86
Mike Archer, 1987-90
Curley Hallman, 1991-94
Gerry DiNardo, 1995-99
Nick Saban, 2000-2004
Les Miles, 2005-16 (Sept.)
Ed Orgeron, (Sept.) 2016-

#### Men's Basketball Coach

Harry Rabenhorst, 1933-42
Dale Morey, 1943-44
Jess Fatherree, 1945
A.L. "Red" Swanson, 1945
Harry Rabenhorst, 1946-57
Jay McCreary, 1958-65
Frank Truitt, 1965-66
Press Maravich, 1966-72
Dale D. Brown, 1972-97
John Brady, 1997-2008
Trent Johnson, 2008-12
Johnny Jones, 2012-17
Will Wade, 2017-

#### Baseball Coach

Harry Rabenhorst, 1933-42
A.L. "Red" Swanson, 1943-45
Harry Rabenhorst, 1946-57
Raymond Didier, 1958-64
Jim Waldrop, 1964-66
Jim Smith, 1966-78
Jack Lamabe, 1979-83
Skip Bertman, 1984-2001
Smoke Laval, 2002-2006
Paul Mainieri, 2007-

#### Women's Basketball Coach

Jinks Coleman, 1975-79
Barbara Swanner, 1979-82
Sue Gunter, 1982-2004
Pokey Chatman, 2004-07
Van Chancellor, 2007-11
Nikki Fargas, 2011-

Gymnastics Coach Jackie Walker, 1974-77 D-D Breaux, 1977-

#### Volleyball Coach

Gerry Owens, 1977-80	
Ruth Nelson, 1981-84	
Scott Luster, 1985-1997	
Fran Flory, 1998-	

#### Men's Tennis Coach

Charlie Diel, 1932-46	
W.T. "Dub" Robinson, 1947-74	
Steve Carter, 1975-78	
Steve Strome, 1979-81	
Jerry Simmons, 1982-97	
Jeff Brown, 1998-2017	
Andy Brandi, 2017- (co-head coach)	
Chris Brandi, 2017- (co-head coach)	

#### Women's Tennis Coach

Pat Newman, 1976-79
Karen McCarter Elliott, 1980
Betty Sue Hagerman, 1981-83
Philip Campbell, 1984-88
Geoff Macdonald, 1988-91
Tony Minnis, 1992-2012
Julia Sell, 2012- (co-head coach beginning in 2015)
Michael Sell, 2015- (co-head coach)

#### Men's Golf Coach

Major J. Perry Cole, 1933-43 Mike Donahue, 1944-45
T.P. "Red" Heard, 1946-47
Mike Barbato, 1948-60
Harry Taylor & Fred Knight, 1961-62
Harry Taylor, 1963-67
C.D. Smith, 1968
Tommy Martty, 1969
Ben Freeman, 1970-71
Bill Brogdon, 1972-76
Dave Sigler, 1977-82
Buddy Alexander, 1983-87
Britt Harrison, 1987-99
Greg Jones, 1999-2005
Chuck Winstead, 2005-

#### Women's Golf Coach

Mary Rehling-Holmes, 1979-82
Buddy Alexander, 1983
Rickie Stukes, 1983-84
Karen Bahnsen, 1984-

#### Soccer Coach

Miriam Hickey, 1995-96
Greg Boggs, 1997-99
George Fotopoulos, 2000-04
Brian Lee, 2005-

#### Softball Coach

Carol Smith, 1979-82
Cathy Compton, 1995-1998
Glenn Moore, 1999-2000
Yvette Girouard, 2001-11
Beth Torina, 2012-

#### Swimming & Diving Coach Ken Van Voorhis 1968-69

Ken Van Voorhis, 1968-69
Layne Jorgenson, 1969-71
Ivan Harless, 1971-72
Ted Stickles, 1972-79
lvan Harless, 1979-81
Scott Woodburn, 1981-85
Sam Freas, 1985-88
Rick Meador, 1988-2000
Jeff Cavana, 2000-04
Adam Schmitt, 2004-10
David Geyer (Swimming), 2010-
Doug Shaffer (Diving), 2010-

#### Track & Field Coach

Bernie Moore, 1933-47
Al Moreau, 1948-63
Joe May, 1964-76
Bill McClure, 1976-81
Boots Garland, 1981-83
Billy Maxwell, 1983-86
Sam Seemes, 1987
Pat Henry, 1987-2004
Dennis Shaver, 2004-

L S U



We were there when Warren Morris' walk-off homerun won the 1996 College World Series. We were there when Mikie Mahook helped lead the Tigers to win the 2009 College World Series. And when graduation rates of LSU student-athletes hit an all-time high of 90% in 2017, we were there.

WE ARE TAF AND WE'LL ALWAYS B

ER



## LSU SPORTS MOBILE APPS The Official iPad, iPhone and Android Apps of LSU Athletics



### PRESENTED BY



## Official news, schedules, scores, rosters and live stats.



www.LSUsports.net/apps






#### the exclusive marketing and multimedia rights partner of LSU Athletics



#### **TEAM LSU CORPORATE PARTNERS**



FOR MORE INFORMATION REGARDING SPONSORSHIP OPPORTUNITIES WITH LSU ATHLETICS, PLEASE CONTACT:

**LSU Sports Properties** LSU Athletic Administration Building Baton Rouge, LA 70803

225.578.8883

## INTRODUCING

## LSUsports.net LIVE

#### FREE STREAMING AUDIO/VIDEO

## LSUsports.net/connect

TWITTED

#### TEAMS

LSU Baseball	@LSUB
LSU Men's Basketball	@LSUB
LSU Women's Basketball	@LSUw
LSU Beach Volleyball	@LSUb
LSU Football	@LSUf
LSU Men's Golf	@LSUN
LSU Women's Golf	@LSUV
LSU Gymnastics	@LSUG
LSU Soccer	@LSUS
LSU Softball	@LSUS
LSU Swimming & Diving	@LSUS
LSU Men's Tennis	@LSUT
LSU Women's Tennis	@LSUw
LSU Track & Field	@LSUT
LSU Volleyball	@LSUV

#### COACHES

Ed Orgeron (FB) Dave Aranda (FB) Steve Ensminger (FB) Dennis Johnson (FB) Mickey Joseph Corey Raymond (FB) Tommie Robinson (FB) Nolan Cain (BSB) Will Wade (BB) Bill Armstrong (BB) Tony Benford (BB) Greg Heiar (BB) Nikki Fargas (WBB) Tasha Butts (WBB) Mickie DeMoss(WBB) **Russell Brock (BVB) Garrett Runion (MG)** Karen Bahnsen (WG) Alexis Rather (WG) Jay Clark (GYM)

@LSUBaseball	
@LSUBasketball	
@LSUwbkb	
@LSUbeachVB	
@LSUfootball	
@LSUMensGolf	
@LSUWomensGolf	
@LSUGym	
@LSUSoccer	
@LSUSoftball	
@LSUSwimDive	
@LSUTennis	
@LSUwten	
@LSUTrackField	
@LSUVolleyball	

@Coach_EdOrgeron

@CoachDJ

@daboot02

@TRob_LSU

@ncain39

@wwadelsu

@Coacha15

@GregHeiar @NikkiCaldwell

@TashaButts

@GRUN1

@kbahnse

@demossmickie

@RussLSUbeach

@Alexis_Rather

@jayclark886

@TonyLBenford

#### @CoachDaveAranda LSU Ath @SteveEnsminger LSUpix LSUspo LSU Ác @LSUCoachRaymond LSU Atl LSU Ch

Brian Lee (SOC)

Beth Torina (SB)

Dave Geyer (SD) Jeana Kempe (SD) Andy Brandi (MT)

Chris Brandi (MT)

Julia S. Sell (WT)

LSU Geaux Students

LSU Sports Nutrition

LSU Ticket Office

LSU Tiger Girls

Mike The Tiger

Mike's Kids Club

LSU Sports Properties

Howard Dobson (SB)

Lindsay Leftwich (SB)

Michael Sell (WT)	@_sellmichaell
Dennis Shaver (TF)	@LSUCoachShaver
Bennie Brazell (TF)	@LSUCoachBrazell
Todd Lane (TF)	@LSUToddLane
Derrek Yush (TF)	@LSUCoachYush
Fran Flory (VB)	@LSUCoachFran
Sarah Rumely (VB)	@SarahRumely
Ethan Pheister (VB)	@Epheister
DEPARTMENTS	
LSU Athletics	@LSUsports
LSUpix.net	@LSUpix
LSUsports.net News Feed	@LSUSportsNews
LSU Academic Center	@LSUAcademicCtr
LSU Athletic Training	@LSUAthTraining
LSU Cheerleading	@LSUCheer
LSU Compliance	@LSUCompliance
LSU Creative	@LSUcreative
LSU Event Management	@LSUEM
LSU Final Score	@LSUfinalscore
LSU Football Equipment	@LSUFBEquipment
LSU Football Video	@LSUFBVideo

@LSUBrianLee

@BethTorina

@HWDobson

@LLefty18 @LSUCoachGeyer

@ifooch11 @brandi_andy

@Chris Brandi @LSUJuliaSell

@GeauxStudents

@HealthyTigerLSU

@LSUSP

@LSUtix @LSUTigerGirls @LSUMikeTiger

@LSUMKC

Connect like never before to your favorite LSU Athletics teams, coaches and departments online and on your
smartphone. LSU Athletics' complete Social Media Directory including Facebook pages, Twitter and Instagram
accounts are available at LSUsports.net/connect.

**Judy Willson** 

@LSULclub
@LSUTAF
@LSUTigerStadium
-
@LSU
@LSUprez
@LSUnews
@bberri1
@LSUTigersVoice
@LSUBonnette
@BroussardBrian
@Chambeaux17
@EmilyVDixon
@LSUQuinlanDuhon
@jfeirman
@AlexBoxVoice
@furynate1
@LSUKent
@TommyMoffitt
@RobertJMunson
@ChrisJParent

@JudyWillson10

#### LEMAHIE

2015 & 2017 National League All-Stan 2016 MLB Batting Champion 2014 & 2017 Gold Glove Winner LSU, 2008-09



#### AARON

HILL 2009 American League All-Star ague Comeback Player of the Year LSU, 2001-03



## WILL HARRIS

2017 World Series Champion 2016 American League All-Star LSU, 2003-06



NICK GOOD LSU, 2012



NES LSU, 20



# TIGERS IN THE MAJOR LEAGUES

LSU has produced 59 Major League Baseball players since 1987, including 32 pitchers and 27 position players. LSU has had at least one former player make his MLB debut in 25 of the past 27 seasons.

#### Eleven former LSU players appeared on 2017 Major League Baseball rosters:

OF

OF

Alex Bregman Kevin Gausman Nick Goody Will Harris Aaron Hill JaCoby Jones DJ LeMahieu Mikie Mahtook Aaron Nola Ryan Schimpf Andrew Stevenson INF Houston Astros RHP **Baltimore Orioles Cleveland Indians** RHP RHP Houston Astros INF San Francisco Giants INF **Detroit Tigers** INF **Colorado Rockies Detroit Tigers** RHP **Philadelphia Phillies** INF San Diego Padres Washington Nationals

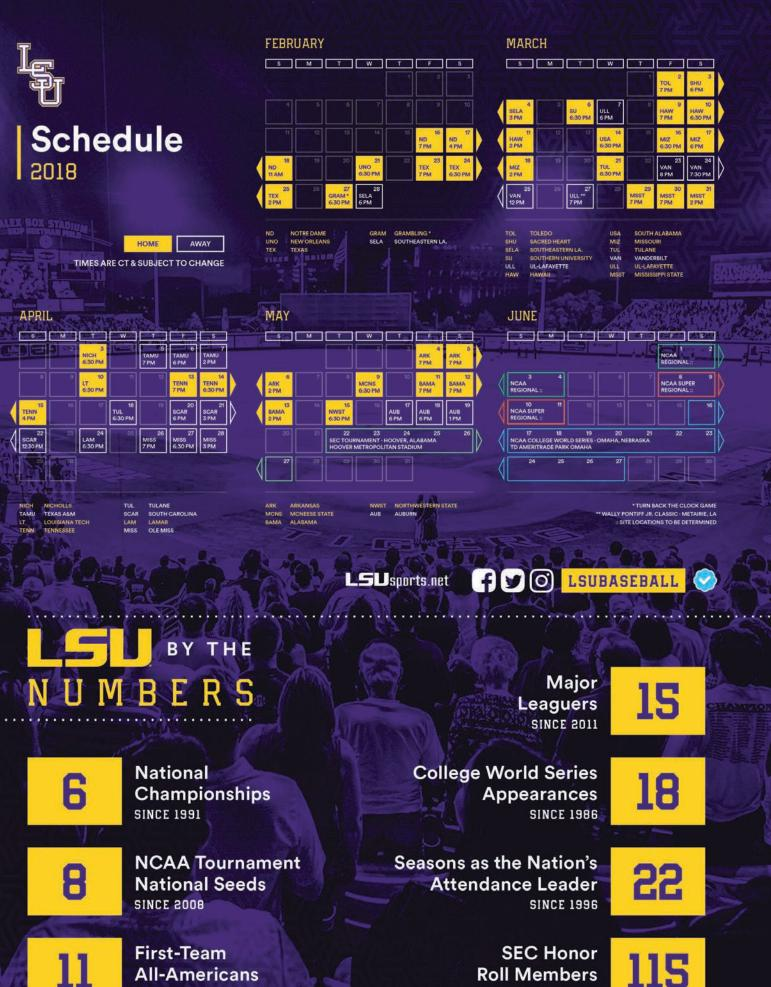
MIKIE MAHTOOK LSU, 2009-11





RYAN SCHIMPF LSU, 2007-09

ANDREW STEVENSON LSU, 2013-15



**All-Americans** SINCE 2008

**Roll Members DURING PAUL MAINIERI'S TENURE**